



# ANNUAL REPORT OF THE TENNESSEE EMERGENCY COMMUNICATIONS BOARD

Fiscal Year 2023



Pursuant to Tennessee Code Annotated ("Tenn. Code Ann.") §§ 7-86-128(b)(3)¹ and 7-86-315,² the Tennessee Emergency Communications Board ("Board" or "TECB") hereby submits its annual report to the Governor, Speakers of the General Assembly and the Senate and House Finance, Ways, and Means Committees. This annual report covers the Board's activities from July 1, 2022, through June 30, 2023.

<sup>1</sup> Tenn. Code Ann. § 7-86-128(b)(3) states in pertinent part:

The board shall report annually to the finance, ways and means committees of the senate and house of representatives on the financial status and solvency of emergency communications districts, status of the implementation of a uniform statewide 911 system and the status, level, and solvency of the 911 Emergency Communications Fund.

The board shall report annually to the governor and the speakers of the general assembly on the activities of the board for the preceding year. The board shall receive and consider from any source whatsoever, whether private or governmental, suggestions for amendments to this chapter.

<sup>&</sup>lt;sup>2</sup> Tenn. Code Ann. § 7-86-315 states:

#### Statement of the Chairman

On behalf of the members and staff of the Tennessee Emergency Communications Board ("TECB"), I am pleased to present the TECB's annual report for fiscal year 2023.

In 2023, the TECB remained committed to completing projects initiated in fiscal year 2022. All projects focused on supporting the critical, no-fail mission of emergency communications centers ("ECCs", also known as public safety answering points or "PSAPs") around the state, supported by one hundred emergency communications districts (ECDs).

Our partnership with AT&T continued to upgrade ECCs to the Next-Generation 9-1-1 ("NG9-1-1") network increasing reliability and resiliency to answer 9-1-1 calls and locate callers, even if the callers do not know where they are located. At the end of FY2023, 40% of ECCs are equipped with two redundant physical connections and 33% are equipped with fully wireless backup system supported by the FirstNet wireless network, built by AT&T. Additionally, 54% of ECCs have completed site-surveys anticipating migration in FY2024, with the remaining 6% scheduled to migrate in early FY2025. This transition will ensure connections between ECCs and telephone carriers during even the worst-case scenarios.

Following a legislative commitment in 2022 to implement Text-to-9-1-1, spearheaded by Mrs. Molly Anderson (a speech-impaired citizen and highly-effective advocate for members of the deaf and hearing-impaired community) – the TECB engaged Mission Critical Partners to aid the TECB in pushing for Text-to-9-1-1 implementation across the state. As a result, by the end of FY2023, 82% of Tennesseans are able to send and receive text messages to 9-1-1. Coordination efforts continue for the remaining PSAPs covering 18% of the state population to either complete implementations, including 16 ECCs currently testing with telephone carriers and another 35 ECCs which are seeking alternatives to overcome existing hardware and software solutions in order to offer Text-to-9-1-1 services. The TECB remains focused on deploying Text-to-9-1-1 to all Tennesseans by July 2024.

Maintaining the financial stability of ECDs remains one of the TECB's highest priorities. The TECB has engaged subject matter experts serving on multiple committees to consider the methods used to distribute revenue collected from the 9-1-1 surcharge to equitably and consistently support the no-fail mission of the state's one hundred ECDs. These focused discussions will continue in 2024 as we determine the most effective and efficient methods to ensure mission-critical readiness.

Finally, the TECB committed \$5 million to supporting cybersecurity initiatives across ECCs statewide. These funds will assist public safety communications professionals to improve protection of mission-critical networks and systems in increasingly networked environments. This and many more successes and initiatives are highlighted in the following pages.

The TECB remains passionately aware and deeply appreciative of the hard work conducted by the thousands of public safety telecommunicators who answer the call every day, around the clock, from Memphis to Mountain City, as well as the hundreds more who support that no-fail mission through technology, training, and administrative efforts. We remain grateful for our relationships with industry partners who help achieve our goals to remain a national leader in conversations guiding public safety communications.

Respectfully,

Stephen Martini Chair of the Tennessee Emergency Communications Board

#### **TABLE OF CONTENTS**

Introduction	1
Tennessee Emergency Communications Board Members	2
Tennessee Emergency Communications Board Staff	3
Tennessee Emergency Communications Advisory Committees	3
Operations Advisory Committee	3
Policy Advisory Committee	4
Technical Advisory Committee	4
Training Advisory Committee	5
Geographic Information Systems ("GIS") Committee	5
The 9-1-1 Emergency Communications Fund	6
Status of the Next Generation 9-1-1 Modernization Project	7
9-1-1 Telecommunicator Training	8
Emergency Communications Districts' Funding	9
Financial Status of Emergency Communications Districts	10
Emergency Communications Districts Audits	10
EXHIBITS	
Revenue & Expenditures From 7/1/2000 Through 6/30/2023 (Graph)	Α
FY2023 Financial Report	В
FY2023 TECB Expenditures (Graph)	С
Total TECB Payments to ECDs in FY2023	D
Total TECB Payments to ECDs from 7/1/1999 Through 6/30/2023	Ε
Fiscal Year 2022 Audit Findings by Description	F
Emergency Communications Districts – Base Funding and Adjustment	G

#### Introduction

The Tennessee Emergency Communications Board ("TECB"), agency administratively attached to the Department of Commerce and Insurance, was created "for the purpose of assisting emergency communications district boards of directors in operations, and accountability, and establishing management, emergency communications for all citizens of the State."3 The TECB is funded through a monthly 9-1-1 surcharge on communications services capable of connecting to 9-1-1.4

The TECB exercises financial and operational oversight over the State's one hundred emergency communications districts ("ECDs"), which are statutorily created municipalities responsible for administering and facilitating local 9-1-1 call taking and dispatching services.<sup>5</sup> The TECB is also charged with establishing technical, operational, and dispatcher training standards as well as establishing operating standards concerning acceptable uses of revenue.<sup>6</sup>

<sup>&</sup>lt;sup>3</sup> See Tenn. Code Ann. § 7-86-302(a).

<sup>&</sup>lt;sup>4</sup> See Tenn. Code Ann. §§ 7-86-128(a)(2) & 7-86-303(d).

<sup>&</sup>lt;sup>5</sup> See Tenn. Code Ann. §§ 7-86-106, 7-86-302(a), & 7-86-306(a)(11).

<sup>&</sup>lt;sup>6</sup> See Tenn. Code Ann. §§ 7-86-205, 7-86-306(a)(10) & (11).

#### **Tennessee Emergency Communications Board Members**

The TECB is comprised of nine (9) members. The Governor appoints three (3) members, who must be a current ECD director or currently serve on an ECD board of directors at the time of their appointment.<sup>7</sup> Each member represents a grand division within the state. The Governor also appoints one (1) member who has no connection to an ECD and does not fulfill any other requirements for appointment to the board.<sup>8</sup>

Both the Speaker of the Senate and the Speaker of the House appoint one (1) member at-large, who must be a current ECD director or currently serve on an ECD board of directors at the time of their appointment.<sup>9</sup>

The Speaker of the Senate designates one representative from county government<sup>10</sup>, while the Speaker of the House designates one representative from city government.<sup>11</sup> One board member is designated by the Comptroller of the Treasury.<sup>12</sup>

Members of the Board for Fiscal Year 2023 were:

Chairman Stephen Martini, Director, Davidson County ECD

Vice Chairman Brad Anders, Director, Knox County ECD

Mark Archer, Director, Henry County ECD

Greg Cothron, Designee, Comptroller of the Treasury

David Crews, Commissioner, McMinn County

Blake Lay, Mayor, City of Lawrenceburg

Phillip Noel, Director Bedford County ECD

Jennifer White, Loudon County ECD

Vacant, Public Citizen Representative

<sup>&</sup>lt;sup>7</sup> See Tenn. Code Ann. §§ 7-86-302(b)(1)(E).

<sup>&</sup>lt;sup>8</sup> See Tenn. Code Ann. §§ 7-86-302(b)(1)(B).

<sup>&</sup>lt;sup>9</sup> See Tenn. Code Ann. §§ 7-86-302(b)(1)(F) & (G).

<sup>&</sup>lt;sup>10</sup> See Tenn. Code Ann. §§ 7-86-302(b)(1)(C).

<sup>&</sup>lt;sup>11</sup> See Tenn. Code Ann. §§ 7-86-302(b)(1)(D).

<sup>&</sup>lt;sup>12</sup> See Tenn. Code Ann. §§ 7-86-302(b)(1)(A).

#### **Tennessee Emergency Communications Board Staff**

The TECB employs a dedicated staff of seven (7) individuals who are committed to supporting ECDs and facilitating statewide emergency communications. The staff is comprised of:

Curtis S. Sutton, Executive Director

Benjamin Glover, Assistant Director & General Counsel

James Barnes, Fiscal Director

Eddie Burchell, Chief, E9-1-1 Technical Service

Jennifer Schwendimann, Training Coordinator

Barbara Shank, Administrative Service Assistant 3

Vanessa Williams, Executive Assistant

#### **Tennessee Emergency Communications Board Advisory Committees**

The TECB is required to appoint a technical advisory committee and other advisory committees for the purpose of providing and receiving information to the TECB.<sup>13</sup> The following committees have been established and the individuals identified for each were committee members for all or part of the fiscal year.

#### **Operations Advisory Committee**

The TECB's Operations Advisory Committee provides technical and operational recommendations to the TECB. Its members include:

David Alexander, Director, Hardin County ECD

Christopher Burst, Operations Supervisor, Williamson County ECD

Jeff Carney, Director of Operations, Hamilton County ECD

Justin Crowther, Director, Jefferson County ECD

Tonya Cum, Technology Coordinator, Knox County ECD

Seth Graham, Director of Technical Services, Hamilton County ECD

Karen Moore, Director, Wilson County ECD

Michael Spencer, Administrator, Memphis Police Department

April White, Director, Monroe County ECD

<sup>&</sup>lt;sup>13</sup> See Tenn. Code Ann. §§ 7-86-308 and 7-86-309.

#### **Policy Advisory Committee**

The Policy Advisory Committee advises the TECB on policy matters, particularly issues impacting both 9-1-1 and other governmental agencies, as well as issues arising during legislative sessions. Committee members are selected to reflect a balance of interests, locations, and demographics. Committees typically include representatives of ECD, county, and municipal governments. Its members include:

Dale Blevins, Director, Carter County ECD
Eric Carpenter, Director, Hamblen County
Michael Guthrie, Director, Sumner County ECD
Robert Jarman, Operations Manager, Coffee County ECD
Kristy Meggs, Director, Carroll County ECD
Jamison Peevyhouse, Director of Public Safety, RapidSOS
Eric Ritzman, Director, Cumberland County ECD
Linda Nichols, Director, Cheatham County ECD
John Stuermer, Director, Hamilton County ECD
Dana Swims, Director, McNairy County ECD
Justin Whipple, Director, Benton County ECD

#### **Technical Advisory Committee**

The Technical Advisory Committee is composed of representatives of 9-1-1 service suppliers and non-wireline service providers. Created for the purpose "of providing and receiving operational and technical information and advice on all aspects of wireless enhanced 9-1-1 service" pursuant to Tenn. Code Ann. § 7-86-308. Its members include:

Lawson Dripps, AT&T Public Safety Relations Manager Rich Johnston, West Safety Services Jamison Peevyhouse, RapidSOS Director of Public Safety Susan Nelson, GeoComm Bob Sabin, Ryan Public Safety Solutions

#### **Training Advisory Committee**

During FY 2016, the TECB formed a Training Advisory Committee for the purpose of reviewing the state's telecommunicator/dispatcher training requirements promulgated pursuant to Tenn. Code Ann. § 7-86-205. Recommendations are given to the TECB ensuring requirements provide Tennesseans with the highest level of 9-1-1 service. The committee is comprised of ECD directors, training coordinators, fire, emergency medical services ("EMS"), and law enforcement. Its members include:

Adam Biggs, Training and QA Specialist, Hamilton County ECD
Cynthia Gunter, Administration Manager, Bradly County ECD
Jonathan Hopson, Training and QA Coordinator, Williamson County ECD
Lesley Hughes, Training Coordinator, Carter County ECD
Sean Lovejoy, Training and QA Manager, Memphis Police Department
Linda Nichols, Director, Cheatham County ECD
Cynthia Samples, Shift Supervisor, Hamblen County ECD
Lynn Thompson, Assistant Director, Maury County ECD
James Wood, Senior GIS Analyst, Mission Critical Partners

#### **Geographic Information Systems ("GIS") Committee**

In November 2019, the TECB voted to create a nine (9) member special Geographic Information Systems ("GIS") committee to explore possible solutions to the various GIS issues. Its members include:

Angela Bledsoe, GIS and CAD Database Coordinator, Bradley County ECD Andrew Griswold, GIS Analyst, Department of Finance and Administration Ryan Janikula, GIS Manager, Loudon County ECD Lesley Musick, Director, Sullivan County ECD Ernie Qualls, GIS Specialist, Lincoln County ECD Karen Velliquette, GIS Analyst, Rhea and Roane County ECD Justin Whipple, Director, Benton County ECD James Wood, Senior GIS Specialist, Mission Critical Partners HeeChong Yu, GIS Analyst, Department of the Military

#### The 9-1-1 Emergency Communications Fund

The 9-1-1 Emergency Communications Fund operates as a distinct fund within the state treasury and consists of deposits primarily derived from 9-1-1 surcharges collected by the TECB, along with the interest accrued on these deposits. <sup>14</sup> Notably, the 9-1-1 surcharge serves as the exclusive recurring revenue source for the TECB.

This surcharge is imposed on communication services capable of connecting individuals to a public safety answering point (PSAP) by dialing or entering the digits "9-1-1". The revenue generated from these surcharges contributes to the funding of essential operations and initiatives aimed at maintaining and enhancing the state's emergency communication systems, ensuring prompt and effective responses to emergency calls placed via the 9-1-1 service.

Disbursements from the 9-1-1 Emergency Communications Fund are strictly limited to the operational and administrative expenses of the TECB, ensuring the efficient functioning and advancement of emergency communication services in the state of Tennessee.<sup>16</sup> The authorized expenses primarily include:

- Distributing a statutorily determined base funding amount to each ECD. This base funding is essential for supporting the operational needs and functionalities of the districts.
- Implementation and maintenance costs associated with the development of an Internet Protocol (IP)-based Next Generation 9-1-1 (NG9-1-1) network. This initiative aims to modernize and enhance the state's emergency communication systems to adapt to evolving technologies and improve emergency response capabilities.
- 3. Funding directed to the Tennessee Public Utilities Commission for the Tennessee Relay Services/Telecommunications Devices Access Program (TRS/TDAP). This program is designed to assist individuals in Tennessee whose disabilities hinder their use of communication services and technologies. It aims to facilitate accessibility and ease of communication for individuals facing such challenges.

The Emergency Communications Fund decreased from the July 1, 2022, beginning balance of \$44,499,495.54 to a June 30, 2023, ending balance of \$43,121,490.49. During fiscal year 2023, total cash receipts of \$149,793,215 were collected from the 9-1-1 surcharge. This was comprised of \$28,999,174 from prepaid cell phone service sales and \$120,794,041 from standard 9-1-1 service surcharges.

6

<sup>&</sup>lt;sup>14</sup> See Tenn. Code Ann. § 7-86-303(d).

<sup>&</sup>lt;sup>15</sup> See Tenn. Code Ann. § 7-86-103(7) and § 7-86-128(a)(1).

<sup>&</sup>lt;sup>16</sup> See Tenn. Code Ann. § 7-86-102(d).

The TECB had total expenditures of \$152,121,915 for the fiscal year. Payments to or on behalf of ECDs totaled over \$132 million, constituting 87.1% of the total TECB expenditures. Payments to ECDs included statutory base and excess revenue distributions as well as TECB discretionary recurring and non-recurring subsidies and reimbursements. Payments to individual districts are identified in Exhibit D.

In addition to payments to ECDs, the TECB invested \$15.6 million to advance NG9-1-1 across the state. Approximately \$1.8 million was expended for administration, accounting for an almost two percent of total expenditures. The 9-1-1 Funding Modernization and IP Transition Act of 2014 requires the TECB to reimburse the Tennessee Public Utilities Commission ("TPUC") for TRS/TDAP. The TECB reimbursed the TPUC \$1.2 million for the cost of providing these services and programs.

The 9-1-1 Funding Modernization and IP Transition Act of 2014 also requires the TECB to annually distribute to each ECD a base amount equal to the average total recurring annual revenue the ECD received for fiscal years 2010 through 2012.<sup>17</sup> The Act guarantees no ECD will receive less than the total amount it received in fiscal year 2012. The adjusted base amounts for each ECD are identified in Exhibit G.

#### **Status of Next Generation 9-1-1 Modernization Project**

Ensuring a robust and dependable 9-1-1 service remains a top priority for the Tennessee Emergency Communications Board. Tennessee continues to lead the way in Next Generation 9-1-1 with its nationally recognized Emergency Services Internet Protocol Network (ESInet), hosted Call Handling as a Service (CHaaS) solution, and the statewide implementation of Text-to-9-1-1 services.

Under the TECB's contract with AT&T for NG9-1-1 services, each 9-1-1 call center will benefit from two redundant physical connections to the NG9-1-1 network, alongside a wireless backup connection through AT&T's FirstNet wireless network. This innovative NG9-1-1 system will sustain Tennessee's national leadership in NG9-1-1 and empower the TECB to offer advanced technology services, including the deployment of Text-to-9-1-1.

At the end of calendar year 2023 the adoption of Text-to-9-1-1 services in Tennessee made notable progress. Specifically, 40% of PSAPs in the state are actively accepting Text-to-9-1-1 service requests. Furthermore, an additional 20% of PSAPs initiated requests to activate Text-to-9-1-1 through wireless service providers. Meanwhile, the remaining 40% of PSAPs submitted requests to implement Text-to-9-1-1 services and are working diligently to be able to offer that service.

<sup>&</sup>lt;sup>17</sup> See Tenn. Code Ann. § 7-86-303(e).

During the fiscal year of 2023, the TECB allocated a total of \$15,588,374 towards the implementation and maintenance of the NG9-1-1 project. This expenditure encompassed several key initiatives:

- 1. Integration and adaptation of the NetTN system for NG9-1-1 purposes.
- 2. Financing the start-up costs associated with the statewide hosted controller, also known as the Call Handling as a Service program.
- 3. Maintenance of a twenty-four-hour network operations center dedicated to assisting PSAPs with technical issues.
- 4. Procurement of Esri GIS software licenses, essential for the functionality of the NG9-1-1 project.

These investments were aimed at bolstering the NG9-1-1 infrastructure, ensuring its effectiveness, and providing necessary tools and support for PSAPs to enhance emergency communication services across Tennessee.

The TECB projects annual recurring operational costs of approximately \$16.5 million to maintain the NG9-1-1 program.

#### 9-1-1 Telecommunicator Training

The TECB is committed to ensuring that 9-1-1 telecommunicators in Tennessee deliver the highest standard of 9-1-1 service. To fulfill this commitment, the TECB offers an array of education and training opportunities designed for 9-1-1 districts and telecommunicators.

In the fiscal year 2023, the TECB continued its provision of a no-cost online training service for Tennessee's 9-1-1 telecommunicators through a contract with Virtual Academy ("V-Academy"). This platform directly enhances the frontline operations of 9-1-1 services in Tennessee, resulting in significant time and cost savings for local jurisdictions. It empowers local 9-1-1 personnel to fulfill Tennessee's training requirements while concurrently reducing expenses related to travel, staffing, and tuition costs within ECDs.

Throughout fiscal year 2023, the platform had over 2,900 users. It successfully delivered over 13,400 hours of content to Tennessee's 9-1-1 telecommunicators, notably including 2,300 hours dedicated to Telecommunicator-Cardiopulmonary Resuscitation (T-CPR) training. This comprehensive and accessible training signifies the TECB's unwavering dedication to enhancing the skills and proficiency of 9-1-1 telecommunicators across the state.

#### **Emergency Communications Districts' Funding**

Exhibit D presents a comprehensive record of payments made by the Tennessee Emergency Communications Board to various districts for diverse funding programs, each serving specific purposes within the 9-1-1 system in the state. Here's a breakdown of each funding program:

- 1. **Base Funding for Districts**: The base funding for districts is determined by calculating the average total recurring annual revenue received by the district from TECB distributions and direct remittances of 9-1-1 surcharges for fiscal years 2010, 2011, and 2012. The TECB is prohibited from reducing the base amount unless there's a corresponding reduction in local government funding for the emergency communications district. Base funding adjustments are permitted under certain conditions outlined in Tenn. Code Ann. § 7-86-303(e)(2), allowing increases upon request from districts meeting specified criteria. The TECB facilitated this increase request through Rule 0780-06-04-.03.
- 2. Additional Distribution of Surcharge Revenue: Tenn. Code Ann. § 7-86-130 mandates that any 9-1-1 surcharge revenue collected beyond the TECB's fiscal requirements and mandatory bi-monthly payments to emergency communications districts must not revert to the general fund. At least fifty percent (50%) of excess revenue collected must be distributed to emergency communications districts, per the statute. However, Policy 15 adopted by the TECB directs the distribution of one hundred percent (100%) of the determined amount to the districts.
- 3. **Surcharge Subsidy**: Following the increase in the 9-1-1 surcharge from \$1.16 to \$1.50 effective January 1, 2021, the TECB introduced the Surcharge Subsidy. This initiative ensures that the entirety of the surcharge increase contributes to sustaining the long-term solvency and operations of emergency communications districts.
- 4. **Controller Subsidy Program**: Established on May 2, 2018, this program operates in conjunction with the statewide hosted controller system for Call Handling as a Service (CHaaS). Districts receive an annual payment of \$4,000 per eligible call-taking position to support maintaining the controller. Additionally, districts can engage in agreements with the TECB, permitting payment to AT&T for one half (½) of the recurring CHaaS costs on the district's behalf.
- 5. Payment of ANI/ALI Circuits and Trunking: Initiated in 2000, this program covers the cost of ANI/ALI circuits and trunking required to handle wireless Phase-I 9-1-1 calls. Payments are made directly to carriers like Intrado, BellSouth, Frontier, and Sprint. However, in cases where seventeen ECDs are served by local cooperatives or independent telephone companies, these ECDs are billed for the monthly service and subsequently reimbursed by the TECB.

#### **Financial Status of Emergency Communications Districts**

The TECB actively monitors the financial status of all 100 ECDs in the state. Those districts meeting the statutory criteria for being "financially distressed" fall under the supervision and evaluation of the TECB as outlined in Tenn. Code Ann. § 7-86-304(d) and TECB Policy No. 6.

For fiscal year 2022, 99 districts have submitted audits to the Comptroller of the Treasury. Among these districts, five (5) reported a negative change in net position. Notably, one (1) district had experienced two (2) consecutive years of negative change in net position, while four (4) districts had faced three (3) or more consecutive years of negative change in net position.

After removing depreciation costs from consideration as an ongoing expense per Tenn. Code Ann. § 7-86-305(c) and § 7-86-304(d)(2)(B), the TECB conducted a thorough evaluation of all districts with negative change in net position. Based on an analysis of the fiscal year 2022 audit report and the presence of several years of negative change in net position, the TECB identified Bledsoe County Emergency Communications District as the only financially distressed district.

Subsequently, TECB staff engaged with the board of Bledsoe County Emergency Communications District to discuss strategies and plans aimed at averting further negative changes in net position. This proactive engagement reflects the TECB's commitment to assisting financially distressed districts in addressing their financial challenges and fostering more stable operational conditions.

#### **Emergency Communications Districts Audits**

In accordance with Tenn. Code Ann. § 7-86-304, the TECB may act upon any adverse findings noted in ECD audits and order such action as may be necessary to remedy the adverse findings. Below is a comparative breakdown of reported findings in Emergency Communications District audit reports over the last three (3) years. The total number of reported issues decreased slightly from 2020 to 2022, highlighting ongoing efforts to address and rectify these concerns. Fiscal year 2022 findings for each ECD are found in Attachment F.

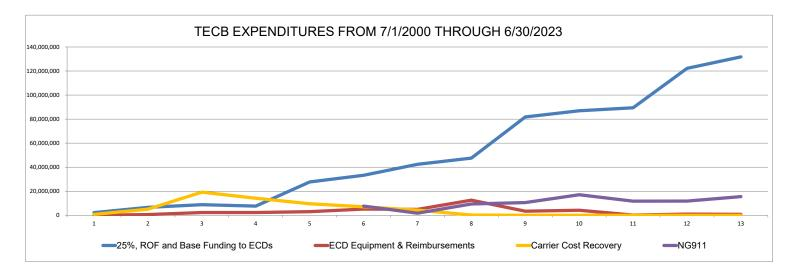
Material Weaknesses, Significant Deficiencies, or Compliance Issues reported:

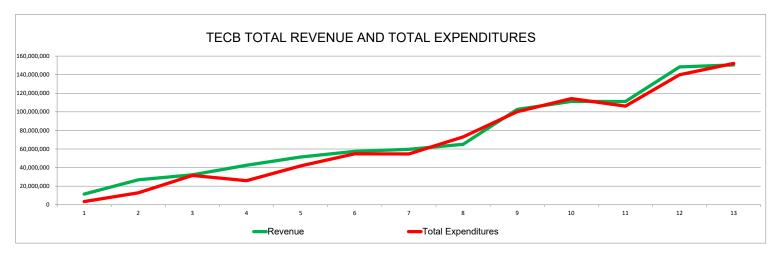
Weakness, Deficiency, or Compliance issue	2020	2021	2022
Inappropriate use of funds	0	0	2
Management lacks GAAP skills & knowledge	2	2	1
Expenses exceeded budget	24	19	15
Segregation of duties	13	13	13

Weakness, Deficiency, or Compliance issue	2020	2021	2022
Policy & procedure requirements	3	7	5
Non-compliance with policies or laws	0	0	1
Banking Issues	1	2	2
Inadequate supporting documents	1	1	0
Retirement Plan not reconciled	0	0	2
Deficiencies recording transactions	6	4	5
Surety Bond coverage	0	0	1
Total	<u>50</u>	<u>48</u>	<u>47</u>

# Only Every Other Year Printed TENNESSEE EMERGENCY COMMUNICATIONS BOARD REVENUE AND EXPENDITURES FROM 7/1/2000 THROUGH 6/30/2023

	Year 1	Year 3	Year 5	Year 7	Year 9	Year 11	Year 13	Year 15	Year 17	Year 19	Year 21	Year 23	Year 24
FY	2000	2002	2004	2006	2008	2010	2012	2014	2016	2018	2020	2022	2023
Administration and TRA/TDAP	372,812	427,268	1,172,783	1,649,936	1,424,447	1,566,232	1,185,889	3,102,333	4,193,591	5,876,594	4,643,116	4,777,060	3,930,068
25%, ROF and Base Funding to ECDs	2,258,345	6,634,283	8,828,899	7,670,805	27,755,744	33,302,610	42,438,987	47,601,821	81,819,277	86,941,334	89,405,695	122,208,242	131,774,896
ECD Equipment & Reimbursements	42,631	602,902	2,298,578	2,337,905	3,013,485	5,209,471	4,915,914	12,620,900	3,464,982	4,250,405	237,500	1,008,917	825,119
Carrier Cost Recovery	773,582	5,128,323	19,278,285	14,217,928	9,623,470	7,083,770	4,352,970	272,577	43,571	45,654	42,426	28,847	3,457
NG911						7,669,002	1,787,813	9,407,352	10,628,595	17,123,465	11,780,453	11,839,668	15,588,374
Revenue	11,496,053	26,797,718	32,232,922	42,492,085	51,362,089	57,489,286	59,689,588	65,032,815	102,617,405	111,227,735	111,153,953	148,290,735	150,495,216
Total Expenditures	3,447,370	12,792,776	31,578,545	25,876,574	41,817,146	54,831,085	54,681,573	73,004,983	100,150,016	114,237,452	106,109,190	139,862,734	152,121,914

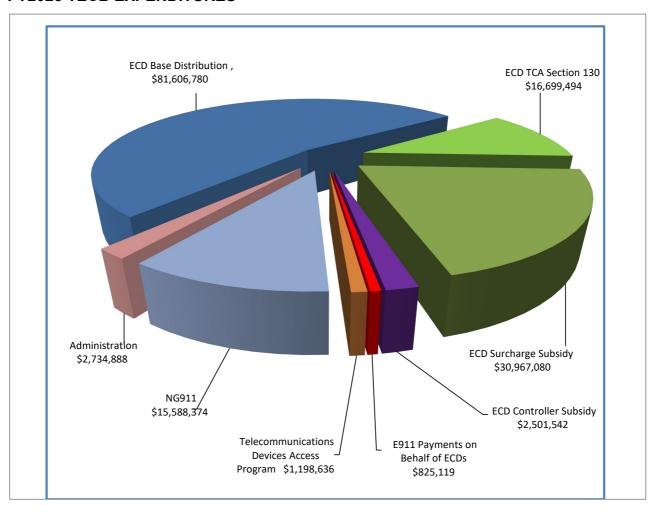




# TENNESSEE EMERGENCY COMMUNICATIONS BOARD FY2023 FINANCIAL REPORT 3rd Preliminary Closing Report

Regular Salaries and Wages (70100)  Work Plan 841,100.00 649,	042.34
	373.78
Overtime (70104) 0.00	0.00
·	923.93
	242.05
Payroll Expenditures 1,167,500.00 943,	640.05
Travel (703) 44,900.00 15,4	562.68
Printing, Duplicating & Film Proc. (704) 1,700.00	0.00
Utilities and Fuel (705) 2,900.00	0.00
Communications & Shipping (706) 1,500.00	391.45
Maint., Repairs and Svcs by Others (707) 2,000.00	0.00
Third Party Prof. & Admin. Svcs (708) 1,431,200.00 1,130,2	205.26
Supplies and Office Furniture (709) 19,300.00	590.72
Rentals and Insurance (710) 2,300.00 2,	169.91
Motor Vehicle Operation (711) 3,000.00	0.00
Awards and Indemnities (712) 1,200.00	0.00
Grants and Subsidies (713) 131,847,900.00 132,007,	148.32
Unclassified Expenses (714) 1,800.00	300.00
Inventory (715) 0.00	0.00
Equipment (716) 10,000.00	0.00
Land (717) 0.00	0.00
Buildings (718) 0.00	0.00
Lost Discounts (719) 0.00	0.00
Highway Construction (720) 0.00	0.00
Training of State Employees (721) 6,000.00 10,3	324.22
Computer Related Items (722) 15,004,000.00 15,050,9	975.14
State Prof. Svcs. (725) 3,627,600.00 2,960,0	006.83
Other Expenditures 152,007,300.00 151,178,	274.53
TOTAL EXPENDITURES 153,174,800.00 152,121,9	914.58
Adjusted Year-to-I	Date
REVENUES <u>Work Plan</u> <u>Total</u>	
E-911 121,179,600.00 120,794,	040.98
Prepaid Wireless Telephone Charge 29,736,200.00 28,999,	174.01
Refund of Prior Year Expenditures 0.00	0.00
Federal Revenue 0.00	0.00
Departmental Interest 28,000.00 699,	301.04
·	200.00
TOTAL REVENUES 150,943,800.00 150,495,3	216.03

# TENNESSEE EMERGENCY COMMUNICATIONS BOARD FY2023 TECB EXPENDITURES



Description	Expenditures	Percentage			
ECD Base Distribution	81,606,780	87.2%	ECD total		
ECD TCA Section 130	16,699,494				
ECD Surcharge Subsidy	30,967,080				
ECD Controller Subsidy & ANI/ALI Support	2,501,542				
E911 Payments on Behalf of ECDs	825,119				
Telecommunications Devices Access Program	1,198,636	0.8%	TDAP total		
NG911	15,588,374	10.2%	NG total		
Administration	2,734,888	1.8%	Admin total		

**Total Expenditures** \$ 152,121,914 | 100.0%

Note: Cash basis may differ from accrual basis.

TOTAL TE	CB PAYMEN	TS TO ECDS	IN FY2023			
ECD	Adjusted Base	Surcharge Subsidy	Section 7-86-130	Controller Subsidy	ANI/ALI & CAMA	Total
Anderson	362,524	151,872	81,900	32,000	0	628,296
Bedford	595,704	230,244	124,162	0	0	950,110
Benton	274,236	107,736	58,099	0	0	440,071
Bledsoe	292,854	110,232	59,443	8,000	0	470,529
Blount	1,426,740	537,018	289,596	20,000	0	2,273,354
Bradley	1,292,694	486,564	262,388	40,000	0	2,081,646
Brentwood	864,126	325,254	175,398	44,000	0	1,408,778
Bristol	497,574	187,284	100,997	24,000	0	809,855
Campbell	479,820	180,600	97,392	12,000	4,884	774,696
Cannon	291,630	109,770	59,194	12,000	2,226	474,820
Carroll	412,920	155,424	83,814	20,000	5,040	677,198
Carter	755,094	291,744	157,326	0	0	1,204,164
	492,036	185,202	99,872	16,000	0	793,110
Cheatham Cheater	·	·		10,000	0	
Chester	287,784	112,836	60,850	ŭ	-	461,470
Claiborne	525,578	201,186	108,494	16,000	0	851,258
Clay	254,928	95,952	51,745	12,000	2,126	416,751
Clinton	228,966	86,184	46,475	8,000	0	369,625
Cocke	537,756	202,410	109,152	12,000	0	861,318
Coffee	635,334	239,136	128,959	24,000	0	1,027,429
Crockett	253,980	95,598	51,552	12,000	0	413,130
Cumberland	877,776	330,390	178,168	24,000	0	1,410,334
Davidson	6,684,210	2,515,908	1,356,743	196,000	0	10,752,861
Decatur	257,106	96,774	52,187	12,000	0	418,067
DeKalb	412,098	155,112	83,647	12,000	2,226	665,083
Dickson	499,158	193,902	104,566	0	0	797,626
Dyer	594,744	229,884	123,968	16,000	0	964,596
Fayette	525,174	202,188	109,034	0	0	836,396
Fentress	333,468	125,514	67,686	16,000	5,432	548,100
Franklin	494,568	186,156	100,386	20,000	0	801,110
Gibson	763,350	287,322	154,943	40,000	0	1,245,615
Giles	527,358	204,516	110,290	0	0	842,164
Grainger	388,560	146,250	78,869	12,000	0	625,679
Greene	748,464	281,718	151,921	12,000	0	1,194,103
Grundy	315,168	118,626	63,972	8,000	0	505,766
Hamblen	876,360	340,398	183,565	0	0	1,400,323
Hamilton	5,095,614		1,034,294	292,000	0	8,339,874
Hancock		1,917,966				
	225,900	85,026	45,853	8,000	0	364,779
Hardeman :	368,580	143,250	77,249	0	0	589,079
Hardin	435,864	164,058	88,471	12,000	0	700,393
Hawkins	734,580	276,492	149,103	16,000	0	1,176,175
Haywood	302,874	120,024	64,725	0	0	487,623
Henderson	405,750	152,724	82,358	12,000	0	652,832
Henry	467,784	176,070	94,950	20,000	0	758,804
Hickman	334,974	126,084	67,992	12,000	0	541,050
Houston	264,744	99,648	53,737	16,000	0	434,129
Humphreys	378,654	142,524	76,858	16,000	0	614,036
Jackson	274,416	106,302	57,324	0	0	438,042
Jefferson	702,786	264,528	142,650	24,000	0	1,133,964
Johnson	361,758	140,682	75,864	0	0	578,304
Kingsport	733,230	289,536	156,137	0	0	1,178,903

#### TENNESSEE EMERGENCY COMMUNICATIONS BOARD TOTAL TECB PAYMENTS TO ECDs IN FY2023 Surcharge Controller ANI/ALI & Section ECD Adjusted Base Subsidy 7-86-130 Subsidy CAMA Total Knox 5,938,206 2,235,114 1,205,321 48,000 0 9,426,641 0 402,741 Lafollette 249,936 94,074 50,731 8,000 Lake 201,414 75,810 40,882 8,000 0 326,106 0 Lauderdale 387,318 148,794 80,240 0 616,352 Lawrence 581,496 226,398 122,090 0 0 929,984 Lewis 259,992 97,860 52,773 8,000 0 418,625 Lincoln 442,776 166,662 89,874 16,000 0 715,312 Loudon 591,444 222,618 120,049 44,000 0 978,111 2,725 85,733 16,000 685,816 Macon 422,376 158,982 Madison 1,142,904 449,760 242,539 0 1,835,203 24,000 0 Marion 366,372 137,898 74,366 602,636 Marshal 500,430 198,900 107,260 0 806,590 0 0 0 Maury 1,117,992 429,840 231,798 1,779,630 McMinn 612,204 230,430 124,263 32,000 0 998,897 0 McNairy 408,282 153,678 82,872 12,000 656,832 Meigs 236,472 93,522 50,434 0 0 380,428 Monroe 483,840 188,136 101,456 0 0 773,432 Montgomery 1,939,230 741,960 400,115 0 0 3,081,305 Moore 197,094 74,184 40,006 12,000 0 323,284 73,679 Morgan 362,988 12,000 0 585,293 136,626 Oak Ridge 525,054 197,628 106,574 16,000 0 845,256 Obion 542,196 208,596 112,489 0 0 863,281 Overton-Pickett 644,520 130,823 24,000 1,728 1,043,663 242,592 5,753 263,562 99,204 53,497 12,000 434,016 Perry Polk 279,096 105,048 56,650 16,000 0 456,794 Putnam 800,646 301,362 162,513 36,000 0 1,300,521 Rhea 496,824 187,002 100,844 16,000 0 800,670 Roane 640,518 250,122 134,882 0 0 1,025,522 Robertson 780,840 304,446 164,177 0 0 1,249,463 Rutherford 1,736,058 653,442 352,380 164,000 0 2,905,880 Scott 335,226 126,180 68,043 8,000 4,529 541,978 Sequatchie 311,052 117,078 63,137 8,000 1,068 500,335 221,499 0 Sevier 1,091,250 410,742 96,000 1,819,491 Shelby 3,510,714 1,893,206 408,000 0 15,139,106 9,327,186 0 Smith 308,958 116,292 62,711 8,000 495,961 Stewart 271,986 102,372 55,207 8,000 0 437,565 0 Sullivan 1,019,424 383,706 206,920 24,000 1,634,050 Sumner 1,421,196 534,930 288,471 72,000 0 2,316,597 **Tipton** 729,642 274,632 148,101 20,000 0 1,172,375 Trousdale 211,470 79,596 42,924 8,000 0 341,990 Unicoi 352,716 137,280 74,029 0 0 564,025 63,177 0 483,585 Union 303,252 117,156 0 Van Buren 231,672 87,198 47,024 8,000 0 373,894 0 Warren 673,152 253,374 136,635 24,000 1,087,161 Washington 1,787,442 692,358 0 2,853,165 373,365 0 3,804 314,844 118,506 63,906 8,000 509,060 Wayne Weakley 451,836 170,070 91,712 20,000 0 733,618 White 0 479,496 180,480 97,326 20,000 777,302 Williamson 1,581,396 595,230 320,988 88,000 0 2,585,614 Wilson 1,776,321 1,104,156 436,680 235,485 0 Total 81,606,780 30,967,080 16,699,494 2,460,000 41,542 131,774,896

## TENNESSEE EMERGENCY COMMUNICATIONS BOARD TOTAL TECB PAYMENTS TO ECDs FROM 7/1/1999 THROUGH 6/30/2023

Emergency Communications District	Prior to 1/1/15 25% and ROF* Combined	Base, Excess & Subsidies Since 1/1/15	Non-Recurring and Equipment Total Payments	Total	Emergency Communications District	Prior to 1/1/15 25% and ROF* Combined	Base, Excess & Subsidies Since 1/1/15	Non-Recurring and Equipment Total Payments	Total
Anderson	2,585,198	4,285,937	798,510	7,669,645	Knox	23,352,617	61,790,853	2,154,738	87,298,208
Bedford	2,771,725	6,346,050	852,262	9,970,037	Lafollette	1,434,179	2,631,636	734,276	4,800,091
Benton	1,759,169	2,898,982	756,336	5,414,487	Lake	1,450,228	2,124,603	809,935	4,384,766
Bledsoe	1,579,816	3,076,445	899,843	5,556,104	Lauderdale	2,147,448	4,050,031	668,991	6,866,470
Blount	6,396,609	14,842,628	1,317,310	22,556,547	Lawrence	2,793,951	6,197,878	954,094	9,945,922
Bradley	5,185,054	13,603,986	1,271,784	20,060,825	Lewis	1,537,764	2,724,282	742,020	5,004,067
Brentwood	2,363,232	9,183,830	778,622	12,325,683	Lincoln	2,547,302	4,643,392	799,307	7,990,001
Bristol	2,062,694	5,244,467	841,617	8,148,779	Loudon	2,848,718	6,328,097	999,460	10,176,275
Campbell	2,502,872	5,054,260	875,356	8,432,488	Macon	2,109,734	4,460,122	848,559	7,418,415
Cannon	1,619,148	3,084,421	795,629	5,499,198	Madison	5,256,685	12,113,896	1,025,957	18,396,538
Carroll	2,342,084	4,357,942	885,466	7,585,492	Marion	2,189,200	3,899,634	813,828	6,902,662
Carter	3,408,962	8,024,843	978,704	12,412,509	Marshall	2,233,121	5,346,759	863,606	8,443,486
Cheatham	2,662,339	5,170,777	855,135	8,688,250	Maury	4,568,945	11,712,009	1,118,424	17,399,378
Chester	1,830,387	3,042,912	764,186	5,637,485	McMinn	3,280,509	6,464,975	842,780	10,588,264
Claiborne	2,563,588	5,613,328	797,180	8,974,095	McNairy	2,188,577	4,284,157	807,454	7,280,188
Clay	1,462,833	2,704,037	902,560	5,069,430	Meigs	1,504,503	2,575,331	853,960	4,933,794
Clinton	1,382,443	2,406,092	744,945	4,533,480	Monroe	2,822,993	5,123,452	844,978	8,791,424
Cocke	2,528,825	5,622,186	826,801	8,977,813	Montgomery	7,547,834	20,409,114	1,515,690	29,472,639
Coffee	3,249,786	6,655,605	892,540	10,797,931	Moore	1,386,321	2,099,959	729,993	4,216,273
Crockett	1,605,322	2,683,544	753,870	5,042,735	Morgan	1,966,755	3,823,961	761,726	6,552,442
Cumberland	3,310,847	9,212,071	869,097	13,392,015	Oak Ridge	2,078,648	5,524,262	779,666	8,382,575
Davidson	29,306,750	69,782,512	2,832,356	101,921,617	Obion	2,536,656	5,664,755	869,936	9,071,348
Decatur	1,606,419	2,714,437	896,608	5,217,464	Overton-Pickett	3,367,188	6,803,721	1,474,921	11,645,830
DeKalb	1,952,013	4,332,934	801,926	7,086,873	Perry	1,484,824	2,784,193	923,698	5,192,716
Dickson	2,955,647	5,224,989	841,683	9,022,319	Polk	1,754,846	2,962,480	929.890	5,647,217
Dyer	2,836,033	6,387,476	811,809	10,035,318	Putnam	3,734,783	8,416,163	949,173	13,100,118
Fayette	2,559,195	5,497,587	803,683	8,860,466	Rhea	2,387,802	5,231,687	840,979	8,460,468
Fentress	1,940,116	3,519,585	830,307	6,290,008	Roane	3,297,766	6,783,169	861,122	10,942,057
Franklin	2,678,281	5,197,159	823,154	8,698,595	Robertson	3,456,883	8,385,216	857,697	12,699,796
Gibson	3,037,793	8,117,930	868,959	12,024,682	Rutherford	9,542,899	18,673,971	1,256,292	29,473,162
Giles	2,296,848	5,550,653	802,509	8,650,011	Scott	2,030,954	3,495,554	852,074	6,378,582
Grainger	2.060.049	4,088,982	1,118,586	7,267,616	Seguatchie	1,561,025	3,265,036	907,565	5,733,627
Greene	3,596,042	7,765,872	864,945	12,226,859	Sevier	4,779,201	11,696,894	1,058,116	17,534,211
Grundy	1,632,295	3,307,691	851,282	5,791,269	Shelby	39,392,065	98,029,142	3,339,329	140,760,536
Hamblen	3,541,249	9,316,503	973,914	13,831,666	Smith	1,898,073	3,233,794	758,257	5.890.124
Hamilton	21,167,831	54,318,956	2,199,184	77,685,970	Stewart	1,590,858	2,853,812	744.337	5,189,007
Hancock	1,426,271	2,382,529	731,695	4,540,495	Sullivan	4,939,158	10,697,849	1,042,996	16,680,003
Hardeman	2,248,055	3,888,737	780,625	6,917,417	Sumner	7,469,597	15,008,859	1,062,882	23,541,338
Hardin	2,132,166	4,549,564	814,694	7,496,424	Tipton	3,348,428	7,665,249	859,277	11,872,953
Hawkins	3,322,899	7,663,903	1,035,213	12,022,015	Trousdale	1,320,481	2,228,478	732,766	4,281,725
Haywood	1,976,466	3,222,063	762,483	5,961,011	Unicoi	1,921,112	3,784,058	767,999	6,473,169
Henderson	2,150,413	4,242,927	814,069	7,207,409	Union	1,904,654	3,235,646	777,954	5,918,254
Henry	2,541,484	4,919,188	832,829	8,293,501	Van Buren	1,384,225	2,442,347	832,092	4,658,664
Hickman	2,081,704	3,516,831	767,470	6,366,005	Warren	2,800,903	7,100,470	768,028	10,669,401
Houston	1,470,569	2,826,438	751,843	5,048,849	Washington	6,541,003	18,956,921	1,271,462	26,769,386
Humphreys	1,978,044	4,006,990	751,643	6,743,288	Wayne	1,772,973	3,297,547	804,394	5,874,914
Jackson	1,553,122	2,916,032	801,220	5,270,374	Weakley	2,713,507	4,762,680	939,955	8,416,141
Jefferson	3,019,859	7,391,213	921,055	11,332,126	White	2,121,316	5,072,768	939,955	8,133,943
					Williamson				
Johnson	1,920,866	3,864,860 7,856,800	779,448	6,565,174	Wilson	6,718,592 5,801,088	16,731,510	1,058,720	24,508,822
Kingsport	2,982,399	7,856,800	1,007,931	11,847,130		5,891,088	11,857,577	1,024,800 95 513 498	18,773,465 1 336 501 834
		v differ from acc			Grand Total	380,052,705	860,935,635	95,513,498	1,336,501,83

Note: Cash basis shown here may differ from accrual basis.

<sup>\*</sup> ROF = Recurring Operational Funding

### TENNESSEE EMERGENCY COMMUNICATIONS BOARD FISCAL YEAR 2022 ECD AUDIT FINDINGS BY DESCRIPTION

///////														
									,	/,	/8	/		
									/		3AB	/	aintail enn.	
										apply			of the of the	
									(e)	"		y and	lines, ion s	
							/,	, vie	du	/ ies	il sold		edy aright and	
						/.	/ <u>\`</u>	KUOXX	/ 6	Jiffi Circ	ablis	BIS	cume ciled Deficie	
						unds	cills of	dget	10t	OLES	20110	<b>"</b> / .	add red aird as	
					(eg)	S S	B	Outie	3/1/65	With	//	200ti	10 Col. 12 Colfor a let a colfor	
			de		JE (II)	also also		)/ <sub>0</sub> 00	305,130	CE SUP	3/5)	IDE P	all 10/2 100 CO's	
	ECD Total Findings extremely self-supplied by the s													
ECD	~	otal.	OBDD!	Nanas	19e1	edies	olicy	101.00	Saukii	ades	eire	(130)	aureit	
Anderson	0	<u> </u>	<u> </u>	<u> </u>		<u> </u>		<u> </u>	<u> </u>				<del>y</del>	
Bedford	0													
Benton	0												<del> </del>	
Bledsoe	2		1			1							Repeat findings 1	
Blount	0												repeat infamge	
Bradley	2			1		1							Repeat findings 1	
Brentwood	0					•							r topout infamigo	
Bristol	0													
Campbell	0													
Cannon	1				1								Repeat findings 1	
Carroll	0				<u> </u>								repeat illiangs	
Carter	0													
Cheatham	0													
Chester	0													
Claiborne	1	1												
Clay	1	•			1								Repeat findings 1	
Clinton	0												r topout illiuligo	
Cocke	0													
Coffee	0													
Crockett	0													
Cumberland	0													
Davidson	0													
Decatur	0													
DeKalb	0													
Dickson	1				1								Repeat findings 1	
Dyer	1										1		Repeat findings	
Fayette	0												rtopout iiiuiigo	
Fentress	0													
Franklin	0													
Gibson	0													
Giles	3			1				1		1				
Grainger	0									'				
Greene	0													
Grundy	0													
Crundy	U	<u> </u>	<u> </u>	<u> </u>	<u> </u>	<u> </u>	<u> </u>	<u> </u>	<u> </u>					

A material weakness is a deficiency, or a combination of deficiencies, in internal control, such that there is a reasonable possibility that a material misstatement of the entity's financial statements will not be prevented, or detected and corrected on a timely basis.

A significant deficiency is a deficiency, or a combination of deficiencies, in internal control that is less severe than a material weakness, yet important enough to merit attention by those charged with governance.

A compliance issue results from requirements of certain provisions of laws, regulations, contracts, and grant agreements. Noncompliance could have a direct and material effect on the determination of financial statement amounts. Material instances of noncompliance are required to be reported under Government Auditing Standards.

TENNESSEE EMERGENCY COMMUNICATIONS BOARD FISCAL YEAR 2022 ECD AUDIT FINDINGS BY DESCRIPTION														
											/	/	/////	
	//^///8///													
								,	/,	/VIV	31/	/,	nainte renn.	
	ECD Total Findings and Land Land Land Land Land Land Land													
								/	dele			dans	dutes (ation ies)	
								COMIG		ricies	blish	0100	neited science	
						\ds/	/ <sub>8</sub> & \		/ (s)	)), e3	Salicy	·//	Documental Della	
					\\\\\\\\\\\\\\\\\\\\\\\\\\\\\\\\\\\\\\	Mile e	All BY	do	3500	202	99	, til	id is recording tage	
			.د		138 1 1	acks.c	eed	Dilli	dille	E Wis	5/3	1000	and Recooner	
			dings	origie	nen	Set	ation	6100	Oplian	155110	318 3	enth	ctions cond	
		stal Fin	20DIC	0030	use of the street of the stree	Wed.	iich &	2,00	Killi	gledi	river	12/15/2	Keille	
ECD		<u> </u>	JOE V	No. 6	// c	6 C	<u> </u>	<u> </u>	3/ 1	NO P		9		
Hamblen	U													
Hamilton	0													
Hancock	0													
Hardeman	0													
Hardin	1							1						
Hawkins	0													
Haywood	0													
Henderson	2				1						1			
Henry	0													
Hickman	4	1			1	1	1						Repeat findings 1	
Houston	0													
Humphreys	0													
Jackson	1			1									Repeat findings 1	
Jefferson	0													
Johnson	3			1						1	1			
Kingsport	0													
Knox	0													
LaFollette	0													
Lake	1			1										
Lauderdale	1			1									Repeat findings 1	
Lawrence	1				1								Repeat findings 1	
Lewis	1				1								Repeat findings 1	
Lincoln	0													
Loudon	1										1			
Macon	0													
Madison	0													
Marion	0													
Marshall	0													
Maury	1											1		
McMinn	0													
McNairy	1				1								Repeat findings 1	
Meigs	0													
Monroe	0	No	FY2	2022	audit	data	avai	lable	at tir	ne of	repo	rt.		

A material weakness is a deficiency, or a combination of deficiencies, in internal control, such that there is a reasonable possibility that a material misstatement of the entity's financial statements will not be prevented, or detected and corrected on a timely basis.

Montgomery

0

A significant deficiency is a deficiency, or a combination of deficiencies, in internal control that is less severe than a material weakness, yet important enough to merit attention by those charged with governance.

A compliance issue results from requirements of certain provisions of laws, regulations, contracts, and grant agreements. Noncompliance could have a direct and material effect on the determination of financial statement amounts. Material instances of noncompliance are required to be reported under Government Auditing Standards.

#### TENNESSEE EMERGENCY COMMUNICATIONS BOARD FISCAL YEAR 2022 ECD AUDIT FINDINGS BY DESCRIPTION CAN 8 Procedures not sestablished and of the procedures of Tenn. Code receilion of Dutes not sufficient policy. Procedures of Tenn. Republic Aprocedures Industria Policy. Procedures of Tenn. Receilion of Dutes not sufficient policy. Procedures of Tenn. ACOLISTE USE of funds skills & knowledge to about GAME ACOLISTE USE of funds skills & knowledge to about GAME ACOLISTE USE of funds skills & knowledge to about GAME ACOLISTE USE of funds skills & knowledge to about GAME ACOLISTE USE of funds skills & knowledge to about GAME ACOLISTE USE of funds skills & knowledge to about GAME ACOLISTE USE of funds skills & knowledge to about GAME ACOLISTE USE of funds skills & knowledge to about GAME ACOLISTE USE of funds skills & knowledge to about GAME ACOLISTE USE of funds skills & knowledge to about GAME ACOLISTE USE of funds skills & knowledge to about GAME ACOLISTE USE OF CONTROLLING SKILLS SK ellettraligere Recording Defice to less Transactions Recording Transactions Recording Recording to the Property Record Conservations of the Property Record Conservations of the Property Recording to t Walding diale life of funds **ECD** Moore Morgan 0 Oak Ridge 0 Obion 0 Overton-Pickett Repeat findings 1 Repeat findings Perry 1 Polk 3 Repeat findings 1 Putnam 0 Rhea 0 Roane 0 Robertson 0 Rutherford 1 Scott 0 Sequatchie 0 Sevier 0 0 Shelby Smith Repeat findings 1 Stewart Repeat findings 1 1 Sullivan 1 1 0 Sumner **Tipton** 1 Trousdale 1 Repeat findings Unicoi 2 Repeat findings Union 0 Van Buren 0 Warren Repeat findings 1 1 Washington 0 Repeat findings Wayne 1 Weakley 0 White 0 Williamson 0 Repeat findings Wilson 2 1

A material weakness is a deficiency, or a combination of deficiencies, in internal control, such that there is a reasonable possibility that a material misstatement of the entity's financial statements will not be prevented, or detected and corrected on a timely basis.

2

0

2

5

1

A significant deficiency is a deficiency, or a combination of deficiencies, in internal control that is less severe than a material weakness, yet important enough to merit attention by those charged with governance.

2

1

15

13

5

47

**Grand Total** 

A compliance issue results from requirements of certain provisions of laws, regulations, contracts, and grant agreements. Noncompliance could have a direct and material effect on the determination of financial statement amounts. Material instances of noncompliance are required to be reported under Government Auditing Standards.

Bledsoe   292,854   292,854   292,854   292,854   8,000   110,232   411,086   Blount   1,395,625   1,396,630   31,112   1,426,740   20,000   537,018   1,933,758   Bradley   1,292,694   1,292,694   1,292,694   40,000   325,254   1,233,890   Bradley   1,292,694   1,292,694   40,000   325,254   1,233,890   Bristol   473,659   473,664   23,912   497,574   24,000   180,600   672,420   26,000   291,630   12,000   180,600   672,420   26,000   291,630   12,000   180,600   672,420   26,000   291,630   291,630   12,000   150,400   155,424   588,344   24,001   291,744   1,406,836   291,434   291,43	TENNESSEE EMERGENCY COMMUNICATIONS BOARD												
Base   Stabilished   TECB   For Six   For Max   Equal   TI/1/2015   Ti/1/201	<b>EMERGEN</b>	ICY COMM	UNICAT	<b>TONS DIS</b>	TRICTS	- BASE F	UNDING	AND AD	JUSTME	NTS			
Base   Stabilished   TECB   For Six   For Max   Equal   TI/1/2015   Ti/1/201	History of	Changes to	ECD F	Recurring	Funding								
Exhabilished   Action   1/4/15   Payments   8/4/16   Moderation   1/4/15   Septemble   1/4/													
Exhabilished   Action   1/4/15   Payments   8/4/16   Moderation   1/4/15   Septemble   1/4/				Rounded	Δdiusted		Recurring	CHaaS	Recurring				
ECD         Established 1/11/2015         Action 1/14/15         Equal 1/14/15         Landline 1/14/16         Effective 5/14/10         Subsidy 6/30/23         8 bysing/ 12/200         Payment Payment 12/200           Anderson         390,207         330,210         13,284         403,494         32,000         151,872         587,368           Berton         281,904         281,904         4,331         286,236         (12,000)         107,736         331,972           Bicdsoe         292,854         1,395,625         1,398,650         31,112         1,425,742         2,000         537,018         1,983,788           Bradley         1,292,694         1,292,694         4,000         325,254         1,393,788           Bradley         1,292,694         1,292,694         4,000         325,254         1,819,288           Bristol         473,659         473,664         23,912         497,674         24,000         187,284         708,858           Bristol         479,817         479,820         12,000         160,000         724,20         24,000         160,000         724,20           Carmpled         479,820         12,000         160,000         724,20         24,000         165,422         24,30         16,000 <t< th=""><th></th><th>Base</th><th>TECB</th><th></th><th>•</th><th>Base</th><th>_</th><th></th><th>_</th><th>Adjusted</th></t<>		Base	TECB		•	Base	_		_	Adjusted			
ECD         11/2015         41/415         Payments         8/416         7/1/2016         6/2/18         6/30/23         12/220         Payment           Bedford         611,702         611,706         13,824         433,494         32,000         15,1872         587,368           Bedford         611,702         611,706         611,706         (16,000)         230,244         225,850           Benton         281,904         281,904         4,331         286,236         (12,000)         107,736         381,972           Blount         1,395,625         1,395,630         31,112         1,426,740         20,000         537,018         1,983,768           Brentwood         864,122         864,126         864,126         44,000         325,254         1,233,380           Bristol         473,659         473,664         23,912         497,574         24,000         180,600         672,420           Campon         291,632         291,630         291,630         12,000         160,600         672,420           Carroll         396,558         396,564         16,361         412,920         20,000         155,424         588,344           Chester         775,900         7775,992         775,992 </th <th></th> <th></th> <th></th> <th></th> <th></th> <th></th> <th></th> <th></th> <th>_</th> <th></th>									_				
Anderson 390,207   390,210   13,284   403,494   32,000   151,872   587,366   Bedford 611,702   611,706   6	ECD			•			_		-				
Bedford         611,702         611,706         (16,000)         230,244         825,959           Benton         281,904         281,904         4,331         286,236         (12,000)         177,736         381,773           Bledsoe         292,854         292,854         292,854         8,000         110,232         411,086           Bloade         1,395,6525         1,395,630         31,112         1,426,740         20,000         537,018         1,982,858           Bradley         1,292,894         1,292,894         1,292,894         40,000         486,564         1,819,258           Brentwood         864,122         864,122         864,122         44,000         322,254         70,008           Bristol         473,659         473,664         23,912         497,574         24,000         186,600         77,608           Campol         479,817         479,820         12,000         180,000         672,420           Carroll         396,588         396,564         16,361         412,920         20,000         197,44         1,468           Carroll         396,588         396,564         16,361         412,920         20,000         155,424         582,345           Carle								0.00.00		•			
Benton 281,904 281,904 4,331 286,236 (12,000) 107,736 381,972 Biledsoe 292,854 292,854 8,000 (12,000) 107,736 381,972 11,000 13,000 11,					. 0,20 .		02,000	(16,000)					
Bledsoe   292,854   292,854   292,854   292,854   8,000   110,232   411,086   Blount   1,395,625   1,395,630   31,112   1,426,740   20,000   537,018   1,933,758   Bradley   1,292,694   1,292,694   1,292,694   40,000   325,254   1,233,800   Bradley   1,292,694   1,292,694   40,000   335,254   1,233,800   Bradley   479,850   473,659   473,664   23,912   497,574   44,000   180,600   672,420   479,820   12,000   180,600   672,420   479,820   12,000   190,700   413,400   474,850   474,850   291,630   12,000   190,770   413,400   474,800   474,	Benton				4,331								
Bradley 1,292,694 1,292,694 1,292,694 40,000 486,564 1,819,258 Brentwood 864 122 884,126 884,126 40,000 325,254 1,233,380 Bristol 473,659 473,664 23,912 497,574 24,000 187,284 708,858 Campbell 479,817 479,820 479,820 12,000 180,600 672,420 Cannon 291,628 291,630 12,000 109,770 413,400 Carroll 396,558 396,564 16,361 412,920 20,000 199,770 413,400 Carroll 396,558 396,564 16,361 412,920 20,000 199,770 413,400 Cheatham 484,596 484,602 7,435 492,036 16,000 185,202 693,238 Cheatham 484,596 484,602 7,435 492,036 16,000 185,202 693,238 Cheatham 484,596 544,510 534,510 16,000 112,836 400,620 Clalborne 534,508 534,510 534,510 16,000 201,186 751,896 Clay 254,922 254,928 254,928 12,000 95,952 362,880 Clinton 223,349 223,554 5,415 228,966 8,000 86,184 323,150 Cocke 529,161 529,164 8,592 537,756 12,000 202,410 752,166 Coffee 600,550 600,560 43,829 635,334 24,000 239,336 898,470 Crockett 246,949 246,954 7,029 253,980 12,000 95,598 361,578 Crockett 246,949 246,954 7,029 253,980 12,000 95,598 361,578 Crockett 249,987 249,990 8,119 47,998 877,776 24,000 330,390 1,232,166 Davidson 6,352,148 6352,152 332,057 6,684,210 196,000 25,151,998 9,396,118 Decatur 249,987 249,990 8,019 257,106 12,000 95,598 9,396,118 Decatur 249,987 249,990 8,019 257,106 12,000 96,774 365,880 Dyer 595,046 595,050 15,896 610,746 16,000 193,302 693,062 Dyer 595,046 595,050 15,896 610,746 16,000 120,188 773,876 12,000 120,188 773,876 12,000 96,774 365,880 Fanthim 473,616 473,622 20,948 494,588 20,000 186,156 700,724 618,000 185,112 579,210 Dickson 487,758 477,764 27,397 515,160 (10,000 122,184 74,982 53,180 12,190 125,154 74,198 12,198 12,194 13,19	Bledsoe				·		8,000						
Brentwood 864,122 864,126 864,126 44,000 325,254 1,233,380 Bristol 473,669 473,664 23,912 479,820 12,000 180,600 672,420 Cannon 291,628 291,630 291,630 12,000 109,770 413,400 Carroll 396,558 396,558 16,361 412,920 20,000 155,424 558,344 Carter 775,090 775,092 775,092 (20,000) 291,744 1,046,836 Cheatham 484,596 444,602 7,435 492,036 16,000 185,202 693,238 Chester 291,338 291,342 8,445 299,784 (12,000) 112,836 400,620 Claiborne 534,508 534,510 534,510 16,000 95,552 362,880 Clinton 223,549 22 254,928 12,000 95,552 362,880 Clinton 223,549 23,554 5,415 228,966 8,000 86,184 323,160 Cocke 629,161 529,164 8,592 537,756 12,000 20,2410 752,166 Coffee 600,502 600,504 34,829 635,334 24,000 239,136 898,470 Crockett 246,949 246,954 7,029 253,990 12,000 95,552 361,880 DeKalb 412,093 412,093 412,093 91,323,160 Decatur 249,093 412,093 142,093	Blount	1,395,625		1,395,630	31,112		20,000		537,018	1,983,758			
Bristol 473,659 473,664 23,912 497,574 24,000 187,284 708,858 Campbell 479,817 479,820 479,820 12,000 180,600 672,420 Cannon 291,628 291,630 291,630 12,000 109,770 413,400 Carroll 396,558 396,564 16,361 412,920 20,000 195,5424 588,344 Carler 775,090 775,092 775,092 20,000 185,624 588,344 Cheatham 484,596 444,602 7,435 492,036 16,000 185,202 693,238 Cheatham 484,596 484,602 7,435 492,036 16,000 185,202 693,238 Cheatham 534,508 534,510 16,000 112,836 400,620 Claiborne 534,508 534,510 534,510 16,000 95,952 362,880 Clinton 223,549 223,554 5,415 228,966 8,000 86,184 323,150 Cocke 529,161 529,164 8,592 537,756 12,000 202,410 752,166 Coffee 600,502 600,504 34,829 635,334 24,000 239,136 898,470 Crockett 246,949 246,954 7,029 253,980 12,000 95,598 361,578 Cumberland 871,790 871,794 5,986 877,776 24,000 330,390 1,232,166 Davidson 6,352,148 6,352,152 332,057 6,684,210 196,000 96,774 356,880 DeKalur 249,087 249,090 8,019 471,098 (584,210) 155,114 579,210 Dickson 487,788 487,764 27,397 515,160 (12,000 96,774 356,880 DeKalur 249,087 249,090 8,019 427,098 12,000 96,774 356,880 DeKalur 249,087 249,090 8,019 427,098 12,000 96,774 356,880 DeKalur 249,087 249,090 8,019 427,098 12,000 96,774 356,880 DeKalur 249,087 249,090 8,019 471,098 (10,000 125,515,908 30,936,118 DeCatur 249,087 249,090 8,019 471,098 (10,000 155,112 579,210 Dickson 487,788 487,764 27,397 515,160 (10,000 125,514 379,390 2,306,20 Dyer 595,046 595,050 15,896 610,746 16,000 (10,000 229,884 846,630 Fayette 537,174 537,174 537,174 537,174 537,174 537,174 (10,000 202,188 543,388 543,360 543,360 543,360 543,360 543,360 610,746 16,000 186,156 700,724 Hamilton 50,95,690 5,95,614	Bradley	1,292,694		1,292,694		1,292,694	40,000		486,564	1,819,258			
Campbell         479,817         479,820         479,820         12,000         180,600         672,420           Camroll         396,558         291,630         291,630         12,000         109,770         41,340           Carriel         775,090         775,092         775,092         (20,000)         155,424         588,344           Carrier         775,090         775,092         775,092         (20,000)         185,222         583,344           Chester         291,338         291,342         8,445         299,784         (12,000)         112,836         400,620           Claborne         534,510         554,510         16,000         201,186         751,696           Clay         254,922         254,928         254,928         12,000         95,952         362,880           Clinton         223,549         223,554         5,415         228,966         8,000         86,184         323,150           Corke         529,161         529,164         8,592         537,756         12,000         202,410         752,166           Coffee         600,502         600,504         34,829         635,334         24,000         330,399         1,232,616           Davidson <td< td=""><td>Brentwood</td><td></td><td></td><td>864,126</td><td></td><td>864,126</td><td>44,000</td><td></td><td>325,254</td><td>1,233,380</td></td<>	Brentwood			864,126		864,126	44,000		325,254	1,233,380			
Cannon         291,628         291,830         291,630         12,000         109,770         413,400           Carroll         396,558         396,564         16,361         412,920         20,000         155,424         588,344           Carter         775,090         775,092         775,092         (20,000)         291,744         1,046,836           Cheatham         484,596         484,602         7,435         492,036         16,000         112,386         400,620           Claiborne         534,508         534,510         534,510         16,000         201,186         751,696           Clay         254,922         224,928         224,928         12,000         95,952         362,880           Clinton         223,549         223,554         5,415         228,966         8,000         86,184         323,150           Cocke         529,161         529,164         8,592         537,766         12,000         202,410         752,166           Coffee         600,502         600,504         4,829         43,292         24,000         303,393         1,22,164           Corkett         246,949         246,954         7,029         253,980         12,000         96,774         303	Bristol	473,659		473,664	23,912	497,574	24,000		187,284	708,858			
Carroll         396,568         396,564         16,361         412,920         20,000         155,424         588,344           Carter         775,090         775,092         775,092         (20,000)         129,744         1,046,836           Chester         291,338         291,342         8,445         299,784         (12,000)         112,836         400,620           Claby         254,922         254,928         254,928         12,000         95,952         382,880           Clinton         223,549         223,554         5,415         228,966         8,000         86,184         323,150           Cocke         529,161         529,164         8,592         537,756         12,000         95,952         382,880           Clinton         233,549         223,554         5,415         228,966         8,000         86,184         323,150           Coffee         600,502         600,504         34,829         635,334         24,000         239,136         898,470           Corket         246,949         246,954         7,029         253,980         12,000         330,390         1,232,166           Davidson         6,352,148         6,352,152         332,057         6,684,210	Campbell												
Carter         775,090         775,092         775,092         (20,000)         291,744         1,048,836           Cheatham         484,596         484,602         7,435         492,036         16,000         185,202         693,238           Chester         291,338         291,342         8,445         299,784         (12,000)         112,836         400,620           Claborne         534,508         534,510         534,510         16,000         201,186         751,696           Clay         254,922         254,928         220,00         95,952         362,880           Clinton         223,549         223,554         5,415         228,966         8,000         86,184         323,150           Cocke         529,161         529,164         8,592         537,756         12,000         202,410         752,166           Coffee         600,502         600,504         34,829         635,334         24,000         303,390         123,2166           Corket         246,949         246,954         7,029         253,980         187,000         303,390         132,2166           Davidson         6,352,148         6,352,148         6,352,148         6,352,148         6,352,148         6,352,148 </td <td></td>													
Cheatham 484,596 484,602 7,435 492,036 16,000 185,002 693,238 Chester 291,338 291,342 8,445 299,784 (12,000) 112,836 400,620 Claiborne 534,508 534,510 534,510 16,000 201,186 751,696 Clay 254,922 254,928 254,928 12,000 85,952 362,880 Clinton 223,549 223,554 5,415 228,966 8,000 66,184 323,150 Cocke 529,161 529,164 8,592 537,756 12,000 202,410 752,166 Coffee 600,502 600,504 34,829 635,334 24,000 233,136 898,470 Crocket 246,949 246,954 70,29 253,980 12,000 95,598 361,578 Cumberland 871,790 871,794 5,986 877,776 24,000 330,390 1,232,166 Davidson 6,352,148 6,352,152 332,057 6,684,210 196,000 2,515,908 9,396,118 Decatur 249,087 249,090 8,019 257,106 12,000 96,774 365,880 DeKalb 412,093 412,093 412,093 412,098 412,093 155,112 579,210 Dickson 487,758 487,758 487,758 151,610 (16,000) 193,902 693,062 Dyer 595,046 595,050 15,696 610,746 16,000 (16,000) 229,884 840,630 Fayette 537,174 5					16,361		20,000						
Chester         291,338         291,342         8,445         299,784         (12,000)         112,838         400,620           Claiborne         534,508         534,510         534,510         16,000         201,186         751,696           Clay         254,922         254,928         254,928         12,000         95,952         362,880           Clinton         223,549         223,554         5,415         228,966         8,000         86,184         323,150           Cocke         529,161         529,164         8,592         537,756         12,000         202,410         752,166           Coffee         600,502         600,504         34,829         635,334         24,000         239,136         898,470           Crocket         246,949         246,954         7,029         253,980         12,000         95,598         361,578           Davidson         6,352,148         6,352,152         332,057         6,684,210         196,000         2,515,908         9,396,118           Decatur         249,097         249,090         8,019         257,106         12,000         96,774         365,886           Dickson         487,758         487,764         27,397         515,160				,				(20,000)					
Claiborne         534,508         534,510         534,510         15,000         201,186         751,696           Clay         254,922         254,928         254,928         12,000         95,952         362,880           Clinton         223,549         223,554         5,415         228,966         8,000         86,184         323,150           Cocke         529,161         529,164         8,592         537,756         12,000         202,410         752,166           Coffee         600,502         600,504         34,829         635,334         24,000         239,136         898,470           Crockett         246,949         246,954         7,029         253,980         12,000         95,598         361,578           Cumberland         871,790         871,794         5,986         877,776         24,000         330,390         1,232,166           Davidson         6,352,148         6,352,152         332,087         2,4000         2,515,908         39,986,118           Decatur         249,087         249,090         8,019         257,106         12,000         96,774         365,880           Dekaib         412,093         412,098         427,362         12,000         16,600							16,000	(10.000)					
Clay         254,922         254,928         254,928         12,000         95,952         362,880           Clinton         223,559         223,554         5.415         228,966         8,000         86,184         323,150           Cocke         529,161         529,164         8,592         537,756         12,000         202,410         752,166           Coffee         600,502         600,504         34,829         635,334         24,000         239,136         898,470           Crockett         246,949         246,954         7,029         253,980         12,000         95,598         361,578           Cumberland         871,794         5,986         877,776         24,000         330,390         1,232,166           Davidson         6,352,152         332,057         6,684,210         196,000         2,515,908         9,396,118           Decatur         249,087         249,090         8,019         257,106         12,000         96,774         365,880           DkKalb         412,093         412,098         412,098         12,000         155,112         579,210           Dickson         487,758         487,764         27,397         515,600         (16,000)         193,902				·	8,445		40.000	(12,000)					
Clinton         223,549         223,554         5,415         228,966         8,000         86,184         323,150           Cocke         529,161         5529,164         8,592         537,756         12,000         202,410         752,166           Coffee         600,502         600,504         34,829         635,334         24,000         239,136         898,470           Crockett         246,949         246,954         7,029         253,980         12,000         95,598         361,578           Cumberland         871,790         871,794         5,986         877,776         24,000         330,390         1,232,166           Davidson         6,352,148         6,352,152         332,057         6,684,210         196,000         2,515,908         9,396,118           Decatur         249,087         249,090         8,019         257,106         12,000         96,774         368,880           DeKalb         412,093         412,098         412,098         12,000         155,112         579,210           Dickson         487,758         487,764         27,397         515,60         (16,000)         193,902         63,062           Dyer         595,046         595,050         15,696													
Cocke         529,161         529,164         8,592         537,756         12,000         202,410         752,166           Coffee         600,502         600,504         34,829         635,334         24,000         239,136         898,470           Crockett         246,949         246,954         7,029         253,980         12,000         95,598         361,578           Cumberland         871,790         871,794         5,986         877,776         24,000         330,390         1,232,166           Davidson         6,352,148         6,352,152         332,057         6,684,210         196,000         96,774         365,880           Dekalb         412,093         412,098         412,090         155,112         579,210           Dickson         487,758         487,764         27,397         515,160         (16,000)         193,902         693,062           Dyer         595,046         595,050         15,696         610,746         16,000         (16,000)         29,884         840,630           Fayette         537,174         537,174         537,174         (12,000)         202,884         840,630           Franklin         473,612         20,948         494,568         20,000 <td></td> <td></td> <td></td> <td></td> <td>E 44E</td> <td></td> <td></td> <td></td> <td></td> <td></td>					E 44E								
Coffee         600,502         600,504         34,829         635,334         24,000         239,136         898,470           Crockett         246,949         246,954         7,029         253,980         12,000         95,598         361,578           Cumberland         871,779         871,794         5,986         877,776         24,000         330,390         1,232,166           Davidson         6,352,148         6,352,152         332,057         6,684,210         196,000         2,515,908         9,396,118           Decatur         249,087         249,090         8,019         257,106         12,000         155,112         579,210           Dickson         487,758         487,764         27,397         515,160         (16,000)         193,902         693,062           Dyer         595,046         595,050         15,696         610,746         16,000         (16,000)         229,884         840,630           Fayette         537,174         537,174         537,174         (12,000)         22,188         727,362           Fentress         320,892         320,898         12,574         333,468         16,000         125,514         474,982           Franklin         473,616         47													
Crockett         246,949         246,954         7,029         253,980         12,000         95,598         361,578           Cumberland         871,790         871,794         5,986         877,776         24,000         330,390         1,232,166           Davidson         6,352,148         6,352,152         332,057         6,684,210         196,000         2,515,908         9,396,118           Decatur         249,087         249,090         8,019         257,106         12,000         96,774         365,880           DeKalb         412,093         412,098         412,0098         12,000         155,112         579,210           Dickson         487,758         487,764         27,397         515,160         (16,000)         193,902         693,062           Dyer         595,046         595,050         15,696         610,746         16,000         (16,000)         229,884         4840,630           Fayette         537,174         537,174         537,174         (12,000)         202,188         727,362           Fentress         320,892         320,898         12,574         333,468         16,000         125,514         474,982           Franklin         473,616         473,622 <td< td=""><td></td><td></td><td></td><td></td><td></td><td></td><td></td><td></td><td></td><td></td></td<>													
Cumberland         871,790         871,794         5,986         877,776         24,000         330,390         1,232,166           Davidson         6,352,148         6,352,152         332,057         6,684,210         196,000         2,515,908         9,396,118           Decatur         249,087         249,090         8,019         257,106         12,000         96,774         365,880           DeKalb         412,093         412,098         412,098         12,000         155,112         579,210           Dickson         487,758         487,764         27,397         515,160         (16,000)         193,902         693,062           Dyer         595,046         595,050         15,696         610,746         16,000         (16,000)         292,888         4840,630           Fayette         537,174         537,174         537,174         61,000         125,514         474,982           Fentress         320,892         320,898         12,574         333,468         16,000         125,514         474,982           Feranklin         473,616         473,622         20,948         494,568         20,000         186,156         700,724           Glisson         763,350         763,350					,								
Davidson         6,352,148         6,352,152         332,057         6,684,210         196,000         2,515,908         9,396,118           Decatur         249,087         249,090         8,019         257,106         12,000         96,774         365,880           Dekalb         412,098         412,098         12,000         155,112         579,210           Dickson         487,758         487,764         27,397         515,160         (16,000)         193,902         693,062           Dyer         595,046         595,050         15,696         610,746         16,000         (16,000)         229,188         727,362           Fayette         537,174         537,174         537,174         (12,000)         202,188         727,362           Fentress         320,892         320,898         12,574         333,468         16,000         125,514         474,982           Franklin         473,616         473,622         20,948         494,568         20,000         186,156         700,724           Gibson         763,350         763,350         763,350         40,000         287,322         1,090,672           Giles         543,360         543,360         543,360         (16,000)         204							·						
Decatur         249,087         249,090         8,019         257,106         12,000         96,774         365,880           DeKalb         412,093         412,098         412,098         12,000         155,112         579,210           Dickson         487,758         487,764         27,397         515,160         (16,000)         193,902         693,062           Dyer         595,046         595,050         15,696         610,746         16,000         (16,000)         229,884         840,630           Fayette         537,174         537,174         537,174         (12,000)         202,188         727,362           Fentress         320,892         320,898         12,574         333,468         16,000         125,514         474,982           Fentress         320,892         320,898         12,574         333,468         16,000         125,514         474,982           Fentress         320,892         320,898         12,574         333,468         16,000         287,322         1,090,672           Gilsson         763,357         763,350         763,350         40,000         287,322         1,090,672           Gilsson         7463,464         12,000         124,516         731,876 <td></td>													
DeKalb         412,093         412,098         412,098         12,000         155,112         579,210           Dickson         487,758         487,764         27,397         515,160         (16,000)         193,902         693,062           Dyer         595,046         595,050         15,696         610,746         16,000         (16,000)         229,884         840,630           Fayette         537,174         537,174         537,174         (12,000)         202,188         727,362           Fentress         320,892         320,898         12,574         333,468         16,000         125,514         474,982           Franklin         473,616         473,622         20,948         494,568         20,000         186,156         700,724           Gibson         763,347         763,350         763,350         40,000         287,322         1,090,672           Giles         543,358         543,360         543,360         (16,000)         204,516         731,876           Grainger         388,560         388,560         388,560         12,000         146,250         546,810           Grundy         315,165         315,168         315,168         8,000         118,626         441,794							·						
Dickson         487,758         487,764         27,397         515,160         (16,000)         193,902         693,062           Dyer         595,046         595,050         15,696         610,746         16,000         (16,000)         229,884         840,630           Fayette         537,174         537,174         537,174         (12,000)         202,188         727,362           Fentress         320,892         320,898         12,574         333,468         16,000         125,514         474,982           Franklin         473,616         473,622         20,948         494,568         20,000         186,156         700,724           Gibson         763,347         763,350         763,350         40,000         287,322         1,090,672           Giles         543,358         543,360         543,360         (16,000)         204,516         731,876           Grainger         388,560         388,560         388,560         12,000         281,718         1,042,182           Grundy         315,165         315,168         315,168         8,000         118,626         441,794           Hamblen         894,922         894,924         9,436         904,362         (28,000)         340,398 <td></td> <td></td> <td></td> <td></td> <td>0,010</td> <td></td> <td></td> <td></td> <td></td> <td></td>					0,010								
Dyer         595,046         595,050         15,696         610,746         16,000         (16,000)         229,884         840,630           Fayette         537,174         537,174         537,174         (12,000)         202,188         727,362           Fentress         320,892         320,898         12,574         333,468         16,000         125,514         474,982           Franklin         473,616         473,622         20,948         494,568         20,000         186,156         700,724           Gibson         763,347         763,350         763,350         40,000         287,322         1,090,672           Giles         543,358         543,360         543,360         (16,000)         204,516         731,876           Grainger         388,560         388,560         388,560         388,560         281,718         1,042,182           Grundy         315,165         315,168         315,168         360,00         118,626         441,794           Hamblen         894,922         894,924         9,436         904,362         (28,000)         340,398         1,216,760           Hardmiton         5,095,609         5,095,614         5,095,614         292,000         1,917,966					27.397		,000	(16,000)					
Fayette         537,174         537,174         537,174         (12,000)         202,188         727,362           Fentress         320,892         320,898         12,574         333,468         16,000         125,514         474,982           Franklin         473,616         473,622         20,948         494,568         20,000         186,156         700,724           Gibson         763,347         763,350         763,350         40,000         287,322         1,090,672           Giles         543,358         543,360         543,360         (16,000)         204,516         731,876           Grainger         388,560         388,560         388,560         12,000         146,250         546,810           Greene         713,500         713,502         34,964         748,464         12,000         281,718         1,042,182           Grundy         315,165         315,168         315,168         8,000         118,626         441,794           Hamblen         894,922         894,924         9,436         904,362         (28,000)         340,398         1,216,760           Hardim         5,095,609         5,095,614         5,095,614         292,000         1,917,966         7,305,580							16,000	,	· · · · · · · · · · · · · · · · · · ·				
Fentress         320,892         320,898         12,574         333,468         16,000         125,514         474,982           Franklin         473,616         473,622         20,948         494,568         20,000         186,156         700,724           Gibson         763,347         763,350         763,350         40,000         287,322         1,090,672           Giles         543,358         543,360         543,360         (16,000)         204,516         731,876           Grainger         388,560         388,560         388,560         12,000         146,250         546,810           Greene         713,500         713,502         34,964         748,464         12,000         281,718         1,042,182           Grundy         315,165         315,168         315,168         8,000         118,626         441,794           Hamilton         894,922         894,924         9,436         904,362         (28,000)         340,398         1,216,760           Hardeman         368,164         368,166         12,411         380,580         (12,000)         143,250         511,830           Hardin         416,324         416,328         19,538         435,864         12,000         164,058 </td <td>_</td> <td></td> <td></td> <td>•</td> <td></td> <td></td> <td>,</td> <td></td> <td></td> <td></td>	_			•			,						
Franklin         473,616         473,622         20,948         494,568         20,000         186,156         700,724           Gibson         763,347         763,350         763,350         40,000         287,322         1,090,672           Giles         543,358         543,360         543,360         (16,000)         204,516         731,876           Grainger         388,560         388,560         388,560         12,000         146,250         546,810           Greene         713,500         713,502         34,964         748,464         12,000         281,718         1,042,182           Grundy         315,165         315,168         315,168         8,000         118,626         441,794           Hamblen         894,922         894,924         9,436         904,362         (28,000)         340,398         1,216,760           Hamilton         5,095,609         5,095,614         5,095,614         292,000         1,917,966         7,305,580           Hardeman         368,164         368,166         12,411         380,580         (12,000)         143,250         511,830           Hardin         416,324         416,328         19,538         435,864         12,000         164,058 <t< td=""><td>Fentress</td><td></td><td></td><td></td><td>12,574</td><td></td><td>16,000</td><td></td><td></td><td></td></t<>	Fentress				12,574		16,000						
Giles         543,358         543,360         543,360         (16,000)         204,516         731,876           Grainger         388,560         388,560         388,560         12,000         146,250         546,810           Greene         713,500         713,502         34,964         748,464         12,000         281,718         1,042,182           Grundy         315,165         315,168         315,168         8,000         118,626         441,794           Hamblen         894,922         894,924         9,436         904,362         (28,000)         340,398         1,216,760           Hamilton         5,095,609         5,095,614         5,095,614         292,000         1,917,966         7,305,580           Hancock         225,898         225,900         225,900         8,000         85,026         318,926           Hardeman         368,164         368,166         12,411         380,580         (12,000)         143,250         511,830           Hawkins         713,609         713,610         20,965         734,580         16,000         276,492         1,027,072           Haywood         311,134         311,136         7,737         318,876         (16,000)         152,724 <t< td=""><td>Franklin</td><td>473,616</td><td></td><td>473,622</td><td>20,948</td><td>494,568</td><td>20,000</td><td></td><td>186,156</td><td></td></t<>	Franklin	473,616		473,622	20,948	494,568	20,000		186,156				
Grainger         388,560         388,560         12,000         146,250         546,810           Greene         713,500         713,502         34,964         748,464         12,000         281,718         1,042,182           Grundy         315,165         315,168         315,168         8,000         118,626         441,794           Hamblen         894,922         894,924         9,436         904,362         (28,000)         340,398         1,216,760           Hamilton         5,095,609         5,095,614         5,095,614         292,000         1,917,966         7,305,580           Hancock         225,898         225,900         225,900         8,000         85,026         318,926           Hardeman         368,164         368,166         12,411         380,580         (12,000)         143,250         511,830           Hawkins         713,609         713,610         20,965         734,580         16,000         276,492         1,027,072           Haywood         311,134         311,136         7,737         318,876         (16,000)         152,724         570,474           Henry         446,587         446,592         21,196         467,784         20,000         176,070         6	Gibson	763,347		763,350			40,000		287,322	1,090,672			
Greene         713,500         713,502         34,964         748,464         12,000         281,718         1,042,182           Grundy         315,165         315,168         315,168         8,000         118,626         441,794           Hamblen         894,922         894,924         9,436         904,362         (28,000)         340,398         1,216,760           Hamilton         5,095,609         5,095,614         5,095,614         292,000         1,917,966         7,305,580           Hancock         225,898         225,900         225,900         8,000         85,026         318,926           Hardeman         368,164         368,166         12,411         380,580         (12,000)         143,250         511,830           Hardin         416,324         416,328         19,538         435,864         12,000         164,058         611,922           Hawkins         713,609         713,610         20,965         734,580         16,000         276,492         1,027,072           Haywood         311,134         311,136         7,737         318,876         (16,000)         120,024         422,900           Henry         446,587         446,592         21,196         467,784         20,	Giles	543,358		543,360		543,360		(16,000)	204,516	731,876			
Grundy         315,165         315,168         315,168         8,000         118,626         441,794           Hamblen         894,922         894,924         9,436         904,362         (28,000)         340,398         1,216,760           Hamilton         5,095,609         5,095,614         5,095,614         292,000         1,917,966         7,305,580           Hancock         225,898         225,900         225,900         8,000         85,026         318,926           Hardeman         368,164         368,166         12,411         380,580         (12,000)         143,250         511,830           Hardin         416,324         416,328         19,538         435,864         12,000         164,058         611,922           Hawkins         713,609         713,610         20,965         734,580         16,000         276,492         1,027,072           Haywood         311,134         311,136         7,737         318,876         (16,000)         120,024         422,900           Henry         446,587         446,592         21,196         467,784         20,000         176,070         663,854           Houston         264,741         264,744         264,744         16,000         99,6	Grainger												
Hamblen         894,922         894,924         9,436         904,362         (28,000)         340,398         1,216,760           Hamilton         5,095,609         5,095,614         5,095,614         292,000         1,917,966         7,305,580           Hancock         225,898         225,900         225,900         8,000         85,026         318,926           Hardeman         368,164         368,166         12,411         380,580         (12,000)         143,250         511,830           Hardin         416,324         416,328         19,538         435,864         12,000         164,058         611,922           Hawkins         713,609         713,610         20,965         734,580         16,000         276,492         1,027,072           Haywood         311,134         311,136         7,737         318,876         (16,000)         120,024         422,900           Henderson         389,806         389,808         15,943         405,750         12,000         152,724         570,474           Henry         446,587         446,592         21,196         467,784         20,000         176,070         663,854           Houston         264,741         264,744         264,744	Greene			-	34,964								
Hamilton         5,095,609         5,095,614         5,095,614         292,000         1,917,966         7,305,580           Hancock         225,898         225,900         225,900         8,000         85,026         318,926           Hardeman         368,164         368,166         12,411         380,580         (12,000)         143,250         511,830           Hardin         416,324         416,328         19,538         435,864         12,000         164,058         611,922           Hawkins         713,609         713,610         20,965         734,580         16,000         276,492         1,027,072           Haywood         311,134         311,136         7,737         318,876         (16,000)         120,024         422,900           Henderson         389,806         389,808         15,943         405,750         12,000         152,724         570,474           Henry         446,587         446,592         21,196         467,784         20,000         176,070         663,854           Hickman         323,914         323,916         11,055         334,974         12,000         126,084         473,058           Houston         264,741         264,744         264,744         16,	Grundy						8,000						
Hancock         225,898         225,900         225,900         8,000         85,026         318,926           Hardeman         368,164         368,166         12,411         380,580         (12,000)         143,250         511,830           Hardin         416,324         416,328         19,538         435,864         12,000         164,058         611,922           Hawkins         713,609         713,610         20,965         734,580         16,000         276,492         1,027,072           Haywood         311,134         311,136         7,737         318,876         (16,000)         120,024         422,900           Henderson         389,806         389,808         15,943         405,750         12,000         152,724         570,474           Henry         446,587         446,592         21,196         467,784         20,000         176,070         663,854           Hickman         323,914         323,916         11,055         334,974         12,000         126,084         473,058           Houston         264,741         264,744         264,744         16,000         99,648         380,392           Humphreys         378,652         378,654         378,654         16,000					9,436		000 555	(28,000)					
Hardeman         368,164         368,166         12,411         380,580         (12,000)         143,250         511,830           Hardin         416,324         416,328         19,538         435,864         12,000         164,058         611,922           Hawkins         713,609         713,610         20,965         734,580         16,000         276,492         1,027,072           Haywood         311,134         311,136         7,737         318,876         (16,000)         120,024         422,900           Henderson         389,806         389,808         15,943         405,750         12,000         152,724         570,474           Henry         446,587         446,592         21,196         467,784         20,000         176,070         663,854           Hickman         323,914         323,916         11,055         334,974         12,000         126,084         473,058           Houston         264,741         264,744         264,744         16,000         99,648         380,392           Humphreys         378,652         378,654         378,654         16,000         142,524         537,178           Jackson         282,410         282,414         282,414         (8,000)													
Hardin         416,324         416,328         19,538         435,864         12,000         164,058         611,922           Hawkins         713,609         713,610         20,965         734,580         16,000         276,492         1,027,072           Haywood         311,134         311,136         7,737         318,876         (16,000)         120,024         422,900           Henderson         389,806         389,808         15,943         405,750         12,000         152,724         570,474           Henry         446,587         446,592         21,196         467,784         20,000         176,070         663,854           Hickman         323,914         323,916         11,055         334,974         12,000         126,084         473,058           Houston         264,741         264,744         264,744         16,000         99,648         380,392           Humphreys         378,652         378,654         378,654         16,000         142,524         537,178           Jackson         282,410         282,414         282,414         (8,000)         106,302         380,716           Jefferson         692,001         692,004         10,781         702,786         24,000					40.444		8,000	(40.000)					
Hawkins         713,609         713,610         20,965         734,580         16,000         276,492         1,027,072           Haywood         311,134         311,136         7,737         318,876         (16,000)         120,024         422,900           Henderson         389,806         389,808         15,943         405,750         12,000         152,724         570,474           Henry         446,587         446,592         21,196         467,784         20,000         176,070         663,854           Hickman         323,914         323,916         11,055         334,974         12,000         126,084         473,058           Houston         264,741         264,744         264,744         16,000         99,648         380,392           Humphreys         378,652         378,654         378,654         16,000         142,524         537,178           Jackson         282,410         282,414         282,414         (8,000)         106,302         380,716           Jefferson         692,001         692,004         10,781         702,786         24,000         264,528         991,314           Johnson         373,758         373,758         373,758         502,440							40.000	(12,000)					
Haywood         311,134         311,136         7,737         318,876         (16,000)         120,024         422,900           Henderson         389,806         389,808         15,943         405,750         12,000         152,724         570,474           Henry         446,587         446,592         21,196         467,784         20,000         176,070         663,854           Hickman         323,914         323,916         11,055         334,974         12,000         126,084         473,058           Houston         264,741         264,744         264,744         16,000         99,648         380,392           Humphreys         378,652         378,654         378,654         16,000         142,524         537,178           Jackson         282,410         282,414         282,414         (8,000)         106,302         380,716           Jefferson         692,001         692,004         10,781         702,786         24,000         264,528         991,314           Johnson         373,756         373,758         373,758         (12,000)         140,682         502,440							,						
Henderson         389,806         389,808         15,943         405,750         12,000         152,724         570,474           Henry         446,587         446,592         21,196         467,784         20,000         176,070         663,854           Hickman         323,914         323,916         11,055         334,974         12,000         126,084         473,058           Houston         264,741         264,744         264,744         16,000         99,648         380,392           Humphreys         378,652         378,654         378,654         16,000         142,524         537,178           Jackson         282,410         282,414         282,414         (8,000)         106,302         380,716           Jefferson         692,001         692,004         10,781         702,786         24,000         264,528         991,314           Johnson         373,756         373,758         373,758         (12,000)         140,682         502,440							16,000	(46,000)					
Henry         446,587         446,592         21,196         467,784         20,000         176,070         663,854           Hickman         323,914         323,916         11,055         334,974         12,000         126,084         473,058           Houston         264,741         264,744         264,744         16,000         99,648         380,392           Humphreys         378,652         378,654         378,654         16,000         142,524         537,178           Jackson         282,410         282,414         282,414         (8,000)         106,302         380,716           Jefferson         692,001         692,004         10,781         702,786         24,000         264,528         991,314           Johnson         373,756         373,758         373,758         (12,000)         140,682         502,440	-						12 000	( וט,טטט)					
Hickman         323,914         323,916         11,055         334,974         12,000         126,084         473,058           Houston         264,741         264,744         264,744         16,000         99,648         380,392           Humphreys         378,652         378,654         378,654         16,000         142,524         537,178           Jackson         282,410         282,414         282,414         (8,000)         106,302         380,716           Jefferson         692,001         692,004         10,781         702,786         24,000         264,528         991,314           Johnson         373,756         373,758         373,758         (12,000)         140,682         502,440													
Houston         264,741         264,744         264,744         16,000         99,648         380,392           Humphreys         378,652         378,654         378,654         16,000         142,524         537,178           Jackson         282,410         282,414         282,414         (8,000)         106,302         380,716           Jefferson         692,001         692,004         10,781         702,786         24,000         264,528         991,314           Johnson         373,756         373,758         373,758         (12,000)         140,682         502,440													
Humphreys         378,652         378,654         378,654         16,000         142,524         537,178           Jackson         282,410         282,414         282,414         (8,000)         106,302         380,716           Jefferson         692,001         692,004         10,781         702,786         24,000         264,528         991,314           Johnson         373,756         373,758         373,758         (12,000)         140,682         502,440					11,000		,						
Jackson         282,410         282,414         282,414         (8,000)         106,302         380,716           Jefferson         692,001         692,004         10,781         702,786         24,000         264,528         991,314           Johnson         373,756         373,758         373,758         (12,000)         140,682         502,440													
Jefferson         692,001         692,004         10,781         702,786         24,000         264,528         991,314           Johnson         373,756         373,758         373,758         (12,000)         140,682         502,440							10,000	(8.000)					
Johnson         373,756         373,758         373,758         (12,000)         140,682         502,440					10.781		24.000	(3,000)					
	-				,		_ :,000	(12,000)					
	Kingsport	712,177		712,182	57,049	769,230			289,536	1,022,766			

#### TENNESSEE EMERGENCY COMMUNICATIONS BOARD **EMERGENCY COMMUNICATIONS DISTRICTS - BASE FUNDING AND ADJUSTMENTS** History of Changes to ECD Recurring Funding Rounded **Adjusted** Recurring **CHaaS** Recurring **TECB** For Max Base **Deduction** Base for Six Controller Surcharge **Adjusted Established** Action **Equal** Landline **Effective** Subsidy thru Subsidy Base for **ECD** 1/1/2015 11/4/15 8/4/16 7/1/2016 5/2/18 6/30/23 12/2/20 **Pavment Payments** 5,938,203 5,938,206 5,938,206 48,000 2,235,114 8,221,320 Knox Lafollette 249,932 249,936 249,936 8,000 94,074 352,010 Lake 198,676 198,678 2,734 201,414 8,000 75,810 285,224 Lauderdale 389,952 389,958 5,358 395,316 (8,000)148,794 536,110 Lawrence 601,493 601,494 601,494 (20,000)226,398 807,892 252,371 252,372 7,618 259.992 8,000 97,860 365,852 Lewis 424,240 424,242 442,776 18,535 16,000 166,662 625,438 Lincoln 572,429 44,000 222,618 572,430 19,015 591,444 858,062 Loudon 422,372 422,376 422,376 158,982 16,000 597,358 Macon 79.593 (52,000)Madison 1,115,307 1,115,310 1,194,906 449,760 1,592,666 Marion 352,288 352,290 14,083 366,372 24,000 137,898 528,270 Marshall 528,427 528,432 528,432 (28,000 198,900 699,332 1,141,992 1,141,992 Maury 922,560 219,432 (24,000)429,840 1,547,832 29,719 32,000 McMinn 582,480 582,480 612,204 230,430 874,634 12,000 402,204 408,282 McNairy 402,201 6,076 153,678 573,960 (12,000)Meigs 248,471 248,472 248,472 93,522 329,994 18,358 Monroe 481,482 481,482 499,842 (16,000)188,136 671,978 Montgomery 1,971,225 1,971,228 1,971,228 (32,000)741,960 2,681,188 12.000 Moore 194,003 194,004 3,090 197.094 74,184 283,278 Morgan 362,986 362,988 362,988 12,000 136,626 511,614 Oak Ridge 525,049 525,054 525,054 16,000 197,628 738,682 536,063 554,196 (12,000)208,596 750,792 Obion 536,064 18,131 Overton Pickett 24,000 242,592 911,112 644,515 644,520 644,520 Perry 263,556 263,562 263,562 12,000 99,204 374,766 Polk 270,737 270,738 8,353 279,096 16,000 105,048 400,144 44,520 800.646 36.000 301,362 1,138,008 Putnam 756,120 756,126 Rhea 496,820 496,824 496,824 16,000 187,002 699,826 664,518 664,518 (24,000)250,122 890,640 Roane 664,517 Robertson 808,842 808,842 (28,000)304,446 1,085,288 808,837 109.020 Rutherford 1,627,034 1,627,038 1,736,058 164,000 653,442 2,553,500 Scott 322,044 322,044 13,182 335,226 8,000 126,180 469,406 Sequatchie 311,048 311,052 311,052 8,000 117,078 436,130 Sevier 1,019,714 1,019,718 71,535 1,091,250 96,000 410.742 1,597,992 Shelby 8,837,048 8,837,052 490,132 9,327,186 408,000 3,510,714 13,245,900 Smith 302,674 302,676 6,280 308,958 8,000 116,292 433,250 Stewart 267,810 267,810 4,173 271,986 8,000 102,372 382,358 Sullivan 1,019,420 1,019,424 1,019,424 24,000 383,706 1,427,130 60,710 Sumner 1,360,484 1,360,488 1,421,196 72,000 534,930 2,028,126 **Tipton** 729,637 729,642 729,642 20,000 274,632 1,024,274 79,596 Trousdale 208.504 208.506 2.962 211.470 8.000 299.066 (12,000 Unicoi 364,710 364,716 364,716 137,280 489,996 311,245 311,250 (8,000)420,406 Union 311,250 117,156 231,667 8,000 Van Buren 231,672 231,672 87,198 326,870 24,000 253,374 Warren 673,151 673,152 673,152 950,526 (52,000)Washington 2,479,802 1,839,443 1,839,444 1,839,444 692,358 8.000 Wayne 310,372 310,374 4.470 314,844 118,506 441,350 Weakley 436.413 436.416 15.422 451.836 20.000 170.070 641,906 White 479,491 479,496 479,496 20,000 180,480 679,976 Williamson 1,507,318 1,507,320 74.072 1,581,396 88,000 595,230 2,264,626 1,091,792 1,091,796 68,361 1,160,154 (56.000)436,680 1,540,834 Wilson 80,052,948 219,432 80,272,692 1,999,999 82,272,690 2,460,000 (616,000) 30,967,080 115,083,770 Dyer Police Department dispatchers are not in statewide hosted controller program. Rounding causes some totals to be slightly off.

