QUARTERLY STATEMENT
OF THE UnitedHealthcare Plan of the River Valley, Inc.
TO THE
Insurance Department
OF THE
STATE OF
Tennessee
FOR THE QUARTER ENDED MARCH 31, 2017 HEALTH

2017



HEALTH QUARTERLY STATEMENT

AS OF MARCH 31, 2017 OF THE CONDITION AND AFFAIRS OF THE

UnitedHealthcare Plan of the River Valley. Inc.

NAIC Gro		Prior)	Code <u>95378</u> Employ		
Organized under the Laws of	Illino	lis	, State of Domicile or Por	t of Entry	IL.
Country of Domicile		United State	es of America		
Licensed as business type:		Health Maintena	ince Organization		
Is HMO Federally Qualified? Yes [] No[X]				
Incorporated/Organized	08/05/1985		Commenced Business	5	12/19/1985
Statutory Home Office	1300 River Drive,	Suite 200		Moline , IL,	US 61265
	(Street and Nur		(Ci	ty or Town, State, C	country and Zip Code)
Main Administrative Office		ALC: NOT THE REAL PROPERTY AND A DESCRIPTION OF THE REAL PROPERTY AND A DESCRIPTION OF THE REAL PROPERTY AND A	rive, Suite 200		
Mo	line , IL, US 61265	(Street an	d Number)	309-73	5-4600
(City or Town,	State, Country and Zip Co	ode)		(Area Code) (Tele	ephone Number)
a set a s	00 Health Care Lane, MN	the second s		Minnetonka , M	
	Street and Number or P.C		and a second of the second	ty or Town, State, C	country and Zip Code)
Primary Location of Books and Reco	rds		Drive, Suite 200 d Number)		
	line , IL, US 61265		·	309-73	the second s
(City or Town,	State, Country and Zip Co			(Area Code) (Tele	
Internet Website Address		UHCRive	rValley.com		
Statutory Statement Contact	And a second	orrest Wenck		the second se	2-979-6175
micah	1_wenck@uhc.com	Name)		(Area Code) 952-979	(Telephone Number) 9-7825
(E-mail Address)			(FAX N	umber)
Nyle Brent Cottington, Vi Kimberly Grace Perry #, Chie	ce President	Rita Faye Johnson-Mills, I	HER President, Medicaid Division President, Commercial	n Heather Anas	tasia Lang Jacobsen, Assistant Secretary
William Kenneth Appel	aste Ph D		OR TRUSTEES ward Hecker		Rita Faye Johnson-Mills
James Wesley K	Celly	Patrick G	erard Quinn		Cathie Sue Whiteside
Scott Edward Will	lams	Yasmine Her	minia Winkler #		
State ofSOUT	1	State of Minne County of Henry	repin	State o County	
of the herein described assets were together with related exhibits, sche affairs of the said reporting entity a with the NAIC Annual Statement In require differences in reporting not scope of this attestation by the desi	e the absolute property of dules and explanations th s of the reporting period s structions and Accounting related to accounting pra- cribed officers also include	the said reporting entity, fr erein contained, annexed of lated above, and of its inco Practices and Procedures stices and procedures, acc es the related correspondir The electronic filing may	ee and clear from any liens or referred to, is a full and to ome and deductions therefine is manual except to the exter ording to the best of their in ng electronic filing with the 1	or claims thereon, rue statement of all om for the period er nt that: (1) state law formation, knowled NAIC, when require	and that on the reporting period stated above, i except as herein stated, and that this statement the assets and liabilities and of the condition an ided, and have been completed in accordance <i>r</i> may differ; or, (2) that state rules or regulations ge and belief, respectively. Furthermore, the d, that is an exact copy (except for formatting r in addition to the enclosed statement.
President, Commercial		S	ecretary		
Subscribed and swom to before me day of Appril	1 2017 Dalpiaz	Subscribed and swo	1 701	2	Subscribed and swom to before me this day of
NOTARY SEAL ST. Louis Commission #	on Expires 2019 county	KAREN ANN FAL NOTARY PUBLIC - MI My Commission E January 31, 20	NNESOTA expires b. If no,	original filing?	na n

- 2. Date filed..... 3. Number of pages attached.....

	AS	SETS					
	Current Statement Date						
		1 Assets	2 Nonadmitted Assets	3 Net Admitted Assets (Cols. 1 - 2)	December 31 Prior Year Net Admitted Assets		
1.	Bonds	635.527.634	0	, ,	622,912,801		
	Stocks:				,,,,,,,,,,,,,,,,,,,,,,,,,,,,,,,,,,,,,,,		
۷.	2.1 Preferred stocks	0	0	0	0		
	2.2 Common stocks				0		
2		0	0	0	0		
3.	Mortgage loans on real estate:	0	0	0	0		
	3.1 First liens						
	3.2 Other than first liens	0	0	0	0		
4.	Real estate:						
	4.1 Properties occupied by the company (less \$0						
	encumbrances)	0	0	0	0		
	4.2 Properties held for the production of income (less						
	\$0 encumbrances)	0	0	0	0		
	4.3 Properties held for sale (less \$0 encumbrances)	0	0	0	0		
5	Cash (\$						
0.	(\$						
	investments (\$108,257,030)	110 926 762	0	110 926 762	04 247 097		
0							
6.	Contract loans (including \$						
7.	Derivatives			0			
8.	Other invested assets						
9.	Receivables for securities			0			
10.	Securities lending reinvested collateral assets				0		
11.	Aggregate write-ins for invested assets						
12.	Subtotals, cash and invested assets (Lines 1 to 11)		0				
13.	Title plants less \$0 charged off (for Title insurers						
	only)	0	0	0	0		
14.	Investment income due and accrued	4,990,651	0	4,990,651			
15.	Premiums and considerations:						
	15.1 Uncollected premiums and agents' balances in the course of collection.						
	15.2 Deferred premiums, agents' balances and installments booked but						
	deferred and not yet due (including \$0						
		0	0	0	0		
	15.3 Accrued retrospective premiums (\$						
	contracts subject to redetermination (\$	210 005 206	0	210 005 206	170 251 110		
10			0		170,231,119		
16.	Reinsurance:	0	0	0	0		
	16.1 Amounts recoverable from reinsurers				0		
	16.2 Funds held by or deposited with reinsured companies	0	0	0	0		
	16.3 Other amounts receivable under reinsurance contracts				0		
17.	Amounts receivable relating to uninsured plans			10,509,886			
18.1	Current federal and foreign income tax recoverable and interest thereon	0	0		0		
18.2	Net deferred tax asset						
19.	Guaranty funds receivable or on deposit			164 , 107	1,080,390		
20.	Electronic data processing equipment and software	0	0	0	0		
21.	Furniture and equipment, including health care delivery assets						
	(\$0)	0	0	0	0		
22.	Net adjustment in assets and liabilities due to foreign exchange rates				0		
23.	Receivables from parent, subsidiaries and affiliates						
24.	Health care (\$						
24. 25.	Aggregate write-ins for other than invested assets						
25. 26.	Total assets excluding Separate Accounts, Segregated Accounts and			0			
20.	Protected Cell Accounts (Lines 12 to 25)	1, 136, 555, 604		1,110,632,326	1,063,055,229		
27.	From Separate Accounts, Segregated Accounts and Protected Cell						
	Accounts				0		
28.	Total (Lines 26 and 27)	1,136,555,604	25,923,278	1,110,632,326	1,063,055,229		
	DETAILS OF WRITE-INS						
1101.							
1102.							
1103.							
1198.	Summary of remaining write-ins for Line 11 from overflow page			0	0		
1198.	Totals (Lines 1101 through 1103 plus 1198)(Line 11 above)			0	0 0		
	Service Fee Billing			0			
2501.							
2502.	Prepaid Commissions			0			
2503.	Liquidated Damages Receivable			0			
2598.	Summary of remaining write-ins for Line 25 from overflow page			0			
2599.	Totals (Lines 2501 through 2503 plus 2598)(Line 25 above)	65,873	65,873	0	1,481,609		

ASSETS

LIABILITIES, CAPITAL AND SURPLUS

			Current Period	• 	Prior Year
		1	2	3	4
		Covered	Uncovered	Total	Total
1.	Claims unpaid (less \$		0		
2.	Accrued medical incentive pool and bonus amounts Unpaid claims adjustment expenses		0		
3. 4.	Aggregate health policy reserves, including the liability of		0	4,075,542	4,001,947
4.	\$				
	Health Service Act	85 113 572	0	85 113 572	107 379 386
5.	Aggregate life policy reserves				
5. 6.	Property/casualty unearned premium reserve				
7.	Aggregate health claim reserves				
8.	Premiums received in advance				
9.	General expenses due or accrued				
	Current federal and foreign income tax payable and interest thereon				
	(including \$0 on realized gains (losses))	25,244,248	0	25,244,248	19.389.288
10.2	Net deferred tax liability				
11.	Ceded reinsurance premiums payable				
12.	Amounts withheld or retained for the account of others.				
13.	Remittances and items not allocated		0		
14.	Borrowed money (including \$0 current) and				,
	interest thereon \$0 (including				
	\$0 current)	0	0	0	0
15.	Amounts due to parent, subsidiaries and affiliates				
16.	Derivatives				0
17.	Payable for securities				
18.	Payable for securities lending			0	
19.	Funds held under reinsurance treaties (with \$0				
	authorized reinsurers, \$0 unauthorized				
	reinsurers and \$0 certified reinsurers)	0	0	0	0
20.	Reinsurance in unauthorized and certified (\$0)				
	companies	0	0	0	0
21.	Net adjustments in assets and liabilities due to foreign exchange rates		0	0	0
22.	Liability for amounts held under uninsured plans				
23.	Aggregate write-ins for other liabilities (including \$				
	current)				
24.	Total liabilities (Lines 1 to 23)		0		
25.	Aggregate write-ins for special surplus funds		XXX		0
26.	Common capital stock	XXX	XXX	610,000	
27.	Preferred capital stock				0
28.	Gross paid in and contributed surplus				
29.	Surplus notes	XXX	XXX	0	0
30.	Aggregate write-ins for other than special surplus funds	XXX	XXX	1,500,000	1,500,000
31.	Unassigned funds (surplus)	XXX	XXX	404,635,440	
32.	Less treasury stock, at cost:				
	32.10 shares common (value included in Line 26				
	\$0)	XXX	XXX	0	0
	32.20 shares preferred (value included in Line 27				
	\$0)				
33.	Total capital and surplus (Lines 25 to 31 minus Line 32)				
34.	Total liabilities, capital and surplus (Lines 24 and 33)	XXX	XXX	1,110,632,326	1,063,055,229
	DETAILS OF WRITE-INS				
2301.	Accrued Fines and Penalties				432,481
2302.	Unclaimed Property		0	7 , 297	
2303.					
2398.	Summary of remaining write-ins for Line 23 from overflow page			0	
2399.	Totals (Lines 2301 through 2303 plus 2398)(Line 23 above)	323,455	0	323,455	439,778
2501.	Section 9010 ACA Subsequent Fee Year Assessment				0
2502.					
2503.					
2598.	Summary of remaining write-ins for Line 25 from overflow page				0
2599.	Totals (Lines 2501 through 2503 plus 2598)(Line 25 above)	XXX	XXX	16,145,520	0
3001.	Statutory Fund				1,500,000
3002.			XXX		
3003.			XXX		
3098.	Summary of remaining write-ins for Line 30 from overflow page				0
3099.	Totals (Lines 3001 through 3003 plus 3098)(Line 30 above)	XXX	XXX	1,500,000	1,500,000

STATEMENT OF REVENUE AND EXPENSES

	STATEMENT OF REV	Current Year To Date		Prior Year To Date	Prior Year Ended December 31
		1 Uncovered	2	3	4
1.	Member Months		Total	Total 1,785,535	Total 8,628,554
2.	Net premium income (including \$0 non-health			1,700,000	
	premium income)				
3.	Change in unearned premium reserves and reserve for rate credits			1,224,632	
4.	Fee-for-service (net of \$0 medical expenses)	XXX	0	0	0
5.	Risk revenue	XXX	0	0	0
6.	Aggregate write-ins for other health care related revenues				0
7.	Aggregate write-ins for other non-health revenues			0	
8.	Total revenues (Lines 2 to 7)	XXX			
	Hospital and Medical:				
9.	Hospital/medical benefits				
10.	Other professional services				
11.	Outside referrals				
12.	Emergency room and out-of-area				
13.	Prescription drugs Aggregate write-ins for other hospital and medical				
14. 15.	Incentive pool, withhold adjustments and bonus amounts				
15. 16.	Subtotal (Lines 9 to 15)				
10.	Less:	0			
17.	Net reinsurance recoveries		0	0	0
18.	Total hospital and medical (Lines 16 minus 17)				
19.	Non-health claims (net)			0	
20.	Claims adjustment expenses, including \$				
	containment expenses	0			
21.	General administrative expenses				
22.	Increase in reserves for life and accident and health contracts				
	(including \$0 increase in reserves for life only)	0	(18,138,000)	0	(38,464,000)
23.	Total underwriting deductions (Lines 18 through 22)	0			3,433,027,648
24.	Net underwriting gain or (loss) (Lines 8 minus 23)				
25.	Net investment income earned	0	2,548,187	2,495,144	
26.	Net realized capital gains (losses) less capital gains tax of				
	\$				
27.	Net investment gains (losses) (Lines 25 plus 26)	0	2,540,938	2,949,338	
28.	Net gain or (loss) from agents' or premium balances charged off [(amount recovered \$23,735)				
	(amount charged off \$. , ,	
29.	Aggregate write-ins for other income or expenses	0		(160,358)	(477,467)
30.	Net income or (loss) after capital gains tax and before all other federal income taxes (Lines 24 plus 27 plus 28 plus 29)	XXX		13,883,406	
31.					
32.	Net income (loss) (Lines 30 minus 31)	XXX	33,047,780	5,566,406	125,998,557
	DETAILS OF WRITE-INS				
0601.					
0602.		XXX			
0603.					
0698.	Summary of remaining write-ins for Line 6 from overflow page			0	0
0699.	Totals (Lines 0601 through 0603 plus 0698)(Line 6 above)	XXX	0	0	0
0701.		XXX			
0702.					
0703.					
0798.	Summary of remaining write-ins for Line 7 from overflow page			-	0
0799.	Totals (Lines 0701 through 0703 plus 0798)(Line 7 above)	XXX	0	0	0
1401.					
1402.					
1403					
1498.	Summary of remaining write-ins for Line 14 from overflow page	0		0	0
1499.	Totals (Lines 1401 through 1403 plus 1498)(Line 14 above)	0	0	0	0
2901.	Fines & Penalties - Paid and Accrued			(160,358)	
2902.	Investment Settlement Proceeds		,	(100,000)	ر ۲۵۲, ۲۰۱). ۱
2903					0
2998.	Summary of remaining write-ins for Line 29 from overflow page			0	0
	per remaining miles into for Ento Lo north overhow page	0	r		

STATEMENT OF REVENUE AND EXPENSES (Continued)

		1 Current Year to Date	2 Prior Year to Date	3 Prior Year Ended December 31
	CAPITAL AND SURPLUS ACCOUNT			
33.	Capital and surplus prior reporting year			
34.	Net income or (loss) from Line 32		5,566,406	
35.	Change in valuation basis of aggregate policy and claim reserves	0	0	0
36.	Change in net unrealized capital gains (losses) less capital gains tax of \$		(4,247)	0
37.	Change in net unrealized foreign exchange capital gain or (loss)	0	0	0
38.	Change in net deferred income tax			
39.	Change in nonadmitted assets			(9, 153, 094
40	Change in unauthorized and certified reinsurance	0	0	0
41.	Change in treasury stock		0	
42.	Change in surplus notes		0	0
43.	Cumulative effect of changes in accounting principles		0	0
44.	Capital Changes:			
	44.1 Paid in	0	0	0
	44.2 Transferred from surplus (Stock Dividend)			0
	44.3 Transferred to surplus		0	
45.	Surplus adjustments:			
	45.1 Paid in	0	0	0
	45.2 Transferred to capital (Stock Dividend)			
	45.3 Transferred from capital		0	
46.	Dividends to stockholders		0	
47.	Aggregate write-ins for gains or (losses) in surplus		0	
48.	Net change in capital & surplus (Lines 34 to 47)			
40. 49.	Capital and surplus end of reporting period (Line 33 plus 48)	467,868,097	419,602,706	434,309,068
49.		407,000,037	413,002,700	404,009,000
4704	DETAILS OF WRITE-INS			
4701.				
4702.				
4703.				
4798.	Summary of remaining write-ins for Line 47 from overflow page Totals (Lines 4701 through 4703 plus 4798)(Line 47 above)	0	0	0

CASH FLOW

	UAUITI LOW			
		1 Current Year To Date	2 Prior Year To Date	3 Prior Year Ended December 31
	Cash from Operations		10 2010	200011201 01
1.	Premiums collected net of reinsurance			3,313,876,576
2.	Net investment income		7,297,800	
3.	Miscellaneous income	0	264,000	264,000
4.	Total (Lines 1 to 3)	990,843,409	550,337,596	3,335,509,029
5.	Benefit and loss related payments			
6.	Net transfers to Separate Accounts, Segregated Accounts and Protected Cell Accounts	0	0	0
7.	Commissions, expenses paid and aggregate write-ins for deductions			
8.	Dividends paid to policyholders		0	
9.	Federal and foreign income taxes paid (recovered) net of \$0 tax on capital			
	gains (losses)	0	(29,290,001)	(2,825,473)
10.	Total (Lines 5 through 9)	933,618,443	680,042,042	3,428,309,332
11.	Net cash from operations (Line 4 minus Line 10)	57,224,966	(129,704,445)	(92,800,303)
		,	(120),101,110)	(02,000,000)
	Cash from Investments			
12.	Proceeds from investments sold, matured or repaid:			
	12.1 Bonds			
	12.2 Stocks	0	0	0
	12.3 Mortgage loans	0	0	0
	12.4 Real estate	0	0	0
	12.5 Other invested assets	0	0	
	12.6 Net gains or (losses) on cash, cash equivalents and short-term investments	0	(1,465)	2,843
	12.7 Miscellaneous proceeds	5,873,349	0	0
	12.8 Total investment proceeds (Lines 12.1 to 12.7)			
13.	Cost of investments acquired (long-term only):			
	13.1 Bonds			
	13.2 Stocks			0
	13.3 Mortgage loans		0	
	13.4 Real estate	0	0	0
	13.5 Other invested assets			9,387
	13.6 Miscellaneous applications	_	12,295	5,997,996
	13.7 Total investments acquired (Lines 13.1 to 13.6)	43,942,804	96,714,468	292,522,587
14.	Net increase (or decrease) in contract loans and premium notes	0	0	0
15.	Net cash from investments (Line 12.8 minus Line 13.7 and Line 14)		(16,182,906)	(17,229,727)
15.		(3,234,034)	(10, 102, 300)	(17,223,121)
	Cash from Financing and Miscellaneous Sources			
16.	Cash provided (applied):			
	16.1 Surplus notes, capital notes	0	0	0
	16.2 Capital and paid in surplus, less treasury stock	0	0	0
	16.3 Borrowed funds	0	0	0
	16.4 Net deposits on deposit-type contracts and other insurance liabilities	0	0	0
	16.5 Dividends to stockholders	0	0	
	16.6 Other cash provided (applied)		(18,733,758)	23,411,612
17.	Net cash from financing and miscellaneous sources (Line 16.1 through Line 16.4 minus Line 16.5	(22 510 657)	(10, 700, 750)	(60 500 200)
	plus Line 16.6)	(22,510,657)	(18,733,758)	(60,588,388)
	RECONCILIATION OF CASH, CASH EQUIVALENTS AND SHORT-TERM INVESTMENTS			
18.	Net change in cash, cash equivalents and short-term investments (Line 11, plus Lines 15 and 17)		(164,621,109)	(170,618,418)
19.	Cash, cash equivalents and short-term investments:			
	19.1 Beginning of year			
	19.2 End of period (Line 18 plus Line 19.1)	119,826,762	100,344,396	94,347,087
Note: C	upplemental disaloguras of each flow information for non-arch toron - time.			
NOTE: SI	upplemental disclosures of cash flow information for non-cash transactions:			

EXHIBIT OF PREMIUMS, ENROLLMENT AND UTILIZATION

	1	Compre (Hospital &	hensive & Medical)	4	5	6	7	8	9	10
	Total	2 Individual	3 Group	Medicare Supplement	Vision Only	Dental Only	Federal Employees Health Benefit Plan	Title XVIII Medicare	Title XIX Medicaid	Other
Total Members at end of:										l
1. Prior Year				0	0	0	2,498		649,896	(
2. First Quarter		21,904		0	0	0	2,343		625,330	
3. Second Quarter	0	0	0	0	0	0	0	0	0	
4. Third Quarter	0	0	0	0	0	0	0	0	0	
5. Current Year	0	0	0	0	0	0	0	0	0	(
6. Current Year Member Months	2,208,010	69,212	84,413	0	0	0	6,850	142, 181	1,905,354	(
Total Member Ambulatory Encounters for Period:										1
7 Physician		40,083		0	0	0	1,632		1,532,105	
8. Non-Physician		21,481	5,836	0	0	0	286	183, 161	1,141,590	(
9. Total	3,315,660	61,564	71,749	0	0	0	1,918	506,734	2,673,695	(
10. Hospital Patient Days Incurred	1,108,090	604	753	0	0	0	255	43,767	1,062,711	
11. Number of Inpatient Admissions	69,132	118	137	0	0	0	44	5,936	62,897	(
12. Health Premiums Written (a)				0	0	0	4,157,449	199,519,281		(
13. Life Premiums Direct	0	0	0	0	0	0	0	0	0	(
14. Property/Casualty Premiums Written	0	0	0	0	0	0	0	0	0	
15. Health Premiums Earned				0	0	0	4,157,449			
16. Property/Casualty Premiums Earned	0	0	0	0	0	0	0	0	0	
17. Amount Paid for Provision of Health Care Services		8,613,211		0	0	0	3,483,454			
18. Amount Incurred for Provision of Health Care Services a) For health premiums written: amount of Medicare Title XVIII exempt from state taxes or fees \$	810,279,822 199,519,281	9,330,514	25,981,583	0	0	0	3,237,938	126,296,648	645,433,139	0

7

CLAIMS UNPAID AND INCENTIVE POOL, WITHHOLD AND BONUS (Reported and Unreported)

1 2 3 4 5 6 7 Clains Unpaid (Reported) 1 - 30 Days 31 - 60 Days 91 - 120 Days 91 - 120 Days 7 Clains Unpaid (Reported) 1 - 30 Days 31 - 60 Days 91 - 120 Days 91 - 120 Days 91 - 120 Days 7 Clains Unpaid (Reported) 1 - 40 Days 1 -	Aging Analysis of Unpaid Claims									
Claims Unpaid (Reported) Image: Claims Unpaid (Reported) Image: Claims Unpaid (Reported) Claims Unpaid (Reported) Image: Claims Unpaid (Reported) Image: Claims Unpaid (Reported) Claims Unpaid (Reported) Image: Claims Unpaid (Reported) Image: Claims Unpaid (Reported) Claims Unpaid (Reported) Image: Claims Unpaid (Reported) Image: Claims Unpaid (Reported) Claims Unpaid (Reported) Image: Claims Unpaid (Reported) Image: Claims Unpaid (Reported) Claims Unpaid (Reported) Image: Claims Unpaid (Reported) Image: Claims Unpaid (Reported) Claims Unpaid (Reported) Image: Claims Unpaid (Reported) Image: Claims Unpaid (Reported) Claims Unpaid (Reported) Image: Claims Unpaid (Reported) Image: Claims Unpaid (Reported)	1	2	3	4	5	6	7			
229999 Agregate acounts nd individually listed-unovered 0		1 - 30 Days	31 - 60 Days	61 - 90 Days	91 - 120 Days	Over 120 Days	Total			
039999 Aggregate accounts not individually listed-covered 34,362,578 1,588,099 291,595 228,929 1,150,524 37,621,725 0499999 Subtotals 34,362,578 1,588,099 291,595 228,929 1,150,524 37,621,725 0599999 Unreported claims and other claim reserves 509999 Unreported claims and other claim reserves 295,018,163 0699999 Total amounts withheld 509999 Total claims unpaid 5000000000000000000000000000000000000	Claims Unpaid (Reported)									
039999 Aggregate accounts not individually listed-covered 34,362,578 1,588,099 291,595 228,929 1,150,524 37,621,725 0499999 Subtotals 34,362,578 1,588,099 291,595 228,929 1,150,524 37,621,725 0599999 Unreported claims and other claim reserves 509999 Unreported claims and other claim reserves 295,018,163 0699999 Total amounts withheld 509999 Total claims unpaid 5000000000000000000000000000000000000										
039999 Aggregate accounts not individually listed-covered 34,362,578 1,588,099 291,595 228,929 1,150,524 37,621,725 0499999 Subtotals 34,362,578 1,588,099 291,595 228,929 1,150,524 37,621,725 0599999 Unreported claims and other claim reserves 509999 Unreported claims and other claim reserves 295,018,163 0699999 Total amounts withheld 509999 Total claims unpaid 5000000000000000000000000000000000000										
039999 Aggregate accounts not individually listed-covered 34,362,578 1,588,099 291,595 228,929 1,150,524 37,621,725 0499999 Subtotals 34,362,578 1,588,099 291,595 228,929 1,150,524 37,621,725 0599999 Unreported claims and other claim reserves 509999 Unreported claims and other claim reserves 295,018,163 0699999 Total amounts withheld 509999 Total claims unpaid 5000000000000000000000000000000000000										
039999 Aggregate accounts not individually listed-covered 34,362,578 1,588,099 291,595 228,929 1,150,524 37,621,725 0499999 Subtotals 34,362,578 1,588,099 291,595 228,929 1,150,524 37,621,725 0599999 Unreported claims and other claim reserves 509999 Unreported claims and other claim reserves 295,018,163 0699999 Total amounts withheld 509999 Total claims unpaid 5000000000000000000000000000000000000										
039999 Aggregate accounts not individually listed-covered 34,362,578 1,588,099 291,595 228,929 1,150,524 37,621,725 0499999 Subtotals 34,362,578 1,588,099 291,595 228,929 1,150,524 37,621,725 0599999 Unreported claims and other claim reserves 509999 Unreported claims and other claim reserves 295,018,163 0699999 Total amounts withheld 509999 Total claims unpaid 5000000000000000000000000000000000000										
039999 Aggregate accounts not individually listed-covered 34,362,578 1,588,099 291,595 228,929 1,150,524 37,621,725 0499999 Subtotals 34,362,578 1,588,099 291,595 228,929 1,150,524 37,621,725 0599999 Unreported claims and other claim reserves 509999 Unreported claims and other claim reserves 295,018,163 0699999 Total amounts withheld 509999 Total claims unpaid 5000000000000000000000000000000000000										
039999 Aggregate accounts not individually listed-covered 34,362,578 1,588,099 291,595 228,929 1,150,524 37,621,725 0499999 Subtotals 34,362,578 1,588,099 291,595 228,929 1,150,524 37,621,725 0599999 Unreported claims and other claim reserves 509999 Unreported claims and other claim reserves 295,018,163 0699999 Total amounts withheld 509999 Total claims unpaid 5000000000000000000000000000000000000										
039999 Aggregate accounts not individually listed-covered 34,362,578 1,588,099 291,595 228,929 1,150,524 37,621,725 0499999 Subtotals 34,362,578 1,588,099 291,595 228,929 1,150,524 37,621,725 0599999 Unreported claims and other claim reserves 509999 Unreported claims and other claim reserves 295,018,163 0699999 Total amounts withheld 509999 Total claims unpaid 5000000000000000000000000000000000000										
039999 Aggregate accounts not individually listed-covered 34,362,578 1,588,099 291,595 228,929 1,150,524 37,621,725 0499999 Subtotals 34,362,578 1,588,099 291,595 228,929 1,150,524 37,621,725 0599999 Unreported claims and other claim reserves 509999 Unreported claims and other claim reserves 295,018,163 0699999 Total amounts withheld 509999 Total claims unpaid 5000000000000000000000000000000000000										
039999 Aggregate accounts not individually listed-covered 34,362,578 1,588,099 291,595 228,929 1,150,524 37,621,725 0499999 Subtotals 34,362,578 1,588,099 291,595 228,929 1,150,524 37,621,725 0599999 Unreported claims and other claim reserves 509999 Unreported claims and other claim reserves 295,018,163 0699999 Total amounts withheld 509999 Total claims unpaid 5000000000000000000000000000000000000										
039999 Aggregate accounts not individually listed-covered 34,362,578 1,588,099 291,595 228,929 1,150,524 37,621,725 0499999 Subtotals 34,362,578 1,588,099 291,595 228,929 1,150,524 37,621,725 0599999 Unreported claims and other claim reserves 509999 Unreported claims and other claim reserves 295,018,163 0699999 Total amounts withheld 509999 Total claims unpaid 5000000000000000000000000000000000000										
039999 Aggregate accounts not individually listed-covered 34,362,578 1,588,099 291,595 228,929 1,150,524 37,621,725 0499999 Subtotals 34,362,578 1,588,099 291,595 228,929 1,150,524 37,621,725 0599999 Unreported claims and other claim reserves 509999 Unreported claims and other claim reserves 295,018,163 0699999 Total amounts withheld 509999 Total claims unpaid 5000000000000000000000000000000000000										
039999 Aggregate accounts not individually listed-covered 34,362,578 1,588,099 291,595 228,929 1,150,524 37,621,725 0499999 Subtotals 34,362,578 1,588,099 291,595 228,929 1,150,524 37,621,725 0599999 Unreported claims and other claim reserves 509999 Unreported claims and other claim reserves 295,018,163 0699999 Total amounts withheld 509999 Total claims unpaid 5000000000000000000000000000000000000										
039999 Aggregate accounts not individually listed-covered 34,362,578 1,588,099 291,595 228,929 1,150,524 37,621,725 0499999 Subtotals 34,362,578 1,588,099 291,595 228,929 1,150,524 37,621,725 0599999 Unreported claims and other claim reserves 509999 Unreported claims and other claim reserves 295,018,163 0699999 Total amounts withheld 509999 Total claims unpaid 5000000000000000000000000000000000000										
039999 Aggregate accounts not individually listed-covered 34,362,578 1,588,099 291,595 228,929 1,150,524 37,621,725 0499999 Subtotals 34,362,578 1,588,099 291,595 228,929 1,150,524 37,621,725 0599999 Unreported claims and other claim reserves 509999 Unreported claims and other claim reserves 295,018,163 0699999 Total amounts withheld 509999 Total claims unpaid 5000000000000000000000000000000000000										
039999 Aggregate accounts not individually listed-covered 34,362,578 1,588,099 291,595 228,929 1,150,524 37,621,725 0499999 Subtotals 34,362,578 1,588,099 291,595 228,929 1,150,524 37,621,725 0599999 Unreported claims and other claim reserves 509999 Unreported claims and other claim reserves 295,018,163 0699999 Total amounts withheld 509999 Total claims unpaid 5000000000000000000000000000000000000										
039999 Aggregate accounts not individually listed-covered 34,362,578 1,588,099 291,595 228,929 1,150,524 37,621,725 0499999 Subtotals 34,362,578 1,588,099 291,595 228,929 1,150,524 37,621,725 0599999 Unreported claims and other claim reserves 069999 Total amounts withheld 50										
039999 Aggregate accounts not individually listed-covered 34,362,578 1,588,099 291,595 228,929 1,150,524 37,621,725 0499999 Subtotals 34,362,578 1,588,099 291,595 228,929 1,150,524 37,621,725 0599999 Unreported claims and other claim reserves 069999 Total amounts withheld 50										
039999 Aggregate accounts not individually listed-covered 34,362,578 1,588,099 291,595 228,929 1,150,524 37,621,725 0499999 Subtotals 34,362,578 1,588,099 291,595 228,929 1,150,524 37,621,725 0599999 Unreported claims and other claim reserves 509999 Unreported claims and other claim reserves 295,018,163 0699999 Total amounts withheld 509999 Total claims unpaid 5000000000000000000000000000000000000										
039999 Aggregate accounts not individually listed-covered 34,362,578 1,588,099 291,595 228,929 1,150,524 37,621,725 0499999 Subtotals 34,362,578 1,588,099 291,595 228,929 1,150,524 37,621,725 0599999 Unreported claims and other claim reserves 509999 Unreported claims and other claim reserves 295,018,163 0699999 Total amounts withheld 509999 Total claims unpaid 5000000000000000000000000000000000000	0299999 Aggregate accounts not individually listed-uncovered	0	0	0	0	0	0			
0499999 Subtotals 34,362,578 1,588,099 291,595 228,929 1,150,524 37,621,725 0599999 Unreported claims and other claim reserves 0699999 Total amounts withheld 295,018,163 296,018,163 296,018,163 333,386,525		34,362,578	1,588,099	291.595	228,929	1,150,524	37.621.725			
0599999 Unreported claims and other claim reserves 295,018,163 0699999 Total amounts withheld 746,637 0799999 Total claims unpaid 333,386,525	0499999 Subtotals									
0699999 Total amounts withheld 746,637 0799999 Total claims unpaid 333,386,525		.,,	.,,		,	.,,				
079999 Total claims unpaid 333,386,525										
	0899999 Accrued medical incentive pool and bonus amounts						3,499,911			

UNDERWRITING AND INVESTMENT EXHIBIT

ANALYSIS OF C	LAIMS UNPAID - PRI	OR YEAR - NET O	FREINSURANCE
			ILLINGUIVANUL

		Claims Paid Liability Year to Date End of Current Quarter			5	6
Line of Business	1 On Claims Incurred Prior to January 1 of Current Year	2 On Claims Incurred During the Year	3 On Claims Unpaid Dec. 31 of Prior Year	4 On Claims Incurred During the Year	Claims Incurred in Prior Years (Columns 1 + 3)	Estimated Claim Reserve and Claim Liability December 31 of Prior Year
1. Comprehensive (hospital and medical)		23,410,640	2,550,457			15,713,611
2. Medicare Supplement	0	0	0	0	0	0
3. Dental Only	0	0	0	0	0	0
4. Vision Only	0	0	0	0	0	0
5. Federal Employees Health Benefits Plan		2,089,416	1,673,430		3,067,467	2,570,348
6. Title XVIII - Medicare			6,710,284			
7 Title XIX - Medicaid			45,300,274			
8. Other health	0	0	0	0	0	0
9. Health subtotal (Lines 1 to 8)						
10. Healthcare receivables (a)			0			64,884,586
11. Other non-health	0	0	0	0	0	0
12. Medical incentive pools and bonus amounts			3, 149, 263		4,022,424	5,905,646
13. Totals (Lines 9-10+11+12)	227,814,707	542,350,546	59,383,708	269,910,342	287, 198, 415	289,179,479

NOTES TO FINANCIAL STATEMENTS

1. SUMMARY OF SIGNIFICANT ACCOUNTING POLICIES

A. Accounting Practices

The statutory basis financial statements of UnitedHealthcare Plan of the River Valley, Inc. (the "Company") are presented on the basis of accounting practices prescribed and permitted by the Illinois Department of Insurance ("IDOI").

The IDOI recognizes only statutory accounting practices, prescribed and permitted by the State of Illinois, for determining and reporting the financial condition and results of operations of a health maintenance organization, for determining its solvency under Illinois Insurance Law. The state prescribes the use of the National Association of Insurance Commissioners' ("NAIC") Accounting Practices and Procedures manual ("NAIC SAP") in effect for the accounting periods covered in the statutory basis financial statements.

No significant differences exist between the practices prescribed and permitted by the State Illinois and those prescribed and permitted by the NAIC SAP which materially affect the statutory basis net income and capital and surplus, as illustrated in the table below:

		SSAP #	F/S Page #	F/S Line #	March 31, 2017	December 31, 2016
Net	Income		_			
(1)	Company state basis (Page 4, Line 32, Columns 2 & 4)	xxx	XXX	XXX	<u>\$ 33,047,780</u>	<u>\$ 125,998,557</u>
(2)	State prescribed practices that is an increase/(decrease) from NAIC SAP:					
	None					
(3)	State permitted practices that is an increase/(decrease) from NAIC SAP: None					
(4)		XXX	XXX	XXX	\$ 33,047,780	\$ 125,998,557
(4)	NAIC SAP (1 - 2 - 3 = 4)	~~~	~~~	~~~	<u>\$ 33,047,780</u>	\$ 125,996,557
Capi	ital and Surplus					
(5)	Company state basis (Page 3, Line 33, Columns 3 & 4)	xxx	xxx	xxx	<u>\$ 467,868,097</u>	<u>\$ 434,309,068</u>
(6)	State prescribed practices that is an increase/(decrease) from NAIC SAP: None					
(7)	State permitted practices that is an increase/(decrease) from NAIC SAP: None				<u> </u>	<u>-</u>
(8)	NAIC SAP (5 - 6 - 7 = 8)	XXX	XXX	XXX	\$ 467,868,097	\$ 434,309,068

B. Use of Estimates in the Preparation of the Statutory Basis Financial Statements

No significant change.

C. Accounting Policy

(1-5) No significant change.

(6) U.S. government and agency securities and corporate debt securities include loan-backed securities (mortgage-backed securities and asset-backed securities), which are valued using the retrospective adjustment methodology. Prepayment assumptions for the determination of the amortized cost of loan-backed securities are based on a three-month constant prepayment rate history obtained from external data source vendors. The Company's investment policy limits investments in nonagency residential mortgage-backed securities, including home equity and sub-prime mortgages, to 10% of total cash and invested assets. Total combined investments in mortgage-backed securities cannot exceed more than 30% of total cash and invested assets.

(7–13) No significant change.

Recently Issued Accounting Standards — In March 2017, the NAIC revised Statement of Statutory Accounting Principles No. 35R, *Guaranty Fund and Other Assessments* ("SSAP No. 35R") for the accounting and disclosure requirements related to the required discounting of liabilities and assets related to assessments from insolvencies of entities that wrote long-term care contracts. This revised guidance is effective for reporting periods after January 1, 2017. The Company adopted the revised

accounting and disclosure requirements in 2017 and the impact is not expected to have a material impact to the statutory basis financial statements. The Company reviewed all other recently issued guidance in 2017 and 2016 that has been adopted for 2017 or subsequent years' implementation and has determined that none of the items would have a significant impact to the statutory basis financial statements.

D. Going Concern

No significant change.

2. ACCOUNTING CHANGES AND CORRECTION OF ERRORS

No significant change.

3. BUSINESS COMBINATIONS AND GOODWILL

A-D. No significant change.

4. DISCONTINUED OPERATIONS

A. Discontinued Operation Disposed of or Classified as Held for Sale

(1–4) No significant change.

- B. Change in Plan of Sale of Discontinued Operations Not applicable.
- C. Nature of any Significant Continuing Involvement with Discontinued Operations after Disposal Not applicable.
- D. Equity Interest Retained in the Discontinued Operation after Disposal Not applicable.

5. INVESTMENTS AND OTHER INVESTED ASSETS

A. Mortgage Loans, including Mezzanine Real Estate Loans

No significant change.

B. Debt Restructuring

No significant change.

C. Reverse Mortgages

No significant change.

D. Loan-Backed Securities

- (1) U.S. government and agency securities and corporate debt securities include loan-backed securities, which are valued using the retrospective adjustment methodology. Prepayment assumptions for the determination of the amortized cost of loan-backed securities are based on a three-month constant prepayment rate history obtained from external data source vendors.
- (2) The Company did not recognize any other-than-temporary impairments ("OTTIs") on loan-backed securities as of March 31, 2017.
- (3) As of March 31, 2017, the Company did not have any loan-backed securities with an OTTI to report by CUSIP.

(4) The following table illustrates the fair value, gross unrealized losses, and length of time that the loan-backed securities have been in a continuous unrealized loss position as of March 31, 2017 and December 31, 2016:

-	М	arch 31, 2017
The aggregate amount of unrealized losses: 1. Less than 12 months 2. 12 Months or longer	\$	1,276,526 332,504
The aggregate related fair value of securities with unrealized losses: 1. Less than 12 months 2. 12 Months or longer		65,162,745 8,260,928
	Dec	ember 31, 2016
The aggregate amount of unrealized losses: 1. Less than 12 months	Dec \$	1,199,996
		,
 Less than 12 months 12 Months or longer The aggregate related fair value of securities with unrealized losses: 		1,199,996 346,250
 Less than 12 months 12 Months or longer 		1,199,996

(5) The Company believes that it will collect all principal and interest due on all investments that have an amortized cost in excess of fair value. The unrealized losses as of March 31, 2017 were primarily caused by interest rate increases and not by unfavorable changes in the credit ratings associated with these securities.

E. Repurchase Agreements and/or Securities Lending Transactions

No significant change.

F. Real Estate

No significant change.

G. Low-Income Housing Tax Credits

No significant change.

H. Restricted Assets

No significant change.

I. Working Capital Finance Investments

Not applicable.

J. Offsetting and Netting of Assets and Liabilities

The Company does not have any offsetting or netting of assets and liabilities as it relates to derivatives, repurchase and reverse repurchase agreements, and securities borrowing and securities lending activities.

K. Structured Notes

The Company does not have any structured notes.

L. 5* Securities

The Company does not have any investments with an NAIC designation of 5* as of March 31, 2017 and December 31, 2016.

M. Short Sales

Not applicable.

N. Prepayment Penalty and Acceleration Fees

Not applicable.

6. JOINT VENTURES, PARTNERSHIPS, AND LIMITED LIABILITY COMPANIES

A-B. No significant change.

7. INVESTMENT INCOME

A-B. No significant change.

8. DERIVATIVE INSTRUMENTS

A–F. No significant change.

9. INCOME TAXES

A–G. No significant change.

The ratio between the provision for federal income taxes incurred and net gain before federal income taxes and net realized capital (losses) gains has changed from the prior year primarily as a result of the annual health insurer fee ("HIF") under Section 9010 of the Patient Protection and Affordable Care Act ("ACA") which was included in the statutory basis statement of operations, but was non-deductible for income tax purposes in 2016. Due to the moratorium in 2017, there is no HIF included in the statutory basis statements of operations.

The Company's net deferred tax asset decreased \$11,192,961 from December 31, 2016 to March 31, 2017 as a result of the decrease in premium deficiency reserve (see Note 30), paid in advance premiums, and purchased amortization. The change in net deferred income taxes, excluding the impact of the change in the premium deficiency reserve and nonadmitted assets, had a corresponding impact on the current federal income tax provision.

10. INFORMATION CONCERNING PARENT, SUBSIDIARIES, AND AFFILIATES

A–N. Material Related Party Transactions

No significant change.

11. DEBT

A-B. No significant change.

12. RETIREMENT PLANS, DEFERRED COMPENSATION, POSTEMPLOYMENT BENEFITS AND COMPENSATED ABSENCES, AND OTHER POSTRETIREMENT BENEFIT PLANS

- A-I. The Company has no defined benefit plans, defined contribution plans, multiemployer plans, consolidated/holding company plans, postemployment benefits, and compensated absences plans and is not impacted by the Medicare Modernization Act on postretirement benefits, since all personnel are employees of United HealthCare Services, Inc. ("UHS"), which provides services to the Company under the terms of a management agreement.
- 13. CAPITAL AND SURPLUS, SHAREHOLDERS' DIVIDEND RESTRICTIONS, AND QUASI-REORGANIZATIONS
 - (1–13) No significant change.

14. LIABILITIES, CONTINGENCIES AND ASSESSMENTS

- A-B. No significant change.
- **C-F.** The Company has been, or is currently involved, in various governmental investigations, audits and reviews. These include routine, regular and special investigations, audits and reviews by the Centers for Medicare and Medicaid Services ("CMS"), state insurance and health and welfare departments and other governmental authorities. Certain aspects of the Company's businesses have been reviewed or are currently under review, for reasons including compliance with coding and other requirements under the Medicare risk-adjustment model.

On February 14, 2017, the Department of Justice ("DOJ") announced its decision to pursue certain claims within a lawsuit initially asserted against the Company and filed under seal by a whistleblower in 2011. The whistleblower's complaint, which was unsealed on February 15, 2017, alleges that the Company, along with a number of other Medicare Advantage plans, made improper risk adjustment submissions and violated the False Claims Act. On March 24, 2017, the DOJ intervened in a separate lawsuit initially asserted against the Company and filed by a whistleblower in 2009 concerning risk adjustment submissions by Medicare Advantage plans. Both cases are now pending in the U.S. District Court for the Central District of California. DOJ filed its complaint in one case on May 1, 2017, and has been ordered to file its complaint in the other case by May 16, 2017. The Company cannot reasonably estimate the outcome that may result from these matters given their current posture.

15. LEASES

A–B. No significant change.

16. INFORMATION ABOUT FINANCIAL INSTRUMENTS WITH OFF-BALANCE-SHEET RISK AND FINANCIAL INSTRUMENTS WITH CONCENTRATIONS OF CREDIT RISK

(1–4) No significant change.

17. SALE, TRANSFER, AND SERVICING OF FINANCIAL ASSETS AND EXTINGUISHMENTS OF LIABILITIES

- **A.** The Company did not have any transfers of receivables reported as sales as of March 31, 2017 or December 31, 2016.
- **B.** The Company did not have any transfer and servicing of financial assets as of March 31, 2017 or December 31, 2016.
- **C.** No transactions involving wash sales of securities with an NAIC designation of 3 or below or unrated securities occurred as of March 31, 2017 or the year ended December 31, 2016.

18. GAIN OR LOSS TO THE REPORTING ENTITY FROM UNINSURED PLANS AND THE UNINSURED PORTION OF PARTIALLY INSURED PLANS

A–B. No significant change.

C. Medicare or Other Similarly Structured Cost Based Reimbursement Contract

The Medicare Part D program is a partially insured plan. The Company recorded a receivable of \$0 and \$14,295,344 in amounts receivable relating to uninsured plans and also a payable of \$9,661,453 and \$0 liability for amounts held under uninsured plan in the statutory basis statements of admitted assets, liabilities, and capital and surplus as of March 31, 2017 and December 31, 2016, respectively, for cost reimbursement under the Medicare Part D program for the catastrophic reinsurance and low-income member cost-sharing subsidies. The Company also recorded a payable of \$7,931,660 and \$8,180,388 as of March 31, 2017 and December 31, 2016, respectively, for the Medicare Part D Coverage Gap Discount Program in liability for amounts held under uninsured plans in the statutory basis statements of admitted assets, liabilities, and capital and surplus.

The Company participates in administering the payments for the State of Tennessee Bureau of TennCare's ("TennCare") pharmaceutical benefit manager. There is no risk to the Company as a result of these transactions. The Company recorded a premium tax receivable from TennCare of \$10,509,886 and \$5,327,566 and a corresponding premium tax payable of \$10,509,886 and \$5,327,566 as of March 31, 2017 and December 31, 2016, respectively, which is included in amounts receivable relating to uninsured plans and general expenses due or accrued, respectively, in the statutory basis statements of admitted assets, liabilities, and capital and surplus.

Effective April 1, 2016, the State of Iowa, Department of Human Services ("IA DHS") has elected to administer enhanced rate payments to the Graduated Medical Education Program and the University of Iowa Health Care Physicians through non-risk reconciled payments. The IA DHS capitation rate is inclusive of the enhanced rate and the Company subsequently remits payment at agreed upon intervals to the Graduated Medical Education Program and the University of Iowa based on a detailed listing provided by the IA DHS. There is no risk to the Company as any excess or shortfall is 100% remitted or received back from the state. As of March 31, 2017, there are no amounts outstanding related to the enhanced rate payments in the statutory basis statements of admitted assets, liabilities, and capital and surplus.

19. DIRECT PREMIUM WRITTEN/PRODUCED BY MANAGING GENERAL AGENTS/THIRD-PARTY ADMINISTRATORS

No significant change.

20. FAIR VALUE MEASUREMENT

The NAIC SAP defines fair value, establishes a framework for measuring fair value, and outlines the disclosure requirements related to fair value measurements. The fair value hierarchy is as follows:

Level 1 — Quoted (unadjusted) prices for identical assets in active markets.

Level 2 — Other observable inputs, either directly or indirectly, including:

- Quoted prices for similar assets in active markets;
- Quoted prices for identical or similar assets in nonactive markets (few transactions, limited information, noncurrent prices, high variability over time, etc.);

- Inputs other than quoted prices that are observable for the asset (interest rates, yield curves, volatilities, default rates, etc.);
- Inputs that are derived principally from or corroborated by other observable market data.

Level 3 — Unobservable inputs that cannot be corroborated by observable market data.

The estimated fair values of bonds and short-term investments are based on quoted market prices, where available. The Company obtains one price for each security primarily from a third-party pricing service ("pricing service"), which generally uses quoted prices or other observable inputs for the determination of fair value. The pricing service normally derives the security prices through recently reported trades for identical or similar securities, making adjustments through the reporting date based upon available observable market information. For securities not actively traded, the pricing service may use quoted market prices of comparable instruments or discounted cash flow analyses, incorporating inputs that are currently observable in the markets for similar securities. Inputs that are often used in the valuation methodologies include, but are not limited to, non-binding broker quotes, benchmark yields, credit spreads, default rates and prepayment speeds. As the Company is responsible for the determination of fair value, it performs quarterly analyses on the prices received from the pricing service to determine whether the prices are reasonable estimates of fair value. Specifically, the Company compares the prices received from the pricing service to a secondary pricing source; prices reported by its custodian, its investment consultant and third-party investment advisors. Additionally, the Company compares changes in the reported market values and returns to relevant market indices to test the reasonableness of the reported prices. The Company's internal price verification procedures and review of fair value methodology documentation provided by independent pricing services have not historically resulted in an adjustment in the prices obtained from the pricing service.

In instances in which the inputs used to measure fair value fall into different levels of the fair value hierarchy, the fair value measurement has been determined based on the lowest-level input that is significant to the fair value measurement in its entirety. The Company's assessment of the significance of a particular item to the fair value measurement in its entirety requires judgment, including the consideration of inputs specific to the asset or liability.

A. Fair Value

- (1) The Company does not have any financial assets that are measured and reported at fair value in the statutory basis statements of admitted assets, liabilities, and capital and surplus at March 31, 2017 and December 31, 2016.
- (2) The Company's financial assets with fair value hierarchy of level 3 represents investments in lowincome housing tax credit securities. These investments are recorded and reported at cost of \$15,285,190 and \$15,752,782 at March 31, 2017 and December 31, 2016, respectively, which approximates fair value, as there is no readily available market.
- (3) Transfers between fair value hierarchy levels, if any, are recorded as of the beginning of the reporting period in which the transfer occurs. There were no transfers between Levels 1, 2 or 3 of any financial assets or liabilities during the three month ended March 31, 2017 and the year ended December 31, 2016.
- Investments Fair values of debt securities are based on quoted market prices, where (4) available. The Company obtains one price for each security primarily from a pricing service, which generally uses quoted prices or other observable inputs for the determination of fair value. The pricing service normally derives the security prices through recently reported trades for identical or similar securities, and, if necessary, makes adjustments through the reporting date based upon available observable market information. For securities not actively traded, the pricing service may use quoted market prices of comparable instruments or discounted cash flow analyses, incorporating inputs that are currently observable in the markets for similar securities. Inputs that are often used in the valuation methodologies include, but are not limited to, benchmark yields, credit spreads, default rates, prepayment speeds and non-binding broker quotes. As the Company is responsible for the determination of fair value, it performs quarterly analyses on the prices received from the pricing service to determine whether the prices are reasonable estimates of fair value. Specifically, the Company compares the prices received from the pricing service to prices reported by a secondary pricing source, such as its custodian, its investment consultant and third-party investment advisors. Additionally, the Company compares changes in the reported market values and returns to relevant market indices to test the reasonableness of the reported prices. The Company's internal price verification procedures and reviews of fair value methodology documentation provided by independent pricing services have not historically resulted in adjustment in the prices obtained from the pricing service.

Low-Income Housing Tax Credit Investments — The fair values of Level 3 investments in lowincome housing tax credit securities are deemed held-to-maturity as there is no active market and they will not be sold. Because of this, these securities are held at amortized cost. Should any contractual breakage occur that jeopardizes the ability to receive the tax credits associated with these securities, an impairment will be recognized. As of March 31, 2017, these investments are performing in accordance with their original contract terms. (5) The Company has no derivative assets and liabilities to disclose.

B. Fair Value Combination — Not applicable.

C. Aggregate Fair Value Hierarchy

The aggregate fair value by hierarchy of all financial instruments as of March 31, 2017 and December 31, 2016, is presented in the table below:

			March 31, 2017		
Types of Financial Investment	Aggregate Fair Value	Admitted Assets	(Level 1) (Level 2)	(Level 3)	Not Practicable (Carrying Value)
U.S. government and agency securities State and agency municipal securities City and county municipal securities Corporate debt securities (includes commercial paper) Money-market funds	 \$ 188,196,218 150,663,104 116,954,718 196,085,656 89,811,452 	 \$ 190,732,535 150,196,114 116,637,901 196,406,662 89,811,452 	\$ 112,675,460 \$ 75,520,758 - 150,663,104 - 116,954,718 - 196,085,656 89,811,452 -	\$- - - -	\$ - - - -
Other invested assets Total bonds, short-term investments,	15,285,190	15,285,190	<u> </u>	15,285,190	
and other invested assets	<u>\$ 756,996,338</u>	<u>\$ 759,069,854</u>	\$ 202,486,912 \$ 539,224,236 December 31, 2016	<u>\$ 15,285,190</u>	<u>\$</u> Not
Types of Financial Investment	Aggregate Fair Value	Admitted Assets	(Level 1) (Level 2)	(Level 3)	Practicable (Carrying Value)
U.S. government and agency securities State and agency municipal securities City and county municipal securities Corporate debt securities (includes	\$ 189,304,124 151,455,756 103,351,930	\$ 191,905,348 152,368,597 103,959,091	\$ 115,452,060 \$ 73,852,064 - 151,455,756 - 103,351,930	\$ - - -	\$ - - -
commercial paper) Money-market funds Other invested assets	193,764,155 52,920,016 15,752,782	194,348,543 52,920,016 15,752,782	- 193,764,155 52,920,016 - 	- - 15,752,782	-
Total bonds, short-term investments, and other invested assets	\$ 706,548,763	\$ 711,254,377	\$ 168,372,076 \$ 522,423,905	\$ 15,752,782	\$ -

Included as Level 1 in U.S. government and agency securities in the fair value hierarchy tables above are U.S. Treasury securities of \$112,675,460 and \$115,452,060 as of March 31, 2017 and December 31, 2016, respectively.

Included as Level 2 in corporate debt securities in the fair value hierarchy tables above are commercial paper investments of \$3,046,664 and \$3,436,925 as of March 31, 2017 and December 31, 2016, respectively. The commercial paper investments reflected in the tables above are included in short-term investments in the statutory basis statements of admitted assets, liabilities, and capital and surplus.

D. Not Practicable to Estimate Fair Value — Not applicable.

21. OTHER ITEMS

The Company recorded receivables related to retroactive policies and estimated withholds of \$7,644,228 and \$1,029,523 as of December 31, 2016 for the State of Tennessee Bureau of TennCare Medicaid and CHOICES, respectively. As of March 31, 2017, the Company has collected \$4,998,393 and \$2,941,216 related to retroactive policies and estimated withholds related to these prior year balances for Medicaid and CHOICES, respectively. Currently, there is \$1,736,750 and \$295,485 accrued for TennCare retroactive receivables and estimated withholds for Medicaid and CHOICES remaining for the prior year. These amounts are included in accrued retrospective premiums and contracts subject to redetermination in the statutory basis financial statements as of March 31, 2017 and December 31, 2016.

The Company has recorded payables for estimated recoupments of \$17,287,198 for TennCare Medicaid and CHOICES, net as of December 31, 2016. As of March 31, 2017, there have been no recoupments of these prior year balances related to Medicaid and CHOICES, net. Currently, there is \$17,287,198 estimated recoupments for Medicaid and CHOICES, net, remaining for the prior year. These amounts are included in aggregate health policy reserves in the statutory basis financial statements as of March 31, 2017 and December 31, 2016.

The Company continues to refine the estimated recoupments on the CHOICES product. The impact of further refining the estimates due to updated information and additional history with the CHOICES product could result in adjustments to the amounts previously reported as net premium income. However, the Company is unable to accurately estimate the financial impact of the change at this time and any change would be reflected in operating results in the period in which the change in the estimate is identified.

A-H. No significant change.

22. EVENTS SUBSEQUENT

No significant change.

23. REINSURANCE

The Company is subject to the reinsurance provisions pursuant to the ACA for compliant individual policies (see Note 24).

24. RETROSPECTIVELY RATED CONTRACTS AND CONTRACTS SUBJECT TO REDETERMINATION

- **A–B.** No significant change.
- C. The Company has Medicare Part D risk-corridor amounts from CMS which are subject to a retrospectively rated feature related to Part D premiums. The Company has estimated accrued retrospective premiums related to certain Part D premiums based on guidelines determined by CMS. The formula is tiered and based on the bid medical loss ratio. The amount of Medicare Part D direct premiums written subject to this retrospectively rated feature was \$12,864,077 and \$48,843,750 representing, 1.4% and 1.4% of total direct premiums written as of March 31, 2017 and December 31, 2016, respectively.

The Company has risk-adjustment amounts from CMS which are subject to a redetermination feature related to Medicare premiums. The Company has estimated premium adjustments for changes to each member's health scores based on guidelines determined by CMS. The total amount of Medicare direct premiums written for which a portion is subject to redetermination features was \$199,519,281 and \$655,933,906 representing, 21.0% and 18.4% of total direct premiums written as of March 31, 2017 and December 31, 2016, respectively.

During 2017 and 2016, the Company contracted with the federal government through the Office of Personnel Management to administer the Federal Employees Health Benefit Program. The Company is subject to rate adjustments through audits by the Office of Personnel Management. The amount of direct premiums written subject to this redetermination feature was \$4,157,449 and \$18,630,542 representing 0.4% and 0.5% of total direct premiums written as of March 31, 2017 and December 31, 2016, respectively.

D. The Company is required to maintain specific minimum loss ratios on the comprehensive commercial and Medicare lines of business. The following table discloses the minimum medical loss ratio rebate liability which is included in aggregate health policy reserves in the statutory basis statements of admitted assets, liabilities, and capital and surplus for the three months ended March 31, 2017 and the year ended December 31, 2016:

	1 Individual	2 Small Group Employer	3 Large Group Employer	4 Other Categories with Rebates	5 Total
 Prior reporting year: (1) Medical loss ratio rebates incurred (2) Medical loss ratio rebates paid (3) Medical loss rebates unpaid (4) Plus reinsurance assumed amounts (5) Less reinsurance ceded amounts (6) Rebates unpaid net of reinsurance 	\$ - - - - - - - - - - - - - - - - - - -	\$ (202,751) - - - - - - - - - - - - - - - - - - -	\$ 107,150 232,300 112,793 XXX XXX XXX XXX	\$ 10,592,311 10,592,311 XXX XXX XXX XXX	\$ 10,496,710 232,300 10,705,104 - - 10,705,104
Current reporting year-to-date: (7) Medical loss ratio rebates incurred (8) Medical loss ratio rebates paid (9) Medical loss rebates unpaid (10) Plus reinsurance assumed amounts (11) Less reinsurance ceded amounts (12) Rebates unpaid net of reinsurance	\$ - - - - - - - - - - - - - - - - - - -	\$ 351,431 	\$ (54,920) 57,874 XXX XXX XXX XXX XXX	\$ 5,520,258 	\$ 5,816,769 - 16,521,874 - - 16,521,874

E. Risk-Sharing Provisions of the Affordable Care Act

(1) The Company has accident and health insurance premiums in 2017 subject to the risk-sharing provisions of the ACA.

The ACA imposed fees and premium stabilization provisions on health insurance issuers offering comprehensive commercial health insurance. The three premium stabilization programs are commonly referred to as the 3Rs – risk adjustment, reinsurance, and risk corridors.

Risk Adjustment – The permanent risk adjustment program, designed to mitigate the potential impact of adverse selection and provide stability for health insurance issuers, applies to all non-grandfathered plans not subject to transitional relief in the individual and small group markets both inside and outside of the insurance exchanges. Premium adjustments pursuant to the risk

adjustment program are accounted for as premium subject to redetermination and user fees are accounted for as assessments.

Reinsurance – The transitional reinsurance program was designed to protect issuers in the individual market from an expected increase in large claims due to the elimination of preexisting condition limitations. The transitional reinsurance program is effective from 2014 through 2016 and applies to all issuers of major medical commercial products and third party administrators. Contributions attributable to enrollees in ACA compliant individual plans, including program administrative costs, are accounted for as ceded premium and payments received are accounted for as ceded benefit recoveries. The portion of the individual contributions earmarked for the U.S. Treasury is accounted for as an assessment. Contributions made for enrollees in fully insured plans other than ACA compliant individual plans, including program administrative costs and payments to the U.S. Treasury, are treated as assessments.

Risk Corridors – The temporary risk corridors program, designed to provide some aggregate protection against variability for issuers in the individual and small group markets during the period 2014 through 2016, applies to Qualified Health Plans in the individual and small group markets both inside and outside of the insurance exchanges. Premium adjustments pursuant to the risk corridors program are accounted for as premium adjustments for retrospectively rated contracts.

(2) The following table presents the current year impact of risk-sharing provisions of the ACA on assets, liabilities and operations.

a. Permanent ACA Risk Adjustment Program	March 31, 2017
<u>Assets</u>	
 Premium adjustments receivable due to ACA Risk Adjustment <u>Liabilities</u> 	\$ 898,284
2. Risk adjustment user fees payable for ACA Risk Adjustment	8,633
3. Premium adjustments payable due to ACA Risk Adjustment	1,063,164
Operations (Revenue & Expense)	
 Reported as revenue in premium for accident and health contracts (written/collected) due to ACA Risk Adjustment 	(256,224)
5. Reported in expenses as ACA risk adjustment user fees	(250,224)
(incurred/paid)	2,392
b. Transitional ACA Reinsurance Program	
Assets	
1. Amounts recoverable for claims paid due to ACA Reinsurance	\$ -
 Amounts recoverable for claims unpaid due to ACA Reinsurance (Contra Liabili Amounts receivable relating to uninsured plans for 	ty) -
contributions for ACA Reinsurance	-
Liabilities	
 Liabilities for contributions payable due to ACA Reinsurance and an added accession 	404 004
 - not reported as ceded premium 5. Ceded reinsurance premiums payable due to ACA Reinsurance 	181,634
 6. Liability for amounts held under uninsured plans contributions 	
for ACA Reinsurance	-
Operations (Revenue & Expense)	
7. Ceded reinsurance premiums due to ACA Reinsurance	-
 Reinsurance recoveries (income statement) due to ACA reinsurance payments or expected payments 	<u>.</u>
9. ACA Reinsurance contributions - not reported as ceded premium	-
c. Temporary ACA Risk Corridors Program	
<u>Assets</u>	
1. Accrued retrospective premium due to ACA Risk Corridors	\$ -
Liabilities	
2. Reserve for rate credits or policy experience rating refunds	
due to ACA Risk Corridors	-
Operations (Revenue & Expense)	
 Effect of ACA Risk Corridors on net premium income (paid/received) Effect of ACA Risk Corridors on change in reserves for rate credits 	-

(3) The following table is a rollforward of prior year ACA risk-sharing provisions for asset and liability balances, along with reasons for adjustments to prior year balances.

					Differ	ences	Adjus	stments	Unsettled Bala Reporti	
	Accrued During on Business V December 31 of	Vritten Before	Current Yea Written Befor	Paid as of the r on Business e December 31 Prior Year	Prior Year Accrued Less Payments (Col 1-3)	Prior Year Accrued Less Payments (Col 2-4)	To Prior Year Balances	To Prior Year Balances	Cumulative Balance from Prior Years (Col 1-3+7)	Cumulative Balance from Prior Years (Col 2-4+8)
	1	2	3	4	5	6	7	8	9	10
	Receivable	(Payable)	Receivable	(Payable)	Receivable	(Payable)	Receivable	(Payable) Ref	Receivable	(Payable)
a. Permanent ACA Risk Adjustment										
Program 1. Premium adjustments receivable 2. Premium adjustments (payable) 3. Subtotal ACA Permanent Risk	\$ 831,995 -	\$ - (740,651)	\$ - -	\$ - -	\$ 831,995 -	\$ - (740,651)	\$ (111,023) -	\$ <u>- A</u> (14,345) <u>B</u>	\$ 720,972 -	\$- (754,996)
Adjustment Program	831,995	(740,651)	-	-	831,995	(740,651)	(111,023)	(14,345)	720,972	(754,996)
 b. Transitional ACA Reinsurance Program 1. Amounts recoverable for claims paid 	-	-	-	-	-	-	-	- <u>C</u>	-	-
 Amounts recoverable for claims unpaid (contra liability) Amounts receivable relating to 	-	-	-	-	-	-	-	- <u>D</u>	-	-
uninsured plans 4. Liabilities for contributions payable due to ACA Reinsurance - not	-	-	-	-	-	-	-	- <u>E</u>	-	-
reported as ceded premium 5. Ceded reinsurance premiums payable 6. Liability for amounts held under	-	(908,172) -	-	(726,538) -	-	(181,634) -	-	- <u>F</u> - <u>G</u>	-	(181,634) -
 uninsured plans Subtotal ACA Transitional Reinsurance 	-	-	-	-	-	-	-	- <u>H</u>	-	-
Program c. Temporary ACA Risk Corridors Program	-	(908,172)	-	(726,538)	-	(181,634)	-	-	-	(181,634)
1. Accrued retrospective premium	-	-	-	-	-	-	-	- <u>I</u>	-	-
 Reserve for rate credits or policy experience rating refunds Subtotal ACA Risk Corridors Program 	-	-	-	-	-	-	-	- <u>J</u>	-	-
d. Total for ACA Risk Sharing Provisions	- \$ 831,995	- \$ (1,648,823)	\$ -	- \$ (726,538)	\$ 831,995	\$ (922,285)	- \$ (111,023)	- \$ (14,345)	\$ 720,972	\$ (936,630)

Explanation of Adjustments

A The risk adjustment receivable as of March 31, 2017 was adjusted based on estimated state risk transfer factors by risk pool utilizing paid daims through December 31, 2016. The risk adjustment receivable as of December 31, 2016 utilized paid daims through December 31, 2016. The risk adjustment receivable as of December 31, 2016 utilized paid daims through October 31, 2016. The adjustment to the December receivable balance reflects the impact of the additional two months of paid daim information on the expected receivable as the legal entity, state and market level. Additionally, the published risk adjustment receivable was reduced by the estimated impact of the funds CMS is not expected to collect due to an insolvent carrier in accordance with the CMS published Frequently Asked Questions ("FAQ") on August 14, 2015. Within the FAQ OMS communicated that benefit year risk adjustment payables within a risk pool will be adjusted in a pro rata basis to the extent that CMS is unable to fully collect risk adjustment funds from all carriers.

E. The risk adjustment payable as of March 31, 2017 was adjusted based on estimated state risk transfer factors by risk pool utilizing paid claims through December 31, 2016. The risk adjustment payable as of December 31, 2016 utilized paid claims through October 31, 2016. The adjustment to the December payable balance reflects the impact of the additional two months of paid claims information on the expected payable at the legal entity, state and market level.

C. N/A

D. N/A

E. N/A

F. N/A

G N/A

H N/A

I. N/A

J. N/A

(4) The Company does not have any risk corridor receivables or payables to present in the table below.

	Accrued Du	ring the Prio	Received or	Paid as of the		rences	Adji	ustments		ed Balances Reporting Da	
	Year on Bus Before Dee	•	Current Year Written Befo			Prior Year Accrued Less Payments (Col 2–4)	To Prior Year Balances	To Prior Year Balances	Cumul Balance Prior Y (Col 1-	from Bala ears Pri	mulative ance from for Years ol 2–4+8)
	1	2	3	4	5	6	7	8	9		10
Risk Corridors Program Year:	Receivable	(Payable)	Receivable	(Payable)	Receivable	(Payable)	Receivable	(Payable)	Ref Receiv	able (P	Payable)
a. 2014											
 Accrued retrospective premium Reserve for rate credits or policy experience rating refunds 	\$ - -	\$ - -	\$- -	\$ - -	\$ - -	\$ - -	\$ - -	\$-	A \$ B	- \$ -	-
b. 2015											
 Accrued retrospective premium Reserve for rate credits or policy experience rating refunds 	-	-	-	-	-	-	-	-	C D	-	-
c. 2016											
 Accrued retrospective premium Reserve for rate credits or policy experience rating refunds 	-	-	-	-	-	-	-	-	E F	-	-
d. Total for Risk Corridors	\$ -	\$-	\$ -	\$ -	\$ -	\$ -	\$ -	\$-	\$	- \$	-

Explanation of Adjustments

- A. N/A B. N/A C. N/A D. N/A
- E. N/A
- F. N/A

(4) The Company does not have any risk corridor receivables to present in the table below.

	1	2	3	4	5	6
t	Estimated Amount to be Filed or Final Amount Filed with CMS	Non-Accrued Amounts for Impairment or Other Reasons	Amounts received from CMS	Asset Balance (Gross of Non- admissions) (1-2-3)	Non-admitted Amount	Net Admitted Asset (4-5)
a. 2014	\$-	\$-	\$-	\$-	\$-	\$-
b. 2015	-	-	-	-	-	-
c. 2016	-	-	-	-	-	-
d. Total (a+b+c)	\$-	\$-	\$-	\$-	\$-	\$-

25. CHANGE IN INCURRED CLAIMS AND CLAIMS ADJUSTMENT EXPENSES

Changes in estimates related to the prior year incurred claims are included in total hospital and medical expenses in the current year in the statutory basis statements of operations. The following tables disclose paid claims, incurred claims, and the balance in the claims unpaid, accrued medical incentive pool and bonus amounts, aggregate health claim reserves, and health care receivables (excluding provider loans and advances not yet expensed) at March 31, 2017 and December 31, 2016:

	March 31, 2017					
		Current Year Incurred Claims		Prior Years Incurred Claims		Total
Beginning of year claim reserve Paid claims—net of health care receivable* End of year claim reserve	\$	- 557,436,803 278,860,123	\$	(354,064,065) 257,609,742 59,383,708	\$	(354,064,065) 815,046,545 338,243,831
Incurred claims excluding the change in health care receivable		836,296,926		(37,070,615)		799,226,311
Beginning of year health care receivable* End of year health care receivable*		- (24,036,040)		64,884,586 (29,795,035)		64,884,586 (53,831,075)
Total incurred claims	\$	812,260,886	\$	(1,981,064)	\$	810,279,822

*Health care receivable excludes provider loans and advances not yet expensed of \$59,221 and \$87,816 for 2017 and 2016, respectively.

	December 31, 2016				
	Current Year Incurred Claims	Prior Years Incurred Claims	Total		
Beginning of year claim reserve Paid claims—net of health care receivable* End of year claim reserve	\$	\$ (303,199,364) 226,024,346 16,750,451	\$ (303,199,364) 2,863,700,335 354,064,065		
Incurred claims excluding the change in health care receivable	2,974,989,603	(60,424,567)	2,914,565,036		
Beginning of year health care receivable* End of year health care receivable*	- (51,634,642)	63,267,649 (13,249,944)	63,267,649 (64,884,586)		
Total incurred claims	\$ 2,923,354,961	<u>\$ (10,406,862)</u>	\$ 2,912,948,099		

*Health care receivable excludes provider loans and advances not yet expensed of \$87,816 and \$589,000 for 2016 and 2015, respectively.

The liability for claims unpaid, accrued medical incentive pool and bonus amounts, and aggregate health claim reserves, net of health care receivable (excluding provider loans and advances not yet expensed) as of December 31, 2016 was \$289,179,479. As of March 31, 2017, \$257,609,742 has been paid for incurred claims attributable to insured events of prior years. Reserves remaining for prior years, net of healthcare receivable (excluding provider loans and advances not yet expensed) are now \$29,588,673 as a result of re-estimation of unpaid claims. Therefore, there has been \$1,981,064 favorable prior year development since December 31, 2016 to March 31, 2017. The primary drivers consist of favorable development as a result of a change in the provision for adverse deviations in experience of \$13,162,142 and favorable development of \$1,900,336 in risk share activity, partially offset by unfavorable development of \$12,185,611 in retroactivity for inpatient, outpatient, physician, and pharmacy claims, \$371,619 in provider settlements, and \$326,876 in Part D activity. At December 31, 2016, the Company recorded \$10,406,862 of favorable development related to favorable development as a result of a change in the provision for adverse deviations in experience of \$12,280,537, \$6,757,142 in provider settlements, and \$3,417,548 in retroactivity for inpatient, outpatient, physician, and pharmacy claims, partially offset by unfavorable development of \$5,092,572 in capitation, \$3,850,191 in risk share activity, and \$1,958,193 in other claims related payments, net. Original estimates are increased or decreased, as additional information becomes known regarding individual claims, including the medical loss ratio rebate accruals. Included in this development is the impact related to retrospectively rated policies, which also has a corresponding impact on medical loss ratio rebates. As a result of the prior year effects, on a regular basis, the Company adjusts revenue and the corresponding liability and/or receivable related to retrospectively rated policies and the impact of the change is included as a component of change in reserve for rate credits in the statutory basis statements of operations.

The Company incurred claims adjustment expenses of \$46,816,420 and \$177,953,618 for the three months ended March 31, 2017 and the year ended December 31, 2016, respectively. These costs are included in the management service fees paid by the Company to UHS as a part of its management agreement. The following table discloses paid claims adjustment expense ("CAE"), incurred CAE, and the balance in the unpaid claim adjustment expenses reserve for the three months ended March 31, 2017 and the year ended December 31, 2016:

	N	larch 31, 2017	Dee	cember 31, 2016
Total claims adjustment expenses incurred Less current year unpaid claims adjustment expenses Add prior year unpaid claims adjustment expenses	\$	46,816,420 (4,875,542) 4,881,947	\$	177,953,618 (4,881,947) 4,141,511
Total claims adjustment expenses paid	<u>\$</u>	46,822,825	\$	177,213,182

26. INTERCOMPANY POOLING ARRANGEMENTS

A-G. No significant change.

27. STRUCTURED SETTLEMENTS

A-B. No significant change.

28. HEALTH CARE AND OTHER AMOUNTS RECEIVABLE

A. Pharmacy rebates receivable are recorded when reasonably estimated or billed by the affiliated pharmaceutical benefit manager in accordance with pharmaceutical rebate contract provisions. Information used to support rebates billed to the manufacturer is based on utilization information gathered by the pharmaceutical benefit manager and adjusted for significant changes in pharmaceutical contract provisions.

The Company evaluates admissibility of all pharmacy rebates receivable based on the administration of each underlying pharmaceutical benefit management agreement. The Company has non-admitted and

excluded all pharmacy rebates receivable that do not meet the admissibility criteria of SSAP No. 84, *Certain Health Care Receivables and Receivables under Government Insured Plans* from the statutory basis statements of admitted assets, liabilities, and capital and surplus.

Quarter	Estimated Pharmacy Rebates as Reported on Financial Statements	Pharmacy Rebates as Billed or Otherwise Confirmed	Actual Rebates Received within 90 Days of Billing	Actual Rebates Received within 91 to 180 Days of Billing	Actual Rebates Received More than 180 Days After Billing
3/31/2017	\$ 23,357,945	\$ -	\$ -	\$ -	\$ -
12/31/2016	23,034,509	22,900,645	12,936,679	_	_
9/30/2016	22,920,004	22,661,334	17,086,082	4,382,275	-
6/30/2016	22,719,099	22,269,995	17,797,082	3,711,820	371,356
3/31/2016	20,749,065	20,583,364	15,888,877	4,142,836	313,390
12/31/2015	31,541,036	31,584,238	27,280,096	3,977,261	103,792
9/30/2015	31,024,670	30,839,974	25,980,021	2,117,584	2,642,831
6/30/2015	28,470,991	28,510,312	23,346,598	3,846,386	1,249,267
3/31/2015	25,604,082	25,081,338	19,404,499	4,280,847	1,438,712
12/31/2014	23,452,508	23,839,498	18,533,141	4,195,358	976,448
9/30/2014	21,552,754	21,868,333	16,485,039	4,499,416	891,755
6/30/2014	19,502,895	19,750,438	15,009,763	3,381,198	1,342,330

Of the amount reported as health care receivable, \$32,575,039 and \$31,887,352 relates to pharmacy rebates receivable as of March 31, 2017 and December 31, 2016, respectively. This increase is primarily due to increased Medicare membership along with the change in generic/name brand mix. The Company also reported \$606,282 and \$598,299 of claim overpayments due from providers at March 31, 2017 and December 31, 2016, respectively, that were determined admissible.

B. No significant change.

29. PARTICIPATING POLICIES

No significant change.

30. PREMIUM DEFICIENCY RESERVES

The following table summarizes the Company's premium deficiency reserves as of March 31, 2017 and December 31, 2016:

	March 31, 2017
1. Liability carried for premium deficiency reserves	\$ 20,764,000
2. Date of the most recent evaluation of this liability	3/31/2017
3. Was anticipated investment income utilized in this calculation?	Yes X No
 Liability carried for premium deficiency reserves Date of the most recent evaluation of this liability 	December 31, 2016 \$ 38,902,000 12/31/2016
3. Was anticipated investment income utilized in this calculation?	Yes X No

Premium deficiency reserves are included in aggregate health policy reserves in the statutory basis statements of admitted assets, liabilities and capital and surplus.

31. ANTICIPATED SALVAGE AND SUBROGATION

No significant change.

GENERAL INTERROGATORIES

PART 1 - COMMON INTERROGATORIES

GENERAL

	Name of Entity	NAIC Company Code	State of Domicile	
4.2	If yes, provide the name of the entity, NAIC Company Code, and state of domicile (us ceased to exist as a result of the merger or consolidation.	se two letter state abbrev	iation) for any entity that I	has
4.1	Has the reporting entity been a party to a merger or consolidation during the period			
	March 31, 2017 UMR, Inc., a Delaware corporation, acquired 100% of the equity inte • POMCO, Inc., a New York Corporation, which is the sole shareholder of: • POMCO West, Inc., a Delaware corporation • POMCO Network, Inc., a New York corporation • Pomcoplus, LLC, a New York limited liability company • POMCO of Florida Ltd., Inc., a Florida corporation	erests in:		
	March 31, 2017 Frontier MEDEX Limited, changed its name to UnitedHealthcare G	obal Medical (UK) Limite	ed.	
	March 24, 2017 SCAI Holdings, LLC, is the sole member of Surgical Care Affiliates, Affiliates, LLC is the sole member/shareholder of several affiliates.	LLC, a Delaware limited	liability company. Surgic	al Care
	March 24, 2017 OptumHealth Holdings, LLC contributed all of the issued and outsta Collaborative Care Holdings, LLC, a Delaware limited liability company. As a resu member of SCAI Holdings, LLC.			
	March 24, 2017 Optum, Inc. contributed all of the issued and outstanding membersh Holdings, LLC, a Delaware limited liability company.	ip interests in SCAI Hold	lings, LLC to OptumHealt	th
	March 24, 2017 United HealthCare Services, Inc. contributed all of the issued and o to Optum, Inc., a Delaware corporation.	utstanding membership i	nterests in SCAI Holdings	s, LLC
	March 24, 2017 UnitedHealth Group Incorporated, a Delaware corporation, contribu- interests in SCAI Holdings, LLC to United HealthCare Services, Inc., a Minnesota c		outstanding membership	
	March 1, 2017 United HealthCare Services, Inc., a Minnesota corporation, acquired Maintenance Organization, Incorporated, a Colorado corporation.	a 100% ownership intere	est in Rocky Mountain Hea	alth
	February 14, 2017 Optum, Inc. contributed 100% of its equity interests in Alere Well corporation.	being, Inc. to Optum Ser	vices, Inc., a Delaware	
	February 14, 2017 OptumHealth Holdings, LLC distributed 100% of its equity interes corporation.	sts in Alere Wellbeing, In	c. to Optum, Inc., a Delaw	vare
	February 14, 2017 OptumHealth Care Solutions, LLC distributed 100% of its equity Holdings, LLC, a Delaware limited liability company.	nterests in Alere Wellbei	ng, Inc. to OptumHealth	
	February 14, 2017 Alere Health, LLC, a Delaware limited liability company, distribute Delaware corporation, to OptumHealth Care Solutions, LLC, a Delaware limited liab		rests in Alere Wellbeing,	Inc., a
	February 14, 2017 RH Merger Sub, Inc., a Delaware corporation, merged with and in Health, Inc. being the surviving entity in the merger. As a result of the merger, Rally Optum Digital Health Holdings, LLC, a Delaware limited liability company.			
3.3	If the response to 3.2 is yes, provide a brief description of those changes. February 1, 2017 UnitedHealth Group Ventures, LLC, a Delaware limited liability cor Holdings, Inc., a Delaware corporation to AmeriChoice Corporation, a Delaware cor		00% ownership of TeamM	ID
3.2	Have there been any substantial changes in the organizational chart since the prior of	uarter end?		Yes [X] No []
3.1	Is the reporting entity a member of an Insurance Holding Company System consistin is an insurer? If yes, complete Schedule Y, Parts 1 and 1A.			
2.2	If yes, date of change:			
2.1	Has any change been made during the year of this statement in the charter, by-laws, reporting entity?			
1.2	If yes, has the report been filed with the domiciliary state?			Yes [] No []
1.1	Did the reporting entity experience any material transactions requiring the filing of Dis Domicile, as required by the Model Act?			

STATEMENT AS OF MARCH 31, 2017 OF THE UnitedHealthcare Plan of the River Valley, Inc. 5. If yes, attach an explanation. State as of what date the latest financial examination of the reporting entity was made or is being made... 6.1 12/31/2016 State the as of date that the latest financial examination report became available from either the state of domicile or the reporting entity. This date should be the date of the examined balance sheet and not the date the report was completed or released. 6.2 12/31/2011 State as of what date the latest financial examination report became available to other states or the public from either the state of domicile or 6.3 the reporting entity. This is the release date or completion date of the examination report and not the date of the examination (balance sheet date). 09/23/2013 6.4 By what department or departments?

0.1	Illinois Department of Insurance						
6.5	Have all financial statement adjustments within the latest financial examination report been accounted for in a subsequent financial statement filed with Departments?	Yes [] No	[]	N/A [X]
6.6	Have all of the recommendations within the latest financial examination report been complied with?	Yes [] No	[]	N/A [X]
7.1	Has this reporting entity had any Certificates of Authority, licenses or registrations (including corporate registration, if applicable) suspende revoked by any governmental entity during the reporting period?		Yes []	No	[X]	
7.2	If yes, give full information:						
8.1	Is the company a subsidiary of a bank holding company regulated by the Federal Reserve Board?		Yes []	No	[X]	
8.2	If response to 8.1 is yes, please identify the name of the bank holding company.						
8.3	Is the company affiliated with one or more banks, thrifts or securities firms?		Yes [X]	No	[]	

8.4 If response to 8.3 is yes, please provide below the names and location (city and state of the main office) of any affiliates regulated by a federal regulatory services agency [i.e. the Federal Reserve Board (FRB), the Office of the Comptroller of the Currency (OCC), the Federal Deposit Insurance Corporation (FDIC) and the Securities Exchange Commission (SEC)] and identify the affiliate's primary federal regulator.

1	2	3	4	5	6
Affiliate Name	Location (City, State)	FRB	000	FDIC	SEC
Optum Bank, Inc.	Salt Lake City, UT	NO	NO	YES	NO

GENERAL INTERROGATORIES

9.1 9.11	 Are the senior officers (principal executive officer, principal financial officer, principal accounting officer or controller, or persons performing similar functions) of the reporting entity subject to a code of ethics, which includes the following standards?	Yes [X] No []
9.2 9.21	Has the code of ethics for senior managers been amended? If the response to 9.2 is Yes, provide information related to amendment(s).	Yes [] No [X]
9.3 9.31	Have any provisions of the code of ethics been waived for any of the specified officers? If the response to 9.3 is Yes, provide the nature of any waiver(s).	Yes [] No [X]
	FINANCIAL	
10.1 10.2	Does the reporting entity report any amounts due from parent, subsidiaries or affiliates on Page 2 of this statement?	Yes [] No [X] 0
	INVESTMENT	
	Were any of the stocks, bonds, or other assets of the reporting entity loaned, placed under option agreement, or otherwise made available for use by another person? (Exclude securities under securities lending agreements.)	Yes [] No [X]

12.	Amount of real estate and mortgages held in other invested assets in Schedule BA:	 \$		0
13.	Amount of real estate and mortgages held in short-term investments:	 \$		0
14.1	Does the reporting entity have any investments in parent, subsidiaries and affiliates?	 	Yes [] No [X]
14.2	If yes, please complete the following:		-	
		1		2
		Prior Year-End	Cu	urrent Quarter
		Book/Adjusted	B	ook/Adjusted
		 Carrying Value	C	arrying Value
14.21	Bonds	\$ 0	\$	0
14.22	Preferred Stock	\$ 0	\$	0
14.23	Common Stock	\$ 0	\$	0
14.24	Short-Term Investments	\$ 0	\$	0
14.25	Mortgage Loans on Real Estate	\$ 0	\$	0
14.26	All Other	\$ 0	\$	0
14.27	Total Investment in Parent, Subsidiaries and Affiliates (Subtotal Lines 14.21 to 14.26)	\$ 0	\$	0
14.28	Total Investment in Parent included in Lines 14.21 to 14.26 above	\$ 0	\$	0
15.1	Has the reporting entity entered into any hedging transactions reported on Schedule DB?		Vee [
			Yes [] No [X]
15.2	If yes, has a comprehensive description of the hedging program been made available to the domiciliary state? If no, attach a description with this statement.	 	Yes [] NO []

GENERAL INTERROGATORIES

For the reporting entity's security lending program, state the amount of the following as of the current statement date: 16.

16.1 Total fair value of reinvested collateral assets reported on Schedule DL, Parts 1 and 2. \$ 0 16.2 Total book adjusted/carrying value of reinvested collateral assets reported on Schedule DL, Parts 1 and 2 \$ 0 16.3 Total payable for securities lending reported on the liability page. 0 \$

Yes [X] No []

Excluding items in Schedule E - Part 3 - Special Deposits, real estate, mortgage loans and investments held physically in the reporting entity's 17 offices, vaults or safety deposit boxes, were all stocks, bonds and other securities, owned throughout the current year held pursuant to a custodial agreement with a qualified bank or trust company in accordance with Section 1, III - General Examination Considerations, F. Outsourcing of Critical Functions, Custodial or Safekeeping Agreements of the NAIC Financial Condition Examiners Handbook?

17 1 For all agreements that comply with the requirements of the NAIC Financial Condition Examiners Handbook, complete the following:

1	2
Name of Custodian(s)	Custodian Address
	Global Liquidity Services, 1 Wall St, 14th Floor, New York City, NY 10286
Northern Trust	50 S. LaSalle, Chicago, IL 60675

For all agreements that do not comply with the requirements of the NAIC Financial Condition Examiners Handbook, provide the name, 17.2 location and a complete explanation:

· · ·		
1	2	3
Name(s)	Location(s)	Complete Explanation(s)

17.3 Have there been any changes, including name changes, in the custodian(s) identified in 17.1 during the current quarter? Yes [] No [X] If yes, give full information relating thereto: 17.4

1	2	3	4
Old Custodian	New Custodian	Date of Change	Reason

17.5 Investment management - Identify all investment advisors, investment managers, broker/dealers, including individuals that have the authority to make investment decisions on behalf of the reporting entity. For assets that are managed internally by employees of the reporting entity, note as such. ["...that have access to the investment accounts"; "...handle securities"]

1	2
Name of Firm or Individual	Affiliation
Internally Managed	I
JP Morgan Investment Management Inc.	U
Standish Mellon Asset Management Company	U
o i i j	

17.5097 For those firms/individuals listed in the table for Question 17.5, do any firms/individuals unaffiliated with the reporting entity (i.e. Yes [X] No [] designated with a "U") manage more than 10% of the reporting entity's assets?

17.5098 For firms/individuals unaffiliated with the reporting entity (i.e. designated with a "U") listed in the table for Question 17.5, does the total assets under management aggregate to more than 50% of the reporting entity's assets? Yes [] No [X]

For those firms or individuals listed in the table for 17.5 with an affiliation code of "A" (affiliated) or "U" (unaffiliated), provide the information for the 17.6 table below.

1	2	3	4	5
				Investment
				Management
Central Registration				Agreement
Depository Number	Name of Firm or Individual	Legal Entity Identifier (LEI)	Registered With	(IMA) Filed
107038	JP Morgan Investment Management Inc.	NA	SEC	NO
	Standish Mellon Asset Management Company	NA	SEC	NO

18.1 Have all the filing requirements of the Purposes and Procedures Manual of the NAIC Investment Analysis Office been followed?..... Yes [X] No []

18.2 If no, list exceptions:

ī

GENERAL INTERROGATORIES

PART 2 - HEALTH

1. Operating Percentages:

	1.1 A&H loss percent			85.5 %
	1.2 A&H cost containment percent			.3.2 %
	1.3 A&H expense percent excluding cost containment expenses			10.6 %
2.1	Do you act as a custodian for health savings accounts?	Yes [] No [X]	
2.2	If yes, please provide the amount of custodial funds held as of the reporting date			0
2.3	Do you act as an administrator for health savings accounts?	Yes [] No [X]	
2.4	If yes, please provide the balance of the funds administered as of the reporting date			0

SCHEDULE S - CEDED REINSURANCE

Showing All New Reinsurance Treaties - Current Year to Date

	· · · · · · · · · · · · · · · · · · ·		Showing Air New Keinsurah				.	· · · · · · · · · · · · · · · · · · ·
1	2	3	Showing All New Reinsurance 4	5	6	7	8	9
NAIC					Type of		Certified Reinsurer	Effective Date of Certified
Company	ID	Effective		Domiciliary	Reinsurance		Rating	Reinsurer
Company Code	Number	Date	Name of Reinsurer	Jurisdiction	Ceded	Type of Reinsurer	Rating (1 through 6)	Rating
		2410		cunculotion	00000	· jpo or rearround.	(i anough o/	
· · · · · · · · · · · · · · · · · · ·	1							
· · · · · · · · · · · · · · · · · · ·	1							
· · · · · · · · · · · · · · · · · · ·	ſ+							
••••••	[+							
	·							
	r							
	·							
								L
	L						<u>[</u>]	
	L						L	
	1						1	
	1						(T	
	1						[]	
	1							
· · · · · · · · · · · · · · · · · · ·	1							
••••••	1							
••••••	+							
	/+							
	[+						t	
	rł							
· · · · · · · · · · · · · · · · · · ·								
· · · · · · · · · · · · · · · · · · ·								r
· · · · · · · · · · · · · · · · · · ·								r
· · · · · · · · · · · · · · · · · · ·								
	<u>ا</u> ا						L	
	<u>ا</u> ا							
								L
	I							L
							L I	
	I							
	L							
	1						[
	1						[]	
	1						[]	
	,+						[
	·+						rt	
	í+						tt	
	/ 						t	
	·+						rh	
	(
· · · · · · · · · · · · · · · · · · ·	r+		p					
	·		p				<u>├</u>	
	·						<u>۱</u> ۱	
	·						jl	·
	<u>ا</u> ا						j	
	<u>ا</u> ا							
			I					
	1						1	
							۰ــــــــــــــــــــــــــــــــــــ	

SCHEDULE T - PREMIUMS AND OTHER CONSIDERATIONS

Current Year to Date - Allocated by States and Territories

		1	Current Year to Date - Allocated by States and Territories Direct Business Only							
		1	2 3 4 5 6 7 8 9							
				Ŭ		Federal	Ĭ		Ŭ	Ĭ
1						Employees	Life and			
						Health	Annuity			
			Accident and			Benefits	Premiums &	Property/	Total	
		Active	Health	Medicare	Medicaid	Program	Other	Casualty	Columns 2	Deposit-Type
	States, etc.	Status	Premiums	Title XVIII	Title XIX	Premiums	Considerations	Premiums	Through 7	Contracts
1.	Alabama AL	N	0	0	0	0	0	0	0	0
	, .=						0		0	0
2.	Alaska AK	N	0	0	0	0	0	0	0	0
3.	Arizona AZ	N	0	0	0	0	0	0	0	0
4.	Arkansas AR	N	0	0	0	0	0	0	0	0
5.	California CA	N	0	0	0	0	0	0	0	0
		N						U		0
6.	Colorado CO	N	0	0	0	0	0	0	0	0
7.	Connecticut CT	N	0	0	0	0	0	0	0	0
8.	Delaware DE	N	0	0	0	0	0	0	0	0
	District of Columbia _ DC	N	0	0	0	0	0	0	0	0
		N						0	0	0
10.	Florida FL	NN	0	0	0	0	0	0	0	0
11.	Georgia GA	N	0	0	0	0	0	0	0	0
12.	Hawaii HI	N	0	0	0	0	0	0	0	0
13.	Idaho	N	0	0	0	0	0	0	0	0
	15	N					0			0
14.	Illinois IL	L	3,094,663	(19,683)	0	0	0	0	3,074,980	0
15.	Indiana IN	N.	0	0	0	0	0	0	0	0
16.	Iowa IA	L		(44,354)	231,838,075	4,157,449	0	0		0
	Kansas KS	∟ N	0		201,000,079		0	0	,002,020	0
		N				U		U		
	Kentucky KY	N	0	0	0	0	0	0	0	l0
19.	Louisiana LA	N	0	0	0	0	0	0	0	0
20.	Maine ME	N	0	0	0	0	0	n		0
		N	0	0	0	^ ^		۰ م	0	0
						N	U	0	0	0
22.	Massachusetts MA	NN	0	0	0	0	0	0	0	0
23.	Michigan MI	N.	0	0	0	0	0	0	0	0
	Minnesota MN	N	0	0	0	n	0	0	n	0
		N	0		0	0	0		^	0
	Mississippi MS			0		0	<u>U</u>	0	0	0
26.	Missouri MO	NN	0	0	0	0	0	0	0	0
27.	Montana MT	N	0	0	0	0	0	0	0	0
28.	Nebraska NE	N	0	0	0	0	0	0	0	0
		N	0	0	0	0	0	0	0	
	Nevada NV	N						U	U	0
30.	New Hampshire NH	N	0	0	0	0	0	0	0	0
31.	New Jersey NJ	N.	0	0	0	0	0	0	0	0
	New Mexico NM	N	0	0	0	0	0	n	n	0
		N.	0	0	0		0	· · · · · ·	0	
	New York NY	N				0	0	0	0	0
	North Carolina NC	N	0	0	0	0	0	0	0	0
35.	North Dakota ND	N	0	0	0	0	0	0	0	0
36.	Ohio OH	N	0	0	0	0	0	<u>ہ</u>	n	<u>م</u>
	•	N.							0	
	Oklahoma OK	NN	0	0	0	0	0	0	0	0
38.	Oregon OR	N	0	0	0	0	0	0	0	0
39.	Pennsylvania PA	N	0	0	0	0	0	0	0	0
	Rhode Island RI	N	0	0	0	0	0	0	0	0
									0	0
	South Carolina SC	N	0	0	0	0	0	0	0	0
42.	South Dakota SD	N	0	0	0	0	0	0	0	0
43.	Tennessee TN	1	611,401	199,610,164	471,041,359	0	0	0	671,262,924	0
		N	,							
	Texas TX		0	0		0	0	0	0	0
45.	Utah UT	N	0	0	0	0	0	0	0	0
46.	Vermont VT	N	0	0	0	0	0	0	0	0
	Virginia VA	1		(26,846)	0	0	0	0		0
		KI		, ,	0					0
	Washington WA	N	0	0		0	0	0	0	l0
49.	West Virginia WV	N	0	0	0	0	0	0	0	0
50.	Wisconsin WI	N	0	0	0	0	0	0	0	0
	Wyoming WY	N	0	0	0	0	0	0		n
	American Samoa AS	N	0	0	0	0	0	0	0	0
53.	Guam GU	N	0	0	0	0	0	0	0	0
54.	Puerto Rico PR	N	0	0	0	0	0	0	n	n –
	U.S. Virgin Islands VI	N	0				0	0		0
	-	N	U	U	U		<u>لا</u>	U	<u>ل</u>	l0
56.	Northern Mariana			-		-	_	-	-	-
1	Islands MP	N	0	0	0	0	0	0	0	0
57.	Canada CAN	N	0	0	0	0	0	0	0	0
	Aggregate Other	1								1
	Aliens OT		0	0	0	0	0	0	0	0
59.	Subtotal	XXX	43,929,175	199,519,281	702,879,434	4,157,449	0	0		0
		1								10
60.	Reporting Entity									1
1	Contributions for Employee			0	0	0	0	0	^	^
	Benefit Plans	XXX	0						0	0
61.	Totals (Direct Business)	(a) 4	43,929,175	199,519,281	702,879,434	4,157,449	0	0	950,485,339	0
	DETAILS OF WRITE-INS				-					1
58001.		XXX								1
									+	1
58002.		XXX							+	+
58003.		XXX								
58998.	Summary of remaining									
	write-ins for Line 58 from									
1	overflow page		0	0	0	0	0	0	0	0
58999	Totals (Lines 58001 through									
	58003 plus 58998)(Line 58	1								1
	above)	XXX	0	0	0	0	0	0	0	0
	,			· (P) Pagistarod	-			•		

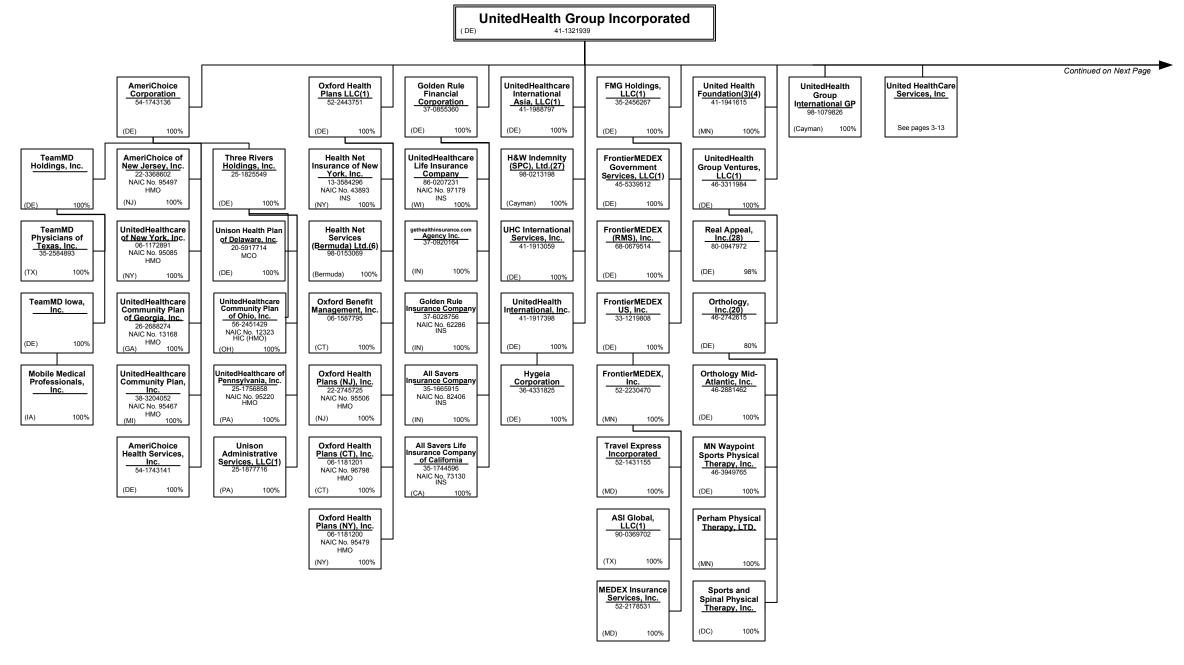
(L) Licensed or Chartered - Licensed Insurance Carrier or Domiciled RRG; (R) Registered - Non-domiciled RRGs; (Q) Qualified - Qualified or Accredited Reinsurer; (E) Eligible - Reporting Entities eligible or approved to write Surplus Lines in the state; (N) None of the above - Not allowed to write business in the state.

(a) Insert the number of L responses except for Canada and Other Alien.

All premiums are allocated based upon geographic market.

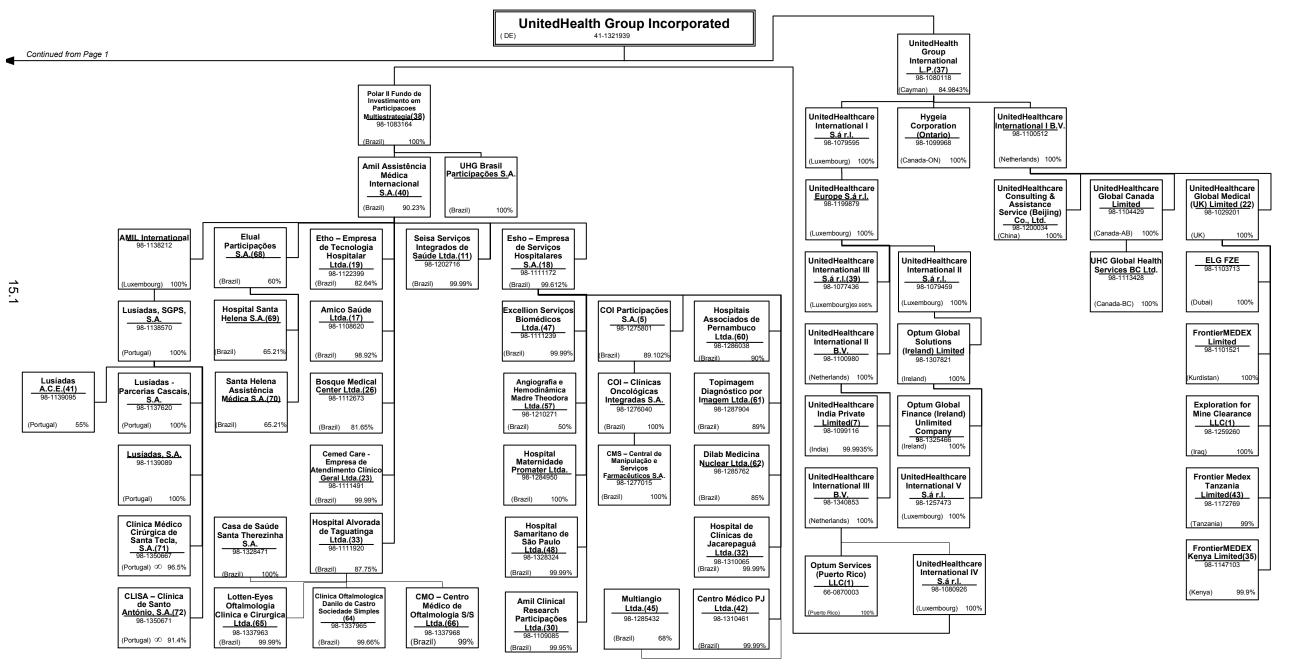
SCHEDULE Y - INFORMATION CONCERNING ACTIVITIES OF INSURER MEMBERS OF A HOLDING COMPANY GROUP

PART 1 - ORGANIZATIONAL CHART




SCHEDULE Y – INFORMATION CONCERNING ACTIVITIES OF INSURER MEMBERS OF A HOLDING COMPANY GROUP

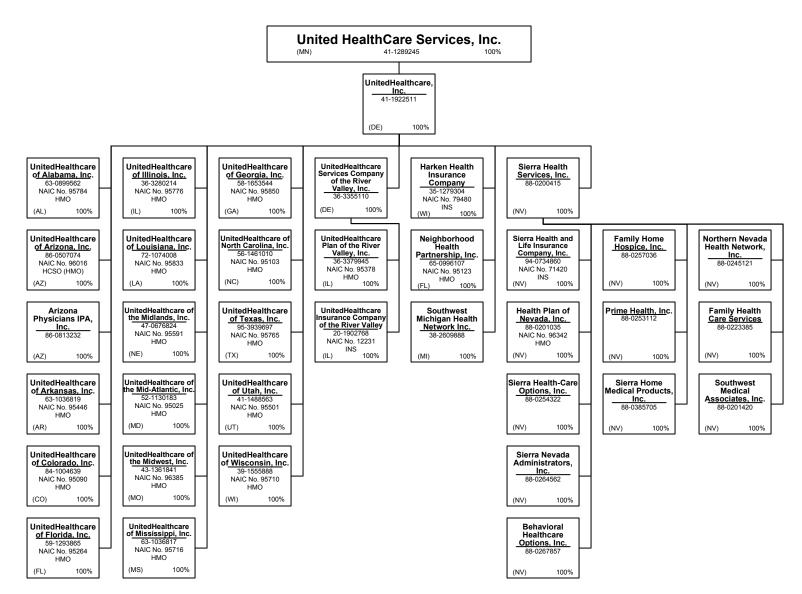
PART 1 - ORGANIZATIONAL CHART



SCHEDULE Y – INFORMATION CONCERNING ACTIVITIES OF INSURER MEMBERS OF A HOLDING COMPANY GROUP PART 1 - ORGANIZATIONAL CHART

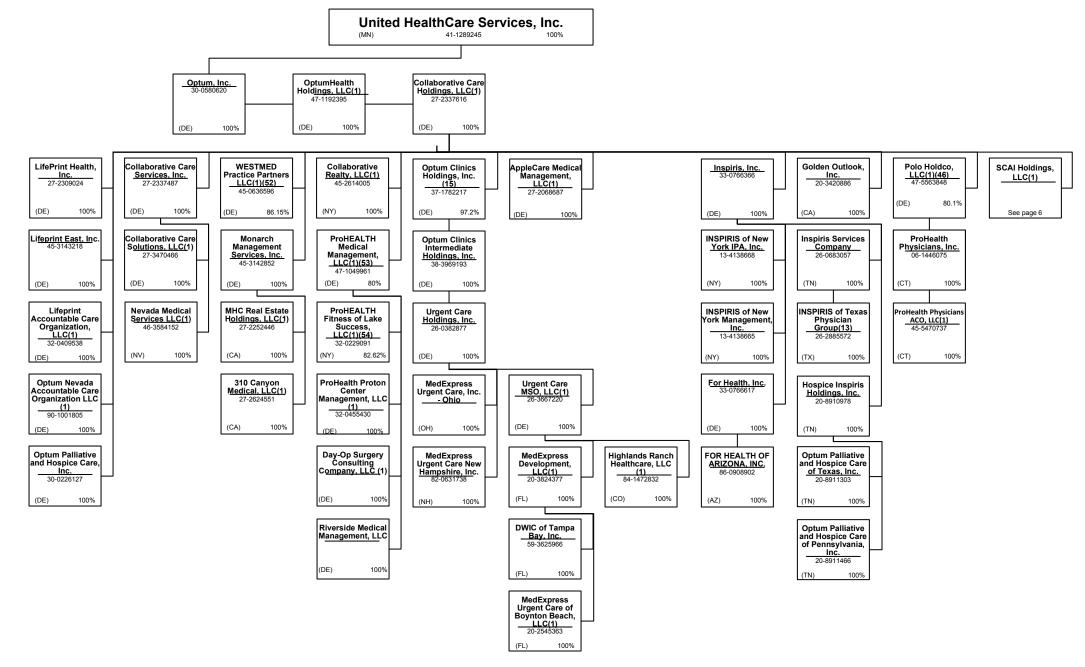


SCHEDULE Y – INFORMATION CONCERNING ACTIVITIES OF INSURER MEMBERS OF A HOLDING COMPANY GROUP PART 1 - ORGANIZATIONAL CHART

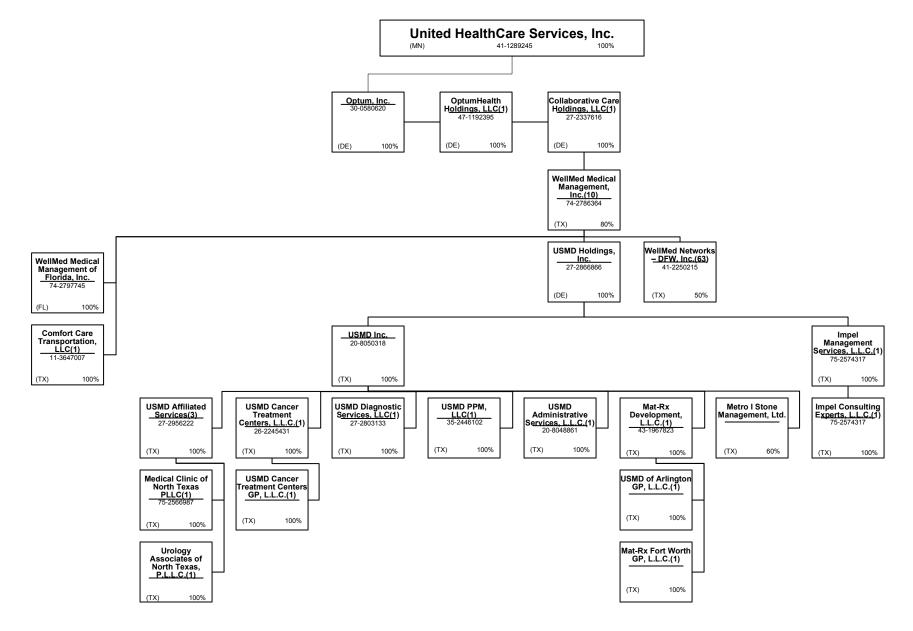


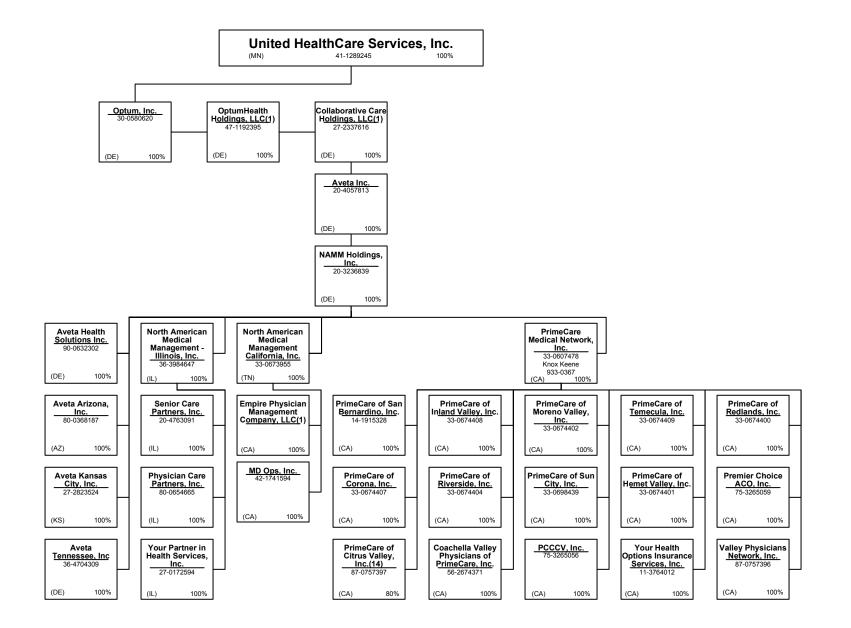
SCHEDULE Y – INFORMATION CONCERNING ACTIVITIES OF INSURER MEMBERS OF A HOLDING COMPANY GROUP

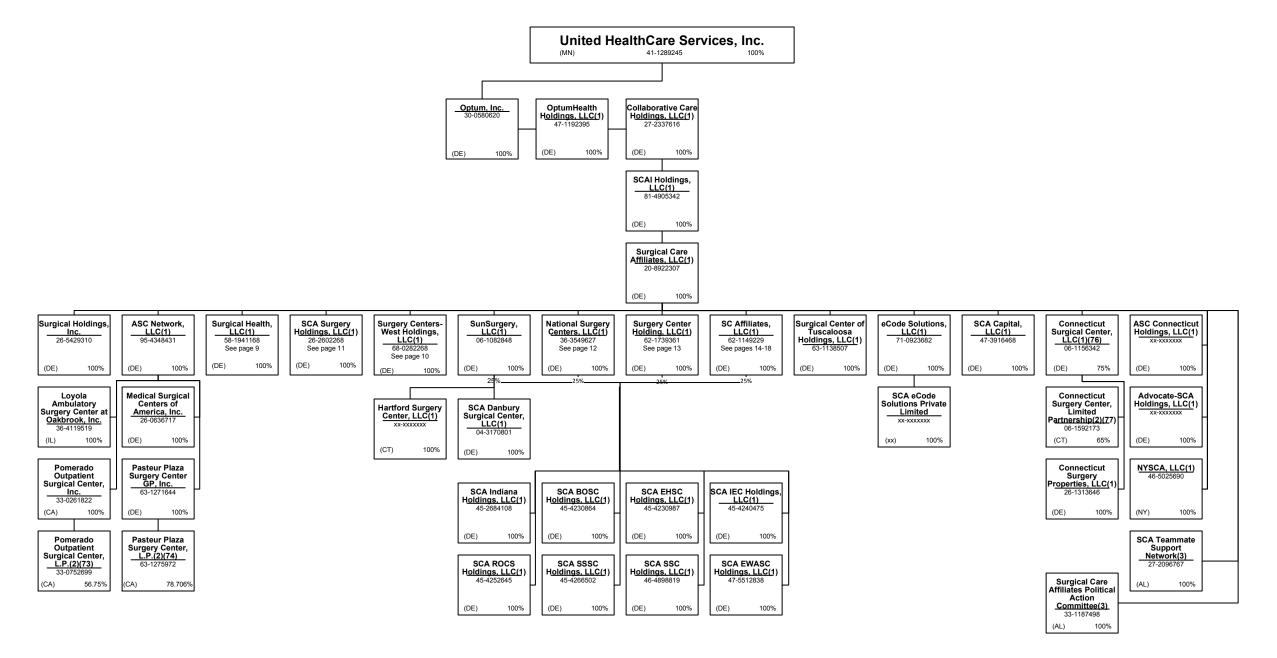




SCHEDULE Y – INFORMATION CONCERNING ACTIVITIES OF INSURER MEMBERS OF A HOLDING COMPANY GROUP PART 1 - ORGANIZATIONAL CHART

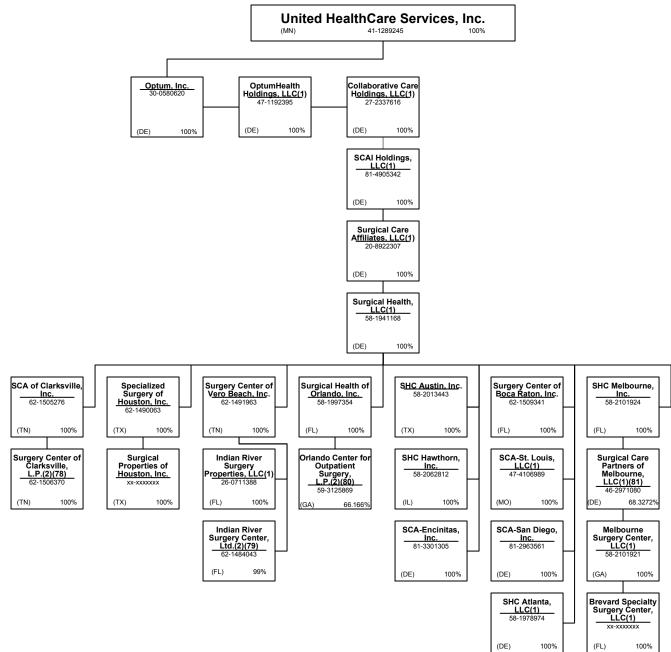


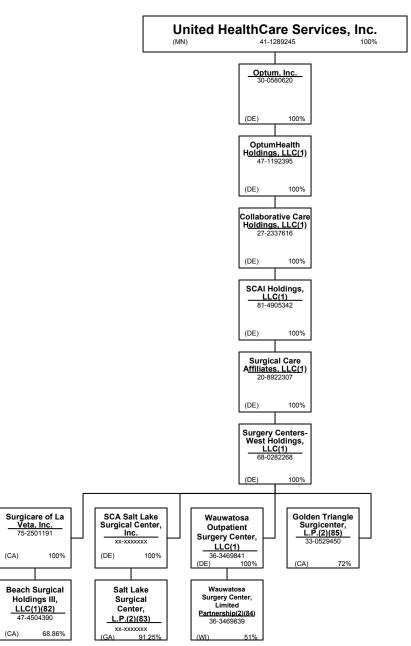




SCHEDULE Y – INFORMATION CONCERNING ACTIVITIES OF INSURER MEMBERS OF A HOLDING COMPANY GROUP

PART 1 - ORGANIZATIONAL CHART



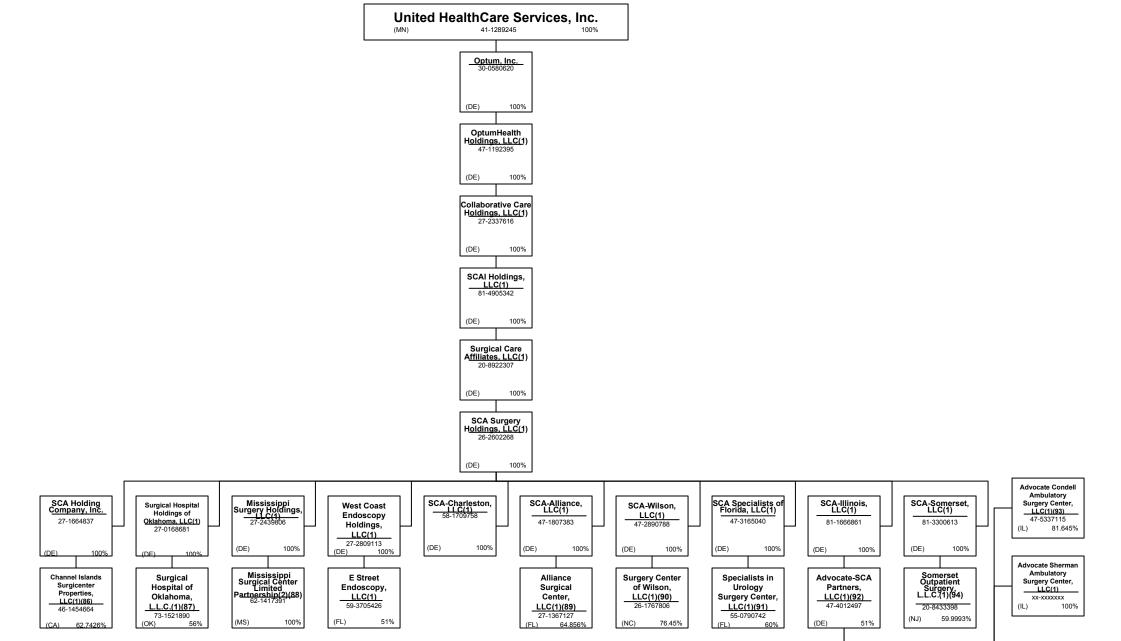


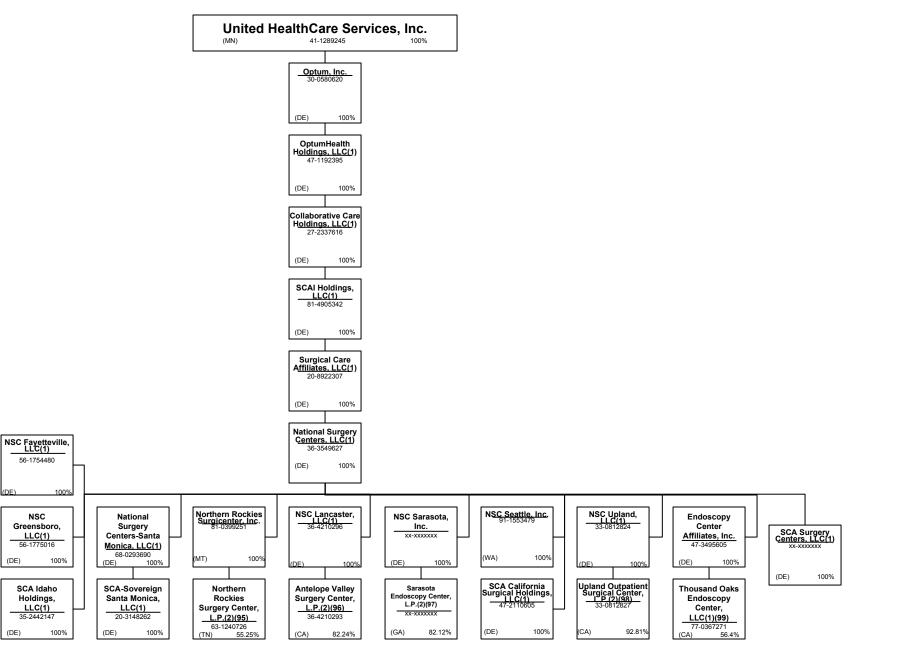
(CA)

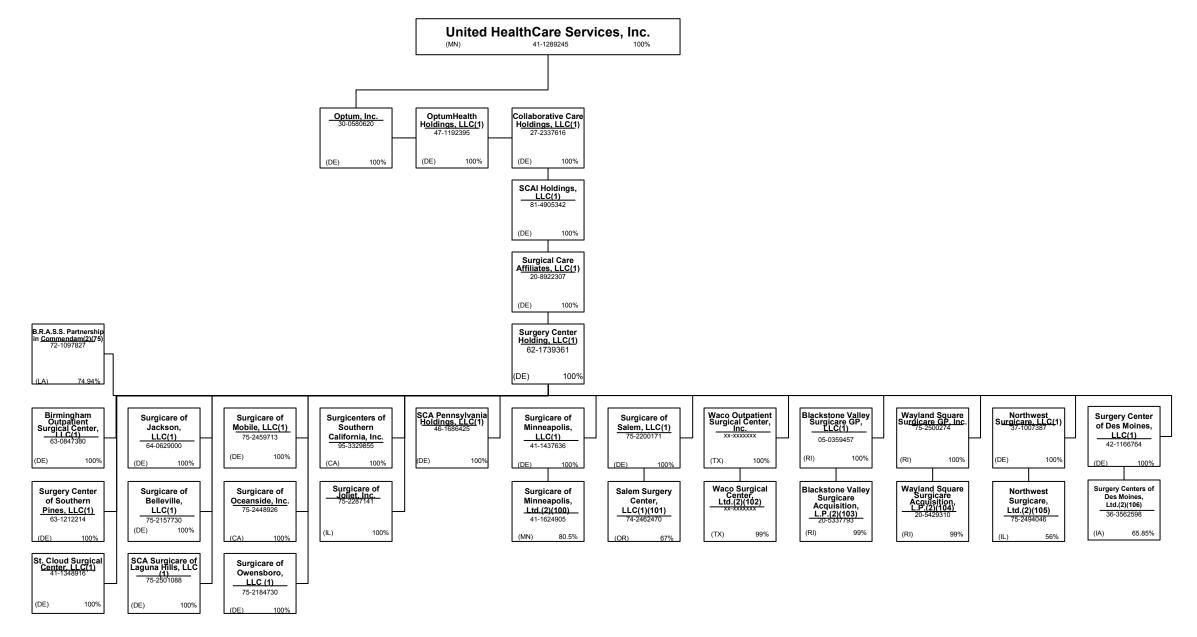
(CA)

SCHEDULE Y – INFORMATION CONCERNING ACTIVITIES OF INSURER MEMBERS OF A HOLDING COMPANY GROUP

PART 1 - ORGANIZATIONAL CHART

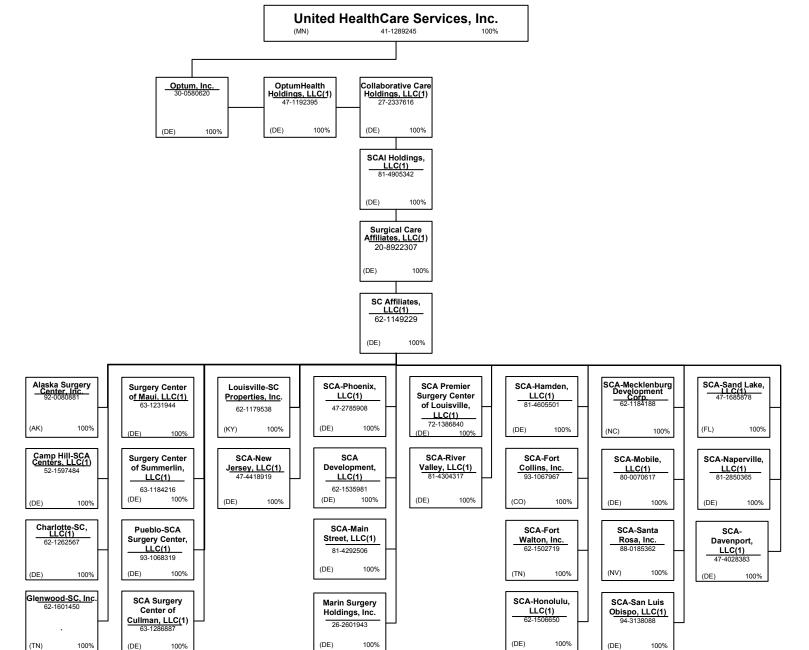


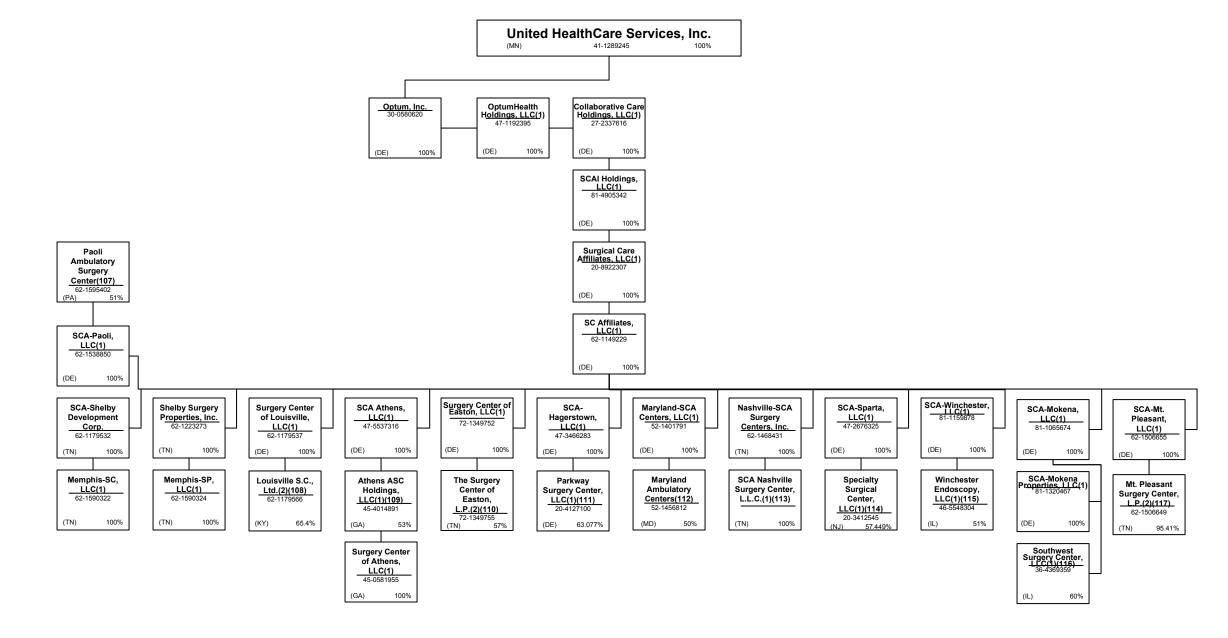


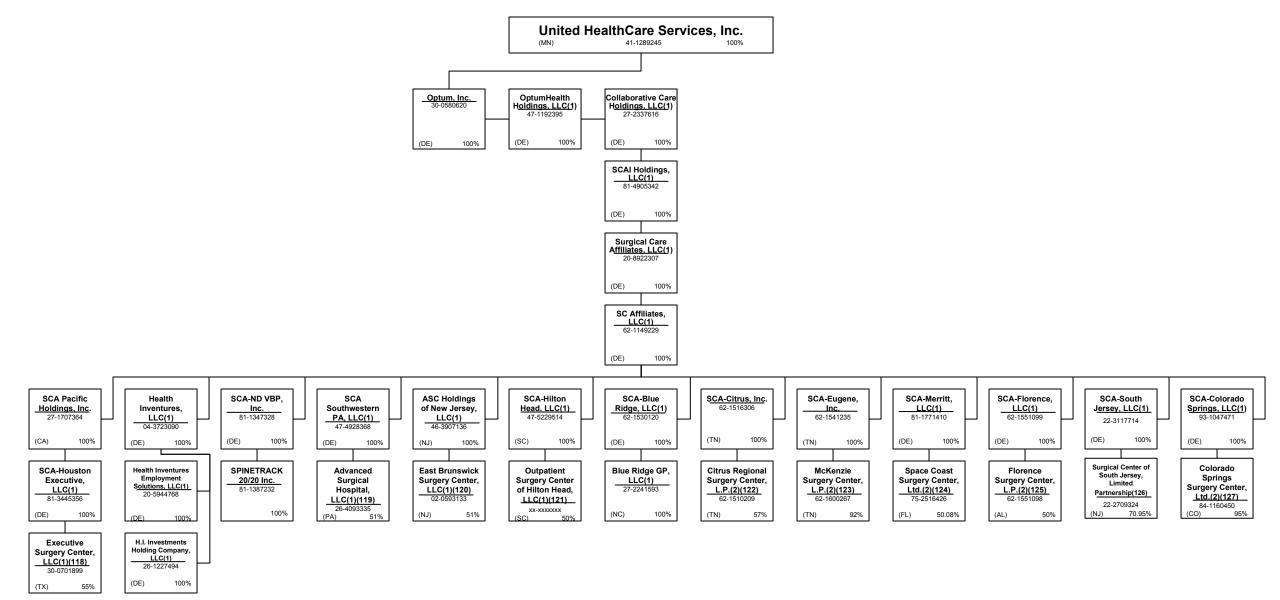


SCHEDULE Y – INFORMATION CONCERNING ACTIVITIES OF INSURER MEMBERS OF A HOLDING COMPANY GROUP

PART 1 - ORGANIZATIONAL CHART

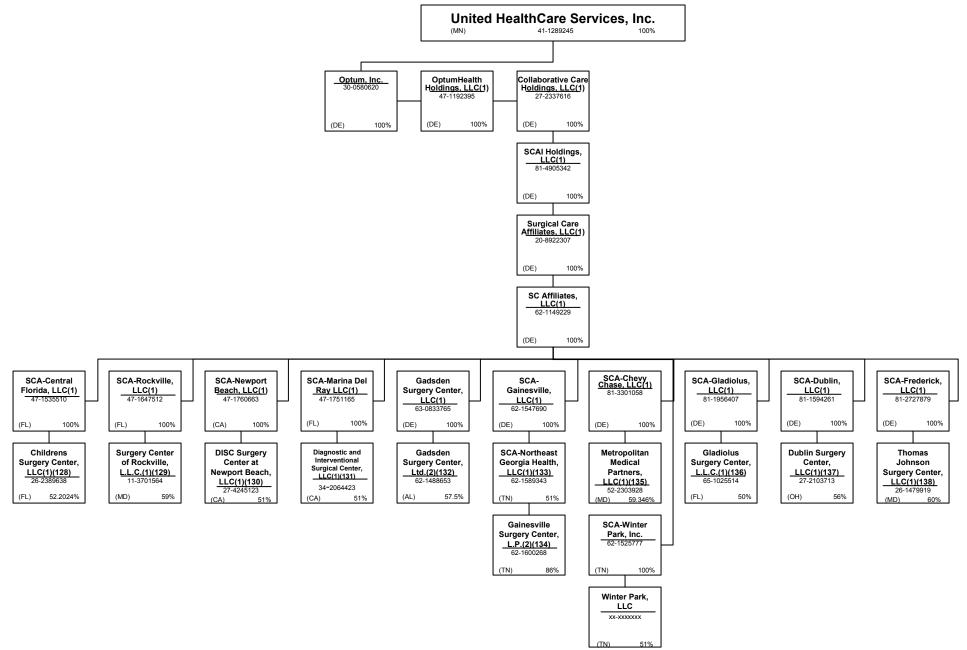


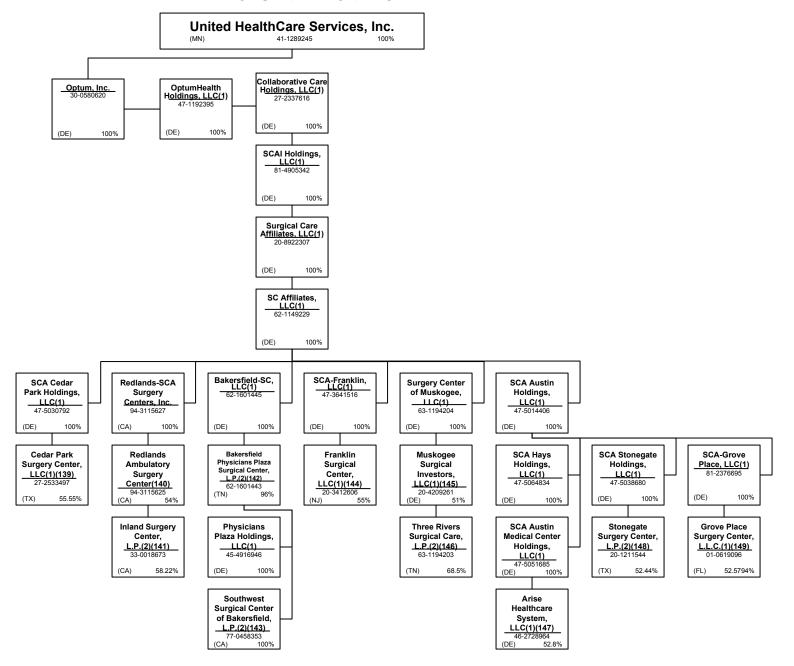




SCHEDULE Y – INFORMATION CONCERNING ACTIVITIES OF INSURER MEMBERS OF A HOLDING COMPANY GROUP

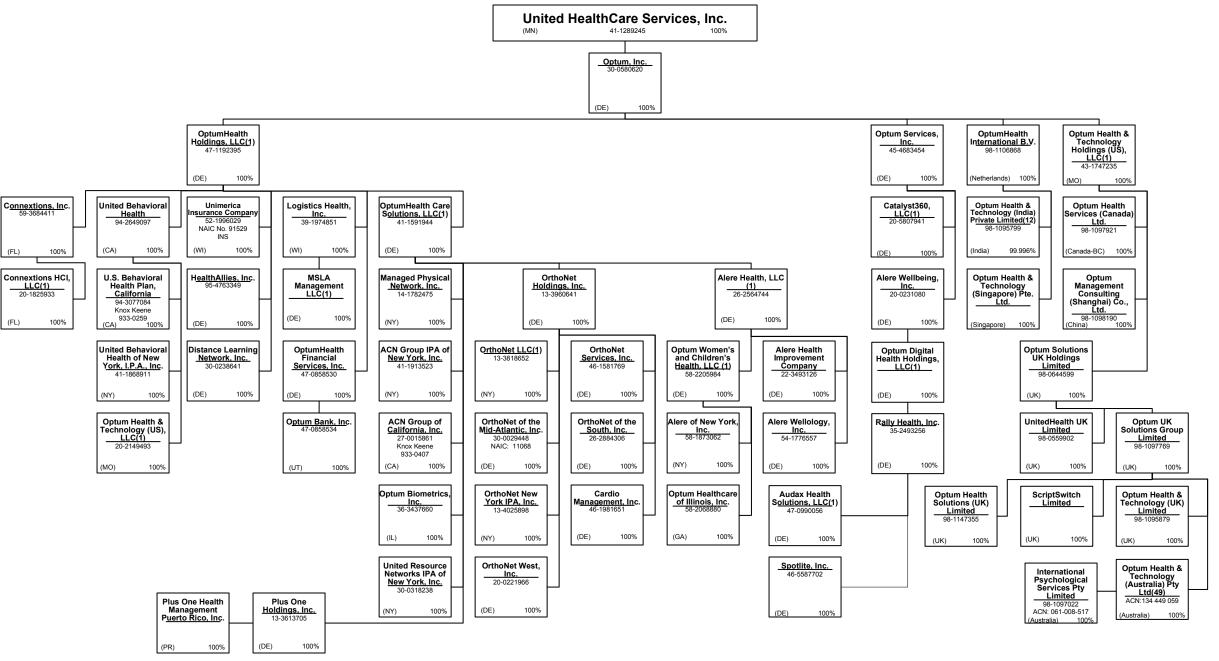
PART 1 - ORGANIZATIONAL CHART





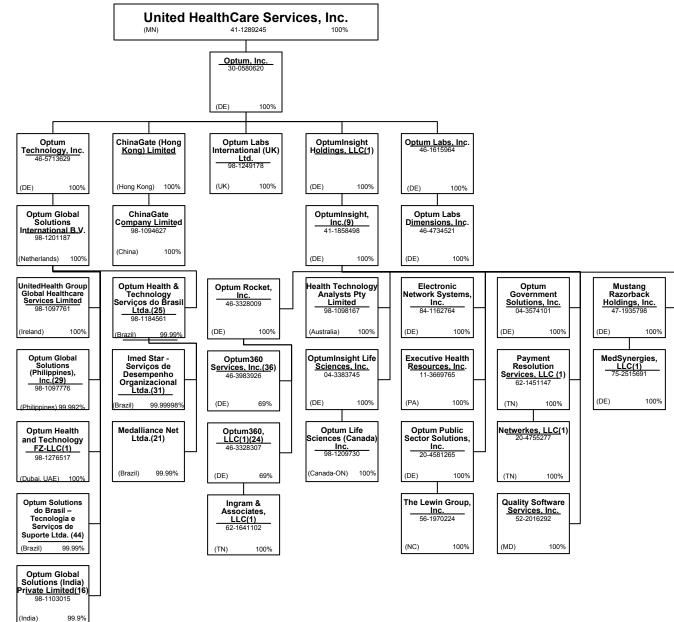
SCHEDULE Y - INFORMATION CONCERNING ACTIVITIES OF INSURER MEMBERS OF A HOLDING COMPANY GROUP

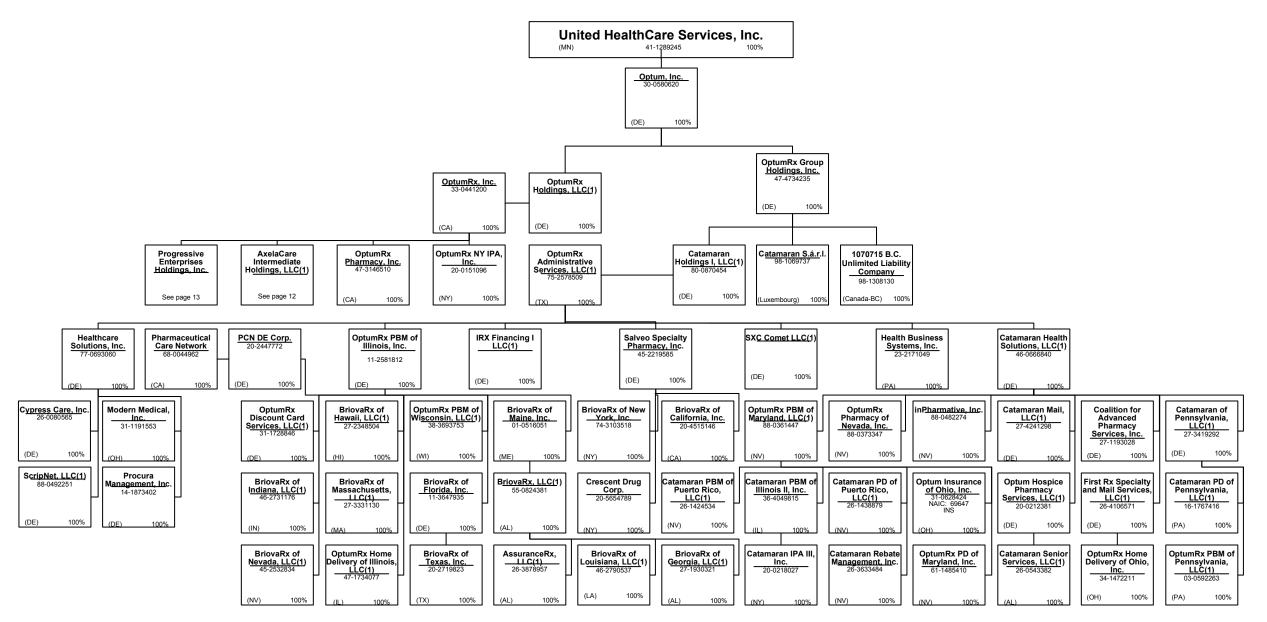
PART 1 - ORGANIZATIONAL CHART

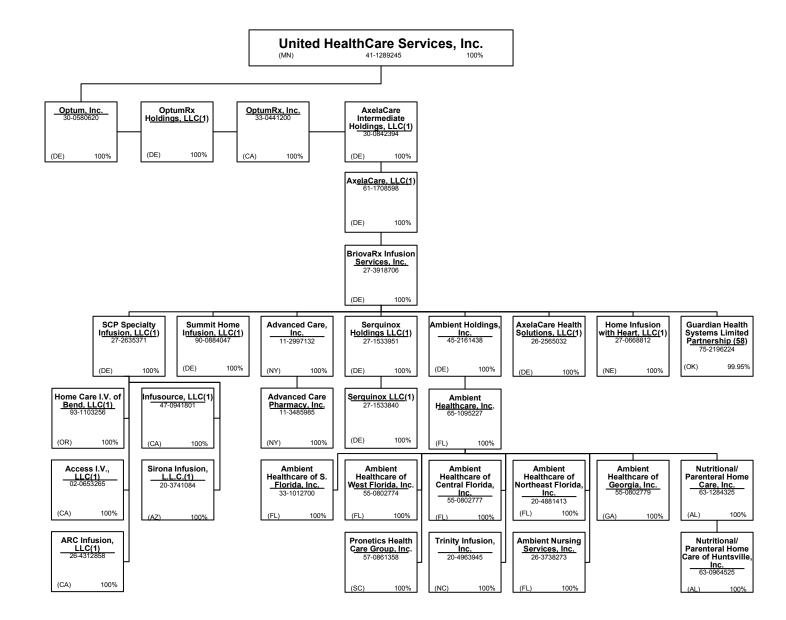


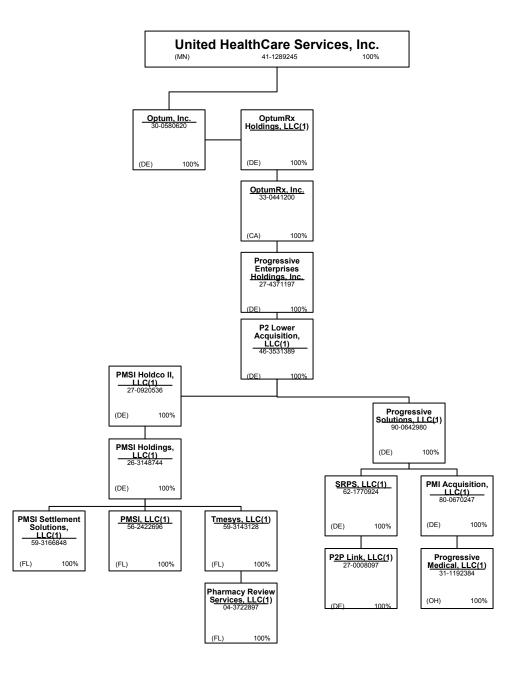
SCHEDULE Y – INFORMATION CONCERNING ACTIVITIES OF INSURER MEMBERS OF A HOLDING COMPANY GROUP

PART 1 - ORGANIZATIONAL CHART









SCHEDULE Y – INFORMATION CONCERNING ACTIVITIES OF INSURER MEMBERS OF A HOLDING COMPANY GROUP

All legal entities on the Organization Chart are Corporations unless otherwise indicated.

- (1) Entity is a Limited Liability Company
- (2) Entity is a Partnership

15.23

- (3) Entity is a Non-Profit Corporation
- (4) Control of the Foundation is based on sole membership, not the ownership of voting securities
- (5) COI Participações S.A. is 89.10289% owned by Esho Empresa de Serviços Hospitalares S.A. and 10.8971% owned by COIPAR Participações S.A.
- (6) Health Net Services is a company duly incorporated under the laws of Bermuda and holds a Bermuda insurer license.
- (7) UnitedHealthcare India Private Limited is 99.9935% owned by UnitedHealthcare International II B.V. and 0.0065% owned by UnitedHealth International, Inc.
- (8) General partnership interests are held by United HealthCare Services, Inc. (89.77%) and by UnitedHealthcare, Inc. (10.23%). United HealthCare Services, Inc. also holds 100% of the limited partnership interests. When combining general and limited partner interests, United HealthCare Services, Inc. owns 94.18% and UnitedHealthcare, Inc. owns 5.83%.
- (9) Branch office located in Abu Dhabi, UAE.
- (10) WellMed Medical Management, Inc. is 80% owned by Collaborative Care Holdings, LLC and 20% owned by WMG Healthcare Partners, L.P.
- (11) Seisa Serviços Integrados de Saúde Ltda is 99.99% owned by Amil Assistência Médica Internacional S.A. and 0.000007% owned by Cemed Care – Empresa de Atendimento Clinico Geral Ltda.
- (12) Optum Health & Technology (India) Private Limited is 99.996% owned by OptumHealth International B.V. and 0.004 % owned by United Behavioral Health.
- (13) INSPIRIS of Texas Physician Group is a Texas non-profit (taxable) whose sole member is Inspiris Services Company.
- (14) PrimeCare of Citrus Valley, Inc. is 80% owned by PrimeCare Medical Network, Inc. and 20% owned by Citrus Valley Medical Associates, Inc.
- (15) Optum Clinics Holdings, Inc. is 97.2% owned by Collaborative Care Holdings, LLC and 2.8% is owned by external shareholders.
- (16) Optum Global Solutions (India) Private Limited is 99.9% owned by Optum Global Solutions International B.V. and 0.1% owned by UnitedHealth International, Inc.
- (17) Amico Saúde Ltda. is 98.927933% owned by Amil Assistência Médica Internacional S.A. and 1.072067% owned by Cemed Care – Empresa de Atendimento Clinico Geral Ltda.
- (18) Esho Empresa de Serviços Hospitalares S.A. is 99.612603% owned by Amil Assistência Médica Internacional S.A.and 0.370368% owned by Treasury Shares and .7409758% owned by external shareholders.
- (19) Etho Empresa de Technologia Hospitalar Ltda. 82.64% owned by Amil Assistência Médica Internacional S.A.and 17.357% owned by an external shareholder.
- (20) Orthology, Inc. is 80% owned by UnitedHealth Group Ventures, LLC and 20% owned by external shareholders.
- (21) Medalliance Net Ltda. is owned 99.999985% by Optum Health & Technology Serviços do Brasil Ltda. and 0.000015% by UHG Brasil Participações S.A.
- (22) Branch offices in Iraq and Uganda.
- (23) Cemed Care Empressa de Atendimento Clínico Geral Ltda. Is 99.9999995% owned by Amil Assistência Médica Internacional S.A. and 0.000005% owned by Amico Sáude Ltda.
- (24) Optum 360, LLC is 69% owned by Optum Rocket, Inc; the remaining 31% is owned by external holders.
- (25) Optum Health & Technology Serviços do Brasil Ltda. is 99.9964% owned by Optum Global Solutions International B.V. and .0036% owned by OptumInsight, Inc.
- (26) Bosque Medical Center Ltda. is 81.65320% owned by Amil Assistência Médica Internacional S.A.and 18.34680% owned by Esho – Empresa de Servicos Hospitalares

PART 1 - ORGANIZATIONAL CHART

Notes

- (27) H&W Indemnity (SPC), Ltd. is an exempted segregated portfolio company organized under the laws of the Cayman Islands and holds a Cayman insurance license.
- (28) Real Appeal, Inc. is majority-owned by UHG or one of its affiliates and the remaining 2% is owned by Real Appeal Management.
- (29) Optum Global Solutions (Philippines), Inc. is 99.992% owned by Optum Global Solutions International B.V., and the remaining 0.008% is held by the company's directors.
- (30) Amil Clinical Research Participações Ltda. is 99.95% owned by Esho Empresa de Serviços Hospitalares S.A. and 0.05% owned by Cemed Care – Empresa de Atendimento Clinico Geral Ltda.
- (31) Imed Star Serviços de Desempenho Organizacional Ltda. is 99.99998% owned by Optum Health & Technology Serviços do Brasil Ltda and 0.00002% owned by UHG Brasil Participações S.A.
- (32) Hospital de Clínicas de Jacarepaguá Ltda. is 99.999996% owned by Esho Empresa de Serviços Hospitalares S.A. and 0.000004% is owned by Cerned Care – Empresa de Atendimento Clínico Geral Ltda.
- (33) Hospital Alvorada Taguatinga Ltda.is 87.750185% owned by Amil Assistência Médica Internacional S.A, 12.249815% by Bosque Medical Center Ltda.
- (34) TBD
- (35) FrontierMEDEX Kenya Limited is 99.9% owned by Frontier MEDEX Limited and 0.1% owned by UnitedHealthcare International I B.V.
- (36) Optum360 Services, Inc. is 69% owned by Optum Rocket, Inc. and 31% owned by two external interest holders.
- (37) The limited partners of UnitedHealth Group International, L.P. include FMG Holdings, LLC (14.8145%), Hygeia Corporation (DE) (0.2012%) and UnitedHealth Group Incorporated (84.9843%). UnitedHealth Group International GP is the general partner of UnitedHealth Group International, L.P.
- (38) Polar II Fundo de Investimento em Participações is a Brazilian private equity investment fund incorporated in the form of a closed-end condominium.
- (39) UnitedHealthcare International III S.á r.l. is 69.995% owned by UnitedHealthcare Europe S.á r.l. and 30.005% owned by UnitedHealthcare International II S.á r.l.
- (40) Amil Assistência Médica Internacional S.A. is 90.23% owned by Polar II Fundo de Investimento em Participações and the remaining 9.77% is owned by the former controlling shareholders of Amil Assistência Médica Internacional S.A.
- (41) Lusíadas A.C.E. is 55% owned by Lusíadas, SGPS, S.A., 10% owned by Lusíadas Parcerias Cascais, S.A., 20% owned by Lusiadas, S.A., 5% owned by Clínica Médico Cirúrgica de Santa Tecla, S.A. and 10% owned by CLISA – Clínica de Santo António, S.A.
- (42) Centro Médico PJ Ltda. is 99.99% owned by Esho Empresa de Serviços Hospitalares S.A. and 0.000103% is owned by Cemed Care – Empresa de Atendimento Clínico Geral Ltda.
- (43) Frontier Medex Tanzania Limited is 99% owned by Frontier MEDEX Limited. The remaining 1% is owned by a former officer of Frontier MEDEX Limited and is being transferred to UnitedHealthcare International I BV.
- (44) Optum Solutions do Brasil Tecnologia e Serviços de Suporte Ltda., is 99.999998% owned by Optum Global Solutions International B.V.and 0.00002% owned by OptumHealth International B.V.
- (45) Multiangio Ltda. is 68% owned by Esho Empresa de Serviços Hospitalares S.A. and the remaining 32% is owned by external shareholders.
- (46) Polo Holdco, LLC is 80.1% owned by Collaborative Care Holdings, LLC and the remaining 19.9% being owned by an outside third party.

Important note: Under Federal Exchange regulations, any change in ownership of a QHP (Qualified Health Plan) issuer or any of its parent entities requires advance notice to HHS. Please contact LCRA Corporate Governance for detail

- (47) Excellion Serviços Biomédicos Ltda is 99.999997% owned by Esho Empresa de Serviços Hospitalares S.A. and 0.000003% is owned by Cemed Care - Empresa de Atendimento Clínico Geral Ltda.
- (48) Hospital Samaritano de São Paulo Ltda. is 99.9999998% owned by Esho Empresa de Serviços Hospitalares S.A.and the remaining 0.0000002% is owned by Hospital Alvorada Taguatinga Ltda.
- (49) Branch office located in Hong Kong.
- (50) TBD

```
(51) TBD
```

- (52) WESTMED Practice Partners LLC is 86.15% owned by Collaborative Care Holdings, LLC and 13.85% owned by external shareholders.
- (53) ProHEALTH Medical Management, LLC is 80% owned by Collaborative Care Holdings, LLC and 20% owned by an external shareholder.
- (54) ProHEALTH Fitness of Lake Success, LLC is 82.62% owned by ProHEALTH Medical Management, LLC and 17.38% by an external shareholder.
- (55) TBD
- (56) TBD
- (57) Angiografia e Hemodinâmica Madre Theodora Ltda. is 50% owned by Hospital Geral e Maternidade Madre Maria Theodora Ltda. and 50% owned by 28 individual partners.
- (58) Guardian Health Systems Limited Partnership is 99.95% owned by AxelaCare Holdings, Inc. with the remaining 0.05% interest as a limited partner being held by AxelaCare Health Solutions, LLC.
- (59) TBD
- (60) Hospitais Associados de Pernambuco Ltda. is 90% owned by Esho Empresa de Serviços Hospitalares S.A. and 10% is owned by an external shareholder.
- (61) Topimagem Diagnóstico por Imagem Ltda.is 89% owned by Esho Empresa de Serviços Hospitalares S.A., and the remaining 11% interest is owned by external shareholders.
- (62) Dilab Medicina Nuclear Ltda is 85% owned by Esho Empresa de Serviços Hospitalares S.A. and the remaining 15% is owned by external shareholders.
- (63) WellMed Networks DFW, Inc. is 50% owned by WellMed Networks, Inc. and 50% owned by USMD Inc. WellMed Medical Management, Inc. controls 100% of WellMed Networks DFW.
- (64) Clinica Oftalmologica Danilo de Castro Sociedade Simples is 99.66% owned by Hospital Alvorada de Taguatinga Ltda. and the remaining 0.333333% is owned by Lotten-Eyes Oftalmologia Clinica e Cirurgica Ltda.
- (65) Lotten-Eyes Oftalmologia Clinica e Cirurgica Ltda. is 99.99% owned by Hospital Alvorada de Taguatinga Ltda.and the remaining 0.000012% is owned by Esho – Empresa de Serviços Hospitalares S.A.
- (66) CMO Centro Médico de Oftalmologia S/S Ltda. is 99% owned by Hospital Alvorada de Taguatinga Ltda.and the remaining is owned by Lotten-Eyes Oftalmologia Clinica e Cirurgica Ltda.
- (67) TBD
- (68) Elual Participações S.A. is 60% owned by Amil Assistência Médica Internacional S.A. and 40% by Esho – Empresa de Serviços Hospitalares S.A.
- (69) Hospital Santa Helena S.A. is 65.21% owned by Elual Participações S.A. and 34.79% owned by Esho – Empresa de Serviços Hospitalares S.A.
- (70) Santa Helena Assistência Médica S.A. is 65.21% owned by Elual Participações S.A. and 34.79% owned by Amil Assistência Médica Internacional S.A
- (71) Clínica Médico Cirúrgica de Santa Tecla, S.A.is 96.5% owned by Lusíadas, SGPS, S.A., and the remaining 3.5% is owned by external shareholders.
- (72) CLISA Clínica de Santo António, S.A. is 91.4% owned by Lusíadas, SGPS, S.A. and the remaining 8.6% is owned by external shareholders.

S.A.

<u>Notes</u>

- All legal entities on the Organization Chart are Corporations unless otherwise indicated.
- (73) Pomerado Outpatient Surgical Center, Inc. holds a 50.75% general partnership interest and 6% limited partnership interest in Pomerado Outpatient Surgical Center, L.P.
- (74) Pasteur Plaza Surgery Center GP, Inc. holds a 51% general partnership interest and a 27.706% limited partnership interest in Pasteur Plaza Surgery Center, L.P.
- (75) Surgery Center Holding, LLC holds a 51% general partnership interest and a 23.94% limited partnership interest in B.R.A.S.S. Partnership in Commendam
- (76) The remaining 25% membership interest is owned by Trinity Health-New England, Inc.
- (77) Connecticut Surgical Center, LLC holds a 51% general partnership interest and a 14% limited partnership interest in Connecticut Surgery Center, Limited Partnership.
- (78) SCA of Clarksville, Inc. holds a 51% general partnership interest and a 49% limited partnership interest in Surgery Center of Clarksville, L.P.
- (79) Surgery Center of Vero Beach, Inc. holds a 40% general partnership interest and a 59% limited partnership interest in Indian River Surgery Center, Ltd.
 (80)

15.24

- (81) (82)
- (83) SCA Salt Lake Surgical Center, Inc. holds a 71.25% limited partnership interest and a 20% general partnership interest in Salt Lake Surgical Center, L.P.
 (84) Wauwatosa Outpatient Surgery Center, LLC holds a 51% limited partnership
- (a4) Watwatosa Outpatient Surgery Center, LLC holds a 51% initial partnership interest in Watwatosa Surgery Center, Limited Partnership.
 (85) Surgery Centers-West Holdings, LLC holds a 71% limited partnership interest
- (a) Surgery Centers-west Holdings, LLC holds a 71% infinited partnership interest and a 1% general partnership interest in Golden Triangle Surgicenter, L.P.
 (86)
- (87)
- (88) Mississippi Surgery Holdings, LLC holds a 41% general partnership interest and a 59% limited partnership interest in Mississippi Surgical Center Limited Partnership.
- (89)
- (90)
- (91)
- (92) (93)
- (93)
- (95) Northern Rockies Surgicenter, Inc. holds a 51% general partnership interest and a 4.25% limited partnership interest in Northern Rockies Surgery Center, L.P.
- (96) NSC Lancaster, LLC holds a 81.24% limited partnership interest and a 1% general partnership interest in Antelope Valley Surgery Center, L.P.
- (97) NSC Sarasota, Inc. holds a 81.1% limited partnership interest and a 1.02% general partnership interest in Sarasota Endoscopy Center, L.P.
- (98) NSC Upland, LLC holds an 80% general partnership interest and a 12.81% limited partnership interest in Upland Outpatient Surgical Center, L.P.
- (99)
- (100) Surgicare of Minneapolis, LLC holds a 50% general partnership interest and a 30.5% limited partnership interest in Surgicare of Minneapolis, Ltd., a MN Limited Partnership

- (101)
 - (102) Waco Outpatient Surgical Center, Inc. holds a 51% general partnership interest and a 48% limited partnership interest in Waco Surgical Center, Ltd.
 - (103) Blackstone Valley Surgicare GP, LLC holds a 40% general partnership interest and a 59% limited partnership interest in Blackstone Valley Surgicare Acquisition, L.P.
 - (104) Wayland Square Surgicare GP, Inc. holds a 40% general partnership interest and a 59% limited partnership interest in Wayland Square Surgicare Acquisition, L.P.
 - (105) Northwest Surgicare, LLC holds a 51% general partnership interest and a 5% limited partnership interest in Northwest Surgicare, Ltd., an IL Limited Partnership
 - (106) Surgery Center of Des Moines, LLC holds a 51% general partnership interest and a 14.85% limited partnership interest in Surgery Centers of Des Moines, Ltd., an IA Limited Partnership
 - (107)
 - (108) Surgery Center of Louisville, LLC holds a 51% general partnership interest and a 14.4% limited partnership interest in Louisville S.C., Ltd.
 - (109)
 - (110) Surgery Center of Easton, LLC holds a 57% general partnership interest in The Surgery Center of Easton, L.P.(111)
 - (112)
 - (113) The remaining 1% membership interest is owned by SCA Affiliates, LLC
 - (114)
 - (115)
 - (116)
 - (117) SCA-Mt. Pleasant, LLC holds a 51% general partnership interest and a 44.41% limited partnership interest in Mt. Pleasant Surgery Center, L.P.
 - (118)
 - (119)
 - (120)
 - (121)
 - (122) SCA-Citrus, Inc. holds a 52% general partnership interest and a 5% limited partnership interest in Citrus Regional Surgery Center, L.P.
 - (123) SCA-Eugene, Inc. holds a 51% general partnership interest and a 41% limited partnership interest in McKenzie Surgery Center, L.P.
 - (124) SCA-Merritt, LLC holds a 50.08% general partnership interest in Space Coast Surgery Center, Ltd.
 - (125) SCA-Florence, LLC holds a 50% general partnership interest in Florence Surgery Center, L.P.
 - (126) SCA-South Jersey, LLC holds a 51% general partnership interest and a 19.95% limited partnership interest in Surgical Center of South Jersey, Limited Partnership. SC Affiliates, LLC also holds a 0.73% limited partnership interest in Surgical Center of South Jersey, Limited Partnership.
 - (127) SCA-Colorado Springs, LLC holds a 51% general partnership interest and a 44% limited partnership interest in Colorado Springs Surgery Center, Ltd.
 - (128)
 - (129)
 - (130)
 - (131)
 - (132)
 - (133) Gadsden Surgery Center, LLC holds a 51% general partnershp interest and a 6.5% limited partnership interest in Gadsden Surgery Center, Ltd.
- (134)

- (135) SCA-Northeast Georgia Health, LLC holds a 51% general partnership interest and a 35% limited partnership interest in Gainesville Surgery Center, L.P.
- (136)
- (137)
- (138)
- (139)
- (140)
- (141) SCA Stonegate Holdings, LLC holds a 52% general partnership interest in Stonegate Surgery Center, L.P.
- (142) (143)
- (144) Redlands Ambulatory Surgery Center holds a 51% general partnership interest and a 7.22% limited partnership interest in Inland Surgery Center, L.P. SC Affiliates also holds a 13.03% limited partnership interst in Inland Surgery Center, L.P.
- (145) Bakersfield-SC, LLC holds a 25% general partnership interest and a 71% limited partnership interest in Bakersfield Physicians Plaza Surgical Center, L.P.
- (146) Bakersfield Physicians Plaza Surgical Center, L.P. holds a 99% general partnership interest and Physicians Plaza Holdings, LLC holds a 1% limited partnership interest in Southwest Surgical Center of Bakersfield, L.P.
- (147)
- (148)
- (149) Muskogee Surgical Investors, LLC holds a 51% general partnership interest and a 17.5% limited partnership interest in Three Rivers Surgical Care, L.P.

1	2	3	4	5	6	7	9	0	10	11	12	13	14	15	16
'	2	5	4	5	0	/	8	9	10	11	Type	I J	14	15	10
											of Control	Control			
											(Ownership,	is		ls an	
						Name of Securities			Relation-		Board,	Owner-		SCA	
						Exchange		Domi-	ship		Management,	ship		Filing	
		NAIC				if Publicly Traded	Names of	ciliary	to		Attorney-in-Fact,	Provide		Re-	
Group		Company	ID	Federal		(U.S. or	Parent, Subsidiaries	Loca-	Reporting	Directly Controlled by	Influence.	Percen-	Ultimate Controlling	auired	2
Code	Group Name	Code	Number	RSSD	CIK	International)	Or Affiliates	tion	Entity	(Name of Entity/Person)	Other)	tage	Entity(ies)/Person(s)	(Y/N)	
Coue	Cloup Name		98-1308130	ROOD	0001363851	international	1070715 B.C. Unlimited Liability Company	CAN	NIA	OptumRx Group Holdings, Inc.	Ownership	100.000	UnitedHealth Group Incorporated	(1/1)	-
					0001303031										
			27-2624551				310 Canyon Medical, LLC Access I.V., LLC	CA	NIA NIA	Monarch Management Services, Inc.	Ownership		UnitedHealth Group Incorporated		
			02-0653265							SCP Specialty Infusion, LLC	Ownership	100.000	UnitedHealth Group Incorporated		
			41-1913523				ACN Group IPA of New York, Inc	NY	NI A	OptumHealth Care Solutions, LLC	Ownership	100.000	UnitedHealth Group Incorporated		
			27-0015861				ACN Group of California, Inc.	CA	IA	OptumHealth Care Solutions, LLC	Ownership	100.000	UnitedHealth Group Incorporated		
		00000	11-3485985				Advanced Care Pharmacy, Inc.	NY	NI A	Advanced Care, Inc.	Ownership	100.000	UnitedHealth Group Incorporated		
		00000	11-2997132				Advanced Care, Inc.	NY	NIA	BriovaRx Infusion Services, Inc.	Ownership	100.000	UnitedHealth Group Incorporated		
		00000	26-4093335				Advanced Surgical Hospital, LLC		NI A	SCA Southwestern PA, LLC	Ownership		UnitedHealth Group Incorporated		
							Advocate Condell Ambulatory Surgery Center,								
			47-5337115				LLC	I L	NI A	Advocate-SCA Partners, LLC	Ownership		.UnitedHealth Group Incorporated		
							Advocate Sherman Ambulatory Surgery Center,					1		1	
							LLC	I L	NI A	Advocate-SCA Partners, LLC	Ownership	100.000	UnitedHealth Group Incorporated		
		00000					Advocate-SCA Holdings, LLC	DE	NI A	Surgical Care Affiliates, LLC	Ownership	100.000	UnitedHealth Group Incorporated		
		00000	47-4012497				Advocate-SCA Partners, LLC	DE	NI A	SCA-IIIinois, LLC	Ownership		.UnitedHealth Group Incorporated		1
			92-0080881				Alaska Surgery Center, Inc	AK		SC Affiliates, LLC	Ownership	100.000	UnitedHealth Group Incorporated		
			22-3493126		0001461390		Alere Health Improvement Company	DE	NI A	Alere Health, LLC	Ownership	100.000	UnitedHealth Group Incorporated		
			26-2564744		0001460933		Alere Health, LLC	DE	NI A	OptumHealth Care Solutions, LLC	Ownership	100.000	UnitedHealth Group Incorporated		
			58-1873062		0001156286		Alere of New York, Inc	NY	NI A	Optum Women's and Children's Health, LLC	Ownership	100.000	UnitedHealth Group Incorporated		
			20-0231080		0001355945		Alere Wellbeing, Inc.	DE	NI A	Optum Services, Inc.	Ownership	100.000	UnitedHealth Group Incorporated		
			54-1776557		0001460931		Alere Wellology, Inc.	DE	NIA	Alere Health, LLC	Ownership	100.000	UnitedHealth Group Incorporated		
0707 Unite	edHealth Group Incorporated		35-1665915				All Savers Insurance Company	IN	IA	Golden Rule Financial Corporation	Ownership	100.000	UnitedHealth Group Incorporated		
							All Savers Life Insurance Company of								
0707 Unite	edHealth Group Incorporated	73130	35-1744596				California	CA	IA	Golden Rule Financial Corporation	Ownership	100.000	UnitedHealth Group Incorporated		
			27-1367127				Alliance Surgical Center, LLC		NI A	SCA-Alliance, LLC	Ownership	64.856	UnitedHealth Group Incorporated		1
			55-0802777				Ambient Healthcare of Central Florida, Inc.		NI A	Ambient Healthcare, Inc.	Ownership		UnitedHealth Group Incorporated		
			55-0802779				Ambient Healthcare of Georgia, Inc.	GA	NIA	Ambient Healthcare, Inc.	Ownership	100.000	UnitedHealth Group Incorporated		
							Ambient Healthcare of Northeast Florida, Inc	5.							
			20-4881413				······································	FL	NIA	Ambient Healthcare, Inc.	Ownership	100.000	UnitedHealth Group Incorporated		
			33-1012700				Ambient Healthcare of S. Florida, Inc.		NIA	Ambient Healthcare, Inc.	Ownership	100.000	UnitedHealth Group Incorporated	-	
			55-0802774				Ambient Healthcare of West Florida, Inc.	FL	NIA	Ambient Healthcare, Inc.	Ownership	100.000	UnitedHealth Group Incorporated		
			65-1095227				Ambient Healthcare, Inc.		NIA	Ambient Holdings, Inc.	Ownership	100.000	UnitedHealth Group Incorporated		
			45-2161438				Ambient Holdings, Inc.	DE	NIA	BriovaRx Infusion Services, Inc.	Ownership	100.000	UnitedHealth Group Incorporated		
			26-3738273				Ambient Nursing Services. Inc.		NIA	Ambient Healthcare, Inc.	Ownership	100.000	UnitedHealth Group Incorporated		
			54-1743136		0001122263		AmeriChoice Corporation		NIA	UnitedHealth Group Incorporated	Ownership	100.000	UnitedHealth Group Incorporated		
			54-1743141				AmeriChoice Health Services, Inc.		NIA	AmeriChoice Corporation	Ownership.		UnitedHealth Group Incorporated	-	
0707 Unite	edHealth Group Incorporated		22-3368602				AmeriChoice of New Jersey, Inc.		IA	AmeriChoice Corporation	Ownership	100.000	UnitedHealth Group Incorporated		
	Sanoartin uroup moorporated	וטרטע	LL 0000002							Amil Assistência Médica Internacional S.A.	omoronip			-	
		00000	98-1108620				Amico Saúde Ltda	BRA	NIA	Aunti Assisteneta meurea internacional S.A.	Ownership	08 970	UnitedHealth Group Incorporated		
			30-1100020				ANTO SAUGE LIVA.			Cemed Care - Empresa de Atendimento Clínico	owner sirtp			-	
			98-1108620				Amico Saúde Ltda.	BRA	NIA	Geral Ltda.	Ownership	1, 121			
		00000	30-1100020				ANTEO SAUGE LIGA.	DKA	NI A	Polar II Fundo de Investimento em	ownersnip			-	
		00000			0001447000		Amil Appintância Médico Internetico I o A	004	NIA		Omenahia	00,000			_
		00000			0001447698		Amil Assistência Médica Internacional S.A	BRA	NI A	Participações Multiestrategia	Ownership		UnitedHealth Group Incorporated	-	
		00000	00 4400005					224		Esho — Empresa de Serviços Hospitalares	a 1:	00.050			
		00000	98-1109085				Amil Clinical Research Participações Ltda	BRA	NI A	S.A	Ownership		UnitedHealth Group Incorporated		
		00000	00 4400005					DC 1		Cemed Care - Empresa de Atendimento Clínico		0.050			
		00000	98-1109085				Amil Clinical Research Participações Ltda	BRA	NI A	Geral Ltda.	Ownership		.UnitedHealth Group Incorporated	-	
			00.44055-5							Amil Assistência Médica Internacional S.A.					
			98-1138212				AMIL International	LUX	NI A		Ownership	100.000	UnitedHealth Group Incorporated		
			36-4210293				Antelope Valley Surgery Center, L.P.	CA	NI A	NSC Lancaster, LLC	Ownership	81.240	UnitedHealth Group Incorporated		1
			27-2068687				AppleCare Medical Management, LLC	DE	NI A	Collaborative Care Holdings, LLC	Ownership	100.000	UnitedHealth Group Incorporated		
			26-4312858				ARC Infusion, LLC	CA	NIA	SCP Specialty Infusion, LLC	Ownership	100.000	UnitedHealth Group Incorporated		
			46-2728964				Arise Healthcare System, LLC	DE	NI A	SCA Austin Medical Center Holdings, LLC	Ownership		. UnitedHealth Group Incorporated		1
			86-0813232				Arizona Physicians IPA, Inc.	AZ	IA	UnitedHealthcare, Inc.	Ownership	100.000	UnitedHealth Group Incorporated		
1							ASC Connecticut Holdings, LLC	DE	NI A	Surgical Care Affiliates, LLC	Ownership	100.000	UnitedHealth Group Incorporated		

1	2	3	4	5	6	7	8	9	10	11	_12	13	14	15	16
											Туре	lf			
											of Control	Control		I .	
											(Ownership,	is		ls an	
						Name of Securities			Relation-		Board,	Owner-		SCA	
						Exchange		Domi-	ship		Management,	ship		Filing	
		NAIC				if Publicly Traded	Names of	ciliary	to		Attorney-in-Fact,	Provide		Re-	
Group		Company	ID	Federal		(U.S. or	Parent, Subsidiaries	Loca-	Reporting	Directly Controlled by	Influence,	Percen-	Ultimate Controlling	quired?	•
Code	Group Name	Code	Number	RSSD	CIK	International)	Or Affiliates	tion	Entity	(Name of Entity/Person)	Other)	tage	Entity(ies)/Person(s)	(Y/N)	*
			46-3907136			·	ASC Holdings of New Jersey, LLC	NJ	NIA	SC Affiliates, LLC	Ownership	100.000	InitedHealth Group Incorporated		
			95-4348431				ASC Network, LLC	DE	NI A	Surgical Care Affiliates, LLC	Ownership		InitedHealth Group Incorporated		
		00000	90-0369702				ASI Global, LLC	TX	NIA	FrontierMEDEX, Inc.	Ownership		InitedHealth Group Incorporated		
		00000	26-3878957				AssuranceRx, LLC	AL		BriovaRx, LLC	Ownership		JnitedHealth Group Incorporated		
		00000	45-4014891				Athens ASC Holdings, LLC	GA		SCA Athens, LLC	Ownership		InitedHealth Group Incorporated		1
		00000	47-0990056		0001529111		Audax Health Solutions, LLC	DE		Rally Health, Inc	Ownership		UnitedHealth Group Incorporated		
		00000	80-0368187				Aveta Arizona, Inc.	AZ		NAMM Holdings, Inc.	Ownership		InitedHealth Group Incorporated		
			90-0632302				Aveta Health Solutions Inc	DE		NAMM Holdings, Inc.	Ownership		InitedHealth Group Incorporated		
			20-4057813		0001355487		Aveta Inc.	DE		Collaborative Care Holdings, LLC	Ownership		UnitedHealth Group Incorporated		
		00000	27-2823524				Aveta Kansas City, Inc.	KS		NAMM Holdings, Inc.	Ownership		UnitedHealth Group Incorporated		
			36-4704309				Aveta Tennessee, Inc AxelaCare Health Solutions. LLC	DE DE		NAMM Holdings, Inc. BriovaRx Infusion Services, Inc.	Ownership Ownership		UnitedHealth Group Incorporated		··[·····
			. 26-2565032 . 30-0842394				AxelaCare Health Solutions, LLC AxelaCare Intermediate Holdings, LLC	DE		OptumRx, Inc			UnitedHealth Group Incorporated		
		00000	61-1708598							AxelaCare Intermediate Holdings, LLC	Ownership		UnitedHealth Group Incorporated		
			72-1097827				AxelaCare, LLC B.R.A.S.S. Partnership in Commendam			Surgery Center Holding, LLC	Ownership		UnitedHealth Group Incorporated UnitedHealth Group Incorporated		
							Bakersfield Physicians Plaza Surgical Center,	LA	INTA	Surgery center Hording, LLC	Owner Ship		unitedmearth Group Incorporated		
			62-1601443				L.P.	TN	NI A	Bakersfield-SC, LLC	Ownership		UnitedHealth Group Incorporated		1
			62-1601445				Bakersfield-SC, LLC	DE		SC Affiliates, LLC	Ownership		InitedHealth Group Incorporated		
			47-4504390				Beach Surgical Holdings III, LLC	CA		Surgicare of La Veta. Inc.	Ownership		InitedHealth Group Incorporated		1
		00000	. 88-0267857				Behavioral Healthcare Options, Inc.	NV		Sierra Health Services. Inc.	Ownership		InitedHealth Group Incorporated		
			63-0847380				Birmingham Outpatient Surgical Center, LLC	DE		Surgery Center Holding, LLC	Ownership		InitedHealth Group Incorporated		
							Blackstone Valley Surgicare Acquisition, L.P.			ourgery conter norunny, EEC					
			20-5337793					RI	NI A	Blackstone Valley Surgicare GP, LLC	Ownership	59,000	UnitedHealth Group Incorporated		1
			05-0359457				Blackstone Valley Surgicare GP, LLC	RI		Surgery Center Holding, LLC	Ownership		InitedHealth Group Incorporated		
		00000	27-2241593				Blue Ridge GP, LLC	NC		Blue Ridge GP, LLC	Ownership		InitedHealth Group Incorporated		
										Amil Assistência Médica Internacional S.A.					
		00000	98-1112673				Bosque Medical Center Ltda	BRA	NI A		Ownership		JnitedHealth Group Incorporated		
										Esho — Empresa de Serviços Hospitalares					
		00000	98-1112673				Bosque Medical Center Ltda	BRA	NI A	S.A	Ownership		JnitedHealth Group Incorporated		
		00000					Brevard Specialty Surgery Center, LLC	FL		Melbourne Surgery Center, LLC	Ownership		JnitedHealth Group Incorporated		
		00000	27-3918706		0001507772		BriovaRx Infusion Services, Inc	DE		AxelaCare, LLC	Ownership		UnitedHealth Group Incorporated		
		00000	20-4515146				BriovaRx of California, Inc	CA		Salveo Specialty Pharmacy, Inc.	Ownership		InitedHealth Group Incorporated		
		00000	. 11-3647935				BriovaRx of Florida, Inc.	DE		OptumRx PBM of Illinois, Inc.	Ownership		InitedHealth Group Incorporated		
			27-1930321				BriovaRx of Georgia, LLC	GA		BriovaRx, LLC	Ownership		UnitedHealth Group Incorporated		
			27-2348504				BriovaRx of Hawaii, LLC	HI		OptumRx PBM of Illinois, Inc.	Ownership		JnitedHealth Group Incorporated		
		00000	46-2731176				BriovaRx of Indiana, LLC BriovaRx of Louisiana, LLC	IN		OptumRx PBM of Illinois, Inc BriovaRx, LLC	Ownership Ownership		UnitedHealth Group Incorporated		··[·····
			01-0516051		0001601630		BriovaRx of Maine, Inc	LA ME		OptumRx PBM of Illinois, Inc			UnitedHealth Group Incorporated		
		00000			0691 001 000		BriovaRx of Massachusetts, LLC	ME		OptumRx PBM of Illinois, Inc.	Ownership Ownership		JnitedHealth Group Incorporated JnitedHealth Group Incorporated		
			45-2532834				BriovaRx of Massachusetts, LLC BriovaRx of Nevada, LLC	NA		OptumRx PBM of Illinois, Inc	Ownership		JnitedHealth Group Incorporated JnitedHealth Group Incorporated		
			74-3103518				BriovaRx of New York, Inc.	NY		Salveo Specialty Pharmacy, Inc.	Ownership		JnitedHealth Group Incorporated JnitedHealth Group Incorporated		·····
			20-2719823				BriovaRx of Texas. Inc.	TX		BriovaRx of Florida, Inc.	Ownership		JnitedHealth Group Incorporated		
			55-0824381		0001601629		BriovaRx, LLC	AL		Briovanx of Maine. Inc.	Ownership		InitedHealth Group Incorporated		
			52-1597484		0001001020		Camp Hill-SCA Centers, LLC	∧∟ DE		SC Affiliates. LLC	Ownership		InitedHealth Group Incorporated		
		00000	46-1981651				Cardio Management, Inc.	DE		OrthoNet Holdings, Inc.	Ownership		InitedHealth Group Incorporated		
			20-8375685				Care Improvement Plus Group Management, LLC .	MD		XLHealth Corporation	0wnership		InitedHealth Group Incorporated		
							Care Improvement Plus of Texas Insurance								
0707	UnitedHealth Group Incorporated		45-4976934				Company	TX	IA	XLHealth Corporation	Ownership		UnitedHealth Group Incorporated		
							Care Improvement Plus South Central Insurance								
0707	UnitedHealth Group Incorporated		20-3888112				Company	AR	IA	XLHealth Corporation	Ownership		UnitedHealth Group Incorporated		
							Care Improvement Plus Wisconsin Insurance								
	UnitedHealth Group Incorporated	14041	27-5038136				Company	WI		XLHealth Corporation	Ownership		UnitedHealth Group Incorporated		
	·	00000	98-1328471				Casa de Saúde Santa Therezinha S.A	BRA	NIA	Hospital Alvorada de Taguatinga Ltda	Ownership		InitedHealth Group Incorporated		
1		00000	20-5807941				Catalyst360, LLC	DE	NI A	Optum Services, Inc.	Ownership		JnitedHealth Group Incorporated		

STATEMENT AS OF MARCH 31, 2017 OF THE UnitedHealthcare Plan of the River Valley, Inc.

			· · · ·	-					10		10	10	T	1 1-	1
1	2	3	4	5	6	1	8	9	10	11	_12	13	14	15	16
			1 1				l i i i i i i i i i i i i i i i i i i i		1		Туре	lf			
			1 1				l i i i i i i i i i i i i i i i i i i i		1		of Control	Control			
			1 1				l i i i i i i i i i i i i i i i i i i i		1		(Ownership,	is		ls an	
			1 1			Name of Securities	l i i i i i i i i i i i i i i i i i i i		Relation-		Board,	Owner-		SCA	
			1 1				l l	Dami						Filing	
			1 1			Exchange	l	Domi-			Management,	ship			
		NAIC	1 1			if Publicly Traded	Names of	ciliary	to		Attorney-in-Fact,	Provide		Re-	
Group		Company	ID	Federal		(U.S. or	Parent, Subsidiaries	Loca-	Reporting	Directly Controlled by	Influence,	Percen-	Ultimate Controlling	quired?	
Code	Group Name	Code	Number	RSSD	CIK	International)	Or Affiliates	tion	Entity	(Name of Entity/Person)	Other)	tage	Entity(ies)/Person(s)	(Y/N)	*
	•		46-0666840		0001600768	1	Catamaran Health Solutions. LLC	DE	NIA	OptumRx Administrative Services, LLC	Ownership		UnitedHealth Group Incorporated		
			80-0870454		0001600637		Catamaran Holdings I, LLC	DE	NIA	OptumRx Group Holdings, Inc.	Ownership	100.000			
			20-0218027				Catamaran IPA III. Inc.	NY	NIA	Catamaran PBM of Illinois II, Inc.	Ownership	100.000	UnitedHealth Group Incorporated		
			27-4241298				Catamaran Mail, LLC	DE	NIA	Catamaran Health Solutions, LLC	Ownership	100.000			
			27-3419292				Catamaran of Pennsylvania, LLC	DE	NIA	Catamaran Health Solutions, LLC	Ownership	100.000	UnitedHealth Group Incorporated		
			36-4049815		0001600742		Catamaran PBM of Illinois II. Inc.			OptumRx PBM of Maryland, LLC	Ownership		UnitedHealth Group Incorporated		
			26-1424534		0001000742		Catamaran PBM of Puerto Rico. LLC	NV		OptumRx PBM of Maryland, LLC	Ownership	100.000	UnitedHealth Group Incorporated		
			16-1767416				Catamaran PD of Pennsylvania, LLC	PA		Catamaran of Pennsylvania, LLC	Ownership				
			26-1438879				Catamaran PD of Puerto Rico, LLC	NV		OptumRx PBM of Maryland, LLC	Ownership	100.000	UnitedHealth Group Incorporated		
			26-3633484		0001601643		Catamaran Rebate Management, Inc.	NV NV	NIA	OptumRx PBM of Maryland, LLC	Ownership	100.000		.	
								NV	NIA NIA						
			98-1069737		0001600973		Catamaran S.á.r.I.			OptumRx Group Holdings, Inc.	Ownership	100.000	UnitedHealth Group Incorporated	·	
			. 26-0543382				Catamaran Senior Services, LLC	AL	NIA	Optum Hospice Pharmacy Services, LLC	Ownership	100.000	UnitedHealth Group Incorporated		
		00000	27-2533497				Cedar Park Surgery Center, LLC	TX	NI A	SCA Cedar Park Holdings, LLC	Ownership		UnitedHealth Group Incorporated	-	
		1	1				Cemed Care - Empresa de Atendimento Clínico	1	l	Amil Assistência Médica Internacional S.A.					
		0000Q	98-1111491			'	Geral Ltda	BRA	NI A		Ownership	100.000	UnitedHealth Group Incorporated		
			1 1				Cemed Care - Empresa de Atendimento Clínico		1						
			98-1111491				Geral Ltda	BRA	NI A	Amico Saúde Ltda	Ownership		UnitedHealth Group Incorporated		
			1 1				l i i i i i i i i i i i i i i i i i i i		1	Esho — Empresa de Serviços Hospitalares					
			98-1310461				Centro Médico PJ Ltda	BRA	NI A	S.A	Ownership	100.000	UnitedHealth Group Incorporated		
			1 1				l l		1	Cemed Care - Empresa de Atendimento Clínico					
		00000	98-1310461				Centro Médico PJ Ltda	BRA	NI A	Geral Ltda.	Ownership		UnitedHealth Group Incorporated		
	,		46-1454664				Channel Islands Surgicenter Properties, LLC _	CA	NIA	SCA Holding Company, Inc.	Ownership		UnitedHealth Group Incorporated		
			62-1262567				Charlotte-SC, LLC	DE	NI A	SC Affiliates, LLC	Ownership		UnitedHealth Group Incorporated		
			26-2389638				Childrens Surgery Center, LLC	FL	NI A	SCA-Central Florida, LLC	Ownership		UnitedHealth Group Incorporated		
			98-1093539			l	ChinaGate (Hong Kong) Limited	HKG	NI A	Optum, Inc.	Ownership		UnitedHealth Group Incorporated		
		00000	98-1094627				ChinaGate Company Limited	CHN	NIA	ChinaGate (Hong Kong) Limited	Ownership	100.000	UnitedHealth Group Incorporated		
			62-1510209				Citrus Regional Surgery Center, L.P.	TN		SCA-Citrus, Inc.	Ownership				1
			1				Clínica Médico Cirúrgica de Santa Tecla, S.A.			····,					
		00000	98-1350667					PRT	NIA	Lusíadas, SGPS, S.A.	Ownership	96.500	UnitedHealth Group Incorporated		1
			1				Clinica Oftalmologica Danilo de Castro						· · · · · · · · · · · · · · · · · · ·		
		00000	98-1337965				Sociedade Simples	BRA	NIA	Hospital Alvorada de Taguatinga Ltda.	Ownership		UnitedHealth Group Incorporated		
							Clinica Oftalmologica Danilo de Castro			Lotten-Eyes Oftalmologia Clinica e					
		00000	98-1337965				Sociedade Simples	BRA	NIA	Cirurgica Ltda.	Ownership	0.333	UnitedHealth Group Incorporated		
			98-1350671				CLISA — Clínica de Santo António. S.A.	PRT		Lusíadas, SGPS, S.A.	Ownership	91.400	UnitedHealth Group Incorporated		1
							CMO - Centro Médico de Oftalmologia S/S Ltda.				owner arrp				
		00000	98-1337968		1	1		BRA	NIA	Hospital Alvorada de Taguatinga Ltda.	Ownership	99.000	UnitedHealth Group Incorporated	1	
							CMO — Centro Médico de Oftalmologia S/S Ltda.			Lotten-Eves Oftalmologia Clinica e	omorantp				
			98-1337968				omo - centro medico de ortaniorogia 3/3 Etda.	BRA	NI A	Cirurgica Ltda.	Ownership	1 000	United legith Crows Incorrected		
			30-1991300				CMS — Central de Manipulação e Serviços	DNA		COI — Clínicas Oncológicas Integradas S.A.	ownersnip		UnitedHealth Group Incorporated	·	
		00000	00 1077015					BRA	NIL A	uor – urinicas uncorogicas integradas S.A.	Ormanahia	100,000	Initadian the Constant	1	
			98-1277015				Farmacêuticos S.A.		NI A NI A	CNUC Health Calutians	Ownership			·	
			84-1585780				CNIC Health Administrators, LLC	CO		CNIC Health Solutions, Inc.	Ownership	100.000	UnitedHealth Group Incorporated		
		00000	71-0873411				CNIC Health Solutions, Inc.	CO	NI A	Rocky Mountain HealthCare Options, Inc	Ownership	100.000	UnitedHealth Group Incorporated	-	
			50.0074073		1	1	Coachella Valley Physicians of PrimeCare,		l			400.005			
		00000	. 56-2674371			I '	Inc.	CA	NI A	PrimeCare Medical Network, Inc.	Ownership	100.000	UnitedHealth Group Incorporated	·	
		1	I				Coalition for Advanced Pharmacy Services,		l						
			27-1193028				Inc	DE		Catamaran Health Solutions, LLC	Ownership	100.000	UnitedHealth Group Incorporated	-	
			98-1276040				COI — Clínicas Oncológicas Integradas S.A	BRA	NI A	COI Participações S.A	Ownership	100.000	UnitedHealth Group Incorporated		
		1	, I		1	1	1	1 1	1	Esho — Empresa de Serviços Hospitalares				1	
			98-1275801				COI Participações S.A	BRA	NI A	S.A	Ownership		UnitedHealth Group Incorporated		
			98-1275801			I '	COI Participações S.A.	BRA		COI Participações S.A	Ownership		UnitedHealth Group Incorporated		
			27-2337616				Collaborative Care Holdings, LLC	DE	NI A	OptumHealth Holdings, LLC	Ownership		UnitedHealth Group Incorporated		
			27-2337487				Collaborative Care Services, Inc.	DE	NI A	Collaborative Care Holdings, LLC	Ownership		UnitedHealth Group Incorporated		
			27-3470466				Collaborative Care Solutions, LLC	DE		Collaborative Care Services, Inc.	Ownership	100.000	UnitedHealth Group Incorporated		
7			45-2614005				Collaborative Realty, LLC	NY		Collaborative Care Holdings, LLC	Ownership	100.000			
			4J-20 14005		<u> </u>		COTTADOFACTVE HEATLY, LLC	Nĭ	NI A	COTTADORATIVE CARE HOLDINGS, LLC	ownersnip			<u>. [</u>	

	1	-		r	-										
1	2	3	4	5	6	7	8	9	10	11	12	13	14	15	16
											Туре	lf			
											of Control	Control			
														la an	
											(Ownership,	is		ls an	
						Name of Securities			Relation-		Board,	Owner-		SCA	
						Exchange		Domi-	ship		Management,	ship		Filing	
		NAIC				if Publicly Traded	Names of	ciliary	to		Attorney-in-Fact,	Provide		Re-	
Group		Company	ID	Federal		(U.S. or	Parent, Subsidiaries	Loca-	Reporting	Directly Controlled by	Influence.	Percen-	Ultimate Controlling	auired?	,
	One Manua														*
Code	Group Name	Code	Number	RSSD	CIK	International)	Or Affiliates	tion	Entity	(Name of Entity/Person)	Other)	tage	Entity(ies)/Person(s)	(Y/N)	^
			84-1160450				Colorado Springs Surgery Center, Ltd	CO	NIA	SCA-Colorado Springs, LLC	Ownership		UnitedHealth Group Incorporated		
			11-3647007				Comfort Care Transportation, LLC	TX	NI A	WellMed Medical Management, Inc.	Ownership		UnitedHealth Group Incorporated		
							Connecticut Surgery Center, Limited			-					
			06-1592173				Partnership	CT	NIA	Connecticut Surgical Center, LLC	Ownership		UnitedHealth Group Incorporated		
		00000	26-1313646				Connecticut Surgery Properties, LLC	DE	NIA	Connecticut Surgical Center, LLC	Ownership	100.000	UnitedHealth Group Incorporated		
			06-1156342				Connecticut Surgical Center, LLC		NIA	Surgical Care Affiliates, LLC	Ownership		UnitedHealth Group Incorporated		4
			20-1825933				Connections HCI, LLC		NIA	Connextions, Inc.	Ownership	100.000	UnitedHealth Group Incorporated		
			59-3684411												
							Connextions, Inc.	FL	NIA	OptumHealth Holdings, LLC	Ownership		UnitedHealth Group Incorporated		
		00000	20-5654789				Crescent Drug Corp	NY	NIA	Salveo Specialty Pharmacy, Inc.	Ownership		UnitedHealth Group Incorporated		
			26-0080565				Cypress Care, Inc	DE	NI A	Healthcare Solutions, Inc	Ownership		UnitedHealth Group Incorporated		
							Day-Op Surgery Consulting Company, LLC	DE	NIA	ProHEALTH Medical Management, LLC	Ownership	100.000	UnitedHealth Group Incorporated		
			52-1811176				DBP Services of New York IPA, Inc.	NY	NI A	Dental Benefit Providers, Inc.	Ownership		UnitedHealth Group Incorporated		
							Dental Benefit Providers of California, Inc.	.							
		00000	52-1452809	1	1				IA	Dental Benefit Providers. Inc.	Ownership	100.000	UnitedHealth Group Incorporated	1	
0707	UnitedHealth Group Incorporated		36-4008355				Dental Benefit Providers of Illinois. Inc.		IA	Dental Benefit Providers, Inc.	Ownership		UnitedHealth Group Incorporated		
וטוע	on concertit or oup incorporated		41-2014834				Dental Benefit Providers, Inc.			United HealthCare Services, Inc.	Ownership		UnitedHealth Group Incorporated		1
			41-2014034						NIA	United HealthGare Services, Inc.	Owner snip		UnitedHealth Group Incorporated		
							Diagnostic and Interventional Surgical								
			34-2064423				Center, LLC	CA	NI A	SCA-Marina Del Ray LLC	Ownership		UnitedHealth Group Incorporated		
										Esho — Empresa de Serviços Hospitalares					
			98-1285762				Dilab Medicina Nuclear Ltda.	BRA	NI A	S.A	Ownership		UnitedHealth Group Incorporated		
			27-4245123				DISC Surgery Center at Newport Beach, LLC	CA	NI A	SCA-Newport Beach, LLC	Ownership		UnitedHealth Group Incorporated		
		00000	30-0238641				Distance Learning Network, Inc.	DE	NIA	OptumHealth Holdings, LLC	Ownership	100.000	UnitedHealth Group Incorporated		
			27-2103713				Dublin Surgery Center, LLC	OH	NI A	SCA-Dublin. LLC	Ownership		UnitedHealth Group Incorporated		
		00000	21 2100/10				Duncan Printing Services, LLC		NIA	UnitedHealthcare Insurance Company	Ownership	100.000	UnitedHealth Group Incorporated		
			59-3625966				DWIC of Tampa Bay, Inc.		NIA	MedExpress Development, LLC	Ownership	100.000	UnitedHealth Group Incorporated		
		00000	59-3705426				E Street Endoscopy, LLC	FL	NIA	West Coast Endoscopy Holdings, LLC	Ownership		UnitedHealth Group Incorporated		
			02-0593133				East Brunswick Surgery Center, LLC	NJ	NI A	ASC Holdings of New Jersey, LLC	Ownership		UnitedHealth Group Incorporated		
			71-0923682				eCode Solutions, LLC	DE	NIA	Surgical Care Affiliates, LLC	Ownership		UnitedHealth Group Incorporated		
			84-1162764				Electronic Network Systems, Inc.	DE	NI A	OptumInsight, Inc.	Ownership		UnitedHealth Group Incorporated		
										UnitedHealthcare Global Medical (UK)					
			98-1103713				ELG FZE		NIA	Limited	Ownership	100.000	UnitedHealth Group Incorporated		
										Amil Assistência Médica Internacional S.A.	6 miler en p		en tealeurth areap meerperatea		
		00000	98-1339173				Elual Participações S.A.	BRA	NIA		Ownership	60.000	UnitedHealth Group Incorporated		
							Liuai i ai licipações O.A.			Echo Empropo do Sorvição Hagaitalarea	omiol 311p		on toulearth or oup moor porated		
		00000	00 1000170	1	1		Fluid Bratisissãos C.A	004	ALL A	Esho — Empresa de Serviços Hospitalares	0	40.000		1	
			98-1339173				Elual Participações S.A	BRA	NI A	S.A	Ownership		UnitedHealth Group Incorporated		
				1	1					North American Medical Management				1	
							Empire Physician Management Company, LLC	CA	NIA	California, Inc	Ownership		UnitedHealth Group Incorporated		
		00000					Endoscopy Center Affiliates, Inc.	DE	NI A	National Surgery Centers, LLC	Ownership		UnitedHealth Group Incorporated		
							EP Campus I, LLC	DE	NI A	UnitedHealthcare Insurance Company	Ownership	100.000	UnitedHealth Group Incorporated		
							Esho — Empresa de Servicos Hospitalares S.A.			Amil Assistência Médica Internacional S.A.					
			98-1111172	1	1			BRA	NIA		Ownership.		UnitedHealth Group Incorporated	1	5
							Etho — Empresa de Tecnologia Hospitalar Ltda			Amil Assistência Médica Internacional S.A.	omioronip		on toaloarth oroup moorporated		
		00000	00 1100000	1	1		Etho - Empresa de rechorogra nospitarar Lida		NIL A	Amiti Assistencia Meuica internacional S.A.	Ownership	71 010	Unitadualth Craus Incompany	1	_
			98-1122399					BRA	NIA		Ownership		UnitedHealth Group Incorporated		2
		00000	86-0964571				Evercare Collaborative Solutions, Inc	DE	NI A	Ovations, Inc.	Ownership		UnitedHealth Group Incorporated		
		1				1				Esho — Empresa de Serviços Hospitalares	1			1	1
		00000	98-1111239				Excellion Serviços Biomédicos Ltda.	BRA	NI A	S.A	Ownership		UnitedHealth Group Incorporated		
		1				1				Cemed Care - Empresa de Atendimento Clínico	1			1	1
]		98-1111239				Excellion Serviços Biomédicos Ltda.	BRA	NI A	Geral Ltda.	Ownership	0.000	UnitedHealth Group Incorporated	l	
		00000	11-3669765				Executive Health Resources, Inc.	PA	NIA	OptumInsight, Inc.	Ownership	100.000	UnitedHealth Group Incorporated		1
			30-0701899				Executive Surgery Center, LLC		NIA	SCA-Houston Executive, LLC	Ownership		UnitedHealth Group Incorporated		1
							LAUGULING OUIGULY CONTER, LLC			UnitedHealthcare Global Medical (UK)	omioronip		on tooloarth oroup moorporated		
		00000	98-1259260			1	En landing for Mine Olympics 110	I RQ.	NU A	Limited	0	100,000	In the late One of the contract of	1	1
			98-1259260 88-0223385				Exploration for Mine Clearance LLC Family Health Care Services		NIA		Ownership		UnitedHealth Group Incorporated		
				1	1	1	Leamily Health Caro Services		NIA	Sierra Health Services, Inc.	Ownership	100.000	UnitedHealth Group Incorporated	1	1
		00000	88-0223383				Family Home Hospice, Inc.	NV	NIA	Sierra Health Services, Inc.	Ownership	100.000	UnitedHealth Group Incorporated		

1	2	3	4	5	6	7	8	9	10	11	12	13	14	15	16
		_		-	-		-		-		Туре	lf		-	
											of Control	Control			
											(Ownership,	is		ls an	
						Name of Securities			Relation-		Board,	Owner-		SCA	
						Exchange		Domi-	ship		Management,	ship		Filing	
		NAIC				if Publicly Traded	Names of	ciliary	to		Attorney-in-Fact,	Provide		Re-	
Group		Company	ID	Federal		(U.S. or	Parent, Subsidiaries	Loca-	Reporting	Directly Controlled by	Influence,	Percen-	Ultimate Controlling	quired?	,
Code	Group Name	Code	Number	RSSD	СІК	International)	Or Affiliates	tion	Entity	(Name of Entity/Person)	Other)		Entity(ies)/Person(s)	(Y/N)	*
Code	Group Name	00000	26-4106571	ROOD	CIK	international)	First Rx Specialty and Mail Services, LLC	DE	NIA	Catamaran Health Solutions, LLC	Ouner) Ownership	tage 100.000	UnitedHealth Group Incorporated	(1/N)	+
			62-1551098				Florence Surgery Center, L.P.		NIA	SCA-Florence, LLC	Ownership		UnitedHealth Group Incorporated		
		00000	35-2456267				FIG Holdings, LLC		NIA	UnitedHealth Group Incorporated	Ownership	100.000	UnitedHealth Group Incorporated		
			86-0908902				For Health of Arizona, Inc.	AZ	NIA.	For Health. Inc.	Ownership	100.000	UnitedHealth Group Incorporated		
		00000	33-0766617				For Health, Inc.		NIA	Inspiris, Inc.	Ownership	100.000	UnitedHealth Group Incorporated		
			20-3412606				Franklin Surgical Center, LLC	NJ	NIA	SCA-Franklin, LLC	Ownership		UnitedHealth Group Incorporated		1
										UnitedHealthcare Global Medical (UK)					
			98-1172769				Frontier Medex Tanzania Limited		NIA	Limited	Ownership	99.000	UnitedHealth Group Incorporated		
			98-1172769				Frontier Medex Tanzania Limited	TZA	NIA	FrontierMEDEX Limited	Ownership	1.000	UnitedHealth Group Incorporated		
			. 68-0679514				FrontierMEDEX (RMS), Inc.	DE	NIA	FMG Holdings, LLC	Ownership		UnitedHealth Group Incorporated		
			45-5339512				FrontierMEDEX Government Services, LLC	DE	NIA	FMG Holdings, LLC	Ownership	100.000	UnitedHealth Group Incorporated		
										UnitedHealthcare Global Medical (UK)					
		00000	98-1147103				FrontierMEDEX Kenya Limited	KEN	NI A	Limited	Ownership		UnitedHealth Group Incorporated		
		00000	. 98-1147103				FrontierMEDEX Kenya Limited	KEN	NIA	UnitedHealthcare International B.V	Ownership	0.100	UnitedHealth Group Incorporated		
										UnitedHealthcare Global Medical (UK)					
			98-1101521				FrontierMEDEX Limited	IRQ	NIA	Limited	Ownership	100.000	UnitedHealth Group Incorporated		
		00000	. 33-1219808				FrontierMEDEX US, Inc.	DE	NI A	FMG Holdings, LLC	Ownership		UnitedHealth Group Incorporated		
			. 52-2230470				FrontierMEDEX, Inc.	MN	NIA	FrontierMEDEX US, Inc.	Ownership		UnitedHealth Group Incorporated		
			63-0833765 62-1488653				Gadsden Surgery Center, LLC	DE	NIA	SC Affiliates, LLC	Ownership		UnitedHealth Group Incorporated		
			62-1488653				Gadsden Surgery Center, Ltd.	AL	NIA	Gadsden Surgery Center, LLC SCA-Northeast Georgia Health, LLC	Ownership Ownership		UnitedHealth Group Incorporated UnitedHealth Group Incorporated		1
			37-0920164				Gainesville Surgery Center, L.P gethealthinsurance.com Agency Inc	IN	NIA	Golden Rule Financial Corporation	Ownership		UnitedHealth Group Incorporated		
			65-1025514				Gladiolus Surgery Center, L.L.C.	FL	NIA	SCA-Gladiolus. LLC	Ownership		UnitedHealth Group Incorporated		4
			62-1601450				Glenwood-SC. Inc.	FL	NIA NIA	SCA-Gladiolus, LLC	Ownership	100.000	UnitedHealth Group Incorporated		
			20-3420886				Golden Outlook. Inc.	CA	NIA	Collaborative Care Holdings, LLC	Ownership	100.000	UnitedHealth Group Incorporated		
			37-0855360				Golden Rule Financial Corporation		NIA.	UnitedHealth Group Incorporated	Ownership	100.000	UnitedHealth Group Incorporated		
0707 Unit	edHealth Group Incorporated	62286	37-6028756	3057283			Golden Rule Insurance Company	IN	IA	Golden Rule Financial Corporation	Ownership	100.000	UnitedHealth Group Incorporated		
		00000	33-0529450				Golden Triangle Surgicenter, L.P.	CA	NIA	Surgery Centers-West Holdings, LLC	Ownership	71.000	UnitedHealth Group Incorporated		1
		00000	01-0619096				Grove Place Surgery Center, L.L.C.	FL	NIA	SCA-Grove Place. LLC	Ownership	52.580	UnitedHealth Group Incorporated		1
			75-2196224				Guardian Health Systems Limited Partnership	OK	NIA	BriovaRx Infusion Services, Inc.	Ownership	.99.950	UnitedHealth Group Incorporated		
		00000	75-2196224				Guardian Health Systems Limited Partnership .	0K	NI A	AxelaCare Health Solutions, LLC	Ownership		UnitedHealth Group Incorporated		
			98-0213198				H&W Indemnity (SPC), Ltd	CYM	NIA	UnitedHealth Group Incorporated	Ownership	100.000	UnitedHealth Group Incorporated		
		00000	. 26-1227494				H.I. Investments Holding Company, LLC	DE	NI A	Health Inventures, LLC	Ownership		UnitedHealth Group Incorporated		
<u></u> 0707 Unit	edHealth Group Incorporated		. 35-1279304				Harken Health Insurance Company	WI	IA	UnitedHealthcare, Inc	Ownership	100.000	UnitedHealth Group Incorporated		
							Hartford Surgery Center, LLC	CT	NIA	SunSurgery, LLC	Ownership		UnitedHealth Group Incorporated		
			23-2171049				Health Business Systems, Inc.	PA	NIA	OptumRx Administrative Services, LLC	Ownership	100.000	UnitedHealth Group Incorporated		
			20-5944768				Health Inventures Employment Solutions, LLC .	DE	NIA	Health Inventures, LLC	Ownership		UnitedHealth Group Incorporated		
0707 Unit	edHealth Group Incorporated		04-3723090 13-3584296				Health Inventures, LLC Health Net Insurance of New York, Inc	DE NY	NIA	SC Affiliates, LLC Oxford Health Plans LLC	Ownership		UnitedHealth Group Incorporated UnitedHealth Group Incorporated	·	
	edHealth Group Incorporated		98-0153069				Health Net Services (Bermuda) Ltd	BMU	IA NIA	Oxford Health Plans LLC	Ownership		UnitedHealth Group Incorporated		
0707 Unit	edHealth Group Incorporated		88-0201035				Health Plan of Nevada, Inc.	NV	NIA	Sierra Health Services. Inc.	Ownership	100.000	UnitedHealth Group Incorporated		
	eunearth droup mcorporateu		98-1098167				Health Technology Analysts Pty Limited		NIA	OptumInsight. Inc.	Ownership	100.000	UnitedHealth Group Incorporated		
		00000	95-4763349				HealthAllies. Inc.	DE	NIA	OptumHealth Holdings, LLC	Ownership	100.000	UnitedHealth Group Incorporated		
			77-0693060				Healthcare Solutions, Inc	DE	NIA	OptumRx Administrative Services, LLC	Ownership	100.000	UnitedHealth Group Incorporated		
		00000	84-1472832				Highlands Ranch Healthcare, LLC		NIA.	Urgent Care MSO, LLC	Ownership	100.000	UnitedHealth Group Incorporated		1
			93-1103256				Home Care I.V. of Bend, LLC		NIA	SCP Specialty Infusion, LLC	Ownership	100.000	UnitedHealth Group Incorporated		
			27-0668812				Home Infusion with Heart, LLC	NE	NIA	BriovaRx Infusion Services, Inc.	Ownership	100.000	UnitedHealth Group Incorporated		
			20-8910978				Hospice Inspiris Holdings, Inc.	TN	NIA	Inspiris, Inc.	Ownership	100.000	UnitedHealth Group Incorporated		
										Esho — Empresa de Serviços Hospitalares					
· ·		00000	98-1286038				Hospitais Associados de Pernambuco Ltda	BRA	NI A	S.A	Ownership		UnitedHealth Group Incorporated		2
										Amil Assistência Médica Internacional S.A.					
		00000	. 98-1111920				Hospital Alvorada de Taguatinga Ltda	BRA	NI A		Ownership		UnitedHealth Group Incorporated		
			98-1111920				Hospital Alvorada de Taguatinga Ltda.	BRA	NIA	Bosque Medical Center Ltda.	Ownership		UnitedHealth Group Incorporated		

1	2	3	4	5	6	7	8	9	10	11	12	13	14	15	16
											Туре	lf			
											of Control	Control			
											(Ownership,	is		ls an	
						Name of Securities			Relation-		Board,	Owner-		SCA	
						Exchange		Domi-	ship		Management,	ship		Filing	
		NAIC				if Publicly Traded	Names of	ciliary	to		Attorney-in-Fact,	Provide		Re-	
Group		Company	ID	Federal		(U.S. or	Parent, Subsidiaries	Loca-	Reporting	Directly Controlled by	Influence.	Percen-	Ultimate Controlling	auired	2
Code	Group Name	Code	Number	RSSD	CIK	International)	Or Affiliates	tion	Entity	(Name of Entity/Person)	Other)	tage	Entity(ies)/Person(s)	(Y/N)	
0000	Croup Humo	0000	Humbol	ROOD	0	internationaly	Of / trindtoo	uon	Entry	Esho — Empresa de Servicos Hospitalares	Guidij	lage		(1/14)	
		00000	98-1310065				Hospital de Clínicas de Jacarepaguá Ltda	BRA	NIA	S.A.	Ownership	100,000			
										Cemed Care - Empresa de Atendimento Clínico	owner on p				
			98-1310065				Hospital de Clínicas de Jacarepaguá Ltda	BRA	NIA	Geral Ltda.	Ownership	0.000	UnitedHealth Group Incorporated		
										Esho — Empresa de Serviços Hospitalares					
		00000	98-1284950				Hospital Maternidade Promater Ltda.	BRA	NI A	S.A.	Ownership		UnitedHealth Group Incorporated		
			98-1284950				Hospital Maternidade Promater Ltda.	BRA	NIA	Seisa Serviços Integrados de Saúde Ltda	Ownership		UnitedHealth Group Incorporated		
										Esho — Empresa de Serviços Hospitalares					
		00000	98-1328324				Hospital Samaritano de São Paulo Ltda.	BRA	NI A	S.A	Ownership	100.000	UnitedHealth Group Incorporated		
		00000	98-1328324				Hospital Samaritano de São Paulo Ltda	BRA	NI A	Hospital Alvorada de Taguatinga Ltda	Ownership		UnitedHealth Group Incorporated		
		00000	98-1332673				Hospital Santa Helena S.A.	BRA	NIA	Elual Participações S.A	Ownership	65.210	UnitedHealth Group Incorporated		
										Esho — Empresa de Serviços Hospitalares					
		00000	98-1332673				Hospital Santa Helena S.A.	BRA	NI A	S.A	Ownership		UnitedHealth Group Incorporated		
		00000	26-2912304		0001441730		Humedica, Inc.	DE	NI A	United HealthCare Services, Inc	Ownership		UnitedHealth Group Incorporated		
		00000	36-4331825				Hygeia Corporation	DE	NI A	UnitedHealth International, Inc	Ownership		UnitedHealth Group Incorporated		
		00000	98-1099968				Hygeia Corporation	CAN	NI A	UnitedHealth Group International L.P.	Ownership		UnitedHealth Group Incorporated		
		00000					Imed Star — Serviços de Desempenho			Optum Health & Technology Serviços do		100,000			
		00000					Organizacional Ltda Imed Star — Servicos de Desempenho	BRA	NI A	Brasil Ltda.	Ownership		UnitedHealth Group Incorporated		
		00000					Imed Star — Serviços de Desempenno Organizacional Ltda.	BRA	NIA		Ownership	0.000	In the distribution of the second sec		
			75-2574317				Impel Consulting Experts, L.L.C.	BHA	NIA	UHG Brasil Participações S.A Impel Management Services, L.L.C	Ownership		UnitedHealth Group Incorporated UnitedHealth Group Incorporated		
			75-2574317				Impel Management Services, L.L.C.	TX		USMD Holdings, Inc.	Ownership	100.000	UnitedHealth Group Incorporated		
			62-1484043				Indian River Surgery Center, Ltd.	FL		Surgery Center of Vero Beach, Inc.	Ownership		UnitedHealth Group Incorporated		
			26-0711388				Indian River Surgery Properties, LLC,	FL	NIA	Surgery Center of Vero Beach, Inc.	Ownership	100.000	UnitedHealth Group Incorporated		
			47-0941801				Infusource, LLC	CA		SCP Specialty Infusion, LLC	Ownership	100.000			
		00000	62-1641102				Ingram & Associates, LLC	TN	NIA	Optum360. LLC	Ownership	100.000	UnitedHealth Group Incorporated		
			33-0018673				Inland Surgery Center, L.P.	CA	NIA	Redlands Ambulatory Surgery Center	Ownership	51.000	UnitedHealth Group Incorporated		6
			88-0482274				inPharmative. Inc.	NV	NIA	Catamaran Health Solutions, LLC	Ownership	100.000	UnitedHealth Group Incorporated		
		00000	13-4138668				INSPIRIS of New York IPA, Inc.	NY	NI A	Inspiris, Inc.	Ownership		UnitedHealth Group Incorporated		
			13-4138665				INSPIRIS of New York Management, Inc.	NY	NIA	Inspiris, Inc.	Ownership		UnitedHealth Group Incorporated		
			26-2885572				INSPIRIS of Texas Physician Group	TX	NI A	Inspiris Services Company	Ownership		UnitedHealth Group Incorporated		
		00000	26-0683057				Inspiris Services Company	TN	NIA	Inspiris, Inc.	Ownership		UnitedHealth Group Incorporated		
		00000	33-0766366				Inspiris, Inc.	DE	NI A	Collaborative Care Holdings, LLC	Ownership		UnitedHealth Group Incorporated		
		00000	84-1068914		-		InterCare Health Plans, Inc.	C0	NI A	CNIC Health Solutions, Inc.	Ownership	100.000	UnitedHealth Group Incorporated		
							International Psychological Services Pty			Optum Health & Technology (Australia) Pty		100.005			
		00000	98-1097022		-		Limited	AUS	NI A	Ltd	Ownership	100.000	UnitedHealth Group Incorporated		
		00000					IRX Financing I LLC	DE	NI A	OptumRx Administrative Services, LLC	Ownership		UnitedHealth Group Incorporated		
		00000	32-0409538				Lifeprint Accountable Care Organization, LLC	DE	NUA	Callaborativo Caro Haldingo 110	Ownership.	100.000	UnitedHealth Group Incorporated		
			45-3143218				Lifeprint East. Inc.	DE		Collaborative Care Holdings, LLC Collaborative Care Holdings, LLC	Ownership	100.000	UnitedHealth Group Incorporated		
			27-2309024		-		Lifeprint East, Inc.			Collaborative Care Holdings, LLC Collaborative Care Holdings, LLC	Ownership	100.000	UnitedHealth Group Incorporated		
							Logistics Health, Inc.			OptumHealth Holdings, LLC	Ownership		UnitedHealth Group Incorporated		
					-		Lotten-Eyes Oftalmologia Clinica e Cirurgica	11		op commoar (II Invitallys, LLC	omiorality			[
			98-1337963				Ltda.	BRA	NIA	Hospital Alvorada de Taguatinga Ltda	Ownership	100.000	UnitedHealth Group Incorporated		
							Lotten-Eyes Oftalmologia Clinica e Cirurgica			Esho — Empresa de Servicos Hospitalares	•		and the second of the second s	-	
			98-1337963				Ltda.	BRA	NIA	S.A.	Ownership	0.000	UnitedHealth Group Incorporated		
			62-1179566				Louisville S.C., Ltd.	KY.		Surgery Center of Louisville, LLC	Ownership	51.000	UnitedHealth Group Incorporated		1
		00000	62-1179538				Louisville-SC Properties, Inc.	КҮ		SC Affiliates, LLC	Ownership		UnitedHealth Group Incorporated		
							Loyola Ambulatory Surgery Center at Oakbrook,								
		00000	36-4119519				Inc	IL	NI A	ASC Network, LLC	Ownership		UnitedHealth Group Incorporated		
		00000	98-1137620				Lusíadas - Parcerias Cascais, S.A	PRT		Lusíadas, SGPS, S.A	Ownership		UnitedHealth Group Incorporated		
		00000	98-1139095				Lusíadas A.C.E	PRT	NI A	Lusíadas, SGPS, S.A	Ownership		UnitedHealth Group Incorporated		
		00000	98-1139095				Lusíadas A.C.E.	PRT	NI A	Lusíadas, S.A	Ownership		UnitedHealth Group Incorporated		
		00000	98-1139095			<u></u>	Lusíadas A.C.E.	PRT	NI A	Lusíadas - Parcerias Cascais, S.A	Ownership		UnitedHealth Group Incorporated		

<u> </u>	_		-		-	_			-						
1	2	3	4	5	6	7	8	9	10	11	12	13	14	15	16
											Туре	lf			
											of Control	Control			
											(Ownership,	is		ls an	
						Name of Securities			Relation-		Board.	Owner-		SCA	
						Exchange		Domi-	ship		Management,	ship		Filing	
		NIAIO					N f					p-			
-		NAIC	-			if Publicly Traded	Names of	ciliary	to		Attorney-in-Fact,	Provide		Re-	-
Group		Company	ID	Federal		(U.S. or	Parent, Subsidiaries	Loca-	Reporting	Directly Controlled by	Influence,	Percen-	Ultimate Controlling	quired?	
Code	Group Name	Code	Number	RSSD	CIK	International)	Or Affiliates	tion	Entity	(Name of Entity/Person)	Other)	tage	Entity(ies)/Person(s)	(Y/N)	*
		00000	98-1139089				Lusíadas, S.A.	PRT	NIA	Lusíadas, SGPS, S.A.	Ownership	100.000	UnitedHealth Group Incorporated		
		00000	98-1138570				Lusíadas, SGPS, S.A.	PRT	NI A	Amil International	Ownership		UnitedHealth Group Incorporated		
			52-2129787				MAMSI Insurance Resources, LLC	MD	NIA	OneNet PPO, LLC	Ownership	100.000	UnitedHealth Group Incorporated		
0707	UnitedHealth Group Incorporated		52-1803283				MAMSI Life and Health Insurance Company	MD	IA	United HealthCare Services, Inc.	Ownership	100.000	UnitedHealth Group Incorporated		
		00000	14-1782475				Managed Physical Network, Inc.	NY	NIA	OptumHealth Care Solutions, LLC	Ownership	100.000	UnitedHealth Group Incorporated		
			20-2880404				March Holdings, Inc.	CA.	NIA	Specialty Benefits, LLC	Ownership.	_100.000	UnitedHealth Group Incorporated		
			20-3042852				March Vision Care, Inc.	CA	IA	March Holdings, Inc.	Ownership	100.000	UnitedHealth Group Incorporated		
			26-2601943				Marin Surgery Holdings, Inc.	DE	NIA	SC Affiliates, LLC	Ownership	_100.000	UnitedHealth Group Incorporated		
			52-1456812				Maryland Ambulatory Centers		NIA	Maryland-SCA Centers, LLC	Ownership		UnitedHealth Group Incorporated		1
			52-1401791				Maryland-SCA Centers, LLC		NIA	SC Affiliates. LLC	Ownership	100.000	UnitedHealth Group Incorporated		
			43-1967820				Mat-Rx Development, L.L.C.		NIA	USMD Inc.	Ownership	100.000	UnitedHealth Group Incorporated		
			10 100/020				Mat-Rx Fort Worth GP, L.L.C.		NIA	Mat-Rx Development, L.L.C.	Ownership		UnitedHealth Group Incorporated		
			62-1600267				Malanzia Cureany Cantar I D		NIA	SCA-Eugene. Inc.	Ownership		UnitedHealth Group Incorporated		
			02-1000207				McKenzie Surgery Center, L.P.		NIA	North American Medical Management	ownersnip		Unitednearth Group Incorporated		
		00000	40 1741504				ND 0 Les	~	NIL A		0 mmmh i	100,000			
0707	In the lab One of the second of the		42-1741594				MD Ops, Inc MD-Individual Practice Association. Inc	CA	NIA IA	California, Inc.	Ownership		UnitedHealth Group Incorporated		
	UnitedHealth Group Incorporated	96310	52-1169135				MD-Individual Practice Association, Inc	MD	IA	United HealthCare Services, Inc.	Ownership		UnitedHealth Group Incorporated		
										Optum Health & Technology Serviços do		100.000			
		00000					Medalliance Net Ltda.	BRA	NIA	Brasil Ltda.	Ownership		UnitedHealth Group Incorporated		
		00000					Medalliance Net Ltda.	BRA	NI A	UHG Brasil Participações S.A.	Ownership		UnitedHealth Group Incorporated		
			52-2178531				MEDEX Insurance Services, Inc.	MD	NI A	FrontierMEDEX, Inc.	Ownership		UnitedHealth Group Incorporated		
			20-3824377				MedExpress Development, LLC	FL	NI A	Urgent Care MSO, LLC	Ownership		UnitedHealth Group Incorporated		
		00000	82-0631738				MedExpress Urgent Care New Hampshire, Inc	NH	NI A	Urgent Care Holdings, Inc	Ownership		UnitedHealth Group Incorporated		
							MedExpress Urgent Care of Boynton Beach, LLC								
			20-2545363					FL	NI A	MedExpress Development, LLC	Ownership		UnitedHealth Group Incorporated		
		00000					MedExpress Urgent Care, Inc Ohio	OH	NI A	Urgent Care Holdings, Inc	Ownership		UnitedHealth Group Incorporated		
0707	UnitedHealth Group Incorporated		20-3391186				Medica Health Plans of Florida, Inc.	FL	IA	United HealthCare Services, Inc	Ownership		UnitedHealth Group Incorporated		
0707	UnitedHealth Group Incorporated	12155	01-0788576				Medica HealthCare Plans, Inc.	FL	IA	United HealthCare Services, Inc.	Ownership		UnitedHealth Group Incorporated		
		00000	75-2566987				Medical Clinic of North Texas PLLC	TX	NIA	USMD Affiliated Services	Ownership	100.000	UnitedHealth Group Incorporated		
			26-0636717				Medical Surgical Centers of America, Inc	DE	NI A	ASC Network, LLC	Ownership		UnitedHealth Group Incorporated		
			32-0037402				Medical Transportation Services, LLC	FL	NIA	United HealthCare Services, Inc.	Ownership	100.000	UnitedHealth Group Incorporated		
			75-2515691				MedSynergies, LLC	DE	NI A	Mustang Razorback Holdings, Inc.	Ownership		UnitedHealth Group Incorporated		
			58-2101921				Melbourne Surgery Center, LLC	GA.	NIA	Surgical Care Partners of Melbourne, LLC	Ownership	100.000	UnitedHealth Group Incorporated		
			62-1590322				Memphis-SC, LLC		NIA	SCA-Shelby Development Corp.	Ownership.	100.000	UnitedHealth Group Incorporated		
			62-1590324				Memphis-SP, LLC	TN	NIA	Shelby Surgery Properties, Inc.	Ownership		UnitedHealth Group Incorporated		
			59-3392313				Metro I Stone Management, Ltd.	TX.	NIA	USMD Inc.	Ownership.	60.000	UnitedHealth Group Incorporated		2
			52-2303928				Metropolitan Medical Partners, LLC	MD	NIA	SCA-Chevy Chase, LLC	Ownership	59.350	UnitedHealth Group Incorporated		1
			27-2252446				MHC Real Estate Holdings, LLC	CA	NIA	Monarch Management Services, Inc.	Ownership	100.000	UnitedHealth Group Incorporated		
			27-2439806				Mississippi Surgery Holdings, LLC		NIA	SCA Surgery Holdings, LLC	Ownership	100.000	UnitedHealth Group Incorporated		
			100000				Mississippi Surgical Center Limited			son serger, norunigo, LLO	sand on p		enteenourth aroup moorporatou		
			62-1417391				Partnership	MS	NIA	Mississippi Surgery Holdings, LLC	Ownership	59.000	UnitedHealth Group Incorporated		1
			46-3949765				MN Waypoint Sports Physical Therapy, Inc		NIA	Orthology, Inc.	Ownership		UnitedHealth Group Incorporated		
							Mobile Medical Professionals, Inc.		NIA	TeamMD Iowa, Inc.	Ownership		UnitedHealth Group Incorporated		
			31-1191553				Modern Medical, Inc.		NIA	Healthcare Solutions, Inc.	Ownership		UnitedHealth Group Incorporated		
		00000	45-3142852				Monarch Management Services, Inc.	DE	NIA	Collaborative Care Holdings, LLC	Ownership		UnitedHealth Group Incorporated		
		00000	00 1500010				MSLA Management LLC	DE	NIA	Logistics Health, Inc.	Ownership		UnitedHealth Group Incorporated		
		00000	62-1506649				Mt. Pleasant Surgery Center, L.P	TN	NI A	SCA-Mt. Pleasant, LLC	Ownership		UnitedHealth Group Incorporated		
			00 1005 105							Esho — Empresa de Serviços Hospitalares					
			98-1285432				Multiangio Ltda.	BRA	NI A	S.A	Ownership		UnitedHealth Group Incorporated		
			20-4209261				Muskogee Surgical Investors, LLC	DE	NI A	Surgery Center of Muskogee, LLC	Ownership		UnitedHealth Group Incorporated		1
			47-1935798				Mustang Razorback Holdings, Inc	DE	NI A	OptumInsight, Inc	Ownership		UnitedHealth Group Incorporated		
			20-3236839				NAMM Holdings, Inc.	DE	NI A	Aveta Inc	Ownership		UnitedHealth Group Incorporated		
				1	1		Nashville-SCA Surgery Centers, Inc.		NIA	SC Affiliates. LLC	Ownership	100.000	UnitedHealth Group Incorporated	1	1
			62-1468431						NI A						
0707	UnitedHealth Group Incorporated		62-1468431 76-0196559				National Pacific Dental, Inc.	TX DE	INTA	Dental Benefit Providers, Inc.	Ownership	100.000	UnitedHealth Group Incorporated		

1	2	3	4	F	e	7	0	0	10	11	12	13	14	15	16
1	2	3	4	э	0	'	0	9	10	11			14	15	10
											Туре	lf			
											of Control	Control			
											(Ownership,	is		ls an	
						Name of Securities			Relation-		Board.	Owner-		SCA	
						Exchange		Domi-	ship		Management,	ship		Filing	
								-							
		NAIC				if Publicly Traded	Names of	ciliary	to		Attorney-in-Fact,	Provide		Re-	
Group		Company	ID	Federal		(U.S. or	Parent, Subsidiaries	Loca-	Reporting	Directly Controlled by	Influence,	Percen-	Ultimate Controlling	quired?	•
Code	Group Name	Code	Number	RSSD	CIK	International)	Or Affiliates	tion	Entity	(Name of Entity/Person)	Other)	tage	Entity(ies)/Person(s)	(Y/N)	*
		00000	68-0293690			,	National Surgery Centers-Santa Monica, LLC	DE	NIA	National Surgery Centers, LLC	Ownership	100.000	UnitedHealth Group Incorporated	. /	
0707 Un i	itedHealth Group Incorporated		65-0996107				Neighborhood Health Partnership, Inc.	FL	IA	UnitedHealthcare. Inc.	Ownership	100.000	UnitedHealth Group Incorporated		
		00000	20-4755277				Netwerkes, LLC	TN		Payment Resolution Services, LLC	Ownership	100.000	UnitedHealth Group Incorporated		
			46-3584152				Nevada Medical Services LLC	NV		Collaborative Care Services, Inc.	Ownership		UnitedHealth Group Incorporated		
0707			88-0228572				Nevada Medical Services LLC	NV		Dental Benefit Providers. Inc.		100.000	UnitedHealth Group Incorporated		
0707 Uni	itedHealth Group Incorporated	95/58	88-0228572						IA	Dental Benefit Providers, Inc.	Ownership		UnitedHealth Group Incorporated		
							North American Medical Management - Illinois								
		00000	36-3984647				Inc	. I L	NIA	NAMM Holdings, Inc	Ownership	100.000	UnitedHealth Group Incorporated		
							North American Medical Management California,								
			33-0673955				Inc	TN	NIA	NAMM Holdings, Inc.	Ownership		UnitedHealth Group Incorporated		
		00000	88-0245121				Northern Nevada Health Network, Inc	NV	NI A	Sierra Health Services, Inc.	Ownership		UnitedHealth Group Incorporated		
			63-1240726				Northern Rockies Surgery Center, L.P.	TN	NIA	Northern Rockies Surgicenter, Inc.	Ownership	51.000	UnitedHealth Group Incorporated		1
			81-0399251	1			Northern Rockies Surgicenter, Inc.	MT		National Surgery Centers, LLC	Ownership	100.000	UnitedHealth Group Incorporated		1
			37-1007387				Northwest Surgicare, LLC			Surgery Center Holding, LLC	Ownership		UnitedHealth Group Incorporated		
		00000	07-1007007				Northwest Surgicare, Ltd., an IL Limited			Surgery center norunny, LLC	ownership		on teulearth droup meorporated		
			75-2494046		1			IL	NIA	Northwest Surgicare, LLC	Ownership		UnitedHealth Group Incorporated	1	1
							Partnership NSC Favetteville. LLC								
			56-1754480					DE		National Surgery Centers, LLC	Ownership		UnitedHealth Group Incorporated		
			56-1775016				NSC Greensboro, LLC	DE		National Surgery Centers, LLC	Ownership	100.000	UnitedHealth Group Incorporated		
			36-4210296				NSC Lancaster, LLC	DE		National Surgery Centers, LLC	Ownership		UnitedHealth Group Incorporated		
		00000					NSC Sarasota, Inc.	DE	NI A	National Surgery Centers, LLC	Ownership		UnitedHealth Group Incorporated		
		00000	91-1553479				NSC Seattle, Inc.	WA	NIA	National Surgery Centers, LLC	Ownership		UnitedHealth Group Incorporated		
			33-0812824				NSC Upland, LLC	DE	NI A	National Surgery Centers, LLC	Ownership		UnitedHealth Group Incorporated		
							Nutritional/Parenteral Home Care of								
		00000	63-0964525				Huntsville, Inc.	AL	NIA	Nutritional/Parenteral Home Care, Inc	Ownership		UnitedHealth Group Incorporated		
			63-1284325				Nutritional/Parenteral Home Care, Inc.	AL	NIA	Ambient Healthcare, Inc.	Ownership	100.000	UnitedHealth Group Incorporated		
			46-5025690				NYSCA. LLC	NY		Surgical Care Affiliates, LLC	Ownership		UnitedHealth Group Incorporated		
			52-2129786				OneNet PPO. LLC	NT		UnitedHealthcare Insurance Company	Ownership	100.000	UnitedHealth Group Incorporated		
0707 Un i	itedHealth Group Incorporated	96940	52-1518174				Optimum Choice, Inc.	MD		United HealthCare Services, Inc.	Ownership	100.000	UnitedHealth Group Incorporated		
		00000	47-0858534	3202702			Optum Bank, Inc	UT		OptumHealth Financial Services, Inc	Ownership	100.000	UnitedHealth Group Incorporated		
		00000	36-3437660				Optum Biometrics, Inc	IL		OptumHealth Care Solutions, LLC	Ownership	100.000	UnitedHealth Group Incorporated		
			37-1782217		0001641013		Optum Clinics Holdings, Inc	DE		Collaborative Care Holdings, LLC	Ownership	97.200	UnitedHealth Group Incorporated		
		00000	38-3969193				Optum Clinics Intermediate Holdings, Inc	DE	NI A	Optum Clinics Holdings, Inc.	Ownership		UnitedHealth Group Incorporated		
		00000					Optum Digital Health Holdings, LLC	DE	NI A	Alere Wellbeing, Inc.	Ownership	100.000	UnitedHealth Group Incorporated		
							Optum Global Finance (Ireland) Unlimited								
		00000	98-1325466				Company	IRL	NIA	Optum Global Solutions (Ireland) Limited	Ownership	100.000	UnitedHealth Group Incorporated		
1 1							Optum Global Solutions (India) Private				· · · · · · · · · · · · · · · · · · ·				
		00000	98-1103015				Limited	IND	NIA	Optum Global Solutions International B.V.	Ownership	99,900	UnitedHealth Group Incorporated	1	1
				1			Optum Global Solutions (India) Private								· · · · · · · · · · · · · · · · · · ·
			98-1103015				Limited	IND	NIA	UnitedHealth International, Inc	Ownership		UnitedWealth Group Incorporated		
		00000	61 060 13						NIA	UnitedHealth International, Inc UnitedHealthcare International II S.á r.I.	ownersnip		UnitedHealth Group Incorporated		
		00000	00 4007004		1			101		uniteumeaithcare international il S.a f.l.		100.000		1	
			98-1307821				Optum Global Solutions (Ireland) Limited	IRL	NIA		Ownership		UnitedHealth Group Incorporated		
			98-1097776				Optum Global Solutions (Philippines), Inc	PHL	NIA	Optum Global Solutions International B.V	Ownership		UnitedHealth Group Incorporated		
			98-1201187				Optum Global Solutions International B.V	NLD	NI A	Optum Technology, Inc.	Ownership		UnitedHealth Group Incorporated		
		00000	04-3574101				Optum Government Solutions, Inc	DE	NIA	OptumInsight, Inc	Ownership		UnitedHealth Group Incorporated		
					1		Optum Health & Technology (Australia) Pty Lt							1	1
		00000	98-1185943					AUS	NIA	Optum UK Solutions Group Limited	Ownership		UnitedHealth Group Incorporated		
				1	1		Optum Health & Technology (India) Private				· · · · · · · · · · · · · · · · · · ·			1	1
		00000	98-1095799				Limited	IND	NIA	OptumHealth International B.V.	Ownership	99,996	UnitedHealth Group Incorporated	1	1
							Optum Health & Technology (India) Private				P				
		00000	98-1095799		1		Limited	IND	NIA	United Behavioral Health	Ownership	0.004	UnitedHealth Group Incorporated	1	1
											omoron/p		on touroarth or oup moor porated		
		00000	00 1007000		1		Optum Health & Technology (Singapore) Pte.	000	NUA	O-tumbles the Internetions L.D.V	Queenebia	100,000		1	
			98-1097886				Ltd.	SGP		OptumHealth International B.V.	Ownership		UnitedHealth Group Incorporated		
			98-1095879 20-2149493				Optum Health & Technology (UK) Limited Optum Health & Technology (US), LLC	GBR MO		Optum UK Solutions Group Limited United Behavioral Health	Ownership	100.000	UnitedHealth Group Incorporated UnitedHealth Group Incorporated		
1 1		00000													

4	0	3	4	5		7	8	0	10	11	12	13	14	15	16
1	2	3	4	5	0	/	0	9	10	11		IS	14	15	10
											Туре				
											of Control	Control			
											(Ownership,	is		ls an	
					Name of	Securities			Relation-		Board,	Owner-		SCA	
								Dami							
						ange		Domi-	ship		Management,	ship		Filing	
		NAIC			if Publicl	y Traded	Names of	ciliary	to		Attorney-in-Fact,	Provide		Re-	
Group		Company	ID	Federal	(U.S	S. or	Parent, Subsidiaries	Loca-	Reporting	Directly Controlled by	Influence,	Percen-	Ultimate Controlling	quired?	?
Code	Group Name	Code	Number	RSSD	CIK Interna	ational)	Or Affiliates	tion	Entity	(Name of Entity/Person)	Other)	tage	Entity(ies)/Person(s)	(Y/N)	*
0000	Croup Hame	0000	Hambol	TROOD			Optum Health & Technology Holdings (US), LLC	uon	Linuty	(Rune of Enaly/Ferein)	outer)	lage		(1/14)	
		00000	43-1747235				optum nearth a rechnology norunngs (05), ELC	110	NLA	On turn line	Ownership	100,000	United last the Crown Incorrected		
							O the line lite 0 Technology Organized de Darriel	MO	NI A	Optum, Inc	ownership		. UnitedHealth Group Incorporated		
							Optum Health & Technology Serviços do Brasil								
		00000	98-1184561				Ltda.	BRA	NI A	Optum Global Solutions International B.V.	Ownership		UnitedHealth Group Incorporated		
							Optum Health & Technology Serviços do Brasil								
		00000	98-1184561				Ltda.	BRA	NI A	OptumInsight, Inc	Ownership		UnitedHealth Group Incorporated		
		00000	98-1276517				Optum Health and Technology FZ-LLC	ARE	NIA	Optum Global Solutions International B.V.	Ownership		UnitedHealth Group Incorporated		
										Optum Health & Technology Holdings (US),					
			98-1097921				Optum Health Services (Canada) Ltd.	CAN	NIA	LLC	Ownership	100.000	UnitedHealth Group Incorporated		
			98-1147355				Optum Health Solutions (UK) Limited	GBR	NIA	Optum UK Solutions Group Limited	Ownership	100.000	UnitedHealth Group Incorporated		
			58-2068880		0001460656		Optum Healthcare of Illinois, Inc.	GA	NIA	Optum Women's and Children's Health, LLC	Ownership	100.000	UnitedHealth Group Incorporated		
			20-0212381				Optum Hospice Pharmacy Services, LLC	DE	NIA	Catamaran Health Solutions, LLC	Ownership	100.000	UnitedHealth Group Incorporated		
0707	UnitedHealth Group Incorporated		31-0628424				Optum Insurance of Ohio, Inc.	0L	IA	OptumRx PBM of Maryland, LLC	Ownership	100.000	UnitedHealth Group Incorporated		
	Unitedmeanth Group Incorporated		46-4734521				Optum Insurance of Onto, Inc.	DE	NIA	Optum Labs. Inc.	Ownership		UnitedHealth Group Incorporated		
		00000	98-1249178				Optum Labs International (UK) Ltd	GBR	NI A	Optum, Inc	Ownership	100.000	UnitedHealth Group Incorporated		
		00000	46-1615964				Optum Labs, Inc	DE	NI A	Optum, Inc	Ownership		UnitedHealth Group Incorporated		
		00000	98-1209730				Optum Life Sciences (Canada) Inc.	CAN	NI A	OptumInsight Life Sciences, Inc.	Ownership		UnitedHealth Group Incorporated		
							Optum Management Consulting (Shanghai) Co.,			Optum Health & Technology Holdings (US),					
			98-1098190				Ltd.	CHN	NIA	LLC	Ownership	100.000	UnitedHealth Group Incorporated		
							Optum Nevada Accountable Care Organization			-					
		00000	90-1001805					DE	NIA	Collaborative Care Holdings, LLC	Ownership	100.000	UnitedHealth Group Incorporated		
							Optum Palliative and Hospice Care of								
		00000	20-8911466				Pennsylvania, Inc.	TN	NIA	Hospice Inspiris Holdings, Inc	Ownership	100,000	UnitedHealth Group Incorporated		
							Optum Palliative and Hospice Care of Texas.	11%	NI A	hospice inspirits horunigs, inc.	owner simp		on teunearth droup moorporateu		
								-							
		00000	. 20-8911303				Inc	TN	NI A	Hospice Inspiris Holdings, Inc.	Ownership		UnitedHealth Group Incorporated		
		00000	30-0226127				Optum Palliative and Hospice Care, Inc	DE	NIA	Collaborative Care Holdings, LLC	Ownership		UnitedHealth Group Incorporated		
			20-4581265				Optum Public Sector Solutions, Inc	DE	NI A	OptumInsight, Inc	Ownership		UnitedHealth Group Incorporated		
		00000	46-3328009				Optum Rocket, Inc.	DE	NI A	OptumInsight, Inc.	Ownership		UnitedHealth Group Incorporated		
		00000	66-0870003				Optum Services (Puerto Rico) LLC		NI A	UnitedHealthcare International III B.V	Ownership		UnitedHealth Group Incorporated		
			45-4683454				Optum Services, Inc.	DE	NI A	Optum, Inc.	Ownership		UnitedHealth Group Incorporated		
							Optum Solutions do Brasil — Tecnologia e								
							Serviços de Suporte Ltda.	BRA	NIA	Optum Global Solutions International B.V.	Ownership	100,000	UnitedHealth Group Incorporated		
							Optum Solutions do Brasil - Tecnologia e								
							Serviços de Suporte Ltda.	BRA	NIA	OptumHealth International B.V.	Ownership	0.000	UnitedHealth Group Incorporated		
										Optum Health & Technology Holdings (US),	owner sin p		on teurearth droup meorporated		
		00000	98-0644599	1			Optum Solutions UK Holdings Limited	GBR	NIA	LLC	Ownership	100,000	UnitedHealth Group Incorporated		1
												100.000			
			46-5713629				Optum Technology, Inc.	DE	NI A	Optum, Inc.	Ownership		UnitedHealth Group Incorporated		
		00000	98-1097769				Optum UK Solutions Group Limited	GBR	NI A	Optum Solutions UK Holdings Limited	Ownership		UnitedHealth Group Incorporated		
			58-2205984		0001460641		Optum Women's and Children's Health, LLC	DE	NI A	Alere Health, LLC	Ownership		UnitedHealth Group Incorporated		
		00000		3119994			Optum, Inc	DE	NI A	United HealthCare Services, Inc.	Ownership		UnitedHealth Group Incorporated		
		00000	46-3983926				Optum360 Services, Inc.	DE	NI A	Optum Rocket, Inc.	Ownership		UnitedHealth Group Incorporated		
		00000	46-3328307				Optum360, LLC	DE	NI A	Optum Rocket, Inc.	Ownership		UnitedHealth Group Incorporated		
		00000	41-1591944				OptumHealth Care Solutions, LLC	DE	NIA	OptumHealth Holdings, LLC	Ownership	100.000	UnitedHealth Group Incorporated		
			47-0858530				OptumHealth Financial Services. Inc.	DE	NIA	OptumHealth Holdings, LLC	Ownership	100.000	UnitedHealth Group Incorporated		
			47-1192395				OptumHealth Holdings, LLC	DE	NIA	Optum, Inc.	Ownership	100.000	UnitedHealth Group Incorporated		
							OptumHealth International B.V.		NIA	Optum, Inc.	Ownership		UnitedHealth Group Incorporated		
									NIA	Optum, Inc.	Ownership	100.000			
			04.0000745				OptumInsight Holdings, LLC	DE					UnitedHealth Group Incorporated		
							OptumInsight Life Sciences, Inc	DE	NI A	OptumInsight, Inc.	Ownership		UnitedHealth Group Incorporated		
		00000	41-1858498				OptumInsight, Inc	DE	NI A	OptumInsight Holdings, LLC	Ownership	100.000	UnitedHealth Group Incorporated		
		00000	75-2578509		0001600762		OptumRx Administrative Services, LLC	TX		Catamaran Holdings I, LLC	Ownership		UnitedHealth Group Incorporated		
		00000	31-1728846				OptumRx Discount Card Services, LLC	DE	NI A	OptumRx PBM of Illinois, Inc.	Ownership	100.000	UnitedHealth Group Incorporated		
		00000	47-4734235				OptumRx Group Holdings, Inc.	DE	NI A	Optum, Inc.	Ownership		UnitedHealth Group Incorporated		
		00000					OptumRx Holdings, LLC	DE	NIA	Optum, Inc.	Ownership	100.000	UnitedHealth Group Incorporated		
			47-1734077				OptumRx Home Delivery of Illinois, LLC			OptumRx PBM of Illinois. Inc.	Ownership	100.000	UnitedHealth Group Incorporated	-	
							Top tuming home berrivery of fifthous, LLC	···· 1		optumits 10m 01 1111015, 100.	omici antp		on touroarth oroup moorporated		

1 1	2	3	4	5	6	7	8	q	10	11	12	13	14	15	16
	E.	Ŭ	-	0	Ŭ	,	8	5	10	11	Type	lf	17	10	10
											of Control	Control			
											(Ownership,	is		ls an	
						ne of Securities			Relation-		Board,	Owner-		SCA	
						Exchange		Domi-	ship		Management,	ship		Filing	
		NAIC			if P	ublicly Traded	Names of	ciliary	to		Attorney-in-Fact,	Provide		Re-	
Group		Company	ID	Federal		(U.S. or	Parent, Subsidiaries	Loca-	Reporting	Directly Controlled by	Influence,	Percen-	Ultimate Controlling	quired?	>
Code	Group Name	Code	Number	RSSD	CIK Ir	(enerional)	Or Affiliates	tion	Entity	(Name of Entity/Person)	Other)	tage	Entity(ies)/Person(s)	(Y/N)	*
0000	Croup Hame		34-1472211	TROOD		iternational)	OptumRx Home Delivery of Ohio, Inc.	0H	NIA	First Rx Specialty and Mail Services, LLC	Ownership	100.000	UnitedHealth Group Incorporated	(1/11)	-
			20-0151096				OptumRx NY IPA. Inc.	NY	NIA	OptumRx. Inc.	Ownership	100.000	UnitedHealth Group Incorporated		
			11-2581812		0001600760		OptumBx NF IPA, Inc	DE	NIA	OptumRx, Inc. OptumRx Administrative Services, LLC	Ownership	100.000	UnitedHealth Group Incorporated		
			88-0361447					NV	NIA	Catamaran Health Solutions, LLC	Ownership	100.000	UnitedHealth Group Incorporated		
			03-0592263		0001601641		OptumRx PBM of Maryland, LLC	NV PA	NIA NIA						
					000 160 164 1		OptumRx PBM of Pennsylvania, LLC			Catamaran of Pennsylvania, LLC	Ownership	100.000	UnitedHealth Group Incorporated		
			38-3693753				OptumRx PBM of Wisconsin, LLC		NIA	OptumRx PBM of Illinois, Inc.	Ownership	100.000	UnitedHealth Group Incorporated		
			61-1485410				OptumRx PD of Maryland, Inc.	NV		OptumRx PBM of Maryland, LLC	Ownership	100.000	UnitedHealth Group Incorporated		
			88-0373347				OptumRx Pharmacy of Nevada, Inc.	NV	NIA	Catamaran Health Solutions, LLC	Ownership	100.000	UnitedHealth Group Incorporated		
			47-3146510				OptumRx Pharmacy, Inc.	DE	NIA	OptumRx, Inc.	Ownership	100.000	UnitedHealth Group Incorporated		
			33-0441200				OptumRx, Inc.	CA	NIA	OptumRx Holdings, LLC	Ownership	100.000	UnitedHealth Group Incorporated		
			59-3125869				Orlando Center for Outpatient Surgery, L.P.	GA	NIA	Surgical Health of Orlando, Inc	Ownership	61.166	UnitedHealth Group Incorporated	.	
			46-2881462				Orthology Mid-Atlantic, Inc	DE		Orthology, Inc	Ownership	100.000	UnitedHealth Group Incorporated		
			46-2742615				Orthology, Inc	DE	NI A	UnitedHealth Group Ventures, LLC	Ownership	000.08	UnitedHealth Group Incorporated	.	
			13-3960641		0001342696		OrthoNet Holdings, Inc	DE		OptumHealth Care Solutions, LLC	Ownership		UnitedHealth Group Incorporated		
		00000	13-3818652				OrthoNet LLC	NY		OrthoNet Holdings, Inc	Ownership	100.000	UnitedHealth Group Incorporated		
			13-4025898				OrthoNet New York IPA, Inc.	NY	NI A	OrthoNet Holdings, Inc	Ownership	100.000	UnitedHealth Group Incorporated		
		00000	30-0029448				OrthoNet of the Mid-Atlantic, Inc	DE	IA	OrthoNet Holdings, Inc	Ownership	100.000	UnitedHealth Group Incorporated		
			26-2884306				OrthoNet of the South, Inc	DE	NIA	OrthoNet Holdings, Inc	Ownership	100.000	UnitedHealth Group Incorporated		
			46-1581769				OrthoNet Services, Inc.	DE	NI A	OrthoNet Holdings, Inc.	Ownership	100.000	UnitedHealth Group Incorporated		
			20-0221966				OrthoNet West, Inc.	DE	NIA	OrthoNet Holdings, Inc.	Ownership	100.000	UnitedHealth Group Incorporated		
							Outpatient Surgery Center of Hilton Head, LLC			•					
							,,,	SC	NIA	SCA-Hilton Head. LLC	Ownership	50.000	UnitedHealth Group Incorporated		1
			41-1921007				Ovations. Inc.	DE	NIA	United HealthCare Services, Inc.	Ownership	100.000	UnitedHealth Group Incorporated		
			06-1587795				Oxford Benefit Management, Inc.	CT	NIA	Oxford Health Plans LLC	Ownership	100.000	UnitedHealth Group Incorporated		
0707	UnitedHealth Group Incorporated		22-2797560				Oxford Health Insurance, Inc.	NY	IA	UnitedHealthcare Insurance Company	Ownership	100.000	UnitedHealth Group Incorporated		
	UnitedHealth Group Incorporated		06-1181201				Oxford Health Plans (CT), Inc.	CT	IA	Oxford Health Plans LLC	Ownership	100.000	UnitedHealth Group Incorporated		
	UnitedHealth Group Incorporated		22-2745725				Oxford Health Plans (NJ), Inc.	NJ	IA	Oxford Health Plans LLC	Ownership	100.000	UnitedHealth Group Incorporated		
	UnitedHealth Group Incorporated		06-1181200				Oxford Health Plans (NY), Inc.	NY	IA	Oxford Health Plans LLC	Ownership	100.000	UnitedHealth Group Incorporated		
			52-2443751				Oxford Health Plans LLC	DE	NIA	UnitedHealth Group Incorporated	Ownership	100.000	UnitedHealth Group Incorporated		
			46-3531389				P2 Lower Acquisition, LLC	DE	NIA	Progressive Enterprises Holdings, Inc	Ownership	100.000	UnitedHealth Group Incorporated		
			27-0008097				P2P Link, LLC		NIA	SRPS. LLC	Ownership	100.000	UnitedHealth Group Incorporated		
			21-0000031				PacifiCare Life and Health Insurance Company	UL		011 0, LL0	owner sin p		on tealearth aroup meorporated		
	UnitedHealth Group Incorporated	70785	35-1137395				ractificate Effe and licaten mourance company	IN	IA	United HealthCare Services, Inc	Ownership	100.000	UnitedHealth Group Incorporated		
	UnitedHealth Group Incorporated		95-2829463				PacifiCare Life Assurance Company	CO	IA	United HealthCare Services, Inc.	Ownership	100.000	UnitedHealth Group Incorporated		
	UnitedHealth Group Incorporated		93-2829403		0001225819		PacifiCare of Arizona. Inc.	AZ	IA	United HealthCare Services, Inc.	Ownership	100.000	UnitedHealth Group Incorporated		
	UnitedHealth Group Incorporated		94-326/522		0001225819		PacifiCare of Colorado. Inc.	AZ	IA IA	United HealthCare Services, Inc	Ownership Ownership	100.000	UnitedHealth Group Incorporated		
	UnitedHealth Group Incorporated		86-0875231		0001225822		PacifiCare of Nevada. Inc.	NV	IA IA	United HealthCare Services, Inc.	Ownership	100.000	UnitedHealth Group Incorporated	· [
וטוע	on teunearth group incorporated		62-1595402												1
							Paoli Ambulatory Surgery Center	DE		SCA-Paoli, LLC	Ownership		UnitedHealth Group Incorporated		
			20-4127100				Parkway Surgery Center, LLC		NIA	SCA-Hagerstown, LLC	Ownership	63.077	UnitedHealth Group Incorporated		
			63-1271644				Pasteur Plaza Surgery Center GP, Inc.	DE	NIA	ASC Network, LLC	Ownership	100.000	UnitedHealth Group Incorporated	·	
			63-1275972				Pasteur Plaza Surgery Center, L.P.	CA		Pasteur Plaza Surgery Center GP, Inc.	Ownership		UnitedHealth Group Incorporated		
			62-1451147				Payment Resolution Services, LLC	TN		OptumInsight, Inc.	Ownership	100.000	UnitedHealth Group Incorporated		
			75-3265056				PCCCV, Inc.	CA	NI A	PrimeCare Medical Network, Inc.	Ownership	100.000	UnitedHealth Group Incorporated		
			20-2447772				PCN DE Corp.	DE	NI A	OptumRx PBM of Illinois, Inc	Ownership		UnitedHealth Group Incorporated	.	
							Perham Physical Therapy, LTD.	MN	NIA	Orthology, Inc.	Ownership	100.000	UnitedHealth Group Incorporated		
			68-0044962				Pharmaceutical Care Network	CA	NI A	PCN DE Corp	Ownership	100.000	UnitedHealth Group Incorporated		
			04-3722897				Pharmacy Review Services, LLC	FL	NI A	Tmesys, LLC	Ownership	100.000	UnitedHealth Group Incorporated		
		00000	35-2288416				PHC Subsidiary Holdings, LLC	TX	NI A	United HealthCare Services, Inc	Ownership	100.000	UnitedHealth Group Incorporated		
				1						North American Medical Management -					1
		00000	80-0654665				Physician Care Partners, Inc	IL	NI A	Illinois, Inc	Ownership	100.000	UnitedHealth Group Incorporated		
	UnitedHealth Group Incorporated		04-3677255				Physicians Health Choice of Texas, LLC	TX	IA	PHC Subsidiary Holdings, LLC	Ownership	100.000	UnitedHealth Group Incorporated		
			52-1162824				Physicians Health Plan of Maryland, Inc	MD	NI A	United HealthCare Services, Inc.	Ownership		UnitedHealth Group Incorporated		
							,			Bakersfield Physicians Plaza Surgical					
				1	i I		Physicians Plaza Holdings, LLC	DE	NIA	Center, L.P.					

1	2	3	4	5	6	7	8	9	10	11	12	13	14	15	16
	Z	5	4	5	0	'	8	9	10	11		lf	14	15	10
											Туре				
											of Control	Control			
											(Ownership,	is		ls an	
						Name of Securities			Relation-		Board,	Owner-		SCA	
						Exchange		Domi-	ship		Management,	ship		Filind	3
		NAIC				if Publicly Traded	Names of	ciliary	to		Attorney-in-Fact,	Provide		Re-	
Group		Company	ID	Federal		(U.S. or	Parent, Subsidiaries	Loca-	Reporting	Directly Controlled by	Influence.	Percen-	Ultimate Controlling	quired	
	Oracia Marra														
Code	Group Name	Code	Number	RSSD	CIK	International)	Or Affiliates	tion	Entity	(Name of Entity/Person)	Other)	tage	Entity(ies)/Person(s)	(Y/N))
							Plus One Health Management Puerto Rico, Inc								
			66-0742844					PR	NI A	Plus One Holdings, Inc	Ownership		. UnitedHealth Group Incorporated		
			13-3613705				Plus One Holdings, Inc.	DE	NI A	OptumHealth Care Solutions, LLC	Ownership	100.000	UnitedHealth Group Incorporated		
			80-0670247				PMI Acquisition, LLC	DE	NI A	Progressive Solutions, LLC	Ownership		. UnitedHealth Group Incorporated		
			27-0920536				PMSI Holdco II, LLC	DE	NI A	P2 Lower Acquisition, LLC	Ownership	100.000	_ UnitedHealth Group Incorporated		
			26-3148744				PMSI Holdings, LLC	DE	NI A	PMSI Holdco II, LLC	Ownership		UnitedHealth Group Incorporated		
			59-3166848				PMSI Settlement Solutions, LLC		NIA	PMSI Holdings, LLC	Ownership		UnitedHealth Group Incorporated		
		00000	56-2422696				PMSI, LLC	FL	NIA	PMSI Holdings, LLC	Ownership		UnitedHealth Group Incorporated		
							Polar II Fundo de Investimento em			UnitedHealthcare International IV S.á r.l.					
		00000	98-1083164				Participações Multiestrategia	BRA	NIA		Ownership	100.000	UnitedHealth Group Incorporated		
			47-5563848				Polo Holdco, LLC	DE	NIA	Collaborative Care Holdings, LLC	Ownership	80.100	UnitedHealth Group Incorporated		2
		00000					POMCO Network, Inc.		NIA	POMCO, Inc.	Ownership	100.000	UnitedHealth Group Incorporated		*
			65-0392785				POMCO of Florida Ltd., Inc.	FL	NIA	UMR. Inc.	Ownership	100.000	UnitedHealth Group Incorporated		
			46-2975338				POMCO Vest. Inc.		NIA	POMCO, Inc.	Ownership		UnitedHealth Group Incorporated		
			46-2975556					 NY	NIA	UMR. Inc	Ownership		UnitedHealth Group Incorporated		
			45-0482796				POMCO, Inc Pomcoplus. LLC	NT	NIA	UMR. Inc.	Ownership		UnitedHealth Group Incorporated		
									NIA						
			33-0261822				Pomerado Outpatient Surgical Center, Inc	CA		ASC Network, LLC	Ownership		UnitedHealth Group Incorporated		
			33-0752699				Pomerado Outpatient Surgical Center, L.P	CA	NIA	Pomerado Outpatient Surgical Center, Inc	Ownership		UnitedHealth Group Incorporated		1
			65-0683927				Preferred Care Partners Holding, Corp	FL	NI A	United HealthCare Services, Inc.	Ownership		UnitedHealth Group Incorporated		
			26-1845018				Preferred Care Partners Medical Group, Inc.		NIA	Preferred Care Partners Holding, Corp	Ownership		UnitedHealth Group Incorporated		
0707 Unite	edHealth Group Incorporated		65-0885893				Preferred Care Partners, Inc.	FL	IA	Preferred Care Partners Holding, Corp	Ownership	100.000	UnitedHealth Group Incorporated		
			75-3265059				Premier Choice ACO, Inc.	CA	NIA	PrimeCare Medical Network, Inc.	Ownership	100.000	_ UnitedHealth Group Incorporated		
			88-0253112				Prime Health, Inc	NV	NI A	Sierra Health Services, Inc	Ownership		. UnitedHealth Group Incorporated		
			33-0607478				PrimeCare Medical Network, Inc.	CA	IA	NAMM Holdings, Inc	Ownership	100.000	_ UnitedHealth Group Incorporated		
			87-0757397				PrimeCare of Citrus Valley, Inc	CA	NI A	PrimeCare Medical Network, Inc.	Ownership	80.000	UnitedHealth Group Incorporated		
			33-0674407				PrimeCare of Corona, Inc.	CA	NI A	PrimeCare Medical Network, Inc.	Ownership	100.000	_ UnitedHealth Group Incorporated		
			33-0674401				PrimeCare of Hemet Valley, Inc.	CA	NI A	PrimeCare Medical Network, Inc.	Ownership		UnitedHealth Group Incorporated		
			33-0674408				PrimeCare of Inland Valley, Inc.	CA	NIA	PrimeCare Medical Network, Inc.	Ownership		UnitedHealth Group Incorporated		
		00000	33-0674402				PrimeCare of Moreno Valley, Inc.	CA	NI A	PrimeCare Medical Network, Inc.	Ownership		UnitedHealth Group Incorporated		
			33-0674400				PrimeCare of Redlands, Inc.	CA	NI A	PrimeCare Medical Network, Inc.	Ownership		UnitedHealth Group Incorporated		
			33-0674404				PrimeCare of Riverside, Inc.	CA	NIA	PrimeCare Medical Network, Inc.	Ownership.	100.000	UnitedHealth Group Incorporated		
			14-1915328				PrimeCare of San Bernardino. Inc.	CA	NIA	PrimeCare Medical Network, Inc.	Ownership	100.000	UnitedHealth Group Incorporated		
			33-0698439				PrimeCare of Sun City. Inc.	CA	NIA	PrimeCare Medical Network, Inc.	Ownership	100.000	UnitedHealth Group Incorporated		
			33-0674409				PrimeCare of Temecula, Inc.	CA	NIA	PrimeCare Medical Network, Inc.	Ownership	100.000	UnitedHealth Group Incorporated		
			14-1873402				Procura Management, Inc.		NIA	Healthcare Solutions, Inc.	Ownership	100.000	UnitedHealth Group Incorporated		
			27-4371197				Progressive Enterprises Holdings, Inc.		NIA	OptumRx. Inc.	Ownership	100.000	UnitedHealth Group Incorporated		
			31-1192384				Progressive Medical, LLC		NIA	PMI Acquisition, LLC	Ownership	100.000	UnitedHealth Group Incorporated		
			90-0642980				Progressive Solutions, LLC		NIA NIA	P2 Lower Acquisition, LLC	Ownership		UnitedHealth Group Incorporated		
			32-0229091				ProHEALTH Fitness of Lake Success. LLC		NIA	ProHEALTH Medical Management, LLC	Ownership		UnitedHealth Group Incorporated		2
			47-1049961				ProHEALTH Medical Management, LLC		NIA		Ownership		UnitedHealth Group Incorporated		2 4
			47-1049961					DE	NIA NIA	Collaborative Care Holdings, LLC					
							ProHealth Physicians ACO, LLC			ProHealth Physicians, Inc.	Ownership		UnitedHealth Group Incorporated		
			06-1446075				ProHealth Physicians, Inc.	CT		Polo Holdco, LLC	Ownership		UnitedHealth Group Incorporated		
			32-0455430				ProHealth Proton Center Management, LLC	DE	NIA	ProHEALTH Medical Management, LLC	Ownership		UnitedHealth Group Incorporated		
			57-0861358				Pronetics Health Care Group, Inc	SC	NIA	Ambient Healthcare, Inc.	Ownership		UnitedHealth Group Incorporated		
			93-1068319				Pueblo-SCA Surgery Center, LLC	DE	NIA	SC Affiliates, LLC	Ownership		UnitedHealth Group Incorporated		
			52-2016292				Quality Software Services, Inc	MD	NI A	OptumInsight, Inc	Ownership		. UnitedHealth Group Incorporated		
			35-2493256				Rally Health, Inc.	DE	NI A	Optum Digital Health Holdings, LLC	Ownership		UnitedHealth Group Incorporated		
			80-0947972				Real Appeal, Inc.	DE	NI A	UnitedHealth Group Ventures, LLC	Ownership		UnitedHealth Group Incorporated		3
			94-3115625				Redlands Ambulatory Surgery Center	CA	NIA	Redlands-SCA Surgery Centers, Inc	Ownership		UnitedHealth Group Incorporated		1
		00000	94-3115627				Redlands-SCA Surgery Centers, Inc.	CA	NI A	SC Affiliates, LLC	Ownership		UnitedHealth Group Incorporated		
							Riverside Medical Management, LLC	DE	NIA	ProHEALTH Medical Management, LLC	Ownership	100.000	UnitedHealth Group Incorporated		
							Rocky Mountain Health Maintenance	1							
.0707 Un ite	edHealth Group Incorporated	95482	84-0614905				Organization, Incorporated	CO	IA	United HealthCare Services, Inc.	Ownership		UnitedHealth Group Incorporated		1

r						T			_	1	1				
1	2	3	4	5	6	7	8	9	10	11	12	13	14	15	16
											Type	lf			
											of Control	Control			
											(Ownership,	is		ls an	
									Datagen			-			
						Name of Securities			Relation-		Board,	Owner-		SCA	
						Exchange		Domi-	ship		Management,	ship		Filing	
		NAIC				if Publicly Traded	Names of	ciliary	to		Attorney-in-Fact,	Provide		Re-	
Group		Company	ID	Federal		(U.Ś. or	Parent, Subsidiaries	Loca-	Reporting	Directly Controlled by	Influence.	Percen-	Ultimate Controlling	auired?	
Code	Group Name	Code	Number	RSSD	CIK	International)	Or Affiliates	tion	Entity	(Name of Entity/Person)	Other)	tage	Entity(ies)/Person(s)	(Y/N)	*
Coue	Gloup Name	Coue	Number	ROOD		international)		uon	Linuty	Rocky Mountain Health Maintenance	Other	lage		(1/18)	+
		00000	04 4000040				Rocky Mountain Health Management Corporation	CO				100,000			
		00000							NI A	Organization, Incorporated	Ownership		UnitedHealth Group Incorporated		
							_ _			Rocky Mountain Health Maintenance					
	UnitedHealth Group Incorporated						Rocky Mountain HealthCare Options, Inc	CO	IA	Organization, Incorporated	Ownership		UnitedHealth Group Incorporated		
		00000	74-2462470				Salem Surgery Center, LLC	0R	NIA	Surgicare of Salem, LLC	Ownership		UnitedHealth Group Incorporated		
							Salt Lake Surgical Center, L.P	GA	NI A	SCA Salt Lake Surgical Center, Inc	Ownership		UnitedHealth Group Incorporated		
			45-2219585		0001522802		Salveo Specialty Pharmacy, Inc.	DE	NIA	OptumRx Administrative Services, LLC	Ownership	100.000	UnitedHealth Group Incorporated		
		00000					Santa Helena Assistência Médica S.A.	BRA	NIA	Elual Participações S.A.	Ownership		UnitedHealth Group Incorporated		
										Amil Assistência Médica Internacional S.A.					
							Santa Helena Assistência Médica S.A.	BRA	NIA		Ownership	34.790	UnitedHealth Group Incorporated		
							Sarasota Endoscopy Center, L.P.	GA	NIA	NSC Sarasota, Inc.	Ownership		UnitedHealth Group Incorporated		1
]		62-1149229				SC Affiliates, LLC	DE	NIA	Surgical Care Affiliates, LLC	Ownership	100.000	UnitedHealth Group Incorporated		1
			47-5537316				SCA Athens. LLC	DE	NIA	SC Affiliates. LLC	Ownership		UnitedHealth Group Incorporated		
			47-5014406				SCA Austin Holdings, LLC		NIA	SC Affiliates, LLC	Ownership	100.000	UnitedHealth Group Incorporated		1
		00000	47-5051685				SCA Austin Medical Center Holdings, LLC	DE	NIA	SCA Austin Holdings, LLC	Ownership		UnitedHealth Group Incorporated		
		00000	45-4230864				SCA BOSC Holdings, LLC	DE	NIA	National Surgery Centers, LLC	Ownership		UnitedHealth Group Incorporated		
		00000	45-4230864				SCA BOSC Holdings, LLC	DE	NI A	SC Affiliates, LLC	Ownership		UnitedHealth Group Incorporated		
		00000	45-4230864				SCA BOSC Holdings, LLC	DE	NI A	SunSurgery, LLC	Ownership		UnitedHealth Group Incorporated		
		00000	45-4230864				SCA BOSC Holdings, LLC	DE	NI A	Surgery Center Holding, LLC	Ownership		UnitedHealth Group Incorporated		
			47-2110605				SCA California Surgical Holdings, LLC	DE	NI A	National Surgery Centers, LLC	Ownership		UnitedHealth Group Incorporated		
		00000	47-3916468				SCA Capital, LLC	DE	NIA	Surgical Care Affiliates, LLC	Ownership.	100.000	UnitedHealth Group Incorporated		
			47-5030792				SCA Cedar Park Holdings, LLC	DE	NIA	SCA Austin Holdings, LLC	Ownership	100.000	UnitedHealth Group Incorporated		
			04-3170801				SCA Danbury Surgical Center, LLC	DE	NIA	SunSurgery, LLC	Ownership	100.000	UnitedHealth Group Incorporated		
		00000	62-1535981				SCA Development, LLC	DE	NIA	SC Affiliates. LLC	Ownership	100.000	UnitedHealth Group Incorporated		
			10000001				SCA eCode Solutions Private Limited		NIA	eCode Solutions, LLC	Ownership	100.000	UnitedHealth Group Incorporated		
			45-4230987				SCA EHSC Holdings, LLC	DE	NIA	National Surgery Centers, LLC	Ownership	25.000	UnitedHealth Group Incorporated		
			45-4230987				SCA EHSC Holdings, LLC	DE	NIA	SC Affiliates, LLC	Ownership		UnitedHealth Group Incorporated		
		00000	45-4230987				SCA EHSC Holdings, LLC	DE	NIA	SunSurgery, LLC	Ownership		UnitedHealth Group Incorporated		
			45-4230987				SCA EHSC Holdings, LLC	DE	NI A	Surgery Center Holding, LLC	Ownership		UnitedHealth Group Incorporated		
		00000	47-5512838				SCA EWASC Holdings, LLC	DE	NI A	National Surgery Centers, LLC	Ownership		UnitedHealth Group Incorporated		
		00000	47-5512838				SCA EWASC Holdings, LLC	DE	NI A	SC Affiliates, LLC	Ownership		UnitedHealth Group Incorporated		
			47-5512838				SCA EWASC Holdings, LLC	DE	NIA	SunSurgery, LLC	Ownership		UnitedHealth Group Incorporated		
			47-5512838				SCA EWASC Holdings, LLC	DE	NI A	Surgery Center Holding, LLC	Ownership		UnitedHealth Group Incorporated		
			47-5064834				SCA Hays Holdings, LLC	DE	NI A	SCA Austin Holdings, LLC	Ownership	100.000	UnitedHealth Group Incorporated		
			27-1664837				SCA Holding Company, Inc.	DE	NIA	SCA Surgery Holdings, LLC	Ownership		UnitedHealth Group Incorporated		
			35-2442147				SCA Idaho Holdings, LLC	DE	NI A	National Surgery Centers, LLC	Ownership	100.000	UnitedHealth Group Incorporated		
			45-4240475				SCA IEC Holdings, LLC	DE	NIA	National Surgery Centers, LLC	Ownership	25.000	UnitedHealth Group Incorporated	l	
]		45-4240475				SCA IEC Holdings, LLC	DE	NIA	SC Affiliates, LLC	Ownership	25.000	UnitedHealth Group Incorporated		
			45-4240475				SCA IEC Holdings, LLC	DE	NIA	SunSurgery, LLC	Ownership		UnitedHealth Group Incorporated		1
			45-4240475				SCA IEC Holdings, LLC	DE	NIA	Surgery Center Holding, LLC	Ownership		UnitedHealth Group Incorporated		
			45-4240475 45-2684108				SCA TEC Holdings, LLC SCA Indiana Holdings, LLC	DE DE	NIA NIA						1
										National Surgery Centers, LLC	Ownership		UnitedHealth Group Incorporated		
		00000	45-2684108				SCA Indiana Holdings, LLC	DE	NI A	SC Affiliates, LLC	Ownership		UnitedHealth Group Incorporated		+
		00000	45-2684108				SCA Indiana Holdings, LLC	DE	NIA	SunSurgery, LLC	Ownership		UnitedHealth Group Incorporated		
		00000	45-2684108				SCA Indiana Holdings, LLC	DE	NI A	Surgery Center Holding, LLC	Ownership		UnitedHealth Group Incorporated		·
		00000					SCA Nashville Surgery Center, L.L.C	TN	NIA	Nashville-SCA Surgery Centers, Inc	Ownership		UnitedHealth Group Incorporated		
		00000					SCA Nashville Surgery Center, L.L.C	TN	NI A	SC Affiliates, LLC	Ownership		UnitedHealth Group Incorporated		
			62-1505276				SCA of Clarksville, Inc.	TN	NIA	Surgical Health, LLC	Ownership		UnitedHealth Group Incorporated		
]		27-1707364				SCA Pacific Holdings, Inc.	CA	NIA	SC Affiliates, LLC	Ownership	100.000	UnitedHealth Group Incorporated		
			46-1686425				SCA Pennsylvania Holdings, LLC	DE	NIA	Surgery Center Holding, LLC	Ownership	100.000	UnitedHealth Group Incorporated		T
							SCA Premier Surgery Center of Louisville, LLC			saliger, conter norunig, LEC					1
		00000	72-1386840				Con indinier ourgery center of Louisville, LLC	DE	NIA	SC Affiliates, LLC	Ownership	100.000	UnitedHealth Group Incorporated	1	1
		00000	45-4252645				SCA ROCS Holdings, LLC	DE	NIA	National Surgery Centers, LLC	Ownership		UnitedHealth Group Incorporated		
			45-4252645				SCA ROCS Holdings, LLC	DE	NIA	SC Affiliates, LLC	Ownership		UnitedHealth Group Incorporated		
				1	1	1	SCA ROCS Holdings, LLC	DE	NIA	Sun Surgery, LLC	Ownership	25.000	UnitedHealth Group Incorporated	1	1

1	2	3	4	5	6	7	8	9	10	11	12	13	14	15	16
		_		-	-		-		-		Туре	lf		-	_
											of Control	Control			
											(Ownership,	is		ls an	
						Name of Securities			Relation-		Board,	Owner-		SCA	
						Exchange		Domi-			Management,	ship		Filing	
		NAIC				if Publicly Traded	Names of	ciliary	to		Attorney-in-Fact,	Provide		Re-	
Group		Company	ID	Federal		(U.S. or	Parent, Subsidiaries	Loca-		Directly Controlled by	Influence,	Percen-	Ultimate Controlling	quired?	
Code	Group Name	Code	Number	RSSD	CIK	International)	Or Affiliates	tion	Entity	(Name of Entity/Person)	Other)	tage	Entity(ies)/Person(s)	(Y/N)	*
			45-4252645				SCA ROCS Holdings, LLC SCA Salt Lake Surgical Center, Inc	DE	NIA	Surgery Center Holding, LLC Surgery Centers-West Holdings, LLC	Ownership Ownership	25.000	UnitedHealth Group Incorporated UnitedHealth Group Incorporated		
			47-4928368				SCA Southwestern PA, LLC		NIA	SC Affiliates, LLC	Ownership		UnitedHealth Group Incorporated		
			47-3165040				SCA Specialists of Florida, LLC		NIA	SCA Surgery Holdings. LLC	Ownership		UnitedHealth Group Incorporated		
			46-4898819				SCA SSC Holdings, LLC	DE	NI A	National Surgery Centers, LLC	Ownership		UnitedHealth Group Incorporated		
			46-4898819				SCA SSC Holdings, LLC	DE	NI A	SC Affiliates, LLC	Ownership		UnitedHealth Group Incorporated		
			46-4898819				SCA SSC Holdings, LLC	DE	NIA	SunSurgery, LLC	Ownership	25.000	UnitedHealth Group Incorporated		
			46-4898819 45-4266502				SCA SSC Holdings, LLC SCA SSSC Holdings, LLC	DE	NIA NIA	Surgery Center Holding, LLC National Surgery Centers, LLC	Ownership Ownership		UnitedHealth Group Incorporated UnitedHealth Group Incorporated		·
			45-4266502				SCA SSSC Holdings, LLC			SC Affiliates, LLC	Ownership		UnitedHealth Group Incorporated		
			45-4266502				SCA SSSC Holdings, LLC	DE	NIA	SunSurgery, LLC	Ownership		UnitedHealth Group Incorporated		
			45-4266502				SCA SSSC Holdings, LLC	DE	NIA	Surgery Center Holding, LLC	Ownership		UnitedHealth Group Incorporated		
			47-5038680				SCA Stonegate Holdings, LLC	DE	NI A	SCA Austin Holdings, LLC	Ownership	100.000	UnitedHealth Group Incorporated		
			63-1286887				SCA Surgery Center of Cullman, LLC	DE	NI A	SC Affiliates, LLC	Ownership		UnitedHealth Group Incorporated		
							SCA Surgery Centers, LLC	DE	NI A	National Surgery Centers, LLC	Ownership		UnitedHealth Group Incorporated		
			26-2602268				SCA Surgery Holdings, LLC	DE	NIA	Surgical Care Affiliates, LLC	Ownership		UnitedHealth Group Incorporated		· · · · · · · · · · · · · · · · · · ·
			75-2501088				SCA Surgicare of Laguna Hills, LLC SCA Teammate Support Network	DE	NIA	Surgery Center Holding, LLC Surgical Care Affiliates, LLC	Ownership Ownership		UnitedHealth Group Incorporated UnitedHealth Group Incorporated		
			47-1807383				SCA-Alliance, LLC		NIA	SCA Surgery Holdings, LLC	Ownership		UnitedHealth Group Incorporated		
			62-1530120				SCA-Blue Ridge. LLC	DE	NIA	SC Affiliates. LLC	Ownership		UnitedHealth Group Incorporated		
			47-1535510				SCA-Central Florida, LLC	FL	NIA	SC Affiliates, LLC	Ownership		UnitedHealth Group Incorporated		
			58-1709758				SCA-Charleston, LLC	DE	NIA	SCA Surgery Holdings, LLC	Ownership		UnitedHealth Group Incorporated		
			81-3301058				SCA-Chevy Chase, LLC	DE	NI A	SC Affiliates, LLC	Ownership		UnitedHealth Group Incorporated		
			62-1516306 93-1047471				SCA-Citrus, Inc. SCA-Colorado Springs, LLC	TN DE	NIA NIA	SC Affiliates, LLC SC Affiliates, LLC	Ownership		UnitedHealth Group Incorporated UnitedHealth Group Incorporated		
			47-4028383				SCA-Colorado Springs, LLC SCA-Davenport, LLC	DE	NIA NIA	SC Affiliates, LLC	Ownership Ownership		UnitedHealth Group Incorporated UnitedHealth Group Incorporated		
			81-1594261				SCA-Dublin, LLC	DE	NIA	SC Affiliates, LLC	Ownership		UnitedHealth Group Incorporated		
			81-3301305				SCA-Encinitas, Inc.	DE	NIA	Surgical Health, LLC	Ownership		UnitedHealth Group Incorporated		
			62-1541235				SCA-Eugene, Inc.	TN	NI A	SC Affiliates, LLC	Ownership		UnitedHealth Group Incorporated		
			62-1551099				SCA-Florence, LLC	DE	NIA	SC Affiliates, LLC	Ownership		UnitedHealth Group Incorporated		
			93-1067967				SCA-Fort Collins, Inc.	CO	NIA	SC Affiliates, LLC	Ownership		UnitedHealth Group Incorporated		
			62-1502719				SCA-Fort Walton, Inc SCA-Franklin, LLC	TN DE	NIA	SC Affiliates, LLC	Ownership		UnitedHealth Group Incorporated		
			47-3641516 81-2727879				SCA-Franklin, LLC SCA-Frederick, LLC		NIA NIA	SC Affiliates, LLC SC Affiliates, LLC	Ownership Ownership		UnitedHealth Group Incorporated UnitedHealth Group Incorporated		
			62-1547690				SCA-Gainesville, LLC	DE	NIA	SC Affiliates, LLC	Ownership		UnitedHealth Group Incorporated		1
			81-1956407				SCA-Gladiolus, LLC	DE	NI A	SC Affiliates, LLC	Ownership		UnitedHealth Group Incorporated		
			81-2376695				SCA-Grove Place, LLC	DE	NIA	SC Affiliates, LLC	Ownership	100.000	UnitedHealth Group Incorporated		
			47-3466283				SCA-Hagerstown, LLC	DE	NI A	SC Affiliates, LLC	Ownership		UnitedHealth Group Incorporated		
			81-4605501				SCA-Hamden, LLC	DE	NIA	SC Affiliates, LLC	Ownership		UnitedHealth Group Incorporated		
			47-5229514				SCA-Hilton Head, LLC SCA-Honolulu, LLC	SC DE	NIA NIA	SC Affiliates, LLC SC Affiliates, LLC	Ownership Ownership		UnitedHealth Group Incorporated UnitedHealth Group Incorporated		1
			81-3445356				SCA-Houston Executive. LLC		NIA NIA	SCA Pacific Holdings, Inc.	Ownership		UnitedHealth Group Incorporated		
			01 0440000				SCAI Holdings, LLC	DE	NIA	Collaborative Care Holdings, LLC	Ownership		UnitedHealth Group Incorporated		
		00000	81-4905342				SCAI Holdings, LLC	DE	NIA	Collaborative Care Holdings, LLC	Ownership	100.000	UnitedHealth Group Incorporated		
			81-1666861				SCA-III inois, LLC	DE	NIA	SCA Surgery Holdings, LLC	Ownership		UnitedHealth Group Incorporated		
			81-4292506				SCA-Main Street, LLC	DE	NI A	SC Affiliates, LLC	Ownership		UnitedHealth Group Incorporated		
			47-1751165				SCA-Marina Del Ray LLC	FL	NIA	SC Affiliates, LLC	Ownership		UnitedHealth Group Incorporated		
			62-1184188 81-1771410				SCA-Mecklenburg Development Corp SCA-Merritt. LLC	NC DE	NIA NIA	SC Affiliates, LLC SC Affiliates, LLC	Ownership Ownership		UnitedHealth Group Incorporated UnitedHealth Group Incorporated		
			81-1771410				SCA-Merritt, LLC SCA-Mobile, LLC		NIA NIA	SC Affiliates, LLC	Ownership		UnitedHealth Group Incorporated		
			81-1320467				SCA-Mobile, LLC		NIA	SCA-Mokena. LLC	Ownership		UnitedHealth Group Incorporated		
			81-1065674				SCA-Mokena, LLC		NIA	SC Affiliates, LLC	Ownership		UnitedHealth Group Incorporated		
			62-1506655				SCA-Mt. Pleasant, LLC	DE	NI A	SC Affiliates, LLC	Ownership	100.000	UnitedHealth Group Incorporated		
		00000	81-2850365				SCA-Naperville, LLC	DE	NIA	SC Affiliates, LLC	Ownership		UnitedHealth Group Incorporated		

STATEMENT AS OF MARCH 31, 2017 OF THE UnitedHealthcare Plan of the River Valley, Inc.

1	2	3	4	5	6	7	8	9	10	11	12	13	14	15	16
· · ·	2	3	4	5	0	1	0	9	10	11		IS If	14	15	10
											Туре				
											of Control	Control			
											(Ownership,	is		ls an	
						Name of Securities			Relation-		Board,	Owner-		SCA	
								Dami						Filing	
						Exchange		Domi-	ship		Management,	ship		5	
		NAIC				if Publicly Traded	Names of	ciliary	to		Attorney-in-Fact,	Provide		Re-	
Group		Company	ID	Federal		(U.S. or	Parent, Subsidiaries	Loca-	Reporting	Directly Controlled by	Influence,	Percen-	Ultimate Controlling	quired?	?
Code	Group Name	Code	Number	RSSD	CIK	International)	Or Affiliates	tion	Éntity	(Name of Entity/Person)	Other)	tage	Entity(ies)/Person(s)	(Y/N)	*
0000	oroup Hamo	00000	81-1347328		0		SCA-ND VBP. Inc.		NIA	SC Affiliates. LLC	Ownership	100.000	UnitedHealth Group Incorporated		
			47-4418919				SCA-New Jersey, LLC		NIA	SC Affiliates, LLC	Ownership		UnitedHealth Group Incorporated		
			47-44 169 19												
							SCA-Newport Beach, LLC	CA	NIA	SC Affiliates, LLC	Ownership		UnitedHealth Group Incorporated		
			62-1589343				SCA-Northeast Georgia Health, LLC	TN	NI A	SCA-Gainesville, LLC	Ownership		UnitedHealth Group Incorporated		1
			62-1538850				SCA-Paoli, LLC	DE	NIA	SC Affiliates, LLC	Ownership	100.000	UnitedHealth Group Incorporated		
			47-2785908			{	SCA-Phoenix, LLC	DE	NI A	SC Affiliates, LLC	Ownership		UnitedHealth Group Incorporated		
			81-4304317				SCA-River Valley, LLC	DE	NI A	SC Affiliates, LLC	Ownership	100.000	UnitedHealth Group Incorporated		
			47-1647512				SCA-Rockville, LLC		NI A	SC Affiliates, LLC	Ownership		UnitedHealth Group Incorporated		
			81-2963561				SCA-San Diego, Inc.	DE	NIA	Surgical Health, LLC	Ownership	100.000	UnitedHealth Group Incorporated		
			94-3138088				SCA-San Luis Obispo, LLC		NIA	SC Affiliates. LLC	Ownership	100.000	UnitedHealth Group Incorporated	-	
			47-1685878				SCA-Sand Lake, LLC		NIA	SC Affiliates, LLC	Ownership	100.000	UnitedHealth Group Incorporated		
			88-0185362				SCA-Santa Rosa, Inc.	NV		SC Affiliates, LLC	Ownership	100.000	UnitedHealth Group Incorporated	-	
			62-1179532				SCA-Shelby Development Corp			SC Affiliates, LLC	Ownership		UnitedHealth Group Incorporated		
			81-3300613				SCA-Somerset, LLC	DE	NIA	SCA Surgery Holdings, LLC	Ownership	100.000	UnitedHealth Group Incorporated		
		00000	22-3117714			8	SCA-South Jersey, LLC	DE	NI A	SC Affiliates, LLC	Ownership	100.000	UnitedHealth Group Incorporated		
										National Surgery Centers-Santa Monica, LLC					
		00000	20-3148262				SCA-Sovereign Santa Monica, LLC	DE	NI A		Ownership	100.000	UnitedHealth Group Incorporated		
			47-2676325				SCA-Sparta, LLC		NIA	SC Affiliates, LLC	Ownership	100.000	UnitedHealth Group Incorporated		
			47-4106989				SCA-St. Louis. LLC	MO	NI A	Surgical Health, LLC	Ownership	100.000	UnitedHealth Group Incorporated	-	
			47-2890788				SCA-Wilson, LLC	DE		SCA Surgery Holdings, LLC	Ownership	100.000	UnitedHealth Group Incorporated		
			81-1159878				SCA-Winchester. LLC	DE	NIA	SC Affiliates. LLC	Ownership	100.000	UnitedHealth Group Incorporated		
			62-1525777							SC Affiliates, LLC	Ownership	100.000			
							SCA-Winter Park, Inc.						UnitedHealth Group Incorporated		
			27-2635371				SCP Specialty Infusion, LLC	DE	NI A	BriovaRx Infusion Services, Inc.	Ownership	100.000	UnitedHealth Group Incorporated		
			88-0492251				ScripNet, LLC	DE	NI A	Healthcare Solutions, Inc	Ownership		UnitedHealth Group Incorporated		
		00000	98-1097822			{	ScriptSwitch Limited	GBR	NI A	Optum UK Solutions Group Limited	Ownership		UnitedHealth Group Incorporated		
										Amil Assistência Médica Internacional S.A.					
		00000	98-1202716				Seisa Serviços Integrados de Saúde Ltda	BRA	NI A		Ownership		UnitedHealth Group Incorporated		
							, -			Cemed Care - Empresa de Atendimento Clínico					
			98-1202716				Seisa Serviços Integrados de Saúde Ltda	BRA	NIA	Geral Ltda.	Ownership		UnitedHealth Group Incorporated		
							solou collige intogradoo uo caudo Etaal			North American Medical Management -				-	
			20-4763091				Senior Care Partners, Inc.	IL	NIA	Illinois. Inc.	Ownership	100.000	UnitedHealth Group Incorporated		
			27-1533951		0001487203		Serquinox Holdings LLC		NIA	BriovaRx Infusion Services, Inc.	Ownership	100.000	UnitedHealth Group Incorporated		
					0001467203										
			27-1533840				Serquinox LLC	DE	NIA	Serquinox Holdings LLC	Ownership		UnitedHealth Group Incorporated		
			58-1978974				SHC Atlanta, LLC	DE		Surgical Health, LLC	Ownership	100.000	UnitedHealth Group Incorporated		
		00000	58-2013443				SHC Austin, Inc	TX		Surgical Health, LLC	Ownership		UnitedHealth Group Incorporated		
			58-2062812				SHC Hawthorn, Inc	L		Surgical Health, LLC	Ownership	100.000	UnitedHealth Group Incorporated		
			58-2101924				SHC Melbourne, Inc	DE	NI A	Surgical Health, LLC	Ownership		UnitedHealth Group Incorporated		
[]			62-1223273				Shelby Surgery Properties, Inc	TN	NI A	SC Affiliates, LLC	Ownership	100.000	UnitedHealth Group Incorporated		
							Sierra Health and Life Insurance Company,								
0707	UnitedHealth Group Incorporated		94-0734860				Inc.	NV	IA	Sierra Health Services, Inc	Ownership	100.000	UnitedHealth Group Incorporated		
	on tourioarti droup moorporated		88-0200415	,	0000754009		Sierra Health Services, Inc.	NV	NIA	UnitedHealthcare, Inc.	Ownership	100.000	UnitedHealth Group Incorporated	-	
				·	0000704008			NV							
			88-0254322				Sierra Health-Care Options, Inc		NIA	Sierra Health Services, Inc	Ownership	100.000	UnitedHealth Group Incorporated		
			88-0385705				Sierra Home Medical Products, Inc	NV	NIA	Sierra Health Services, Inc.	Ownership	100.000	UnitedHealth Group Incorporated		
			88-0264562				Sierra Nevada Administrators, Inc	NV		Sierra Health Services, Inc	Ownership	100.000	UnitedHealth Group Incorporated		
			20-3741084				Sirona Infusion, L.L.C	AZ	NI A	SCP Specialty Infusion, LLC	Ownership		UnitedHealth Group Incorporated		
			20-8433398				Somerset Outpatient Surgery, L.L.C	NJ	NI A	SCA-Somerset, LLC	Ownership		UnitedHealth Group Incorporated		
		00000	88-0201420				Southwest Medical Associates, Inc	NV	NIA	Sierra Health Services, Inc	Ownership		UnitedHealth Group Incorporated		
			38-2609888				Southwest Michigan Health Network Inc	MI	NI A	UnitedHealthcare. Inc.	Ownership	100.000	UnitedHealth Group Incorporated		
		00000	36-4369359				Southwest Surgery Center, LLC		NIA	SCA-Mokena, LLC	Ownership	60.000	UnitedHealth Group Incorporated	-	1
							Southwest Surgical Center of Bakersfield,	'		Bakersfield Physicians Plaza Surgical			sintesiourni oreap moorporated		
		00000	77 0450050				P.		NIA		Ownership	00,000	United last the Oracle January and		4
			77-0458353							Center, L.P.	Ownership		UnitedHealth Group Incorporated		4
		00000	75-2516426				Space Coast Surgery Center, Ltd	FL	NI A	SCA-Merritt, LLC	Ownership		UnitedHealth Group Incorporated		!!
			55-0790742				Specialists in Urology Surgery Center, LLC		NI A	SCA Specialists of Florida, LLC	Ownership	60.000	UnitedHealth Group Incorporated		
		00000	62-1490063			1	Specialized Surgery of Houston, Inc	TX	NI A	Surgical Health, LLC	Ownership	100.000	UnitedHealth Group Incorporated	1	1

1	2	3	1	5	6	7	8	0	10	11	12	13	14	15	16
	2	5	-	5	0	1	0	3	10	11	Type	lf	14	10	10
											of Control	Control		I .	
											(Ownership,	is		ls an	
						Name of Securities			Relation-		Board,	Owner-		SCA	
						Exchange		Domi-	ship		Management,	ship		Filing	
		NAIC				if Publicly Traded	Names of	ciliary	to		Attorney-in-Fact,	Provide		Re-	
Group		Company	ID	Federal		(U.S. or	Parent, Subsidiaries	Loca-	Reporting	Directly Controlled by	Influence.	Percen-	Ultimate Controlling	auired?	
Code	Group Name	Code	Number	RSSD	CIK	International)	Or Affiliates	tion	Entity	(Name of Entity/Person)	Other)	tage	Entity(ies)/Person(s)	(Y/N)	*
oouc			41-1921983	ROOD	OIIX	internationaly	Specialty Benefits, LLC	DE	NIA	United HealthCare Services, Inc.	Ownership		UnitedHealth Group Incorporated	(1/13)	
			20-3412545				Specialty Surgical Center, LLC	NJ	NIA	SCA-Sparta, LLC	Ownership		UnitedHealth Group Incorporated		4
			71-0886811				Spectarty Surgical center, LLC	NY	NIA	Spectera, Inc.	Ownership		UnitedHealth Group Incorporated		
			52-1260282				Spectera Inc.	ND		Specialty Benefits, LLC	Ownership		UnitedHealth Group Incorporated		
			81-1387232				SPINETRACK 20/20 Inc.	mD		SCA-ND VBP. Inc.	Ownership		UnitedHealth Group Incorporated		
			01-100/202				Sports and Spinal Physical Therapy, Inc.	DC	NIA	Orthology. Inc.	Ownership		UnitedHealth Group Incorporated		
			46-5587702				Spotlite, Inc.	DC		Rally Health, Inc.	Ownership		UnitedHealth Group Incorporated		
			62-1770924				SPS. LLC	DE		Progressive Solutions. LLC	Ownership		UnitedHealth Group Incorporated		
			41-1348916				St. Cloud Surgical Center, LLC	DE		Surgery Center Holding, LLC	Ownership		UnitedHealth Group Incorporated		
			20-1211544				Stonegate Surgery Center, L.P.	TX		SCA Stonegate Holdings, LLC	Ownership		UnitedHealth Group Incorporated		1
			90-0884047				Summit Home Infusion, LLC	DE		BriovaRx Infusion Services, Inc.	Ownership		UnitedHealth Group Incorporated		· · · · · · · · · · · · · · · · · · ·
			06-1082848	-			SunSurgery, LLC	DE		Surgical Care Affiliates, LLC	Ownership		UnitedHealth Group Incorporated		1
			62-1739361				Surgery Center Holding, LLC	DE		Surgical Care Affiliates, LLC	Ownership		UnitedHealth Group Incorporated		
			45-0581955	-			Surgery Center of Athens, LLC	DE		Athens ASC Holdings, LLC	Ownership		UnitedHealth Group Incorporated		1
			62-1509341				Surgery Center of Boca Raton, Inc.			Surgical Health, LLC	Ownership		UnitedHealth Group Incorporated		
			62-1509341	-1			Surgery Center of Boca Halon, Inc Surgery Center of Clarksville, L.P	FL		SCA of Clarksville, Inc.	Ownersnip Ownership		UnitedHealth Group Incorporated		1
			63-1214140				Surgery Center of Colorado Springs, LLC	DE		SC Affiliates, LLC	Ownership		UnitedHealth Group Incorporated		
			42-1166764				Surgery Center of Des Moines, LLC	DE		Surgery Center Holding, LLC	Ownership		UnitedHealth Group Incorporated		
			72-1349752				Surgery Center of Easton, LLC	DE		SC Affiliates, LLC	Ownership		UnitedHealth Group Incorporated		
			62-1179537				Surgery Center of Louisville, LLC	DE		SC Affiliates, LLC	Ownership		UnitedHealth Group Incorporated		
			63-1231944				Surgery Center of Maui, LLC	DE		SC Affiliates, LLC	Ownership		UnitedHealth Group Incorporated		
			63-1194204				Surgery Center of Muskogee, LLC	DE		SC Affiliates, LLC	Ownership		UnitedHealth Group Incorporated		
			11-3701564				Surgery Center of Rockville, L.L.C.			SCA-Rockville, LLC	Ownership		UnitedHealth Group Incorporated		1
			63-1212214				Surgery Center of Southern Pines, LLC	DE		Surgery Center Holding, LLC	Ownership		UnitedHealth Group Incorporated		
			63-1212214				Surgery Center of Summerlin, LLC	DE		SC Affiliates. LLC	Ownership		UnitedHealth Group Incorporated		
			62-1491963				Surgery Center of Vero Beach, Inc.			Surgical Health, LLC	Ownership		UnitedHealth Group Incorporated		
			26-1767806				Surgery Center of Wilson, LLC	NC		SCA-Wilson. LLC	Ownership		UnitedHealth Group Incorporated		· · · · · · · · · · · · · · · · · · ·
			20-1/0/000				Surgery Center of Wilson, LLC		NIA	SCA-WITSON, LLC	ownership		Unitedmearth Group Incorporated		
			36-3562598				Limited Partnership	I A	NIA	Surgery Center of Des Moines. LLC	Ownership	51.000	UnitedHealth Group Incorporated		4
			68-0282268				Surgery Centers-West Holdings, LLC	DE		Surgical Care Affiliates, LLC	Ownership		UnitedHealth Group Incorporated		
			00-0202200				Surgical Care Affiliates Political Action			Surgical care Allinates, LLC	owner simp		on teunearth droup moorporated		
		00000	33-1187498				Committee	A1	NIA	Surgical Care Affiliates, LLC	Ownership	100,000	UnitedHealth Group Incorporated		
			20-8922307				Surgical Care Affiliates, LLC			SCAL Holdings, LLC	Ownership		UnitedHealth Group Incorporated		
			46-2971080				Surgical Care Partners of Melbourne, LLC			SCAT Holdings, LLC	Ownership		UnitedHealth Group Incorporated		1
			40-231 1000				Surgical Care Partners of Melbourne, LLC Surgical Center of South Jersey, Limited		NIA	ono metuouttie, tito.	owner sin p		on teunearth droup incorporated		· ·'
		00000	22-2709324				Partnership	NJ	NIA	SCA-South Jersey, LLC	Ownership	51,000	UnitedHealth Group Incorporated	1	1
			63-1138507	-			Surgical Center of Tuscaloosa Holdings, LLC			Surgical Care Affiliates, LLC	Ownership		UnitedHealth Group Incorporated		······ ····
			58-1997354				Surgical Health of Orlando. Inc.	AL FL		Surgical Care Attillates, LLC	Ownersnip Ownership		UnitedHealth Group Incorporated		
			58-1997354	-			Surgical Health, LLC	FL		Surgical Health, LLC	Ownersnip Ownership.		UnitedHealth Group Incorporated		1
			26-5429310							Surgical Care Affiliates, LLC	Ownersnip Ownership				
			26-5429310				Surgical Holdings, Inc Surgical Hospital Holdings of Oklahoma, LLC .			SCA Surgery Holdings, LLC	Ownership		UnitedHealth Group Incorporated UnitedHealth Group Incorporated		+
			21-0100001				Surgical nospital norunnys of okianoma, LLC.			Surgical Hospital Holdings of Oklahoma. LLC	ownersnip		on teunearth group incorporated		
		00000	73-1521890				Surgical Hospital of Oklahoma, L.L.C.	OK	NIA	ourgical nospital noidings of Uklanoma, LLC	Ownership.		UnitedHealth Group Incorporated	1	1
		00000	10-1021090				Surgical Properties of Houston, Inc.	UK		Specialized Surgery of Houston, Inc.	Ownersnip Ownership		UnitedHealth Group Incorporated		· · · · · · · · · · · · · · · · · · ·
			75-2157730				Surgical Properties of Houston, Inc Surgicare of Belleville, LLC	DE		Surgery Center Holding, LLC	Ownersnip Ownership		UnitedHealth Group Incorporated		1
			64-0629000				Surgicare of Jackson, LLC	DE		Surgery Center Holding, LLC Surgery Center Holding, LLC	Ownersnip		UnitedHealth Group Incorporated		
			75-2287141				Surgicare of Jackson, LLC Surgicare of Joliet, Inc	UE		Surgery Center Holding, LLC Surgery Center Holding, LLC	Ownership Ownership		UnitedHealth Group Incorporated UnitedHealth Group Incorporated		+
			75-2287141				Surgicare of Jollet, Inc Surgicare of La Veta, Inc	CA		Surgery Center Holding, LLC Surgery Centers-West Holdings, LLC	Ownersnip Ownership		UnitedHealth Group Incorporated		+
			41-1437636				Surgicare of La Vela, Inc.	DE		Surgery Centers-West Holdings, LLC Surgery Center Holding, LLC	Ownersnip Ownership		UnitedHealth Group Incorporated		+
			41-143/030				Surgicare of Minneapolis, LLC		NIA	ourgery center norunny, LLC	owner sin p		on teunearth droup incorporated		+
		00000	41-1624905	1			Partnership	MN	NIA	Surgicare of Minneapolis, LLC	Ownership	50,000	UnitedHealth Group Incorporated	1	1
			41-1624905				Surgicare of Mobile, LLC	DE			Ownersnip Ownership	100.000	UnitedHealth Group Incorporated		······
			75-2459713				Surgicare of Oceanside, Inc.	DE CA		Surgery Center Holding, LLC Surgery Center Holding, LLC	Ownersnip Ownership		UnitedHealth Group Incorporated		
			75-2448926				Surgicare of Oceanside, Inc Surgicare of Owensboro, LLC	CA DE		Surgery Center Holding, LLC	Ownersnip		UnitedHealth Group Incorporated		+
			10-2104/30				Surgreate of Owensboro, LLC	VE	INI A	ourgery center moraing, LLC	owner stilp		uniteunearth uroup incorporated		

	0	0	4	-	0	7	٥	0	10	11	10	40	44	45	10
1	2	3	4	5	6	1	8	9	10	11	12	13	14	15	16
											Туре	lf			
											of Control	Control			
											(Ownership,	is		ls an	
						Name of Securities			Relation-		Board,	Owner-		SCA	
						Exchange		Domi-	ship		Management,	ship		Filing	
		NAIC				if Publicly Traded	Names of	ciliary	to		Attorney-in-Fact,	Provide		Re-	
0		_	10	C a d a sed						Disc atta Caratas lla dibu			Litting at a Compton line of		
Group		Company	ID	Federal	0.11/	(U.S. or	Parent, Subsidiaries	Loca-	Reporting	Directly Controlled by	Influence,	Percen-	Ultimate Controlling	quired?	
Code	Group Name	Code	Number	RSSD	CIK	International)	Or Affiliates	tion	Entity	(Name of Entity/Person)	Other)	tage	Entity(ies)/Person(s)	(Y/N)	*
		00000	75-2200171				Surgicare of Salem, LLC		NIA	Surgery Center Holding, LLC	Ownership		UnitedHealth Group Incorporated		
		00000	95-3329855				Surgicenters of Southern California, Inc	CA	NI A	Surgery Center Holding, LLC	Ownership	100.000	UnitedHealth Group Incorporated		
		00000					SXC Comet, LLC	DE	NIA	OptumRx Administrative Services, LLC	Ownership		UnitedHealth Group Incorporated		
			46-1536748				Symphonix Health Holdings, LLC	DE	NI A	United HealthCare Services, Inc.	Ownership		UnitedHealth Group Incorporated		
0707	UnitedHealth Group Incorporated		38-2044243				Symphonix Health Insurance, Inc.	IL	IA	Symphonix Health Holdings, LLC	Ownership	100.000	UnitedHealth Group Incorporated		
	· · ·						TeamMD Holdings, Inc.	DE	NI A	AmeriChoice Corporation	Ownership		UnitedHealth Group Incorporated		
							TeamMD Iowa, Inc.		NI A	TeamMD Holdings, Inc.	Ownership	100.000	UnitedHealth Group Incorporated		
			35-2584893				TeamMD Physicians of Texas. Inc.	TX	NIA	TeamMD Holdings, Inc.	Ownership		UnitedHealth Group Incorporated		
		00000	56-1970224		0001284028		The Lewin Group. Inc.	NC	NIA	Optum Public Sector Solutions, Inc.	Ownership		UnitedHealth Group Incorporated		
			72-1349755				The Surgery Center of Easton, L.P.	TN	NIA	Surgery Center of Easton, LLC	Ownership		UnitedHealth Group Incorporated		1
			26-1479919				Thomas Johnson Surgery Center, LLC	MD	NIA	SCA-Frederick. LLC	Ownership		UnitedHealth Group Incorporated		1
			77-0367271				Thousand Oaks Endoscopy Center, LLC	CA	NIA	Endoscopy Center Affiliates. Inc.	Ownership		UnitedHealth Group Incorporated		1
			25-1825549				Three Rivers Holdings, Inc.		NIA	AmeriChoice Corporation	Ownership		UnitedHealth Group Incorporated		
			63-1194203				Three Rivers Surgical Care, L.P.		NIA.	Muskogee Surgical Investors, LLC	Ownership		UnitedHealth Group Incorporated		1
			59-3143128				Tmesvs. LLC		NIA	PMSI Holdings, LLC	Ownership		UnitedHealth Group Incorporated		
			09-0140120				Thesys, LLC		NIA		ownership		United earth Group Incorporated		
		00000	00 4007004				T . D. ()	004		Esho — Empresa de Serviços Hospitalares	o 1.	00.000			
			98-1287904				Topimagem Diagnóstico por Imagem Ltda	BRA	NI A	S.A.	Ownership		UnitedHealth Group Incorporated		
			52-1431155				Travel Express Incorporated	MD	NI A	FrontierMEDEX, Inc.	Ownership		UnitedHealth Group Incorporated		
			20-4963945				Trinity Infusion, Inc.	NC	NI A	Ambient Healthcare, Inc.	Ownership		UnitedHealth Group Incorporated		
			94-3077084				U.S. Behavioral Health Plan, California	CA	IA	United Behavioral Health	Ownership		UnitedHealth Group Incorporated		-
			98-1113428				UHC Global Health Services BC Ltd	CAN	NI A	UnitedHealthcare Global Canada Limited	Ownership		UnitedHealth Group Incorporated		
			41-1913059				UHC International Services, Inc	DE	NIA	UnitedHealth Group Incorporated	Ownership		UnitedHealth Group Incorporated		
		00000	95-2931460		0001225831		UHC of California	CA	IA	United HealthCare Services, Inc	Ownership	100.000	UnitedHealth Group Incorporated		
										Polar II Fundo de Investimento em					
			98-1122490				UHG Brasil Participações S.A	BRA	NI A	Participações Multiestrategia	Ownership		UnitedHealth Group Incorporated		
		00000	41-1921008				UHIC Holdings, Inc.	DE	NIA	United HealthCare Services, Inc.	Ownership	100.000	UnitedHealth Group Incorporated		
			39-1995276				UMR, Inc	DE	NI A	United HealthCare Services, Inc	Ownership		UnitedHealth Group Incorporated		
0707	UnitedHealth Group Incorporated		52-1996029				Unimerica Insurance Company	WI	IA	OptumHealth Holdings, LLC	Ownership	100.000	UnitedHealth Group Incorporated		
							Unimerica Life Insurance Company of New York								
0707	UnitedHealth Group Incorporated		01-0637149					NY	IA	UnitedHealthcare Insurance Company	Ownership	100.000	UnitedHealth Group Incorporated		
			25-1877716				Unison Administrative Services. LLC	PA	NIA	Three Rivers Holdings, Inc.	Ownership		UnitedHealth Group Incorporated		1
			20-5917714				Unison Health Plan of Delaware. Inc.	DE	IA	Three Rivers Holdings, Inc.	Ownership		UnitedHealth Group Incorporated		
			94-2649097				United Behavioral Health		NIA	OptumHealth Holdings, LLC	Ownership		UnitedHealth Group Incorporated		1
							United Behavioral Health of New York, I.P.A.								
		00000	41-1868911		1		Inc.	, NY	NIA	United Behavioral Health	Ownership	100.000	UnitedHealth Group Incorporated		1
			41-1941615				United Health Foundation		NIA	United Benavioral Hearth	Ownership		UnitedHealth Group Incorporated		
			41-1289245	3410132	0001310133		United HealthCare Services, Inc.		UIP	UnitedHealth Group Incorporated	Ownership		UnitedHealth Group Incorporated		
			41-1209240	. 34 10 132	0001310133		United Resource Networks IPA of New York.			on teunearth droup moorporateu	ownership		on teunearth droup moorporateu		
		00000	30-0318238					NY.	NU A		Ownership	100.000	In the disc lab. On the later second and		
							Inc.		NI A	OptumHealth Care Solutions, LLC			UnitedHealth Group Incorporated		
		00000	01-0538317				UnitedHealth Advisors, LLC	ME	NI A	United HealthCare Services, Inc	Ownership	100.000	UnitedHealth Group Incorporated		
							UnitedHealth Group Global Healthcare Service								
			98-1097761				Limited	IRL	NI A	Optum Global Solutions International B.V	Ownership		UnitedHealth Group Incorporated		
			41-1321939	4665014	0000731766	New York Stock Exchange	UnitedHealth Group Incorporated	DE	UIP			0.000			
			98-1079826				UnitedHealth Group International GP	CYM	NI A	UnitedHealth Group Incorporated	Ownership		UnitedHealth Group Incorporated		
			98-1080118				UnitedHealth Group International L.P.	CYM	NI A	UnitedHealth Group International GP	Ownership		UnitedHealth Group Incorporated		
			98-1080118				UnitedHealth Group International L.P	CYM	NI A	FMG Holdings, LLC	Ownership		UnitedHealth Group Incorporated		
		00000	98-1080118				UnitedHealth Group International L.P.	CYM	NIA	Hygeia Corporation	Ownership	0.201	UnitedHealth Group Incorporated		
			46-3311984				UnitedHealth Group Ventures, LLC	DE	NI A	UnitedHealth Group Incorporated	Ownership		UnitedHealth Group Incorporated		
			41-1917398				UnitedHealth International, Inc.	DE	NI A	UnitedHealth Group Incorporated	Ownership		UnitedHealth Group Incorporated		
							UnitedHealth Military & Veterans Services,								
		00000	26-2574977		1		LLC	DE	NIA	United HealthCare Services, Inc.	Ownership	100.000	UnitedHealth Group Incorporated		1
			98-0559902				UnitedHealth UK Limited	GBR	NIA	Optum Solutions UK Holdings Limited	Ownership		UnitedHealth Group Incorporated		
0707	UnitedHealth Group Incorporated		33-0115163		0001225840		UnitedHealthcare Benefits of Texas, Inc.		IA	United HealthCare Services, Inc.	Ownership		UnitedHealth Group Incorporated		
	on couroar in aroup moor purated	۲ <i>۱۱۹</i>			JUU 122JUHU		on compartmonte Denorità ULIEXaa, IIIC.		·····	on tou near moare our vieto, me.	omior arriv	100.000	on tourour in a oup moor porated		· • · · · · · · · · · · · · · · · · · ·

4	0	2	4	-	<u>^</u>	7	0	0	40	11	10	40	44	45	40
.1	Z	3	4	5	0	/	8	9	10	11	12	13	14	15	16
											Туре	lf			
											of Control	Control			
											(Ownership,	is		ls an	
									Datation			-			
					Na	ame of Securities			Relation-		Board,	Owner-		SCA	
						Exchange		Domi-	ship		Management,	ship		Filing	
		NAIC			if	Publicly Traded	Names of	ciliarv	to		Attornev-in-Fact.	Provide		Re-	
Crown			ID	Federal				,		Directly Controlled by			Liltimate Controlling		
Group		Company		Federal		(U.S. or	Parent, Subsidiaries	Loca-	Reporting	Directly Controlled by	Influence,	Percen-	Ultimate Controlling	quired?	
Code	Group Name	Code	Number	RSSD	CIK	International)	Or Affiliates	tion	Entity	(Name of Entity/Person)	Other)	tage	Entity(ies)/Person(s)	(Y/N)	*
							UnitedHealthcare Benefits Plan of California								
		00000	47-3221444					CA	IA	United HealthCare Services, Inc	Ownership		UnitedHealth Group Incorporated		
							UnitedHealthcare Community Plan of							-	
			46-4348775				California, Inc.	CA	IA	United HealthCare Services, Inc	Ownership	100.000	UnitedHealth Group Incorporated		
							UnitedHealthcare Community Plan of Georgia,			office hearthoare ocrates, the	owner amp				
0707		10100	00.000074					GA			o 1.	100.000			
	UnitedHealth Group Incorporated	13168					Inc	GA	IA	AmeriChoice Corporation	Ownership		UnitedHealth Group Incorporated		
							UnitedHealthcare Community Plan of Ohio, Inc.								
	UnitedHealth Group Incorporated		56-2451429					0H	IA	Three Rivers Holdings, Inc	Ownership		UnitedHealth Group Incorporated		
							UnitedHealthcare Community Plan of Texas,								
	UnitedHealth Group Incorporated		91-2008361				L.L.C.	TX	ΙΑ	Ovations, Inc.	Ownership	100.000	UnitedHealth Group Incorporated		
	UnitedHealth Group Incorporated		38-3204052				UnitedHealthcare Community Plan, Inc.	MI	IA	AmeriChoice Corporation	Ownership	100.000	UnitedHealth Group Incorporated	-	
							UnitedHealthcare Consulting & Assistance				6	1-100.000	antealearth droup moorporatou		
			00 1000004					OLA	NI A	Initadia there interactions in D.V.	Ownership	100,000			1
			98-1200034				Service (Beijing) Co., Ltd.	CHN	NI A	UnitedHealthcare International B.V	Ownership		UnitedHealth Group Incorporated		
			98–1199879				UnitedHealthcare Europe S.á r.I	LUX	NI A	UnitedHealthcare International S.á r.l	Ownership	100.000	UnitedHealth Group Incorporated		
		00000	98-1104429				UnitedHealthcare Global Canada Limited	CAN	NI A	UnitedHealthcare International B.V	Ownership		UnitedHealth Group Incorporated		
							UnitedHealthcare Global Medical (UK) Limited								
		00000	98-1029201					GBR	NI A	UnitedHealthcare International B.V	Ownership	_100.000	UnitedHealth Group Incorporated		
			98-1099116				UnitedHealthcare India Private Limited	IND	NIA	UnitedHealthcare International II B.V.	Ownership.	99.994	UnitedHealth Group Incorporated		
			98-1099116				UnitedHealthcare India Private Limited	IND	NIA	UnitedHealth International, Inc.	Ownership	0.007	UnitedHealth Group Incorporated		
0707	UnitedHealth Group Incorporated		36-2739571				UnitedHealthcare Insurance Company	CT	IA	UHIC Holdings, Inc.	Ownership	100.000	UnitedHealth Group Incorporated		
	unitedmeanth group incorporated									Unic Holdings, Inc.	ownership		onitedmeanth Group Incorporated		
							UnitedHealthcare Insurance Company of								
0707	UnitedHealth Group Incorporated	60318					Illinois	IL	IA	UnitedHealthcare Insurance Company	Ownership		UnitedHealth Group Incorporated		
							UnitedHealthcare Insurance Company of New								
0707	UnitedHealth Group Incorporated		11-3283886				York	NY	IA	UnitedHealthcare Insurance Company	Ownership	100.000	UnitedHealth Group Incorporated		
							UnitedHealthcare Insurance Company of the			UnitedHealthcare Services Company of the					
0707	UnitedHealth Group Incorporated	12231	20-1902768				River Vallev	Ш	IA	River Valley, Inc.	Ownership	100.000	UnitedHealth Group Incorporated		
	en touriour en oup moorporatou		86-0618309				UnitedHealthcare Integrated Services, Inc		IA.	Ovations, Inc.	Ownership.	100.000	UnitedHealth Group Incorporated		
			41-1988797				UnitedHealthcare Integrated Services, Inc		NIA	UnitedHealth Group Incorporated	Ownership	100.000	UnitedHealth Group Incorporated		
							UnitedHealthcare International B.V.	NLD		UnitedHealth Group International L.P.	Ownership		UnitedHealth Group Incorporated		
		00000	98-1079595				UnitedHealthcare International S.á r.l	LUX		UnitedHealth Group International L.P.	Ownership	100.000	UnitedHealth Group Incorporated		
		00000					UnitedHealthcare International II B.V	NLD	NI A	UnitedHealthcare Europe S.á r.I	Ownership		UnitedHealth Group Incorporated		
		00000	98-1079459				UnitedHealthcare International II S.á r.I	LUX	NI A	UnitedHealthcare Europe S.á r.I.	Ownership		UnitedHealth Group Incorporated		
		00000	98-1340853				UnitedHealthcare International III B.V	NLD	NI A	UnitedHealthcare International II B.V	Ownership		UnitedHealth Group Incorporated		
			98-1077436				UnitedHealthcare International III S.á r.I.	LUX		UnitedHealthcare Europe S.á r.l.	Ownership	69,999	UnitedHealth Group Incorporated		
										UnitedHealthcare International II S.á r.I.					
		00000	98-1077436				UnitedHealthcare International III S.á r.I.	LUX	NIA	stoaloarthoaro intornationar ir o.a I.I.	Ownership	30.001	UnitedHealth Group Incorporated		1
			98-1077430				UnitedHealthcare International IV S.á r.I.	LUX	NIA	UnitedHealthcare International III B.V	Ownership		UnitedHealth Group Incorporated	-	
							UnitedHealthcare International V S.á r.l	LUX	NI A	Optum Global Solutions (Ireland) Limited	Ownership		UnitedHealth Group Incorporated		
	UnitedHealth Group Incorporated	97179					UnitedHealthcare Life Insurance Company	WI	IA	Golden Rule Financial Corporation	Ownership	100.000	UnitedHealth Group Incorporated		
	UnitedHealth Group Incorporated	95784	63-0899562				UnitedHealthcare of Alabama, Inc	AL	IA	UnitedHealthcare, Inc	Ownership		UnitedHealth Group Incorporated		
0707	UnitedHealth Group Incorporated	96016	86-0507074				UnitedHealthcare of Arizona, Inc	AZ	IA	UnitedHealthcare, Inc	Ownership		UnitedHealth Group Incorporated		
	UnitedHealth Group Incorporated	95446	63-1036819				UnitedHealthcare of Arkansas, Inc.	AR	IA	UnitedHealthcare, Inc.	Ownership		UnitedHealth Group Incorporated		
	UnitedHealth Group Incorporated	95090	84-1004639				UnitedHealthcare of Colorado, Inc.	CO	IA	UnitedHealthcare, Inc.	Ownership	100.000	UnitedHealth Group Incorporated		1
	UnitedHealth Group Incorporated		59-1293865				UnitedHealthcare of Florida, Inc.	FL	14	UnitedHealthcare, Inc.	Ownership	100.000	UnitedHealth Group Incorporated		
	UnitedHealth Group Incorporated		58-1653544				UnitedHealthcare of Georgia, Inc.	FL	IA	UnitedHealthcare, Inc.	Ownership	100.000	UnitedHealth Group Incorporated		
	UnitedHealth Group Incorporated						UnitedHealthcare of Illinois, Inc	IL	IA	UnitedHealthcare, Inc.	Ownership		UnitedHealth Group Incorporated		
	UnitedHealth Group Incorporated	96644	62-1240316				UnitedHealthcare of Kentucky, Ltd.	КҮ	IA	United HealthCare Services, Inc.	Ownership		UnitedHealth Group Incorporated		
	UnitedHealth Group Incorporated	96644	62-1240316				UnitedHealthcare of Kentucky, Ltd	KY	IA	UnitedHealthcare, Inc	Ownership		UnitedHealth Group Incorporated		7
0707	UnitedHealth Group Incorporated	95833	72-1074008				UnitedHealthcare of Louisiana, Inc	LA	IA	UnitedHealthcare, Inc	Ownership	100.000	UnitedHealth Group Incorporated		
	UnitedHealth Group Incorporated	95716	63-1036817				UnitedHealthcare of Mississippi, Inc.	MS	IA	UnitedHealthcare, Inc.	Ownership		UnitedHealth Group Incorporated		
	UnitedHealth Group Incorporated		05-0413469				UnitedHealthcare of New England, Inc.	RI	IA	United HealthCare Services, Inc.	Ownership	100.000	UnitedHealth Group Incorporated		
	UnitedHealth Group Incorporated		26-2697886				UnitedHealthcare of New Mexico, Inc.	NM	١٨	UnitedHealthcare Insurance Company	Ownership	100.000	UnitedHealth Group Incorporated		
	UnitedHealth Group Incorporated		06-1172891				UnitedHealthcare of New York, Inc.	NY	IA	AmeriChoice Corporation	Ownership	100.000	UnitedHealth Group Incorporated		
	UnitedHealth Group Incorporated	95103					UnitedHealthcare of North Carolina, Inc	NC	IA	UnitedHealthcare, Inc.	Ownership		UnitedHealth Group Incorporated		

SCHEDULE Y PART 1A - DETAIL OF INSURANCE HOLDING COMPANY SYSTEM

Code Graps Nume Code Number RSD C/K Informational Cr Affiliage Sint Sint <t< th=""><th></th><th></th><th></th><th></th><th></th><th></th><th></th><th></th><th></th><th></th><th></th><th></th><th></th><th></th><th></th><th></th><th></th></t<>																	
Bits Numer of Scattering Probability Description Probability Description Probability Description		2		3	4	5	6	7	8	9	10	11			14	15	16
Column NAIC Federal Federal Names of LUSS Description Bit Section Bit Section Description													Туре	lf			
Bit Note Protect <													of Control	Control			
Best Processor Name of Securities E Schwarz Names of Entry Parent, Stassdares to Parent, Stassdar													(Ownership	is		ls an	
Bit Bit <td></td> <td></td> <td></td> <td></td> <td></td> <td></td> <td></td> <td>Name of Securities</td> <td></td> <td></td> <td>Polation</td> <td></td> <td></td> <td></td> <td></td> <td>SCA</td> <td></td>								Name of Securities			Polation					SCA	
Comp NALC Procest If Procest P										Dami							
Group Name Company NB Company NB Field NS Plane N Protect N Unitable State Direct N Direct N Percent N Unitable State Unitable State Direct N Direct N Percent N Unitable State Direct N Percent N Unitable State Percent N Percent N Unitable State Percent N Unitable State Percent N Percent N Note N Percen																Filing	
Code Code Number RSSD C/K International Co-Affidiate Under Terms Other Terms																Re-	
007 0114bmt /16 you (normalized section) 0.000 0144bmt /16 you (normalized section) 0.000				Company	ID	Federal		(U.S. or	Parent, Subsidiaries	Loca-	Reporting	Directly Controlled by	Influence,	Percen-	Ultimate Controlling	quired?	2
DTV Initiation for our propriet Status Status Number of the status Number of		Group Name		Code	Number	RSSD	CIK	International)	Or Affiliates	tion	Entity	(Name of Entity/Person)	Other)	tage	Entity(ies)/Person(s)	(Y/N)	*
0.07 0.164bit floride 1.07 0.164bit floride N.	tedHeal	th Group Incorporate	ed	95186	31-1142815			,	UnitedHealthcare of Ohio, Inc.	OH	IA	United HealthCare Services, Inc.	Ownership	100.000	UnitedHealth Group Incorporated		-
UPU Directed in Strate of Paragraphics SP. L. Directed informations (no. 100, 00, 00, 00, 00, 00, 00, 00, 00, 00											IA						
JUV Dit locks if the right force in comparison in the right							0001225824										
UNT Unitability from incorporated 90% 64-598 64-598 90.000 Distance in from incorporated 90.0000 Distance in fro							0001220024										
DPT Distribution frace Description Distribution frace Distributi frace Distribution frace																	
907 Initial facts																	
D07 D11 Index II for age incorporated Seal C4 - 108-Ball D11 Index II for age incorporated D11 Index II for age incorporated <thd11 age="" for="" ii="" incorporage="" incorporated<="" index="" th=""> <thd< td=""><td></td><td></td><td></td><td></td><td></td><td></td><td></td><td></td><td></td><td></td><td></td><td></td><td></td><td></td><td></td><td></td><td></td></thd<></thd11>																	
0077 bit locks it Bragin Incorporated 9597 41 - 1448838 Incorporate 100 0.0012584 0.00125858 0.001258 <td></td>																	
0707 Distributishe fir Gray Increase I. 0808 91-105501 0000 Unitedeal fibrare of takington. Inc. N. N. U. Unitedeal fibrare structes. Inc. Description 0000 Unitedeal fibrare structes. Inc. Description Distribution structures. Inc. Descresription Distructures. Inc. D																	
DPUT Ditches In Graps Incorporated SP30 SP-SS888 And Holdes Integrate of Jacobian, Inc. Nu And Understanding Incorporated Operating																	
Born IniteRest Ith Grag Interported SSR 39365 IniteRest Ith Grag Interported Distribution Revises Company of the Rev Yulley, Inc. One math I							0001225843								UnitedHealth Group Incorporated		
00707 IniteSeal III Grag Interported SS78 SS-SS7845 n n n n n Ref Valley, Inc. Description Dots Distribution Distribution<	tedHeal	Ith Group Incorporated	ed		39-1555888						IA		Ownership	100.000	UnitedHealth Group Incorporated		
m m																1	
m m	tedHeal	alth Group Incorporater	ed	95378	36-3379945				Inc	IL	RE	River Valley, Inc.	Ownership	100.000	UnitedHealth Group Incorporated		
Image: Second				00000	47-0854646				UnitedHealthcare Service LLC	DE	NIA	UnitedHealthcare Insurance Company	Ownership				
m m River View B LP Dit tedes thars = good 1/2 period Dit tedes thars = good 1/2 period <thdit 1="" 2="" perio<="" td="" tedes="" thars="good"><td></td><td></td><td></td><td></td><td></td><td></td><td></td><td></td><td></td><td></td><td></td><td></td><td></td><td></td><td></td><td></td><td></td></thdit>																	
m m m m m m m special ty Beerlity, LUC Max Special ty Beerlity, LUC Description motion mitideau thorage incorporation 0.0000 33.845227 0001453188 Uli redeau thorage incorporation Description 0000 States Description Descriptio				00000	36-3355110					DE	IDP	UnitedHealthcare Inc	Ownership	100 000	UnitedHealth Group Incorporated		
Image: constraint of the second sec																	
Image: Second State																	
Image: Separate in the																	
Image: constraint of the							0001453198										
Jonome Just State Just State<										TX	NI A		Ownership		UnitedHealth Group Incorporated		
method 28-224531 method 100.000 21-266586 100.000 101 clobes 1h Graup Incorpor method 27-266586 000507881 USD Diametr Centers, LL C. TX. N.A. USD Diametric Services, LL C. Diametric Services, Diametric Services, Diametric Services, Diametric Services, Diametric Services, Diametric Services,					27-2956222				USMD Affiliated Services	TX	NIA	USMD Inc.	Ownership		UnitedHealth Group Incorporated		
Image: style in the s				00000					USMD Cancer Treatment Centers GP, L.L.C	TX	NI A	USMD Cancer Treatment Centers, L.L.C.	Ownership		UnitedHealth Group Incorporated		
Image: style in the s				00000	26-2245431				USMD Cancer Treatment Centers, L.L.C.	TX	NIA		Ownership	100.000	UnitedHealth Group Incorporated		
				00000	27-2803133				USMD Diagnostic Services, LLC	ТХ	NIA	USMD Inc.	Ownership	100.000	UnitedHealth Group Incorporated		
							0001507881				NIA	WellMed Medical Management Inc	Ownership				
Image: second																	
Image: mark mark mark mark mark mark mark mark							0001404000										
mesh meship meship 100.000 Wildey Physicians Network, Inc. CA NIA PrimeCare Medical Network, Inc. Ownership 100.000 Wildey Physicians Network, Inc. mesh 00000 Waw Outpatient Surgical Center, Inc. TX NIA Surgery Center Holding, LC Ownership 100.000 UnitedHealth Group Incorpors mesh 00000 36-3498891 Wawatosa Surgery Center, LLC DE NIA Surgery Centers-Rest Holdings, LLC Ownership 51.000 UnitedHealth Group Incorpors mesh 00000 36-3498893 Wawatosa Surgery Center, Linited Partnership Will NIA Wawatosa Surgery Center Holdings, LLC Ownership 51.000 UnitedHealth Group Incorpors mesh 00000 76-5500274 Wayland Square Surgicare & Inc. RIL NIA Surgery Center Holding, LLC Ownership 50.000 UnitedHealth Group Incorpors mesh 00000 74-2570274 Wei Medical Manageent in Forida, Inc. RL NIA Surgery Center Holding, LLC Ownership 50.000 UnitedHealth Group Incorpors mesh 00000 74-2570274 Wei Medical Manageent in Forida, Inc. RL NIA																	
Image: Support of the support of th					01-0101090												
Mauwatosa Surgery Center, Limited Partnership Wi NIA Wawatosa Outpatient Surgery Center, LLC Ownership 55.000 UnitedHealth Group Incorpora Mayland Square Surgicare GP, Inc. Wi NIA Wawatosa Outpatient Surgery Center, LLC Ownership 59.000 UnitedHealth Group Incorpora Mayland Square Surgicare GP, Inc. RI NIA Wayland Square Surgery Center Holding, LLC Ownership 100.000 UnitedHealth Group Incorpora Mayland Square Surgicare GP, Inc. RI NIA Surgery Center Holding, LLC Ownership 100.000 UnitedHealth Group Incorpora Mayland Square Surgicare GP, Inc. RI NIA Wayland Square Surgery Center, Link Will Med Medical Management, Inc. Ownership 100.000 UnitedHealth Group Incorpora Mayland Square Surgicare GP, Inc. RI NIA Wayland Square Surgery Holdings, LLC Ownership 100.000 UnitedHealth Group Incorpora Mayland Square Surgery Holdings, LLC Well Med Medical Management, Inc. TX NIA Wayland Square Surgery Holdings, LLC Ownership 100.000 UnitedHealth Group Incorpora Mayland Square Surgery Holdings, LLC Well Med Medical Management, Inc. TX NIA ScA Surgery Holdings,																	
					36-3469841						NI A	Surgery Centers-West Holdings, LLC	Uwnership		UnitedHealth Group Incorporated		
					1				Wauwatosa Surgery Center, Limited Partnersh							1	1
															UnitedHealth Group Incorporated		1
											NI A		Ownership		UnitedHealth Group Incorporated		
				00000	74-2797745				WellMed Medical Management of Florida, Inc.		NI A	WellMed Medical Management, Inc.	Ownership	100.000	UnitedHealth Group Incorporated		
					74-2786364					ТХ	NIA	Collaborative Care Holdings, LLC	Ownership.	80.000	UnitedHealth Group Incorporated		4
				00000					WellMed Networks - DFW. Inc		NIA		Ownership		UnitedHealth Group Incorporated		
						1									UnitedHealth Group Incorporated		1
																	4
																	1
																	1
							0001214504										
Your Health Options Insurance Services, Inc							0001314524										
					98-110/695						NI A	ALHealth Corporation	Uwnership	100.000	UnitedHealth Group Incorporated		
									Your Health Uptions Insurance Services, Inc				L			1	1
				00000	11-3764012					CA	NI A		Ownership		UnitedHealth Group Incorporated		
												North American Medical Management -				1	1
				00000	27-0172594				Your Partner in Health Services, Inc	IL	NI A	Illinois, Inc	Ownership		UnitedHealth Group Incorporated		
																1	1

Asterisk	Explanation
1	The minority owners will be disclosed in a future reporting period.
	The remaining percentage is owned by former controlling shareholders, current officers or directors of the company or external parties.
3	The remaining percentage is owned by the company's directors or officers.
	The remaining percentage is owned by a non-affiliated entity.
	The remaining percentage is owned by external shareholders (0.370368%) and owned by Treasury Shares (0.017029%).
6	Redlands Ambulatory Surgery Center holds a 51% general partnership interest and a 7.22% limited partnership interest in Inland Surgery Center, L.P. SC Affiliates also holds a 13.03% limited partnership interest in Inland Surgery Center, L.P.
	The general partnership interest of 89.77% is held by United HealthCare Services, Inc. (UHS) and 10.23% is held by UnitedHealthcare, Inc. (UHC). UHS also holds 100% of the limited partnership interests. When combining general and limited partner interests, UHS owns 94.18% and UHC owns 5.82%.

SUPPLEMENTAL EXHIBITS AND SCHEDULES INTERROGATORIES

The following supplemental reports are required to be filed as part of your statement filing. However, in the event that your company does not transact the type of business for which the special report must be filed, your response of NO to the specific interrogatory will be accepted in lieu of filing a "NONE" report and a bar code will be printed below. If the supplement is required of your company but is not being filed for whatever reason enter SEE EXPLANATION and provide an explanation following the interrogatory questions.

Response

1. Will the Medicare Part D Coverage Supplement be filed with the state of domicile and the NAIC with this statement? ...

NO

Explanation:

1. The Company does not offer stand-alone Medicare Part D product.

Bar Code:

1. Medicare Part D Coverage Supplement [Document Identifier 365]



STATEMENT AS OF MARCH 31, 2017 OF THE UnitedHealthcare Plan of the River Valley, Inc. **OVERFLOW PAGE FOR WRITE-INS**

Additional Write-ins for Assets Line 25 Current Statement Date ____

			Current Statement Date	9	4
		1	2	3	
				Net Admitted Assets	Prior Year Net
		Assets	Nonadmitted Assets	(Cols. 1 - 2)	Admitted Assets
2504.	Provider Overpayments Interest Receivable			0	0
2505.	Premium Tax Receivable	0	0	0	
2506.	State Taxes Receivable	0	0	0	
2597.	Summary of remaining write-ins for Line 25 from overflow page	2,927	2,927	0	394,609

SCHEDULE A - VERIFICATION Real Estate

		1	2
			Prior Year Ended
		Year to Date	December 31
1.	Book/adjusted carrying value, December 31 of prior year		
2.	Cost of acquired:		
	2.1 Actual cost at time of acquisition		
	2.2 Additional investment made after acquisition		
3.	Current year change in encumbrances		
4.	Total gain (loss) on disposals		
5.	Deduct amounts received on disposals		
6.	Total foreign exchange change in book/adjusted rying		
7.	Deduct current year's other than temporary impairment recognized		
8.	Deduct current year's depreciation		
9.	Book/adjusted carrying value at the end of current period (Lines 1+2+3+4-5+6-7-8)		
10.	Deduct total nonadmitted amounts		
11.	Statement value at end of current period (Line 9 minus Line 10)		

SCHEDULE B - VERIFICATION Mortgage Loans

	Moligage Loans		
		1	2
			Prior Year Ended
		Year to Date	December 31
1.	Book value/recorded investment excluding accrued interest, December 31 of prior year		
2.	Cost of acquired:		
	2.1 Actual cost at time of acquisition		
	2.2 Additional investment made after acquisition		
3.	Capitalized deferred interest and other		
4.	Accrual of discount		
5.	Unrealized valuation increase (decrease)		
6.	Total gain (loss) on disposals		
7.	Deduct amounts received on disposals		
8.	Deduct amortization of premium and mortgage in est plan and mitman est and mitman est and a mitman est plan and a mitma est plan and a mitman est plan and a mitm		
9.	Total foreign exchange change in book value/recorded involument exchange accrued interest		
10.	Deduct current year's other than temporary impairment recognized		
11.	Book value/recorded investment excluding accrued interest at end of current period (Lines 1+2+3+4+5+6-7-8+9-10)		
12.	Total valuation allowance		
13.	Subtotal (Line 11 plus Line 12)		
14.	Deduct total nonadmitted amounts		
15.	Statement value at end of current period (Line 13 minus Line 14)		

SCHEDULE BA - VERIFICATION

	Other Long-Term Invested Assets	4	
		1	2 Prior Year Ended
		Year to Date	December 31
4			
1.	Book/adjusted carrying value, December 31 of prior year		
2.	Cost of acquired:		
	2.1 Actual cost at time of acquisition	0	
	2.2 Additional investment made after acquisition	0	0
3.	Capitalized deferred interest and other	0	0
4.	Accrual of discount	0	0
5.	Unrealized valuation increase (decrease)	0	0
6.	Total gain (loss) on disposals	0	0
7.	Deduct amounts received on disposals	0	
8.	Deduct amortization of premium and depreciation		1,936,618
9.	Total foreign exchange change in book/adjusted carrying value	0	0
10.	Deduct current year's other than temporary impairment recognized	0	0
11.	Book/adjusted carrying value at end of current period (Lines 1+2+3+4+5+6-7-8+9-10)		
12.	Deduct total nonadmitted amounts	0	0
13.	Statement value at end of current period (Line 11 minus Line 12)	15,285,190	15,752,782

SCHEDULE D - VERIFICATION

Bonds and Stocks

		1	2
			Prior Year Ended
		Year to Date	December 31
1.	Book/adjusted carrying value of bonds and stocks, December 31 of prior year		
2.	Cost of bonds and stocks acquired	43,942,804	
3.	Accrual of discount		
4.	Unrealized valuation increase (decrease)	0	0
5.	Total gain (loss) on disposals		3,969,574
6.	Deduct consideration for bonds and stocks disposed of		
7.	Deduct amortization of premium	2,532,566	9,285,433
8.	Total foreign exchange change in book/adjusted carrying value	0	0
9.	Deduct current year's other than temporary impairment recognized	0	
10.	Book/adjusted carrying value at end of current period (Lines 1+2+3+4+5-6-7+8-9)	635, 527, 634	
11.	Deduct total nonadmitted amounts	0	0
12.	Statement value at end of current period (Line 10 minus Line 11)	635,527,634	622,912,802

SCHEDULE D - PART 1B

Showing the Acquisitions, Dispositions and Non-Trading Activity During the Current Quarter for all Bonds and Preferred Stock by NAIC Designation

		2	3	4	5	6	7	8
	Book/Adjusted	A	Discositions	Nea Tradice Activity	Book/Adjusted	Book/Adjusted	Book/Adjusted	Book/Adjusted
	Carrying Value Beginning	Acquisitions During	Dispositions During	Non-Trading Activity During	Carrying Value End of	Carrying Value End of	Carrying Value End of	Carrying Value December 31
NAIC Designation	of Current Quarter	Current Quarter	Current Quarter	Current Quarter	First Quarter	Second Quarter	Third Quarter	Prior Year
BONDS								
1. NAIC 1 (a)		1,832,066,788	1,788,245,258	(5,538,931)		0	0	636,643,795
2. NAIC 2 (a)		6,661,685				0	0	
3. NAIC 3 (a)	0	0	0	0	0	0	0	0
4. NAIC 4 (a)	0	0	0	0	0	0	0	0
5. NAIC 5 (a)	0	0	0	0	0	0	0	0
6. NAIC 6 (a)		0	0	0	0	0	0	0
7. Total Bonds	703,425,923	1,838,728,473	1,795,054,512	(2,514,899)	744,584,985	0	0	703,425,923
PREFERRED STOCK								
8. NAIC 1	0	0	0	0	0	0	0	0
9. NAIC 2		0	0	0	0	0	0	0
10. NAIC 3		0	0	0	0	0	0	0
11. NAIC 4		0	0	0	0	0	0	0
12. NAIC 5		0 n	۰0 م	0	0	0 ^	0 0	0 0
12. NAIC 5		0	0	0	0	0	0	U
			•	0		v	0	0
14. Total Preferred Stock		0	0	0	0	0	0	0
15. Total Bonds and Preferred Stock	703,425,923	1,838,728,473	1,795,054,512	(2,514,899)	744,584,985	0	0	703,425,923

(a) Book/Adjusted Carrying Value column for the end of the current reporting period includes the following amount of short-term and cash equivalent bonds by NAIC designation:

SCHEDULE DA - PART 1

	Short-Te	erm Investments				
	1	2	3	4	5	
	Book/Adjusted Carrying Value	Par Value	Actual Cost	Interest Collected Year-to-Date	Paid for Accrued Interest Year-to-Date	
			100 070 507			
9199999 Totals	108,257,030	XXX	108,276,537	84,779	15,797	

SCHEDULE DA - VERIFICATION Short-Term Investments

	Short-renn investments	1	2
		Year To Date	Prior Year Ended December 31
1.	Book/adjusted carrying value, December 31 of prior year	72,588,794	243,892,130
2.	Cost of short-term investments acquired	1,793,985,157	6,566,254,229
3.	Accrual of discount		
4.	Unrealized valuation increase (decrease)	0	0
5.	Total gain (loss) on disposals	0	2,843
6.	Deduct consideration received on disposals	1,758,301,108	6,737,305,759
7.	Deduct amortization of premium		
8.	Total foreign exchange change in book/adjusted carrying value	0	0
9.	Deduct current year's other than temporary impairment recognized	0	0
10.	Book/adjusted carrying value at end of current period (Lines 1+2+3+4+5-6-7+8-9)		
11.	Deduct total nonadmitted amounts	0	0
12.	Statement value at end of current period (Line 10 minus Line 11)	108,257,030	72,588,794

Schedule DB - Part A - Verification - Options, Caps, Floors, Collars, Swaps and Forwards **NONE**

Schedule DB - Part B - Verification - Futures Contracts **NONE**

Schedule DB - Part C - Section 1 - Replication (Synthetic Asset) Transactions (RSATs) Open **NONE**

Schedule DB-Part C-Section 2-Reconciliation of Replication (Synthetic Asset) Transactions Open **NONE**

Schedule DB - Verification - Book/Adjusted Carrying Value, Fair Value and Potential Exposure of Derivatives

ΝΟΝΕ

SCHEDULE E - VERIFICATION (Cash Equivalents)

	(Cash Equivalents)	1	2
		Year To Date	Prior Year Ended December 31
1.	Book/adjusted carrying value, December 31 of prior year	7,924,332	8,802,099
2.	Cost of cash equivalents acquired		
3.	Accrual of discount	668	2,265
4.	Unrealized valuation increase (decrease)	0	0
5.	Total gain (loss) on disposals	0	0
6.	Deduct consideration received on disposals	7,925,000	
7.	Deduct amortization of premium		4,741
8.	Total foreign exchange change in book/adjusted carrying value	0	0
9.	Deduct current year's other than temporary impairment recognized	0	0
10.	Book/adjusted carrying value at end of current period (Lines 1+2+3+4+5-6-7+8-9)		7,924,332
11.	Deduct total nonadmitted amounts	0	0
12.	Statement value at end of current period (Line 10 minus Line 11)	800,321	7,924,332

Schedule A - Part 2 - Real Estate Acquired and Additions Made

ΝΟΝΕ

Schedule A - Part 3 - Real Estate Disposed **NONE**

Schedule B - Part 2 - Mortgage Loans Acquired and Additions Made **NONE**

Schedule B - Part 3 - Mortgage Loans Disposed, Transferred or Repaid **NONE**

SCHEDULE BA - PART 2

Showing Other Long-Term Invested Assets ACQUIRED AND ADDITIONS MADE During the Current Quarter

1	2	Location		5	6	7	8	9	10	11	12	13
		3	4								Commitment	
						Date	Туре	Actual Cost	Additional		for	
CUSIP				Name of Vendor	NAIC	Originally	and	at Time of	Investment Made	Amount of		Percentage of
Identification	Name or Description	City	State	or General Partner	Designation	Acquired	Strategy	Acquisition	After Acquisition	Encumbrances	Investment	Ownership
							1					
4699999 - Tota	s											XXX

SCHEDULE	BA - PART 3
----------	-------------

Showing Other Long-Term Invested Assets DISPOSED, Transferred or Repaid During the Current Quarter

1	2	Location		5	6	7	8		Change i	in Book/Adju	usted Carry	ing Value		15	16	17	18	19	20
		3	4					9	10	11	12	13	14						
							Book/			Current				Book/					
							Adjusted			Year's		Total	Total	Adjusted					
							Carrying		Current	Other		Change in		Carrying					
							Value		Year's	Than	Capital-	Book/	Exchange			Foreign			
							Less	Unrealized		Temporary	ized	Adjusted	Change in	Less		Exchange			
							Encum-	Valuation		Impair-	Deferred	Carrying	Book/	Encum-		Gain	Realized	Total	
					Date		brances,	Increase	(Amorti-	ment	Interest	Value	Adjusted	brances		(Loss)	Gain	Gain	Invest-
CUSIP				Name of Purchaser or	Originally	Disposal	Prior	(De-	zation)/	Recog-	and	(9+10-	Carrying	on	Consid-	` on ´	(Loss) on	(Loss) on	ment
Identification	Name or Description	City	State	Nature of Disposal	Acquired	Date	Year	crease)	Accretion	nized	Other	11+12)	Value	Disposal	eration	Disposal	Disposal	Disposal	Income
	US Bancorp Guar Fed LIHTC Fd 2012-5 Prv P		MO	Paydown	07/02/2012			0	(179,477)	0	0	(179,477)	00	179,477	0	0	0	0	0
	aranteed Federal Low Income Housin	g Tax Credit - Unaffiliated					179,477	0	(179,477)	0	0	(179,477)) 0	179,477	0	0	0	0	0
	Enterprise N Guar Fed LIHTC PrvPic CS		US	Paydown	08/27/2013			0	(288,115)	0	0	(288,115)0		0	0	0	0	0
3399999. Nor	n-Guaranteed Federal Low Income He	ousing Tax Credit - Unaffil	iated				288,115	0	(288,115)	0	0	(288,115) 0	288,115	0	0	0	0	0
4499999. Tot	al - Unaffiliated						467,592	0	(467,592)	0	0	(467,592) 0	467,592	0	0	0	0	0
4599999. Tot	al - Affiliated						0	0	0	0	0	0	0	0	0	0	0	0	0
			-																
							+												
							.+												
4699999 - To	tals						467,592	0	(467,592)	0	0	(467,592) 0	467,592	0	0	0	0	0

SCHEDULE D - PART 3

Show All Long-Term Bonds and Stock Acquired During the Current Quarter

		SHOW AIL	ong-Term Bonds and Stock Acquired During the Current Quarter					T
1 2	3	4	5	6	7	8	9	10
								NAIC Desig-
								nation or
				Number of			Paid for Accrued	Market
CUSIP		Date		Shares of			Interest and	Indicator
Identification Description	Foreign	Acquired	Name of Vendor	Stock	Actual Cost	Par Value	Dividends	(a)
	Foreign			SLOCK				()
912828-Q4-5		02/14/2017 02/14/2017	Goldman Sachs					
			Deutsche Bank					
0599999. Subtotal - Bonds - U.S. Governments					699,043	700,000	2,379	
486063-VH-0		01/12/2017	RBC Capital Markets					
2499999. Subtotal - Bonds - U.S. Political Subdivisions of States, Territories and Posse	ssions				3,052,250	2,500,000	11,458	XXX
29270C-R2-3 ENERGY N W WA EL Rev Bond Non Call 5.000% 07/01/26		01/18/2017	Jefferys and Company					
3135G0-Q2-2 FNMA Note Non Call 1.875% 09/24/26		03/15/2017	Morgan Stanley		5, 308, 102			
795576-FK-8 SALT LAKE CITY U Rev Bond Non Call 5.000% 07/01/26			CitiGroup				0	1FE
93978H-GB-5		01/11/2017	Piper Jaffray					
3199999. Subtotal - Bonds - U.S. Special Revenues					19,536,011	17,680,000	122,202	
06051G-FX-2 BANK OF AMER CRP Corp Note MW 3.500% 04/19/26		03/06/2017	Merrill Lynch		1,281,592			
07330N-AD-7 BRANCH BKG & TR Corp Note Call 2.300% 10/15/18		03/24/2017	Janney Montgomery, Scott					
20030N-AR-2 COMCAST CORP Corp Note MW 5.875% 02/15/18		01/09/2017	Mizuho Investor Sec Co					
29372E-BW-7 Enterprise Fleet EFF 2017-1 A3 ABS Prv Plc 2.600% 07/20/22		01/24/2017	Merrill Lynch					1FE
30040W-AC-2 EVERSOURCE ENERG Corp Note Call MW 2.750% 03/15/22		03/02/2017	JP Morgan Chase					2FE
31428X-BM-7 FEDEX CORP Corp Note Call MW 3.300% 03/15/27			Wachovia Bank					2FE
37045X-AV-8			Wells Fargo					
37045X-BT-2		03/06/2017	Merrill Lynch					
38141G-FM-1		03/15/2017 01/09/2017	Various Barclavs Group Inc.					1FE
64952W-CM-3		01/09/2017	Barclays Group Inc. Kevbanc Capital Markets					
694308-HS-9		02/21/2017	Goldman Sachs		1,659,089	1,665,000	10,420	1FE
74256L-BA-6 PRINCIPAL LFE II Corp Note Non Call Prv Pic 1.350% 02/22/19		03/07/2017	Goldman Sachs			800.000		1FE
80284T-AH-8 Santander Drive SDART 2017-1 B ABS 2,100% 06/15/21		02/23/2017	CitiGroup		2.339.821	2,340,000		1FE
89236T-DT-9			RBC Capital Markets		600,000	600,000		1FE
903270-CZ-0 USAA CAP CORP Corp Note Non Call Prv Pic 1.264% 02/01/19			CitiGroup		250,000	250,000	0	1FE
92343V-DM-3 VERIZON COMM INC Corp Note MW Prv PIc 2.946% 03/15/22		02/03/2017	Taxable Exchange		515,000	515,000	0	2FE
81379J-AD-3 Securitized Term SSTRT 2017-1A A3 ABS Prv Pic 1.890% 08/25/20	A	02/08/2017	Barclays Group Inc.		2,695,000	2,695,000	0	1FE
404280-BJ-7	D		JP Morgan Chase				0	1FE
53944Y-AC-7 LLOYDS BK GR PLC Corp Note Non Call 3.000% 01/11/22	D		Goldman Sachs				0	2FE
3899999. Subtotal - Bonds - Industrial and Miscellaneous (Unaffiliated)					20,655,500	20,607,000	69,577	XXX
8399997. Total - Bonds - Part 3					43,942,804	41,487,000	205.616	XXX
8399998. Total - Bonds - Part 5					XXX	XXX	XXX	XXX
8399999. Total - Bonds					43.942.804	41,487,000	205.616	XXX
8999997. Total - Preferred Stocks - Part 3					40,342,004	41,407,000 XXX	200,010	XXX
8999998. Total - Preferred Stocks - Part 5					XXX	XXX	XXX	XXX
8999999. Total - Preferred Stocks					~~~~	XXX	^^^^	XXX
9799997. Total - Common Stocks - Part 3					U	XXX	0	XXX
9799998. Total - Common Stocks - Part 5					XXX	XXX	XXX	XXX
9799999. Total - Common Stocks					~~~ ^	XXX		XXX
9799999. Total - Common Stocks 9899999. Total - Preferred and Common Stocks					0	XXX XXX	0	XXX
9999999 - Totals					43.942.804	XXX XXX	0	XXX
9999999 - Totals					43,942,804	~~~	205,616	~~~

(a) For all common stock bearing the NAIC market indicator "U" provide: the number of such issues

SCHEDULE D - PART 4

Show All Long-Term Bonds and Stock Sold, Redeemed or Otherwise Disposed of During the Current Quarter

· ·	-			-		-		,		1		0								
1	2	3	4	5	6	7	8	9	10	C	hange In Bo	ok/Adjusted	Carrying Value	16	17	18	19	20	21	22
										11	12	13	14 15							
													Total Total							NAIC
												_								-
												Current	Change in Foreign							Desig-
												Year's	Book/ Exchange	Book/				Bond		nation
									Dalaa Vaaa		0				E a maile m				01-1-1	
									Prior Year		Current	Other Than	Adjusted Change i	n Adjusted	Foreign			Interest/	Stated	or
									Book/	Unrealized	Year's	Temporary	Carrying Book	Carrying	Exchange	Realized		Stock	Con-	Market
CUSIP					Number of									, ,	Gain	Gain	Total Gain	Dividends		In-
		_							Adjusted	Valuation		Impairment	t Value /Adjusted						tractual	
Ident-		For-	Disposal	Name	Shares of	Consid-		Actual	Carrying	Increase/	tization)/	Recog-	(11 + 12 - Carrying	Disposal	(Loss) on	(Loss) on	(Loss) on	Received	Maturity	dicator
ification	Description	eian	Date	of Purchaser	Stock	eration	Par Value	Cost	Value	(Decrease)	Accretion	nized	13) Value	Date	Disposal	Disposal	Disposal	DuringYear	Date	(a)
		cigii			Olock					Decrease		TilZeu	-, -,			Disposul	Disposul	Duning roui		(u)
36220N-VU-8			03/01/2017	Paydown				129	129	0	0	0				0	0	2	12/15/2019	1
912828-WT-3	-3 US Treasury Note 0.875% 07/15/17		03/07/2017	Morgan Stanley		1,725,270	1,725,000	1,717,392	1,723,599	0	473	0		1,724,072	0	1, 198	1, 198	9,715	07/15/2017	1
0599999	. Subtotal - Bonds - U.S. Governments					1,725,399	1,725,129	1.717.521	1.723.728	0	473	0	473	1,724,201	0	1,198	1, 198	9.717	XXX	XXX
	-3 MARYLAND ST GO Non Call 5.000% 03/15/17	1	00/45/0047	M 4 14		5,000,000	5,000,000	6,032,600	5,042,486			-		1,121,201	0	1 .				
			03/15/2017	Maturity						0		0				0	0			1FE
1799999	 Subtotal - Bonds - U.S. States, Territo 	ories a	nd Possess	ions		5,000,000	5,000,000	6,032,600	5,042,486	0	(42,486)	0	(42,486)	5,000,000	0	0	0	125,000	XXX	XXX
3128MJ-V7-0	0 FHLMC Pool G08631 MBS 3.000% 03/01/45		.03/01/2017	Paydown		_28,020	28,020		28,612	0	(592)	0		28,020	0	0	0			1
	-9 FHLMC Pool J01690 MBS 5.500% 04/01/21		03/01/2017	Paydown						0	002/	0	3		0	0	0		04/01/2021	4
										0	(50)	0			0	0	0			4
	-1 FHLMC Pool J03526 MBS 6.000% 10/01/21		03/01/2017	Paydown		7, 185	7, 185	7,304	7,237	0	(53)	0		7,185		0	0		10/01/2021	L
	0 FHLMC Pool J03530 MBS 6.000% 10/01/21		03/01/2017	Paydown		2,263	2,263	2,295	2,276	0	(13)		(13)	2,263	0	0	0		10/01/2021	l
3128PL-PR-7	-7 FHLMC Pool J08532 MBS 5.500% 08/01/23	.	03/01/2017	Paydown						0	(235)	0			0	0	0		08/01/2023	1
3128PU-WF-			03/01/2017	Pavdown				4,996		0	(233)	0		4,700		0				1
		1	03/01/2017	Paydown						n	(1,702)	n	(1,702)		0	n	n		05/01/2026	1
			03/01/2017	Pavdown						· · · · ·	(278)	^	(278)	5.556	^	0		IJ4 10		1
		·		.,				ə, əub				+Ŷ			·····0	0	0			·
312906-FZ-8			03/01/2017	Paydown		9	9	9	9	0	0	0	0	9	0	0	0	0	07/01/2021	·
312926-2P-2	-2 FHLMC Pool A80782 MBS 6.000% 08/01/38		03/01/2017	Paydown						0	(8)	0	(8)		0	0	0	5	08/01/2038	1
	-7 FHLMC Pool C04305 MBS 3.000% 11/01/42		03/01/2017	Pavdown						0	(435)	0	(435)	10,711	0	0	0			1
312972-LE-0			03/01/2017	Paydown		3, 155	3, 155		3, 126	0		0		3,155	0	0	0	27	05/01/2020	1
			03/01/2017	Pavdown		3, 136	3, 136	3,352	3.341		(205)	0	(205)	3,136	0	0	0	18	08/01/2042	4
				.,						0		0			0	0	0			· · · · · · · · · · · · · · · · · · ·
3132HQ-DB-			03/01/2017	Paydown						0	(2,995)	0	(2,995)		0	0	0		12/01/2042	1
3132HQ-M4-	-1 FHLMC Pool Q13979 MBS 3.000% 12/01/42		03/01/2017	Paydown		4,987	4,987	5,221	5,209	0	(222)	0		4,987	0	0	0	25	12/01/2042	1
3132JA-PW-9	-9 FHLMC Pool Q19036 MBS 3.500% 06/01/43		03/01/2017	Paydown						0	(728)	0			0	0	0			1
3132MA-VC-2			03/01/2017	Paydown		55.837	55,837		58,679	0	(2,842)	0	(2,842)		0	0	0	285	11/01/2044	1
31320L-BR-3			03/01/2017	Pavdown				4,929		0	(165)	0	(165)	4,761		0	0	200		4
				.,						0		0				0	0			
3132QM-6F-3			03/01/2017	Paydown						0	(1,776)	0	(1,776)		0	0	0			1
3132QN-XX-2			03/01/2017	Paydown						0	(3,455)	0	(3,455)		0	0	0		04/01/2045	1
3132QQ-TV-4	-4 FHLMC Pool Q34163 MBS 3.500% 06/01/45		03/01/2017	Paydown			61,546			0	(2,940)	0	(2,940)	61,546	0	0	0			1
3135G0-PQ-0			03/09/2017	Morgan Stanley		749.350	750,000	749,963	749,994	0	1	0	1 1	749,995	0	(645)	(645)	2.443	10/26/2017	1FF
			03/01/2017	Pavdown						0	(1.482)	0	(1,482)		0					1
				,						0		0			0	0	0			4
3137BP-VM-8			03/01/2017	Paydown		6, 156	6 , 156	6,279	6,273	0	(117)	0	(117)	6 , 156	0	0	0			1
31385X-EW-3			03/01/2017	Paydown						0	(201)	0			0	0	0		06/01/2018	1
3138A2-BQ	-1 FNMA Pool AH0946 MBS 4.000% 12/01/40		03/01/2017	Paydown			12,487	13, 125	13,097	0	(610)	0	(610)	12,487	0	0	0		12/01/2040	1
3138AM-5W-	-1 FNMA Pool A18060 MBS 3.500% 10/01/26		03/01/2017	Paydown						0	(3,000)	0	(3,000)		0	0	0	313	10/01/2026	1
			03/01/2017	Pavdown				159,455	158,883	0	(11, 133)	0	(11, 133)		0	0	0		.05/01/2042	1
										0		0		88	0	0	0			4
			03/01/2017	Paydown						0	(5)	0	(5)		0	0	0			
	-9 FNMA Pool AJ4640 MBS 4.000% 10/01/41		03/01/2017	Paydown						0	(631)	0			0	0	0		10/01/2041	1
3138E9-YH-7	-7 FNMA Pool AK5211 MBS 3.000% 04/01/27		03/01/2017	Paydown		45,766				0	(1,850)	0	(1,850)		0	0	0		04/01/2027	1
3138EE-7J-2		1	03/01/2017	Paydown							(5, 164)		(5, 164)		0					1
			.03/01/2017	Pavdown		.36.760	36,760	39,987	39,930	0	(3, 171)	0	(3, 171)	36,760	0	0	0		10/01/2044	1
3138EQ-K8-4			03/01/2017	.,						· · · · ·	(2,251)	0	(2,251)	33,876	0	0			10/01/2044	1
		-		Paydown								<u>-</u>					0			·
3138ER-FX-3		· [03/01/2017	Paydown						·0	(1,344)	······	(1,344)		·····0	·····0	0		10/01/2046	
3138M4-E3-2			03/01/2017	Paydown						0	(3,227)	0	(3,227)		0	0	0	165	07/01/2042	1
3138M4-TC-6	-6 FNMA Pool AP1446 MBS 3.500% 08/01/42	1	03/01/2017	Paydown				15,768	15,717		(978)					0				1
3138M7-6J-9			03/01/2017	Pavdown		868	868	926	923	٥	(55)	0	(55)	868	0	0	n	5	08/01/2042	1
3138M9-3C-3			03/01/2017	Paydown						0	(216)				^	^		40		1
		1								·0		+ů			ļ	······	······			
3138M9-VP-3			03/01/2017	Paydown						0		0			0	0	0		04/01/2043	ļ
3138MK-VC-7			03/01/2017	Paydown				14,406		0	(691)	0			0	0	0	69	11/01/2042	1
3138MS-A4-			03/01/2017	Paydown			3,915	4, 117	4, 107	0	(193)	0	(193)		0	0	0	20	12/01/2042	1
3138NW-XS-3	-3 FNMA Pool AR0688 MBS 3.000% 12/01/42	. I	03/01/2017	Paydown						0	(151)	0			0	0	0		12/01/2042	1
		1	03/01/2017	Pavdown						0	(1, 135)	۵ ۱	(1,135)		0	<u>ہ</u>			07/01/2044	1
				,							(1, 133)					0	0			4
3138WG-YP-3			03/01/2017	Paydown		7,511	7,511		7,919	0		0	(408)	7,511	0	0	0		04/01/2046	
3138X9-WS-4			03/01/2017	Paydown			2,925	3, 173	3, 168	0	(243)	0	(243)	2,925	0	0	0		09/01/2043	l
3138XE-TZ-	-1 FNMA Pool AV3267 MBS 5.000% 12/01/43		03/01/2017	Paydown			512, 179		572,765	0	(60,587)	0	(60,587)	512, 179	0	0	0		12/01/2043	1
	0 FNMA Pool AX5527 MBS 3.500% 06/01/46	1	03/01/2017	Pavdown				4,225		0	(254)	0	(254)			0			06/01/2046	1
		1	.03/01/2017	Pavdown				80,402		n	(4.855)	۵ ۱	(4,855)		۵ ۱	n	۰ ۱	522	12/01/2044	1
										0						0				4
	-5 FNMA Pool AX9102 MBS 4.500% 11/01/44		03/01/2017	Paydown						0	(16,534)	0	(16,534)		0	0	0		11/01/2044	<u> </u>
	-2 FNMA Pool AY1127 MBS 3.500% 04/01/45		03/01/2017	Paydown						0	(708)	0	(708)		0	0	0		04/01/2045	1
3138YN-MS-3	-3 FNMA Pool AY8468 MBS 4.000% 08/01/45		03/01/2017	Paydown						0	(14,401)	0			0	0	0	1 , 134	08/01/2045	1
-																				

SCHEDULE D - PART 4

Show All Long-Term Bonds and Stock Sold, Redeemed or Otherwise Disposed of During the Current Quarter

				1		-	onds and Sto														
1	2	3	4	5	6	7	8	9	10	Ch	nange In Boo	k/Adjusted	Carrying Va	lue	16	17	18	19	20	21	22
										11	12	13	14	15							
													Total	Total							NAIC
												- ·									
												Current	Change in	Foreign							Desig-
												Year's	Book/	Exchange	Book/				Bond		nation
									Prior Year		Current	Other Than			Adjusted	Foreign			Interest/	Stated	or
													-	Change in	,	0	D. I. I.				-
									Book/	Unrealized	Year's	Temporary	Carrying	Book	Carrying	Exchange	Realized		Stock	Con-	Market
CUSIP					Number of				Adjusted	Valuation	(Amor-	Impairment	Value	/Adjusted	Value at	Gain	Gain	Total Gain	Dividends	tractual	In-
Ident-		For-	Disposal	Name	Shares of	Consid-		Actual	Carrying	Increase/	tization)/	Recog-	(11 + 12 -	Carrying	Disposal	(Loss) on	(Loss) on	(Loss) on	Received	Maturity	dicator
	Description						DanMalua					•	`			· · ·	· · ·				
ification	Description	eign	Date	of Purchaser	Stock	eration	Par Value	Cost	Value	(Decrease)		nized	13)	Value	Date	Disposal	Disposal	Disposal	DuringYear	Date	(a)
3138YN-RB-5	FNMA Pool AY8581 MBS 3.500% 08/01/45		03/01/2017	Paydown						0	(2,001)	0	(2,001)	0		0	0	0	158	08/01/2045	1
31398Q-TE-7	FHLMC FHR 3747 HG CMO 2.400% 07/15/37		03/01/2017	Paydown						0	(2, 403)	0	(2,403)	0		0	0	0		07/15/2037	1
31402Q-R6-0	FNMA Pool 735009 MBS 5.000% 05/01/19		03/01/2017	Paydown				5,843		0		0		0		0	0	0		05/01/2019	1
31402R-JE-0	FNMA Pool 735661 MBS 5.500% 12/01/17		03/01/2017	Paydown				42,609		0		0	(524)	0		0	0	0	345	. 12/01/2017	1
	FNMA Pool 835470 MBS 5.000% 09/01/20			Paydown		4,244	4,244			0		0		0	4,244	0	0	0			1
	FNMA Pool 839093 MBS 5.000% 10/01/20		.03/01/2017	Pavdown			.2,801		2,772	0		0		0	.2,801	0	0	0	23	10/01/2020	1
	FNMA Pool AZ8078 MBS 3.500% 08/01/45		03/01/2017			1,311		1,362	1,361			0	(50)	0	1,311	0	0	0	20	08/01/2045	1
			03/01/2017	Paydown						0	(515)	0	(515)	0		0	0	0			1
	FNMA Pool BC1811 MBS 3.000% 04/01/46			Paydown						0		0		0		0	0	0		04/01/2046	l
	FNMA Pool BC5092 MBS 3.500% 11/01/43		03/01/2017	Paydown		9, 106	9, 106	9,695	9,689	0	(584)	0	(584)	0		0	0	0	53	11/01/2043	1
	FNMA Pool BC6111 MBS 3.500% 06/01/46		03/01/2017	Paydown						0	(2,803)	0	(2,803)	0		0	0	0		06/01/2046	1
3140F5-DT-7	FNMA Pool BC9113 MBS 3.500% 05/01/46		03/01/2017	Paydown						0	(209)	0	(209)	0		0	0	0	17	05/01/2046	1
3140F9-RX-5	FNMA Pool BD2301 MBS 3.000% 06/01/46		03/01/2017	Paydown				10,377		0	(419)	0	(419)	0	9,952	0	0	0		06/01/2046	1
	FNMA Pool 900724 MBS 5,500% 08/01/21			Pavdown		1,961	1,961		1,957	0		0	3	0		0	0	0	16	.08/01/2021	1
	FNMA Pool 935707 MBS 5.000% 11/01/24		03/01/2017	Paydown						0	(378)	0	(378)	0		0	0	0	71		1
	FNMA Pool 964820 MBS 5.000% 08/01/23		03/01/2017	Paydown		7,377	7,377			0	(37)	0	(37)	0	7,377	0	0	0		08/01/2023	1
	FNMA Pool 995182 MBS 5.500% 06/01/20		03/01/2017			23,258				0		0	(975)	0		0	0	0	210	06/01/2020	1
				Paydown						0		0		0		0	0	0			l
	FNMA Pool AA9784 MBS 5.000% 07/01/24		03/01/2017	Paydown						0	(696)	0	(696)	0		0	0	0	162	07/01/2024	1
	FNMA Pool AB4052 MBS 4.000% 12/01/41		03/01/2017	Paydown						0	(2,396)	0	(2,396)	0		0	0	0		12/01/2041	1
31417G-TY-2	FNMA Pool AB9566 MBS 3.000% 06/01/43		03/01/2017	Paydown		60,935				0	(1,457)	0	(1,457)	0		0	0	0		06/01/2043	1
3199999. 5	Subtotal - Bonds - U.S. Special Reven	ues				3,465,829	3,466,479	3,649,280	3.637.094	0	(170,629)	0	(170,629)	0	3,466,474	0	(645)	(645)	17,591	XXX	XXX
	AETNA INC Corp Note Call MW 2.400% 06/15/21					0,100,020	0,100,110	0,010,200	0,001,001	, i i i i i i i i i i i i i i i i i i i	(110,020)	, i i i i i i i i i i i i i i i i i i i	(110,020)	Ŭ	0,100,111		(010)	(010)			
00817Y-AU-2	ALTIN THE COLD NOTE CATT IIII 2.400/ 00/ 13/21			Call 101.0000		1,277,650	1,265,000	1 004 074		•		0	12.760	0	1,277,650	0	0	0			055
U001/1-AU-2				Gall 101.0000			1,200,000	1,264,874		0	12,700	0	12,700	0			0				2FE
	ALLY AUTO RECEIV ALLYA 2015-1 A2 ABS 0.920%											_									
02006Y-AB-1	02/15/18		02/15/2017	Paydown						0	3	0		0		0	0	0		02/15/2018	1FE
	AmeriCredit Auto AMCAR 2016-1 A2B ABS																				
03065V-AC-1	1.597% 06/10/19		_03/08/2017	Paydown						0	0	0	0	0		0	0	0		06/10/2019	1FE
	BANK OF AMER CRP Corp Note Non Call 5.420%																				
060505-DA-9	03/15/17		03/15/2017	Maturity				1,072,091		0	(5, 171)	0	(5, 171)	0		0	0	0		03/15/2017	2FE
	BANK OF AMER CRP Corp Note Non Call 3.875%			.,		,	,	, , ,			, , , , , ,		, , , , ,		,				,		
06051G-EQ-8	03/22/17			Maturity		500,000				0	70	٥	70	0	500,000	0	0	٥	9,688		255
000010 LQ 0				maturity												0		0		00/22/2011	۵۱ L
070001 411 0	BRANCH BKG & TR Corp Note Call 1.000%		00/17/0017	0-11 100 0000		050,000	050,000		0.40 400	•		0		0	050,000	0	0	0	0.070	04/00/0017	100
07330N-AH-8	04/03/17		03/17/2017	Call 100.0000						0		0		0		0	0	0	3,872	04/03/2017	IFE
	BERKSHIRE HATH Corp Note Non Call 1.160%										_	_	_								
084664-CA-7	01/10/17		01/10/2017	Maturity		1,000,000	1,000,000			0	7	0	7	0	1,000,000	0	0	0	2,594	01/10/2017	1FE
	BERKSHIRE HATH Corp Note Non Call 1.192%																				
084664-CC-3	01/13/17		01/13/2017	Maturity						0	0	0	0	0		0	0	0		01/13/2017	1FE
	COMM MORTGAGE TR COMM 2014 CR16 A1 CMBS			-																	
12591V-AA-9	1.445% 02/10/19		03/01/2017	Paydown						0	97	0	97	0		0	0	0		02/10/2019	1FM
	CNH Equipment Tr CNH 2016-B A2A ABS 1.310%			.,	[[[
12594D-AB-4	10/15/19		03/15/2017	Paydown						•	A	^	A	0		^	n	0		10/15/2019	1FE
I2JJ4U-MD-4	COMM MORTGAGE TR COMM 2014-CR17 A1 CMBS			1 ayuumii		600, 100		JU1,003			4	0	4	J		0	0	0	1,2/8		
100040 48 0			00/01/0017	Development		07 450	07 450	07 450	07 400	_		_		_	07 450	_	_	•	101	05 /10 /00 /7	151
12631D-AW-3	1.275% 05/10/47		03/01/2017	Paydown						0		0	20	0		0	0	0	194	05/10/2047	IFM
	Capital Auto Rec AFIN 2015-3 A1A ABS Prv Pic																				
13974H-AA-5	1.390% 02/20/18		03/20/2017	Paydown					932,471	0		0		0		0	0	0	2, 141	02/20/2018	1FE
	Citigroup Commercial Mtge Tr CGCMT 2014-GC21																				
17322M-AS-5	A1 CMBS 1.242% 05/10/47		03/01/2017	Paydown					141,508	0		0		0		0	0	0		05/10/2047	1FM
	CITIGROUP COMMERCIAL MORTGAGE CGCMT 2014-GC23			-																	
17322V-AR-7	A2 CMBS 2.851% 07/10/47		03/01/2017	Paydown						٥	(3,550)	٥	(3,550)	n		n	n	٥	1,139	07/10/2047	1FM
	Drive Auto Recei DRIVE 2015-BA B ABS Prv Pic										(0,000)					0		0			
	2.120% 06/17/19			Paudown						0		0				0	0	0		06/17/2019	100
202070-AE-9			15/2017	Paydown						0	143	0		0		0	0	0		00/1//2019	1FE
	DRIVE AUTO RECEI DRIVE 2015-CA B ABS Prv Pic											_				-		-			100
26207V-AE-7	2.230% 09/16/19		03/15/2017	Paydown				750,917	750,944	0		0		0		0	0	0	2,746	09/16/2019	1FE
	GEN ELEC CAP CRP Corp Note Non Call 1.289%																				
36967F-AB-7	01/09/17		01/09/2017	Maturity			600,000		600,000	0	0	0	0	0		0	0	0	1,734	01/09/2017	1FE
	HYUNDAI CAPITAL Corp Note MW Prv Pic 1.450%																				
44923Q-AH-7	02/06/17			Maturity		1,400,000	1,400,000	1.398.894	1.399.963			0		0	1,400,000	0	0			02/06/2017	2FE
L				,		,,,			,,,,,										,,		

SCHEDULE D - PART 4

Show All Long-Term Bonds and Stock Sold, Redeemed or Otherwise Disposed of During the Current Quarter

					Show All Lor	ig ronn be									-						
1	2	3	4	5	6	7	8	9	10		ange In Bo	ok/Adjusted	Carrying Va		16	17	18	19	20	21	22
										11	12	13	14	15							
													Total	Total							NAIC
												Current	Change in	Foreign							Desig-
												Year's	Book/	Exchange	Book/				Bond		nation
									Prior Year		Current	Other Than	Adjusted	Change in	Adjusted	Foreign			Interest/	Stated	or
									Book/	Unrealized	Year's	Temporary	Carrying	Book	Carrying	Exchange	Realized		Stock	Con-	Market
CUSIP					Number of				Adjusted	Valuation	(Amor-	Impairment	Value	/Adjusted	Value at	Gain	Gain	Total Gain	Dividends	tractual	In-
Ident-		For-	Disposal	Name	Shares of	Consid-		Actual	Carrying	Increase/	tization)/	Recog-	(11 + 12 -	Carrying	Disposal	(Loss) on	(Loss) on	(Loss) on	Received	Maturity	dicator
ification	Description	eign	Date	of Purchaser	Stock	eration	Par Value	Cost	Value	(Decrease)	Accretion	nized	13)	Value	Date	Disposal	Disposal	Disposal	DuringYear	Date	(a)
	JPMBB COMMERCIAL JPMBB 2014-C19 A1 CMBS	Ŭ								ľ í											
46641W-AS-6	1.266% 04/15/47		03/01/2017	Paydown						0	0	0	0	0		0	0	0		04/15/2047 .	. 1FM
100000 514 4	Keycorp Student Loan Tr KSLT 2004-A 2A2 ABS							10,000	40,000											10 100 100 11	155
493268-BY-1	1.337% 10/28/41 MACYS RETAIL HLD Corp Note Call MW 20BP		01/27/2017	Paydown			11,012			0		0		0		0	0	0		10/28/2041 _	1FE
55616X-AL-1	3.625% 06/01/24		02/10/2017	CitiGroup						n		n	481	0		0	(7.088)	(7,088)	6 110	06/01/2024 .	2FF
	MORGAN STANLEY Corp Note Non Call 4.750%						020,000					0				0	(1,000)	(1,000)			
61747Y-DT-9			03/22/2017	Maturity		1,577,000	1,577,000	1,707,750	1,587,157	0	(10,157)	0	(10,157)	0	1,577,000	0	0	0		03/22/2017	1FE
	MORGAN STANLEY BAML TRUST MSBAM 2014-C15 A1																				
61763K-AW-4	CMBS 1.313% 04/15/47		03/01/2017	Paydown						0		0		0		0	0	0		04/15/2047 .	1FM
747004 00 0			03/30/2017	Redemption 100.0000		650,000	050,000	685.016	658.085		(8.085)	0	(8,085)		650,000			0	40,000	03/30/2017	455
/ 1/081-DQ-3	PFIZER INC Corp Note MW 6.050% 03/30/17 SANTANDER DRIVE SDART 2014-2 B ABS 1.620%						650,000			0	(8,085)	0	(8,085)	0		0	0	0			IFE
80283W-AE-9				Pavdown						0	10	0	10	0		0	0	0		02/15/2019 .	1FF
1100200m HE 0	SUNTRUST BANK Corp Note Call 1.350%																				
86787E-AP-2			02/15/2017	Maturity			400,000			0		0		0		0	0	0		02/15/2017 .	1FE
	VERIZON COMM INC Corp Note MW 30BP 5.500%			Redemption 103.7010																	
92343V-AL-8	02/15/18		03/20/2017							0	(3, 193)	0	(3, 193)	0		0	(732)	(732)	11,497	02/15/2018 .	2FE
	VERIZON COMM INC Corp Note MW 2.625%			Taxable Exchange		515,632				0	0	0	0	0		0			E 0E4		DEE
	WALGREEN CO Corp Note MW 5.250% 01/15/19			Jeffervs and Company						0		0		0		0				01/15/2019 .	
	BARCLAYS BK PLC Corp Note Non Call 1.622%			derrerys and company		200,100					(010)		(010)					2,001			21 6
06739F-HU-8		D	02/17/2017	Maturity		1,510,000	1,510,000	1,510,000		0	0	0	0	0		0	0	0		02/17/2017 .	1FE
3899999.	Subtotal - Bonds - Industrial and Misce	ellane	ous (Unaffili	ated)		18,643,593	18,629,475	18,908,320	18,653,726	0	(15,999)	0	(15,999)	0	18,637,729	0	5,863	5,863	175,437	XXX	XXX
8399997.	otal - Bonds - Part 4			,		28,834,821	28,821,083	30,307,721	29,057,034	0	(228,641)	0	(228,641)	0	28,828,404	0	6,416	6,416	327,745	XXX	XXX
8399998.	otal - Bonds - Part 5					XXX	XXX	XXX	XXX	XXX	XXX	XXX	XXX	XXX	XXX						
	otal - Bonds					28,834,821	28.821.083	30,307,721	29.057.034	0	(228,641)	0	(228,641)	0	28,828,404	0	6,416	6,416	327,745	XXX	XXX
	otal - Preferred Stocks - Part 4					20,004,021	XXX	00,007,721	20,001,004	0	(220,041)	0	(220,041)	0	20,020,404	0	0,410	0,410	027,740	XXX	XXX
	otal - Preferred Stocks - Part 5					XXX	XXX	XXX	XXX	XXX	XXX	XXX	XXX	XXX	XXX						
	otal - Preferred Stocks						XXX		~~~~	~~~~	~~~~	~~~~	~~~~	~~~~	~~~~	~~~~	~~~~	~~~~	~~~~	XXX	XXX
	otal - Common Stocks - Part 4					0	XXX	0	0	0	0	0	0	0	0	0	0	0	Ű	XXX	XXX
						0		0	0	v	Ů	0	0	0	•	Ū	v	v	Ű		
	otal - Common Stocks - Part 5					XXX	XXX	XXX	XXX	XXX	XXX	XXX	XXX	XXX	XXX						
	otal - Common Stocks					0	XXX	0	0	0	0	0	0	0	0	0	0	0	0	XXX	XXX
	otal - Preferred and Common Stocks	6				0	XXX	0	0	0	0	0	0	0	0	0	0	0	ů	XXX	XXX
9999999 -						28,834,821	XXX	30,307,721	29,057,034	0	(228,641)	0	(228,641)	0	28,828,404	0	6,416	6,416	327,745	XXX	XXX
	common stock bearing the NAIC mark		P	· · · · · · · · · · · · · · · · · · ·			<u> </u>														

(a) For all common stock bearing the NAIC market indicator "U" provide: the number of such issues......0

Schedule DB - Part A - Section 1 - Options, Caps, Floors, Collars, Swaps and Forwards Open **NONE**

> Schedule DB - Part B - Section 1 - Futures Contracts Open **NONE**

Schedule DB - Part B - Section 1B - Brokers with whom cash deposits have been made **NONE**

Schedule DB - Part D - Section 1 - Counterparty Exposure for Derivative Instruments Open **NONE**

Schedule DB - Part D-Section 2 - Collateral for Derivative Instruments Open - Pledged By **NONE**

Schedule DB - Part D-Section 2 - Collateral for Derivative Instruments Open - Pledged To **NONE**

> Schedule DL - Part 1 - Reinvested Collateral Assets Owned **NONE**

> Schedule DL - Part 2 - Reinvested Collateral Assets Owned

NONE

SCH	ED	-		RT 1 - C	ASH			
1	2	3	End Depository 4	5		lance at End of Eac uring Current Quarte		9
Depository	Code	Rate of Interest		Amount of Interest Accrued at Current Statement Date	6 First Month	7 Second Month	8 Third Month	*
	Code	0.000			10,848,599	10.787.300		
JP Morgan Chase New York City, New York 0199998. Deposits in 0 depositories that do not exceed the allowable limit in any one depository (See instructions) - Open Depositories	xxx		0	0 0	10,848,599	10,787,300	10,769,411 0	xxx xxx
0199999. Totals - Open Depositories	XXX	XXX	0	0	10,848,599	10,787,300	10,769,411	XXX
0299998. Deposits in 0 depositories that do not exceed the allowable limit in any one depository (See instructions) - Suspended Depositories	xxx	xxx	0	0	0	0	0	xxx
0299999. Totals - Suspended Depositories	XXX	XXX	0	0	0	0	0	XXX
0399999. Total Cash on Deposit	XXX	XXX	0	0	10,848,599	10,787,300	10,769,411	XXX
0499999. Cash in Company's Office	XXX	XXX	XXX	XXX	0	0	0	XXX
	 							· · · · · · · · · · · · · · · · · · ·
0599999. Total - Cash	XXX	XXX	0	0	10,848,599	10,787,300	10,769,411	XXX

SCHEDULE E - PART 2 - CASH EQUIVALENTS

Show Investments Owned End of Current Quarter

1	2	3	4	5	6 Book/Adjusted	7 Amount of Interest	8 Amount Received
Description	Code	Date Acquired	Rate of Interest	Maturity Date	Carrying Value	Due and Accrued	During Year
0599999. Total - U.S. Government Bonds					0	0	0
1099999. Total - All Other Government Bonds					0	0	0
1799999. Total - U.S. States, Territories and Possessions Bonds					0	0	0
2499999. Total - U.S. Political Subdivisions Bonds					0	0	0
3199999. Total - U.S. Special Revenues Bonds					0	0	0
ABB Finance USA Corp Note Non Call 00037BAA0		03/07/2017		05/08/2017		5, 164	
3299999. Subtotal - Bonds - Industrial and Miscellaneous (Unaffiliated) - Issuer Obligations					800,321	5, 164	(4,596)
3899999. Total - Industrial and Miscellaneous (Unaffiliated) Bonds					800,321	5, 164	(4,596)
4899999. Total - Hybrid Securities					0	0	0
5599999. Total - Parent, Subsidiaries and Affiliates Bonds					0	0	0
6099999. Subtotal - SVO Identified Funds					0	0	0
7799999. Total - Issuer Obligations					800,321	5, 164	(4,596)
7899999. Total - Residential Mortgage-Backed Securities					0	0	0
7999999. Total - Commercial Mortgage-Backed Securities					0	0	0
8099999. Total - Other Loan-Backed and Structured Securities					0	0	0
8199999. Total - SVO Identified Funds					0	0	0
8399999. Total Bonds					800,321	5, 164	(4,596)
	·						
	·						
8699999 - Total Cash Equivalents					800,321	5, 164	(4,596)

Americhoice - Tennessee Report 2A - TennCare Income Statement CRA 2.30.14.3.3 and 2.30.14.3.4

CRA 2.30.14.3.3 and 2.30.14.3.4	East	Middle	West	Total TN
Member Months	481,489	506,757	402,960	1,391,206
Revenues: TennCare Capitation	166,543,148	173,142,888	140,570,513	480,256,549
Other Revenue - TennCare Bonuses	-	-	-	-
Other Revenue - Estimated TennCare Health Insurer Reimbursement Fee STAT Adjustments	- (1,111,536)	- (557,736)	- (7,545,918)	- (9,215,191)
Total Revenues	165,431,612	172,585,152	133,024,595	471,041,359
Estimated Expenses:				
Hospital and Medical (w/o Mental Health) Capitated Physician Services	-		-	-
Fee-for Service Physician Services	26,167,847	31,042,549	17,415,670	74,626,066
Inpatient Hospital Services Outpatient Hospital Services	22,066,296 14,025,166	33,999,333 16,407,699	19,990,473 11,631,965	76,056,102 42,064,830
Emergency Room Services	11,845,276	9,420,584	6,838,345	28,104,205
Dental Services Vision Services	- (287,146)	- 1,783,130	- 476,053	- 1,972,038
Pharmacy Services		-	-	-
Home Health Services Chiropractic Services	1,484,321	806,949	485,624	2,776,894
Radiology Services Laboratory Services	1,724,242 2,048,968	2,261,472 2,431,877	1,209,316 1,612,239	5,195,030 6,093,085
Durable Medical Equipment Services	2,048,988	2,107,793	1,675,840	5,865,619
Transportation Services Outside Referrals	1,297,595	1,893,105	2,061,526	5,252,227
Medical Incentive Pool and Withhold Adj	-	-	-	-
Occupancy, Depreciation and Amortization Nursing Facility Care	- 28,104,275	- 22,048,578	- 21,261,100	- 71,413,953
HCBS Services	8,379,840	8,184,064	8,790,398	25,354,302
Other Medical and Hospital Services - Write-Ins Subtotal Medical and Hospital	<u>6,694,649</u> 125,633,315	9,695,059 142,082,193	6,954,009 100,402,559	23,343,717 368,118,067
Mental Health and Substance Abuse Services				
Inpatient Psychiatric Facility Services	1,883,587	3,595,544	2,735,500	8,214,631
Inpatient Substance Abuse Treatment and Detox Outpatient Mental Health Services	268,589 910,838	708,204 2,125,797	207,922 507,163	1,184,716 3,543,798
Outpatient Substance Abuse Treatment and Detox	208,600	326,653	136,025	671,279
Housing/Residential Treatment Specialized Crisis Services	763,712 13,658	1,307,259 (2,160)	1,056,481 6,869	3,127,451 18,366
Psychiatric Rehab and Support Services	1,040,808	2,546,380	1,806,471	5,393,660
Case Management Forensics	284,681	728,665	376,361	1,389,706
Other Judicial	-	-	-	-
Pharmacy Lab Services	-	-	-	-
Transportation	6,347	4,607	8,433	19,387
Medical Incentive Pool and Withhold Adjustments Occupancy, Depreciation and Amortization	-	-	-	-
Other Mental Health and Substance Abuse Services PCP and Specialist Servcies	904,996	144,675	70,236	1,119,907
Other Mental Health Services - Write-Ins	1,584,111	1,154,240	501,988	3,240,339
Subtotal MH&SAS Subtotal Hospital, Medical, MH&SAS, CHOICES	7,869,927 133,503,242	12,639,864 154,722,057	7,413,450	27,923,240 396,041,307
LESS: Net Reinsurance Recoveries Incurred	-	-	-	-
Copayments Subrogation and Corrdination of Benefits	-		-	-
Subtotal Reinsurance, Copay, Subrogation			-	-
Total Hospital, Medical, MHS&S Administation:	133,503,242	154,722,057	107,816,008	396,041,307
Compensation	-	-	-	-
Direct and Allocated Admin expenses Marketing	-	-	-	-
Interest Expense Premium Tax Expense	- 11,378,131	- 13,331,536	- 9,176,233	- 33,885,900
Occupancy, Depreciation, and Amortization	-	-	-	-
Insurer Fee Other Administration - Write-Ins	- 18,136,684	- 19,455,632	- 15,228,479	- 52,820,795
Fines and Penalties - Other Write-Ins	122,699	63,333	(288,989)	(102,956)
Total Administration Expenses Total Expenses	29,637,514	32,850,501 187,572,558	24,115,723	86,603,738 482,645,046
Extraordinary Item				
Provision for Income Tax	801,799	(5,245,592)	382,502	(4,061,290)
Net Income (Loss)	1,489,056	(9,741,814)	710,361	(7,542,397)
Write-Ins for Other Revenues:				
Total Other Revenues			-	-
Write-Ins for Other Medical and Hospital:				
Other Miscellaneous	6,694,322	9,693,351	6,953,636	23,341,309
Other Capitated Services Total Other Medical and Hospital	6,694,649	1,708 9,695,059	<u> </u>	2,408 23,343,717
	.,	.,,	-,	-,,
Detail of Other MH and SAS: Other Miscellaneous	1,584,111	1,154,240	501,988	3,240,339
Total Other MH and SAS	1,584,111	1,154,240	501,988	3,240,339
Write-Ins for Other Administration:				
Administrative Services Fee	14,106,389	14,665,408	11,906,447	40,678,244
Behaviorial Healthcare Services Spectera Administration Fees	1,392,803	1,571,177	1,167,286	4,131,266
Other Miscellaneous Total Other Administration	2,637,492	3,219,047	2,154,746	8,011,285 52,820,795
	-	-	-	-

UnitedHealthcare Community Plan - East Tennessee Report 2A - TennCare Income Statement CRA 2.30.14.3.3 and 2.30.14.3.4

CRA 2.30.14.3.3 and 2.30.14.3.4			
Member Months	Current Qtr YTD Total as of <u>3/31/2017</u> 481,489	YTD Total as of 03/31/2017 481,489	Prior Year as of 12/31/2016 2,010,003
Revenues: TennCare Capitation Other Revenue - TennCare Bonuses	166,543,148	166,543,148	664,004,576 182,259
Other Revenue - Estimated TennCare Health Insurer Reimbursement Fee STAT Adjustments	(1,111,536)	- (1,111,536)	15,099,579 3,685,402
Total Revenues Estimated Expenses:	165,431,612	165,431,612	682,971,815
Hospital and Medical (w/o Mental Health) Capitated Physician Services			-
Fee-for Service Physician Services Inpatient Hospital Services	26,167,847 22,066,296	26,167,847 22,066,296	105,719,276 86,429,723
Outpatient Hospital Services Emergency Room Services Dental Services	14,025,166 11,845,276 -	14,025,166 11,845,276	58,956,834 51,408,216
Vision Services Pharmacy Services	(287,146)	(287,146)	2,317,209
Home Health Services Chiropractic Services Participers Services	1,484,321 - 1,724,242	1,484,321 - 1,724,242	5,579,299 - 7,728,290
Radiology Services Laboratory Services Durable Medical Equipment Services	2,048,968 2,081,986	2,048,968 2,081,986	7,967,070 9,215,777
Transportation Services Outside Referrals	1,297,595	1,297,595	9,185,386
Medical Incentive Pool and Withhold Adj Occupancy, Depreciation and Amortization Nursing Facility Care	- - 28,104,275	- - 28,104,275	- - 101,959,817
HCBS Services Other Medical and Hospital Services - Write-Ins	8,379,840 6,694,649	8,379,840 6,694,649	30,954,084 10,856,869
Subtotal Medical and Hospital Mental Health and Substance Abuse Services	125,633,315	125,633,315	488,277,852
Inpatient Psychiatric Facility Services Inpatient Substance Abuse Treatment and Detox	1,883,587 268,589	1,883,587 268,589	7,553,101 1,116,407
Outpatient Mental Health Services Outpatient Substance Abuse Treatment and Detox	910,838 208,600	910,838 208,600	4,030,229 1,220,678
Housing/Residential Treatment Specialized Crisis Services Psychiatric Rehab and Support Services	763,712 13,658 1,040,808	763,712 13,658 1,040,808	3,895,236 299,763 4,311,970
Case Management Forensics	284,681	284,681	8,725,162
Other Judicial Pharmacy Lab Services	-	-	-
Transportation Medical Incentive Pool and Withhold Adjustments	6,347	6,347	24,321
Occupancy, Depreciation and Amortization Other Mental Health and Substance Abuse Services PCP and Specialist Servcies	- 904,996	904,996	- 3,584,650
Other Mental Health Services - Write-Ins Subtotal MH&SAS	- 1,584,111 7,869,927	- 1,584,111 7,869,927	6,608,704 41,370,220
Subtotal Hospital, Medical, MH&SAS, CHOICES	133,503,242	133,503,242	529,648,072
Net Reinsurance Recoveries Incurred Copayments	-	-	-
Subrogation and Corrdination of Benefits Subtotal Reinsurance, Copay, Subrogation		133.503.242	-
Total Hospital, Medical, MHS&S Administation: Compensation	133,503,242	- 133,503,242	529,648,072
Direct and Allocated Admin expenses Marketing	-	-	-
Interest Expense Premium Tax Expense Occupancy, Depreciation, and Amortization	- 11,378,131 -	- 11,378,131 -	- 47,015,913
Insurer Fee Other Administration - Write-Ins	- 18,136,684	- 18,136,684	9,225,843 72,553,385
Fines and Penalties - Other Write-Ins Total Administration Expenses Total Expenses	122,699 29,637,514 163,140,756	122,699 29,637,514 163,140,756	100,802 128,895,943 658,544,015
Extraordinary Item	-	-	
Provision for Income Tax Net Income (Loss)	<u>801,799</u> 1,489,056	801,799 1,489,056	11,778,775 12,649,025
Write-Ins for Other Revenues:			
Total Other Revenues Write-Ins for Other Medical and Hospital:		<u> </u>	<u> </u>
Other Miscellaneous Other Capitated Services	6,694,322 327	6,694,322 327	10,851,612 5,257
Total Other Medical and Hospital	6,694,649	6,694,649	10,856,869
Detail of Other MH and SAS: Other Miscellaneous Total Other MH and SAS	1,584,111 1,584,111	1,584,111 1,584,111	6,608,704 6,608,704
Write-Ins for Other Administration: Administrative Services Fee	14,106,389	14,106,389	56,616,770
Administrative Services Services Spectera Administration Fees	1,392,803	1,392,803	5,732,744
Other Miscellaneous Total Other Administration	<u>2,637,492</u> 18,136,684	2,637,492 18,136,684	10,203,871 72,553,385

UnitedHealthcare Community Plan - Middle Tennessee Report 2A - TennCare Income Statement CRA 2.30.14.3.3 and 2.30.14.3.4

CRA 2.30.14.3.3 and 2.30.14.3.4			
	Current Qtr YTD		.
	Total as of 3/31/2017	YTD Total as of 03/31/2017	Prior Year as of 12/31/2016
Member Months	506,757	506,757	2,084,993
Revenues: TennCare Capitation	173,142,888	173,142,888	718,899,654
Other Revenue - TennCare Bonuses	-	-	60,880
Other Revenue - Estimated TennCare Health Insurer Reimbursement Fee STAT Adjustments	- (557,736)	- (557,736)	16,985,330 800,952
Total Revenues	172,585,152	172,585,152	736,746,816
Estimated Expenses:			
Hospital and Medical (w/o Mental Health)			
Capitated Physician Services Fee-for Service Physician Services	- 31,042,549	- 31,042,549	- 117,044,983
Inpatient Hospital Services	33,999,333	33,999,333	118,142,911
Outpatient Hospital Services Emergency Room Services	16,407,699 9,420,584	16,407,699 9,420,584	67,069,109 41,535,717
Dental Services	-	-	-
Vision Services Pharmacy Services	1,783,130	1,783,130	5,328,359
Home Health Services	806,949	806,949	2,860,179
Chiropractic Services Radiology Services	- 2,261,472	- 2,261,472	- 9,294,431
Laboratory Services	2,431,877	2,431,877	10,110,055
Durable Medical Equipment Services Transportation Services	2,107,793 1,893,105	2,107,793 1,893,105	9,395,212 10,673,025
Outside Referrals	-	-	-
Medical Incentive Pool and Withhold Adj Occupancy, Depreciation and Amortization		-	
Nursing Facility Care	22,048,578	22,048,578	84,472,090
HCBS Services	8,184,064	8,184,064	31,164,406
Other Medical and Hospital Services - Write-Ins Subtotal Medical and Hospital	<u>9,695,059</u> 142,082,193	9,695,059 142,082,193	<u>15,375,190</u> 522,465,667
Newtol Haaldh and Outrations About Osmilan			
Mental Health and Substance Abuse Services Inpatient Psychiatric Facility Services	3,595,544	3,595,544	7,822,664
Inpatient Substance Abuse Treatment and Detox	708,204	708,204	1,962,608
Outpatient Mental Health Services Outpatient Substance Abuse Treatment and Detox	2,125,797 326,653	2,125,797 326,653	8,013,202 1,363,026
Housing/Residential Treatment	1,307,259	1,307,259	4,082,630
Specialized Crisis Services Psychiatric Rehab and Support Services	(2,160) 2,546,380	(2,160) 2,546,380	25,637 7,241,653
Case Management	728,665	728,665	12,880,949
Forensics Other Judicial		-	
Pharmacy	-	-	
Lab Services Transportation	- 4,607	- 4,607	- 20,524
Medical Incentive Pool and Withhold Adjustments	4,007	- 4,007	- 20,524
Occupancy, Depreciation and Amortization	-	-	-
Other Mental Health and Substance Abuse Services PCP and Specialist Servcies	144,675	144,675	611,299
Other Mental Health Services - Write-Ins	1,154,240	1,154,240	4,830,661
Subtotal MH&SAS Subtotal Hospital, Medical, MH&SAS, CHOICES	12,639,864 154,722,057	12,639,864 154,722,057	48,854,852 571,320,520
LESS: Net Reinsurance Recoveries Incurred		-	
Copayments	-	-	-
Subrogation and Corrdination of Benefits Subtotal Reinsurance, Copay, Subrogation			
Total Hospital, Medical, MHS&S	154,722,057	154,722,057	571,320,520
Administation: Compensation	-	-	-
Direct and Allocated Admin expenses	-	-	-
Marketing Interest Expense		-	-
Premium Tax Expense	13,331,536	13,331,536	47,772,423
Occupancy, Depreciation, and Amortization Insurer Fee		-	- 10,378,036
Other Administration - Write-Ins	19,455,632	19,455,632	79,840,231
Fines and Penalties - Other Write-Ins Total Administration Expenses	<u>63,333</u> 32,850,501	<u>63,333</u> 32,850,501	<u>224,127</u> 138,214,817
Total Expenses	187,572,558	187,572,558	709,535,337
Extraordinary Item			
Provision for Income Tax	(5,245,592)	(5,245,592)	13,156,330
Net Income (Loss)	(9,741,814)	(9,741,814)	14,055,148
Write-Ins for Other Revenues:			
Total Other Revenues		<u> </u>	<u> </u>
Write-Ins for Other Medical and Hospital:			_
Other Miscellaneous	9,693,351	9,693,351	15,369,779
Other Capitated Services Total Other Medical and Hospital	1,708 9,695,059	1,708 9,695,059	5,411 15,375,190
	3,030,009	3,030,003	13,373,190
Detail of Other MH and SAS:	4 454 040	4 454 040	4 000 004
Other Miscellaneous Total Other MH and SAS	<u>1,154,240</u> 1,154,240	1,154,240 1,154,240	4,830,661 4,830,661
Write-Ins for Other Administration: Administrative Services Fee	14,665,408	14,665,408	61,171,151
Behaviorial Healthcare Services	1,571,177	1,571,177	6,390,070
Spectera Administration Fees Other Miscellaneous	- 3,219,047	- 3,219,047	- 12,279,011
Total Other Administration	19,455,632	19,455,632	79,840,231

UnitedHealthcare Community Plan - West Tennessee Report 2A - TennCare Income Statement West Tennessee CRA 2.30.14.3.3 and 2.30.14.3.4

	Current Qtr YTD Total as of 3/31/2017	YTD Total as of 03/31/2017	Prior Year as of 12/31/2016
Member Months Revenues:	402,960	402,960	1,696,174
TennCare Capitation Other Revenue - TennCare Bonuses	140,570,513	140,570,513	526,108,093 151,636
Other Revenue - Estimated TennCare Health Insurer Reimbursement Fee STAT Adjustments Total Revenues	- (7,545,918) 133,024,595	- (7,545,918) 133,024,595	11,973,253 8,533,298
Total Revenues	-	133,024,595	546,766,280
Estimated Expenses: Hospital and Medical (w/o Mental Health)	-		
Capitated Physician Services	-	-	-
Fee-for Service Physician Services Inpatient Hospital Services	17,415,670 19,990,473	17,415,670 19,990,473	70,012,134 75,961,507
Outpatient Hospital Services	11,631,965	11,631,965	45,059,312
Emergency Room Services Dental Services	6,838,345	6,838,345	28,450,747
Vision Services	476,053	476,053	1,673,709
Pharmacy Services Home Health Services	- 485.624	- 485,624	- 1,828,660
Chiropractic Services		403,024	-
Radiology Services	1,209,316	1,209,316	4,408,379
Laboratory Services Durable Medical Equipment Services	1,612,239 1,675,840	1,612,239 1,675,840	6,316,956 6,867,538
Transportation Services	2,061,526	2,061,526	8,534,376
Outside Referrals Medical Incentive Pool and Withhold Adj	-	-	-
Occupancy, Depreciation and Amortization	-	-	-
Nursing Facility Care HCBS Services	21,261,100 8,790,398	21,261,100 8,790,398	80,222,834 32,612,609
Other Medical and Hospital Services - Write-Ins	6,954,009	6,954,009	11,244,748
Subtotal Medical and Hospital	100,402,559	100,402,559	373,193,510
Mental Health and Substance Abuse Services	-		
Inpatient Psychiatric Facility Services	2,735,500	2,735,500	9,013,779
Inpatient Substance Abuse Treatment and Detox Outpatient Mental Health Services	207,922 507,163	207,922 507,163	590,790 1,756,438
Outpatient Substance Abuse Treatment and Detox	136,025	136,025	512,673
Housing/Residential Treatment Specialized Crisis Services	1,056,481 6,869	1,056,481 6,869	3,446,150 48,413
Psychiatric Rehab and Support Services	1,806,471	1,806,471	7,564,452
Case Management Forensics	376,361	376,361	5,994,619
Other Judicial		-	-
Pharmacy	-	-	-
Lab Services Transportation	- 8,433	- 8,433	- 27,126
Medical Incentive Pool and Withhold Adjustments	-	-	-
Occupancy, Depreciation and Amortization Other Mental Health and Substance Abuse Services	- 70,236	- 70,236	- 215,720
PCP and Specialist Servcies	-	-	-
Other Mental Health Services - Write-Ins Subtotal MH&SAS	<u>501,988</u> 7,413,450	<u>501,988</u> 7,413,450	2,599,355 31,769,515
Subtotal Hospital, Medical, MH&SAS, CHOICES	107,816,008	107,816,008	404,963,025
LESS:			
Net Reinsurance Recoveries Incurred	-	-	-
Copayments Subrogation and Corrdination of Benefits	-	-	-
Subtotal Reinsurance, Copay, Subrogation	-	-	-
Total Hospital, Medical, MHS&S Administation:	107,816,008	107,816,008	404,963,025
Compensation	-	-	-
Direct and Allocated Admin expenses Marketing		-	-
Interest Expense		-	-
Premium Tax Expense Occupancy, Depreciation, and Amortization	9,176,233	9,176,233	35,434,635
Insurer Fee	-		7,315,657
Other Administration - Write-Ins Fines and Penalties - Other Write-Ins	15,228,479 (288,989)	15,228,479	58,080,588
Total Administration Expenses	24,115,723	(288,989) 24,115,723	<u>149,888</u> 100,980,769
Total Expenses	131,931,731	131,931,731	505,943,793
Extraordinary Item	-	-	-
Provision for Income Tax	382,502	382,502	16,848,350
Net Income (Loss)	710,361	710,361	23,974,136
Write-Ins for Other Revenues:	-		
Total Other Revenues		-	
Write-Ins for Other Medical and Hospital:	-		
Other Miscellaneous Other Capitated Services	6,953,636	6,953,636	11,243,736
Total Other Medical and Hospital	<u>373</u> 6,954,009	<u> </u>	1,012 11,244,748
Detail of Other MH and SAS:	-		
Other Miscellaneous	- 501,988	501,988	2,599,355
Total Other MH and SAS	501,988	501,988	2,599,355
Write-Ins for Other Administration:	-		
Administrative Services Fee	11,906,447	11,906,447	44,785,357
Behaviorial Healthcare Services Spectera Administration Fees	1,167,286	1,167,286	4,840,487
Other Miscellaneous	2,154,746	2,154,746	8,454,744
Total Other Administration	15,228,479	15,228,479	58,080,588

RECEIM

2017 MAY 15 PM 3:23 C&I TENNGARE

UnitedHealthcare COMMUNITY & STATE

Actuarial Certification

Carrier:	UnitedHealthcare Plan of the River Valley, Inc.
Date:	April 12, 2017
Valuation Date:	March 2017
Subject:	Tenncare Claim Reserve Estimate (IBNR) as of March 2017 – Risk Business – Eastern Tennessee – Long Term Care

I, Kevin Francis, am Vice President of Actuarial Services for United HealthCare Community and State. I am a member of the American Academy of Actuaries and am qualified to render the actuarial opinion contained herein.

In my opinion, the claim reserve estimate (IBNR) of \$15,413,229 provides good and sufficient provision for all unpaid claim liabilities and was computed in accordance with currently accepted actuarial standards.

Note that, as of March 2017, this block of business had approximately 3,700 members.

Kevin Francis, FSA, MAAA Vice President of Actuarial Services United HealthCare Community and State 9800 Health Care Lane, Minnetonka, MN 55343 (952) 931-4690 E-mail: kevin.francis@uhc.com

UnitedHealthcare COMMUNITY & STATE

Actuarial Certification

Carrier:	UnitedHealthcare Plan of the River Valley, Inc.
Date:	April 12, 2017
Valuation Date:	March 2017
Subject:	Tenncare Claim Reserve Estimate (IBNR) as of March 2017 – Risk Business – Eastern Tennessee – Excluding Long Term Care

I, Kevin Francis, am Vice President of Actuarial Services for United HealthCare Community and State. I am a member of the American Academy of Actuaries and am qualified to render the actuarial opinion contained herein.

In my opinion, the claim reserve estimate (IBNR) of \$36,417,617 provides good and sufficient provision for all unpaid claim liabilities and was computed in accordance with currently accepted actuarial standards.

Note that, as of March 2017, this block of business had approximately 153,100 members.

Kevin Francis, FSA, MAAA Vice President of Actuarial Services United HealthCare Community and State 9800 Health Care Lanc, Minnetonka, MN 55343 (952) 931-4690 E-mail: kevin.francis@uhc.com

UnitedHealthcare COMMUNITY & STATE

Actuarial Certification

Carrier:	UnitedHealthcare Plan of the River Valley, Inc.
Date:	April 12, 2017
Valuation Date:	March 2017
Subject:	Tenncare Claim Reserve Estimate (IBNR) as of March 2017 – Risk Business – Middle Tennessee – Long Term Care

I, Kevin Francis, am Vice President of Actuarial Services for United HealthCare Community and State. I am a member of the American Academy of Actuaries and am qualified to render the actuarial opinion contained herein.

In my opinion, the claim reserve estimate (IBNR) of \$13,438,864 provides good and sufficient provision for all unpaid claim liabilities and was computed in accordance with currently accepted actuarial standards.

Note that, as of March 2017, this block of business had approximately 3,300 members.

----- ī

Kevin Francis, FSA, MAAA Vice President of Actuarial Services United HealthCare Community and State 9800 Health Care Lane, Minnetonka, MN 55343 (952) 931-4690 E-mail: kevin.francis@uhc.com

UnitedHealthcare

Actuarial Certification

Carrier:	UnitedHealthcare Plan of the River Valley, Inc.
Date:	April 12, 2017
Valuation Date:	March 2017
Subject:	Tenncare Claim Reserve Estimate (IBNR) as of March 2017 – Risk Business – Middle Tennessee – Excluding Long Term Care

I, Kevin Francis, am Vice President of Actuarial Services for United HealthCare Community and State. I am a member of the American Academy of Actuaries and am qualified to render the actuarial opinion contained herein.

In my opinion, the claim reserve estimate (IBNR) of \$50,585,928 provides good and sufficient provision for all unpaid claim liabilities and was computed in accordance with currently accepted actuarial standards.

Note that, as of March 2017, this block of business had approximately 164,100 members.

Kevin Francis, FSA, MAAA Vice President of Actuarial Services United HealthCare Community and State 9800 Health Care Lane, Minnetonka, MN 55343 (952) 931-4690 E-mail: kevin.francis@uhc.com

UnitedHealthcare COMMUNITY & STATE

Actuarial Certification

Carrier:	UnitedHealthcare Plan of the River Valley, Inc.
Date:	April 12, 2017
Valuation Date:	March 2017
Subject:	Tenncare Claim Reserve Estimate (IBNR) as of March 2017 – Risk Business – Western Tennessee – Long Term Care

I, Kevin Francis, am Vice President of Actuarial Services for United HealthCare Community and State. I am a member of the American Academy of Actuaries and am qualified to render the actuarial opinion contained herein.

In my opinion, the claim reserve estimate (IBNR) of \$12,672,177 provides good and sufficient provision for all unpaid claim liabilities and was computed in accordance with currently accepted actuarial standards.

Note that, as of March 2017, this block of business had approximately 3,100 members.

K.J

Kevin Francis, FSA, MAAA Vice President of Actuarial Services United HealthCare Community and State 9800 Health Care Lanc, Minnetonka, MN 55343 (952) 931-4690 E-mail: kevin.francis@uhc.com

UnitedHealthcare COMMUNITY & STATE

Actuarial Certification

Carrier:	UnitedHealthcare Plan of the River Valley, Inc.
Date:	April 12, 2017
Valuation Date:	March 2017
Subject:	Tenncare Claim Reserve Estimate (IBNR) as of March 2017 – Risk Business – Western Tennessee – Excluding Long Term Care

I, Kevin Francis, am Vice President of Actuarial Services for United HealthCare Community and State. I am a member of the American Academy of Actuaries and am qualified to render the actuarial opinion contained herein.

In my opinion, the claim reserve estimate (IBNR) of \$30,744,452 provides good and sufficient provision for all unpaid claim liabilities and was computed in accordance with currently accepted actuarial standards.

Note that, as of March 2017, this block of business had approximately 128,600 members.

K. P.

Kevin Francis, FSA, MAAA Vice President of Actuarial Services United HealthCare Community and State 9800 Health Care Lane, Minnetonka, MN 55343 (952) 931-4690 E-mail: kevin.francis@uhc.com



April 12, 2017

STATEMENT OF ACTUARIAL OPINION

Statutory Quarterly Statement of United Healthcare Plan of the River Valley, Inc.

Medicaid Risk Business in Eastern Tennessee, Long Term Care

As of and for the Period Ended March 31, 2017

I, Kevin Francis, am a Member of the American Academy of Actuaries (Academy) and Vice President of Actuarial Services for United Healthcare Plan of the River Valley, Inc.'s Medicaid plans. I meet the Academy qualification standards for rendering this statement of actuarial opinion.

This statement is for United Healthcare Plan of the River Valley, Inc.'s Medicaid Long Term Care risk business in Eastern Tennessee, which had approximately 3,700 members in March 2017. This business became effective August 1, 2010.

I have examined the actuarial assumptions and methods used in determining the loss reserves listed below, as prepared for filing with regulatory officials as of March 31, 2017.

I have determined that the appropriate level for claims liability for this block of business is \$15,413,229.

Note that in the annual statement, both Medicaid and non-Medicaid businesses are combined.

My examination included such review of the actuarial assumptions and actuarial methods and of the underlying basic liability records and such tests of the actuarial calculations as I considered necessary.

In my opinion the amounts carried in the balance sheet on account of the actuarial items identified above:

- a) Are computed in accordance with presently accepted actuarial standards consistently applied and are fairly stated in accordance with sound actuarial principles;
- b) Are based on actuarial assumptions which are in accordance with or stronger than those called for in related contract provisions and are appropriate for the purpose for which the statement was prepared;
- c) Meet the requirements of the laws of the State of Tennessee;

- d) Make good and sufficient provision for all unpaid claims and other actuarial liabilities of the organization guaranteed under the terms of its contracts and agreements;
- e) Are computed on the basis of actuarial assumptions and methods consistent in all material respects with those used in computing the corresponding items in the annual statement of the preceding year-end; and
- f) Include provision, in the aggregate, for all actuarial reserves and related statement items which ought to be established.

The actuarial methods, considerations and analyses used in forming my opinion conform to the appropriate Standards of Practice as promulgated from time to time by the Actuarial Standards Board, whose standards form the basis of this statement of opinion.

This statement has been prepared for inclusion with United Healthcare Plan of the River Valley, Inc.'s statutory quarterly statement for filing with regulatory authorities of the State of Tennessee and is intended for no other purpose.

April 12, 2017

Kevin Francis, FSA, MAAA Vice President of Actuarial Services United HealthCare Community and State 9800 Health Care Lane, Minnetonka, MN 55343 (952) 931-4690 E-mail: kevin.francis@uhc.com



April 12, 2017

STATEMENT OF ACTUARIAL OPINION

Statutory Quarterly Statement of United Healthcare Plan of the River Valley, Inc.

Medicaid Risk Business in Eastern Tennessee, Excluding Long Term Care

As of and for the Period Ended March 31, 2017

I, Kevin Francis, am a Member of the American Academy of Actuaries (Academy) and Vice President of Actuarial Services for United Healthcare Plan of the River Valley, Inc.'s Medicaid plans. I meet the Academy qualification standards for rendering this statement of actuarial opinion.

This statement is for United Healthcare Plan of the River Valley, Inc.'s Medicaid risk business in Eastern Tennessee, which had approximately 153,100 members in March 2017. This business became effective July 1, 2009.

I have examined the actuarial assumptions and methods used in determining the loss reserves listed below, as prepared for filing with regulatory officials as of March 31, 2017.

I have determined that the appropriate level for claims liability for this block of business is \$36,417,617.

Note that in the annual statement, both Medicaid and non-Medicaid businesses are combined.

My examination included such review of the actuarial assumptions and actuarial methods and of the underlying basic liability records and such tests of the actuarial calculations as I considered necessary.

In my opinion the amounts carried in the balance sheet on account of the actuarial items identified above:

- a) Are computed in accordance with presently accepted actuarial standards consistently applied and are fairly stated in accordance with sound actuarial principles;
- b) Are based on actuarial assumptions which are in accordance with or stronger than those called for in related contract provisions and are appropriate for the purpose for which the statement was prepared;
- c) Meet the requirements of the laws of the State of Tennessee;
- d) Make good and sufficient provision for all unpaid claims and other actuarial liabilities of the organization guaranteed under the terms of its contracts and agreements;

- e) Are computed on the basis of actuarial assumptions and methods consistent in all material respects with those used in computing the corresponding items in the annual statement of the preceding year-end; and
- f) Include provision, in the aggregate, for all actuarial reserves and related statement items which ought to be established.

The actuarial methods, considerations and analyses used in forming my opinion conform to the appropriate Standards of Practice as promulgated from time to time by the Actuarial Standards Board, whose standards form the basis of this statement of opinion.

This statement has been prepared for inclusion with United Healthcare Plan of the River Valley, Inc.'s statutory quarterly statement for filing with regulatory authorities of the State of Tennessee and is intended for no other purpose.

April 12, 2017

Kevin Francis, FSA, MAAA Vice President of Actuarial Services United HealthCare Community and State 9800 Health Care Lane, Minnetonka, MN 55343 (952) 931-4690 E-mail: kevin.francis@uhc.com



April 12, 2017

STATEMENT OF ACTUARIAL OPINION

Statutory Quarterly Statement of United Healthcare Plan of the River Valley, Inc.

Medicaid Risk Business in Middle Tennessee, Long Term Care

As of and for the Period Ended March 31, 2017

I, Kevin Francis, am a Member of the American Academy of Actuaries (Academy) and Vice President of Actuarial Services for United Healthcare Plan of the River Valley, Inc.'s Medicaid plans. I meet the Academy qualification standards for rendering this statement of actuarial opinion.

This statement is for United Healthcare Plan of the River Valley, Inc.'s Medicaid Long Term Care risk business in Middle Tennessee, which had approximately 3,300 members in March 2017. This business became effective March 1, 2010.

I have examined the actuarial assumptions and methods used in determining the loss reserves listed below, as prepared for filing with regulatory officials as of March 31, 2017.

I have determined that the appropriate level for claims liability for this block of business is \$13,438,864.

Note that in the annual statement, both Medicaid and non-Medicaid businesses are combined.

My examination included such review of the actuarial assumptions and actuarial methods and of the underlying basic liability records and such tests of the actuarial calculations as I considered necessary.

In my opinion the amounts carried in the balance sheet on account of the actuarial items identified above:

- a) Are computed in accordance with presently accepted actuarial standards consistently applied and are fairly stated in accordance with sound actuarial principles;
- b) Are based on actuarial assumptions which are in accordance with or stronger than those called for in related contract provisions and are appropriate for the purpose for which the statement was prepared;
- c) Meet the requirements of the laws of the State of Tennessee;
- d) Make good and sufficient provision for all unpaid claims and other actuarial liabilities of the organization guaranteed under the terms of its contracts and agreements;

- e) Are computed on the basis of actuarial assumptions and methods consistent in all material respects with those used in computing the corresponding items in the annual statement of the preceding year-end; and
- f) Include provision, in the aggregate, for all actuarial reserves and related statement items which ought to be established.

The actuarial methods, considerations and analyses used in forming my opinion conform to the appropriate Standards of Practice as promulgated from time to time by the Actuarial Standards Board, whose standards form the basis of this statement of opinion.

This statement has been prepared for inclusion with United Healthcare Plan of the River Valley, Inc.'s statutory quarterly statement for filing with regulatory authorities of the State of Tennessee and is intended for no other purpose.

April 12, 2017

Kevin Francis, FSA, MAAA Vice President of Actuarial Services United HealthCare Community and State 9800 Health Care Lane, Minnetonka, MN 55343 (952) 931-4690 E-mail: kevin.francis@uhc.com



April 12, 2017

STATEMENT OF ACTUARIAL OPINION

Statutory Quarterly Statement of United Healthcare Plan of the River Valley, Inc.

Medicaid Risk Business in Middle Tennessee, Excluding Long Term Care

As of and for the Period Ended March 31, 2017

I, Kevin Francis, am a Member of the American Academy of Actuaries (Academy) and Vice President of Actuarial Services for United Healthcare Plan of the River Valley, Inc.'s Medicaid plans. I meet the Academy qualification standards for rendering this statement of actuarial opinion.

This statement is for United Healthcare Plan of the River Valley, Inc.'s Medicaid risk business in Middle Tennessee, which had approximately 164,100 members in March 2017. This business became effective April 1, 2007.

I have examined the actuarial assumptions and methods used in determining the loss reserves listed below, as prepared for filing with regulatory officials as of March 31, 2017.

I have determined that the appropriate level for claims liability for this block of business is \$50,585,928.

Note that in the annual statement, both Medicaid and non-Medicaid businesses are combined.

My examination included such review of the actuarial assumptions and actuarial methods and of the underlying basic liability records and such tests of the actuarial calculations as I considered necessary.

In my opinion the amounts carried in the balance sheet on account of the actuarial items identified above:

- a) Are computed in accordance with presently accepted actuarial standards consistently applied and are fairly stated in accordance with sound actuarial principles;
- b) Are based on actuarial assumptions which are in accordance with or stronger than those called for in related contract provisions and are appropriate for the purpose for which the statement was prepared;
- c) Meet the requirements of the laws of the State of Tennessee;
- d) Make good and sufficient provision for all unpaid claims and other actuarial liabilities of the organization guaranteed under the terms of its contracts and agreements;

- e) Are computed on the basis of actuarial assumptions and methods consistent in all material respects with those used in computing the corresponding items in the annual statement of the preceding year-end; and
- f) Include provision, in the aggregate, for all actuarial reserves and related statement items which ought to be established.

The actuarial methods, considerations and analyses used in forming my opinion conform to the appropriate Standards of Practice as promulgated from time to time by the Actuarial Standards Board, whose standards form the basis of this statement of opinion.

This statement has been prepared for inclusion with United Healthcare Plan of the River Valley, Inc.'s statutory quarterly statement for filing with regulatory authorities of the State of Tennessee and is intended for no other purpose.

April 12, 2017

AN

Kevin Francis, FSA, MAAA Vice President of Actuarial Services United HealthCare Community and State 9800 Health Care Lane, Minnetonka, MN 55343 (952) 931-4690 E-mail: kevin.francis@uhc.com



April 12, 2017

STATEMENT OF ACTUARIAL OPINION

Statutory Quarterly Statement of United Healthcare Plan of the River Valley, Inc.

Medicaid Risk Business in Western Tennessee, Long Term Care

As of and for the Period Ended March 31, 2017

I, Kevin Francis, am a Member of the American Academy of Actuaries (Academy) and Vice President of Actuarial Services for United Healthcare Plan of the River Valley, Inc.'s Medicaid plans. I meet the Academy qualification standards for rendering this statement of actuarial opinion.

This statement is for United Healthcare Plan of the River Valley, Inc.'s Medicaid Long Term Care risk business in Western Tennessee, which had approximately 3,100 members in March 2017. This business became effective August 1, 2010.

I have examined the actuarial assumptions and methods used in determining the loss reserves listed below, as prepared for filing with regulatory officials as of March 31, 2017.

I have determined that the appropriate level for claims liability for this block of business is \$12,672,177.

Note that in the annual statement, both Medicaid and non-Medicaid businesses are combined.

My examination included such review of the actuarial assumptions and actuarial methods and of the underlying basic liability records and such tests of the actuarial calculations as I considered necessary.

In my opinion the amounts carried in the balance sheet on account of the actuarial items identified above:

- a) Are computed in accordance with presently accepted actuarial standards consistently applied and are fairly stated in accordance with sound actuarial principles;
- b) Are based on actuarial assumptions which are in accordance with or stronger than those called for in related contract provisions and are appropriate for the purpose for which the statement was prepared;
- c) Meet the requirements of the laws of the State of Tennessee;
- d) Make good and sufficient provision for all unpaid claims and other actuarial liabilities of the organization guaranteed under the terms of its contracts and agreements;

- e) Are computed on the basis of actuarial assumptions and methods consistent in all material respects with those used in computing the corresponding items in the annual statement of the preceding year-end; and
- f) Include provision, in the aggregate, for all actuarial reserves and related statement items which ought to be established.

The actuarial methods, considerations and analyses used in forming my opinion conform to the appropriate Standards of Practice as promulgated from time to time by the Actuarial Standards Board, whose standards form the basis of this statement of opinion.

This statement has been prepared for inclusion with United Healthcare Plan of the River Valley, Inc.'s statutory quarterly statement for filing with regulatory authorities of the State of Tennessee and is intended for no other purpose.

April 12, 2017

Kevin Francis, FSA, MAAA Vice President of Actuarial Services United HealthCare Community and State 9800 Health Care Lane, Minnetonka, MN 55343 (952) 931-4690 E-mail: kevin.francis@uhc.com



April 12, 2017

STATEMENT OF ACTUARIAL OPINION

Statutory Quarterly Statement of United Healthcare Plan of the River Valley, Inc.

Medicaid Risk Business in Western Tennessee, Excluding Long Term Care

As of and for the Period Ended March 31, 2017

I, Kevin Francis, am a Member of the American Academy of Actuaries (Academy) and Vice President of Actuarial Services for United Healthcare Plan of the River Valley, Inc.'s Medicaid plans. I meet the Academy qualification standards for rendering this statement of actuarial opinion.

This statement is for United Healthcare Plan of the River Valley, Inc.'s Medicaid risk business in Western Tennessee, which had approximately 128,600 members in March 2017. This business became effective November 1, 2008.

I have examined the actuarial assumptions and methods used in determining the loss reserves listed below, as prepared for filing with regulatory officials as of March 31, 2017.

I have determined that the appropriate level for claims liability for this block of business is \$30,744,452.

Note that in the annual statement, both Medicaid and non-Medicaid businesses are combined.

My examination included such review of the actuarial assumptions and actuarial methods and of the underlying basic liability records and such tests of the actuarial calculations as I considered necessary.

In my opinion the amounts carried in the balance sheet on account of the actuarial items identified above:

- a) Are computed in accordance with presently accepted actuarial standards consistently applied and are fairly stated in accordance with sound actuarial principles;
- b) Are based on actuarial assumptions which are in accordance with or stronger than those called for in related contract provisions and are appropriate for the purpose for which the statement was prepared;
- c) Meet the requirements of the laws of the State of Tennessee;
- d) Make good and sufficient provision for all unpaid claims and other actuarial liabilities of the organization guaranteed under the terms of its contracts and agreements;

- e) Are computed on the basis of actuarial assumptions and methods consistent in all material respects with those used in computing the corresponding items in the annual statement of the preceding year-end; and
- f) Include provision, in the aggregate, for all actuarial reserves and related statement items which ought to be established.

The actuarial methods, considerations and analyses used in forming my opinion conform to the appropriate Standards of Practice as promulgated from time to time by the Actuarial Standards Board, whose standards form the basis of this statement of opinion.

This statement has been prepared for inclusion with United Healthcare Plan of the River Valley, Inc.'s statutory quarterly statement for filing with regulatory authorities of the State of Tennessee and is intended for no other purpose.

April 12, 2017

Kevin Francis, FSA, MAAA Vice President of Actuarial Services United HealthCare Community and State 9800 Health Care Lane, Minnetonka, MN 55343 (952) 931-4690 E-mail: kevin.francis@uhc.com

United Healthcare C & S - Tennessee Retroactive Revenue Accrual Summary March-17

IDB	Mid 7	Mid TN - TANF		Mid TN - LTC		West TN - TANF		West TN - LTC		East TN - TANF		East TN - LTC	
	Mbrs	Rev	Mbrs	Rev	Mbrs	Rev	Mbrs	Rev	Mbrs	Rev	Mbrs	Rev	
Oct-16	98	100,487.78	2	10,542.17	67	70,810.42	1	6,919.35	111	86,018.78	2	14,219.01	
Nov-16	217	219,389.00	6	34,255.46	150	156,108.53	2	16,639.79	249	186,164.79	6	34,838.38	
Dec-16	387	362,345.73	13	79,591.06	256	253,392.03	3	26,773.25	415	302,032,76	12	71,706.13	
Jan-17	644	542,582.65	27	162,302.63	394	366,277.67	(2)	31,586.99	635	436,914.99	18	121,115.45	
Feb-17	1,236	838,771.24	37	252,030.10	729	559,729.95	(12)	19,851.40	1,137	687,505.61	12	141,541.17	
Mar-17	2,252	1,253,619.63	58	435,335.90	1,131	843,046.74	(5)	156,640.30	1,721	1,053,997.52	30	323,265.04	
Total	4,834	3,317,196.03	142	974,057.32	2,727	2,249,365.34	(13)	258,411.08	4,268	2,752,634.45	81	706,685.18	

Prior Month	5,214	3,432,014.52	128	908,169.26	2,811	2,271,857.43	(22)	157,400.37	3,967	2,712,525.81	36	453,678.25
	(201)	(11.1.0.10.10)		15 000 07	(0.2)	(00, 100, 00)	0	101 010 71	201	10 100 74		052.004.02
Change from Prior Month	(381)	(114,818.49)	14	65,888.06	(83)	(22,492.09)	9	101,010.71	301	40,108.64	44	253,006.93

	Pri	or Month	Cur	rent Month	Inc/(De	cr) in Accrual
	Mbrs	Revenue	Mbrs	Revenue	Mbrs	Revenue
TANF	11,992	8,416,397.76	11,829	8,319,195.82	(163)	(97,201.94)
LTC	142	1,519,247.88	210	1,939,153.58	68	419,905.70
TOTALS	12,134	9,935,645.64	12,039	10,258,349.40	(95)	322,703.76

Comments:

UHC	Plan of the River Valley				
Reconciliation of	Cash to Accrual Basis Accoun	ting			
As	of December 31, 2016				
	86: 4-11-	Frat	Mant	Concellidated	Kau
Cash received per premium tax reconciliation	<u>Middle</u> 190,832,277	<u>East</u> 156,421,650	<u>West</u> 132,225,822	<u>Consolidated</u> 479,479,749	<u>Key</u>
Change in accruals	(15,508,122)	11,972,898	9,588,653	6,053,429	а
Change in withhold	(1,094,266)	(1,851,401)	(1,243,962)	(4,189,629)	b
Cash Received for Rescinded Liquidated Damages	(1,087,000)	((· · · · · · · · · · · · · · · · · · ·	(1,087,000)	h
2016 STAT Entry	(557,736)	(1,111,536)	(7,545,918)	(9,215,191)	Ĭ
Accrual basis	172,585,152	165,431,612	133,024,595	471,041,359	
2A Reported premiums	172,585,152	165,431,612	133,024,595	471,041,359	
Difference					

(a) Consis	stent with NAIC guidelines, UPRV records premiums on an accrual basis of accounting. The decrease in Accruals is driven by \$6.0M decrease in Ris
Adjusted	Rate (RAR), \$1.5 Increase in MWOS and offset by \$1.5M decrease in Retro Accrual.
(b) This it	em is created due to receipt of December withhold.
(h) Amou	nt is Cash received for rescined Liquidated Damages.
() 2016 re	evenue STAT adjustment due to Actual Risk Adjusted rates for 2016 Received January 2017. Adjustment is for the variance from estimate to actuals

Accrual change is calculated as follows:	Middle	East	West	Consolidated
Reversal of Dec 2016 future retro accrual	(4,320,820)	(2,210,308)	(2,142,622)	(8,673,751)
Reversal of Dec 2016 MWOS recoupment accrual	5,914,043	6,583,945	4,789,210	17,287,198
December 2016 future retro accrual	4,291,253	3,459,320	2,507,776	10,258,349
December 2016 members without services revenue accrual	(6,424,311)	(7,153,831)	(5,211,811)	(18,789,953)
Reveral of Dec 2016 RAR accrual	(17,573,908)	16,267,586	11,768,058	10,461,737
Mar 2017 Risk Adj Rate Accl	2,605,621	(4,973,813)	(2,121,958)	(4,490,150)
Total change in accrual	(15,508,122)	11,972,898	9,588,653	6,053,429

-

RECEIVED

12/31/2016 AR balance by component					Medicald	LTC	Medicald	LTC		Medicald	LTC	
					Accrual for LTC members not receiving services (held in account 65500-03000-	Accrual for LTC members not receiving services (held in account 55600-03000-24599	(A) Accrual for Future	(A) Accrual for Future				
Tennstare withhold	Tenncare Medicald withhold	Tenncare LTC withhold			24599 on 12/31/2016)	on 12/31/2016)	retro premium	retro premium				
GL Accrual for future retroactive premium							7,644,227.99	1,029,522.04	8,673,751			
GL Accrual for LTC members not receiving LTC services					1,223,174 84	(18,510,373)			(17,287,198)			
GL belance 12/31/2016	*	3			1,223,175	(16,510,373)	- 7,644,228	1,029.523	(8.613,447)			
				Current LTC withhold			Premium to record sent	Premium to record sent	Total deposits related to			
2017 Cash receipts related to 2016 service dates	Prior Medicaid withhold paid	Prior LTC withhold paid	Current Medicald withhold on 2016 service dates	on 2016 service dates			in 820 remittance	In 820 remittance	2016			
Jan-17 Feb-17 Mar-17 Apr-17	(91,598) (51,971)	(14,946) (3,485)	91,598 51,971 (18,609)	14,946 3,485 55,099			(3,663,909) (2,078,827) 744,343	(139,407)	(4,155,222) (2,269,322) (1,478,574)	(3,572,311) (2,118,454) 673,764	(582,911) (150,868) (2,152,338)	(4,155,222) (2,269,322) (1,478,574)
May-17 Jun-17 Jul-17										1000		
Aug-17										31	1	
Sep-17 Oct-17	•	- 4									1	
Nov-17	*									1		1
Dec-17	2	1.	741				*	:+	¥2	54	#-"	18
Total 2017 cash deposits for 2016 retro cash							(4,996,393)	(2,941,216)	(7.903,118)	(4,995,393)	(2,941,216)	(7.939,608)

STATEMENT AS OF MARCH 31, 2017 OF UNITEDHEALTHCARE PLAN OF THE RIVER VALLEY, INC.

EXHIBIT OF PREMIUMS, ENROLLMENT AND UTILIZATION

Tennessee	1	Compre (Hospital &		4	5	6	7	8	9	10
	-									
		2	3							
	Total	Individual	Group	Medicare Supplement	Vision Only	Dental Only	Federal Employees Health Benefit Plan	Medicare	Medicaid	Other
Total Members at end of:	TOTAL	marviada	Oroup	ouppiement	Only	Only		Wedicare	Wedicald	Other
1. Prior Year	529,563		552					45,725	483,286	
2. First Quarter	504,315		493					48,047	455,775	
3. Second Quarter	-		-					3	-	
4. Third Quarter			-				1	<u>ii</u>		
5. Current Year	-		-					-		
6. Current Year Member Months	1,534,864		1,477					142,181	1,391,206	
Total Member Ambulatory Encounters for Year:										
7. Physician	1,295,062		729					323,573	970,760	
8. Non-Physician	997,844		38					183,161	814,645	
9. Total	2,292,906		767					506,734	1,785,405	
10. Hospital Patient Days Incurred	728,033		50					43,767	684,216	
11. Number of Inpatient Admissions	50,581		3					5,936	44,642	
12. Health Premiums Written	671,262,924		611,401					199,610,164	471,041,359	
13. Life Premiums Direct	-		-						a	
14. Property/Casualty Premiums Written	14 A							-	S 1	
15. Health Premiums Earned	667,945,213		611,401					196,286,379	471,047,434	
16. Property/Casualty Premiums Earned	-							-	-	
17. Amount Paid for Provision of Health Care Services	532,396,743		402,914					128,248,196	403,745,634	
18. Amount Incurred for Provision of Health Care Servicies	522,867,021		367,501					126,458,213	396,041,307	

STATEMENT AS OF MARCH 31, 2017 FOR UNITEDHEALTHCARE PLAN OF THE RIVER VALLEY, INC.

.

EXHIBIT 2 - ACCIDENT AND HEALTH PREMIUMS DUE AND UNPAID

Individually list all debtors with account balances the greater of 10% of gross Premiums Receivable or \$10,000.

Name of Debtor	1-30 Days	31-60 Days	61-90 Days	Over 90 Days	Non Admitted	Admitted
Total Individuals	· · · · · ·	-	÷		42.0	
Group subscribers:				÷		
Federal Employees						
Group subscriber subtotal		÷		*	10 A	*
Premiums due and unpaid not individually listed	2,098,696	1,639,537	1,357,892	37,425	37,425	5,096,125
Total group	2,098,696	1,639,537	1,357,892	37,425	37,425	5,096,125
Premiums due and unpaid from Medicare entities	-		-	1,023,991	4,751	1,019,240
Premiums due and unpaid from Medicaid entities	22,629,747	9,742,760	8,123,106	5,547,490	•	46,043,103
Accident and health premiums due and unpaid (Page 2, Line 15)	24,728,443	11,382,297	9,480,998	6,608,906	42,176	52,158,468

Note: Special Needs Program activity is reported within Premiums due and unpaid from Medicaid entities.

STATEMENT AS OF MAI	ксн 31, 2017 оf L xhibit 3 - Не				INC.	RECE 2017 MAY 15	IVED
	2	3	4	5	6	C.S.T. T.C.	1 3:21
	1 - 30 Days	31 - 60 Days	61 - 90 Days	Over 90 Days	Nonadmitted	Admitted	CARE
OptumRx, Inc.	\$ 31,329,589	\$ 1,189,516	\$ 847,373	\$ 2,029,163	\$ 2,820,602	\$ 32,575,039	- with
0199998 Aggregate Pharmaceutical Rebate Receivables						1 M 1 1 1 1 1 1 1 1 1 1 1 1 1 1 1 1 1 1	
Not Individually Listed	-	-	-	-	-	-	AN TON
0199999 Total Pharmaceutical Rebate Receivables	31,329,589	1,189,516	847,373	2,029,163	2,820,602	32,575,039	A settler
0299998 Aggregate Claim Overpayment Receivables					17 0 10 00 1		
Not Individually Listed	15,755,545	30,836	36,370	2,403,515	17,619,984	606,282	
0299999 Total Claim Overpayment Receivables	15,755,545	30,836	36,370	2,403,515	17,619,984	606,282	
0399998 Aggregate Loans and Advances to Providers				19.70 million			
Not Individually Listed	20,717	-	-	38,504	59,221	-	
0399999 Total Loans and Advances to Providers	20,717	-	-	38,504	59,221	-	
0499998 Aggregate Capitation Arrangement							
Receivables Not Individually Listed	-	-	-	-	-		
0499999 Total Capitation Arrangement Receivables	-	-	-	-	-	-	
0599998 Aggregate Risk Sharing Receivables Not							
Individually Listed	209,168	-		-	209,168	-	
0599999 Total Risk Sharing Receivables	209,168	-	-	-	209,168	-	
0699998 Aggregate Other Receivables Not Individually							
Listed	-	-				-	
0699999 Total Other Receivables	-	-	-	-	-	-	
0799999 Gross Health Care Receivables	\$ 47,315,019	\$ 1,220,352	\$ 883,743	\$ 4,471,182	\$ 20,708,975	\$ 33,181,321	

STATEMENT AS OF March 31, 2017 OF UNITEDHEALTHCARE PLAN OF THE RIVER VALLEY, INC. Exhibit 5 - Amounts Due From Parent, Subsidiaries and Affiliates

	1	2	3	4	5	6	7	8
	Name of Affiliate	1 - 30 Days	31 -60 Days	61 - 90 Days	Over 90 Days	Nonadmitted	Current	Non-Current

0100001	United HealthCare Services, Inc.	5,501,567	-	-	-	-	5,501,567	-
0199999	Individually listed receivables	5,501,567	-	=	-	÷.	5,501,567	×
0299999	Receivables not individually listed							
0399999	Total gross amounts receivable	5,501,567	-	-	-	-	5,501,567	-

STATEMENT AS OF March 31, 2017 OF UNITEDHEALTHCARE PLAN OF THE RIVER VALLEY, INC. Exhibit 6 - Amounts Due To Parent, Subsidiaries and Affiliates

	1	2	3	4	5
	Affiliate	Description	Amount	Current	Non-Current
0100001	United HealthCare Services, Inc.	Intercompany Payables	69,949,402	69,949,402	-
0199999	Individually listed payables		69,949,402	69,949,402	
0299999	Payables not individually listed		-	-	-
0399999	Total gross payables		69,949,402	69,949,402	-