## **QUARTERLY STATEMENT**

OF THE

# AMERIGROUP Tennessee, Inc.

of

Nashville

in the state of

Tennessee

TO THE

**Insurance Department** 

OF THE STATE OF

Tennessee

FOR THE QUARTER ENDED March 31, 2018

HEALTH

2018



## HEALTH QUARTERLY STATEMENT

AS OF MARCH 31, 2018

OF THE CONDITION AND AFFAIRS OF THE

### AMERIGROUP Tennessee, Inc.

NAIC Group Code \_\_\_\_\_\_\_\_\_\_\_\_0671 \_\_\_\_\_NAIC Company Code \_\_\_\_\_\_\_Employer's ID Number \_\_\_\_\_\_\_20-4776597

| Organized under the Laws of  | Tennessee  | , State of Domicile or Port of Entry TN                                 |  |  |  |  |
|------------------------------|--|---|--|--|--|--|
| Country of Domicile          | United St  | ates of America   |  |  |  |  |
| Licensed as business type:   | Health Mainte  | nance Organization  |  |  |  |  |
| Is HMO Federally Qualified?  | Yes [ ] No [ X ]   |   |  |  |  |  |
| Incorporated/Organized       | 04/26/2006   | Commenced Business  | 04/01/2007   |  |  |  |
| Statutory Home Office        | 22 Century Boulevard, Suite 220<br>(Street and Number)   | Nashville , TN, US 37214<br>(City or Town, State, Country and Zip Code) |  |  |  |  |
| Main Administrative Office   |  | poration Lane   | জা কোঁ যা ৫০০  |  |  |  |
|                              |  | and Number)   | 757-490-6900   |  |  |  |
|                              | r Town, State, Country and Zip Code)                     |   | e) (Telephone Number)                                |  |  |  |
| Adall Address                | 4405 0   |   |  |  |  |  |
| Mail Address                 | 4425 Corporation Lane<br>(Street and Number or P.O. Box) |   | Seach , VA, US 23462<br>State, Country and Zip Code} |  |  |  |
|                              |  |   | ·····, ·····,  |  |  |  |
| Primary Location of Books an |  | rporation Lane<br>and Number)   |  |  |  |  |
| и                            | Virginia Beach , VA, US 23462                            |   | 757-490-6900   |  |  |  |
| (City o                      | r Town, State, Country and Zip Code)                     | (Area Cod   | e) (Telephone Number)                                |  |  |  |
| Internet Website Address     |  | nerigroup.com   | 1 <b></b> 1  |  |  |  |
| Statutory Statement Contact  | Bette Lou Gronseth                                       |   | 757-518-3638   |  |  |  |
|                              | (Name)   | (Area Code) (Telephone Number)  |  |  |  |  |
| B                            | ette.Gronseth@amerigroup.com                             |   | 757-557-6742   |  |  |  |
|                              | (E-mail Address)   | (   | FAX Number)  |  |  |  |
|                              | OF   | FICERS  |  |  |  |  |
|                              |  | Vice President/Assistant  |  |  |  |  |
| Chairperson                  |  | Secretary   |  |  |  |  |
| PresidenVCEO                 | Edna Laverne Willingham #                                | Secretary   | Kathleen Susan Klefer                                |  |  |  |
| Vincent Edward               |  | THER<br>Noble, Assistant Treasurer                                      |  |  |  |  |
|                              |  | OR TRUSTEES   |  |  |  |  |
|                              | Vien Beck Catherine                                      | hirene Kelaghan   | Charles Brian Shipp                                  |  |  |  |
| Edna Lavern                  | e Willingham #   |   |  |  |  |  |
| State of                     | Tennessee  |   |  |  |  |  |
| County of                    | Nashville SS:  |   |  |  |  |  |

The officers of this reporting entity being duly swom, each depose and say that they are the described officers of said reporting entity, and that on the reporting period stated above, all of the herein described assets were the absolute property of the said reporting entity, free and clear from any liens or claims thereon, except as herein stated, and that this statement, together with related exhibits, schedules and explanations therein contained, annexed or referred to, is a full and two statement of all the assets and liabilities and of the condition and affairs of the said reporting entity as of the reporting period stated above, and of its income and ceductions therefrom for the period ended, and have been completed in accordance with the NAIC Annual Statement Instructions and Accounting Practices and Procedures manual except to the extent that: (1) state law may differ; or, (2) that state nelse or regulations require differences in reporting not related to accounting practices and Procedures, according to the best of their information, knowledge and belief, respectively. Furthermore, the scope of this attestation by the described officers also includes the related corresponding electronic filing with the NAIC, when required, that is an exact copy (except for formatting differences due to electronic filing) of the enclosed statement. The electronic filing may be requested by various regulators in leave or in addition to the ancient. to the endo sed stat ant

Vat Sh waterie Welling B Edna Laverne Willingham Vincent Edward Scher Kathleen Susan President/CEO Treasurer Secretar Subscribed and sworn to before me this day of a. Is this an original filing? Yes [X] No [] b If no, 2018 1. State the amendment number Kunning E. S. Smil 2. Date filed ester D SLIED. SM 3. Number of pages attached Lannannun, STATE OF NOTAN. PUBLIC PUBLIC ON DSON COUNTINING ON MISSION EXPIRES

TENNESSEE

#### Current Statement Date 4 December 31 3 Net Admitted Assets Prior Year Net Nonadmitted Assets Admitted Assets Assets (Cols. 1 - 2) 458.300.523 458.300.523 459.038.226 1. Bonds 2 Stocks: 2.1 Preferred stocks .0 0 0 0 2.2 Common stocks ..... 3. Mortgage loans on real estate: .0 0 3.1 First liens 3.2 Other than first liens... 0 0 4. Real estate: 4.1 Properties occupied by the company (less \$ 0 encumbrances) .... 0 4.2 Properties held for the production of income (less \$ ..... encumbrances) ..... 0 0 4.3 Properties held for sale (less \$ encumbrances) ..... 0 ..0 5. Cash (\$ .....2,757,396 ), cash equivalents (\$ .....1,040,725 ) and short-term investments (\$ .....) ..... 3 798 121 3 798 121 (8.613.434) 0 0 6. Contract loans (including \$ ..... premium notes) ... ..0 Derivatives ... .0 7. 8. Other invested assets ... 0 0 Receivables for securities .... 0 .51,794 9 Securities lending reinvested collateral assets .... .11, 150, 383 0 10. 0 0 . 0 0 11. Aggregate write-ins for invested assets ... 473,249,027 473,249,027 450,476,586 12. Subtotals, cash and invested assets (Lines 1 to 11) .... 0 13. Title plants less \$ ..... charged off (for Title insurers 0 0 only) ..... 4,317,763 4,317,763 4,582,947 14. Investment income due and accrued ..... 15 Premiums and considerations: . 15, 894, 980 ...7,014,288 15.1 Uncollected premiums and agents' balances in the course of collection 15.894.980 15.2 Deferred premiums, agents' balances and installments booked but deferred and not yet due (including \$ ..... 0 earned but unbilled premiums) ..... 0 15.3 Accrued retrospective premiums (\$ .... ...) and contracts subject to redetermination (\$ ......2,671,186 ) .... ..2,671,186 2,671,186 .948.395 16. Reinsurance: 0 0 16.1 Amounts recoverable from reinsurers 0 16.2 Funds held by or deposited with reinsured companies ..... 0 16.3 Other amounts receivable under reinsurance contracts 0 0 ...8,234,522 .8,234,522 .20,411,778 17. Amounts receivable relating to uninsured plans ... 18.1 Current federal and foreign income tax recoverable and interest thereon 0 ..0 .5.539.861 430.063 3.872.196 18.2 Net deferred tax asset 19. Guaranty funds receivable or on deposit ..... 0 0 20 Electronic data processing equipment and software ... 0 0 21. Furniture and equipment, including health care delivery assets (\$ .....) .... 3,186,783 3,186,783 0 0 ..0 .0 22. Net adjustment in assets and liabilities due to foreign exchange rates . 23. Receivables from parent, subsidiaries and affiliates .... ...0 .0 Health care (\$ ..... 3 807 359 1 605 215 24. ......3,807,359 ) and other amounts receivable ..... 10 304 633 6 497 274 ....648,770 ...648,770 ....0 Aggregate write-ins for other than invested assets ... 0 25. 26. Total assets excluding Separate Accounts, Segregated Accounts and 524,047,525 10,762,890 513,284,635 488,911,405 Protected Cell Accounts (Lines 12 to 25). From Separate Accounts, Segregated Accounts and Protected Cell 27. ...0 ..0 Accounts . Total (Lines 26 and 27) 524,047,525 10,762,890 513,284,635 488,911,405 28 DETAILS OF WRITE-INS 1101. 1102. 1103. 1198. 0 0 0 0 Summary of remaining write-ins for Line 11 from overflow page 0 1199. Totals (Lines 1101 through 1103 plus 1198)(Line 11 above) 0 0 0 2501. Prepaid Expenses 648,770 648.770 0 0 2502. 2503. 2598. Summary of remaining write-ins for Line 25 from overflow page ... 0 0 0 0 0 2599. Totals (Lines 2501 through 2503 plus 2598)(Line 25 above) 648,770 648,770 0

## ASSETS

## LIABILITIES, CAPITAL AND SURPLUS

|                | ,   |                |                     | -           | Drior Voor      |
|----------------|---|----------------|---------------------|-------------|-----------------|
|                |   | 1              | Current Period<br>2 | 3           | Prior Year<br>4 |
|                |   | Covered        | Uncovered           | Total       | Total           |
| 1.             | Claims unpaid (less \$ reinsurance ceded)                               |                |                     |             |                 |
| 2.             | Accrued medical incentive pool and bonus amounts                        |                |                     |             | 2,803,108       |
| 3.             | Unpaid claims adjustment expenses                                       | 3,600,194      |                     | 3,600,194   | 3,994,876       |
| 4.             | Aggregate health policy reserves, including the liability of            |                |                     |             |                 |
|                | \$0 for medical loss ratio rebate per the Public                        |                |                     |             |                 |
|                | Health Service Act  |                |                     |             |                 |
| 5.             | Aggregate life policy reserves  |                |                     | 0           | 0               |
| 6.             | Property/casualty unearned premium reserve                              |                |                     |             |                 |
| 7.             | Aggregate health claim reserves   |                |                     | 0           | 0               |
| 8.             | Premiums received in advance  |                |                     |             |                 |
| 9.             | General expenses due or accrued   | 24,422,047     |                     |             | 5, 195, 764     |
| 10.1           | Current federal and foreign income tax payable and interest thereon     |                |                     |             |                 |
|                | (including \$ on realized gains (losses))                               | 10 , 182 , 323 |                     |             | 3,864,651       |
| 10.2           | Net deferred tax liability  |                |                     | 0           | 0               |
| 11.            | Ceded reinsurance premiums payable                                      |                |                     | 0           | 0               |
| 12.            | Amounts withheld or retained for the account of others                  |                |                     | 0           | 0               |
| 13.            | Remittances and items not allocated                                     | 4 , 137 , 978  |                     | 4, 137, 978 | 4,554,510       |
| 14.            | Borrowed money (including \$ current) and                               |                |                     |             |                 |
|                | interest thereon \$ (including  |                |                     |             |                 |
|                | \$ current)   |                |                     | 0           | 0               |
| 15.            | Amounts due to parent, subsidiaries and affiliates                      |                |                     |             |                 |
| 16.            | Derivatives   |                |                     | 0           | 0               |
| 17.            | Payable for securities  |                |                     |             | 0               |
| 18.            | Payable for securities lending  |                |                     |             | 0               |
| 19.            | Funds held under reinsurance treaties (with \$                          |                |                     |             |                 |
|                | authorized reinsurers, \$ unauthorized                                  |                |                     |             |                 |
|                | reinsurers and \$ certified reinsurers)                                 |                |                     | 0           | 0               |
| 20.            | Reinsurance in unauthorized and certified (\$)                          |                |                     |             |                 |
|                | companies   |                |                     | 0           | 0               |
| 21.            | Net adjustments in assets and liabilities due to foreign exchange rates |                |                     | 0           | 0               |
| 22.            | Liability for amounts held under uninsured plans                        | 2,990,512      |                     | 2,990,512   |                 |
| 23.            | Aggregate write-ins for other liabilities (including \$                 |                |                     |             |                 |
|                | current)  |                | 0                   |             |                 |
| 24.            | Total liabilities (Lines 1 to 23)                                       |                | 0                   |             |                 |
| 25.            | Aggregate write-ins for special surplus funds                           | XXX            | XXX                 | 0           |                 |
| 26.            | Common capital stock  | XXX            | XXX                 |             |                 |
| 27.            | Preferred capital stock   | XXX            | XXX                 |             |                 |
| 28.            | Gross paid in and contributed surplus                                   | XXX            | XXX                 |             |                 |
| 29.            | Surplus notes   | XXX            | XXX                 |             |                 |
| 30.            | Aggregate write-ins for other than special surplus funds                | XXX            |                     | 0           | 0               |
| 31.            | Unassigned funds (surplus)  | XXX            |                     |             |                 |
| 32.            | Less treasury stock, at cost:   |                |                     |             |                 |
|                | 32.1 shares common (value included in Line 26                           |                |                     |             |                 |
|                | \$  | XXX            |                     |             |                 |
|                | 32.2 shares preferred (value included in Line 27                        |                |                     |             |                 |
|                | \$  | XXX            |                     |             |                 |
| 33.            | Total capital and surplus (Lines 25 to 31 minus Line 32)                | XXX            |                     |             |                 |
| 34.            | Total liabilities, capital and surplus (Lines 24 and 33)                | XXX            | XXX                 | 513,284,635 | 488,911,405     |
|                | DETAILS OF WRITE-INS  |                |                     |             |                 |
| 2301.          | Accrued Premium Tax   |                |                     |             |                 |
| 2302.          | Other Premium Liability   |                |                     |             |                 |
| 2303.          | Escheat Liability   |                |                     |             | 1,005,348       |
| 2398.          | Summary of remaining write-ins for Line 23 from overflow page           |                | 0                   |             |                 |
| 2399.          | Totals (Lines 2301 through 2303 plus 2398)(Line 23 above)               | 45,276,802     | 0                   | 45,276,802  | 40,035,129      |
| 2501.          | Estimated ACA Health Insurer fee  |                |                     |             |                 |
| 2502.          |   |                |                     |             |                 |
| 2503.          |   |                |                     |             |                 |
| 2598.          | Summary of remaining write-ins for Line 25 from overflow page           |                |                     |             | .0              |
| 2599.          | Totals (Lines 2501 through 2503 plus 2598)(Line 25 above)               | XXX            | XXX                 | 0           | 29,571,438      |
| 3001.          |   |                |                     |             | 0               |
| 3001.          |   |                |                     |             | 0               |
|                |   |                |                     |             |                 |
| 3003           |   |                |                     |             |                 |
| 3003.<br>3098. | Summary of remaining write-ins for Line 30 from overflow page           | XXX            | XXX                 | n           | 0               |

## STATEMENT OF REVENUE AND EXPENSES

|            |   |                | ent Year<br>Date | Prior Year<br>To Date | Prior Year Ended<br>December 31 |
|------------|---|----------------|------------------|-----------------------|---------------------------------|
|            |   | 1<br>Uncovered | 2<br>Total       | 3<br>Total            | 4<br>Total                      |
| 1.         | Member Months   |                |                  |                       |                                 |
| 2.         | Net premium income ( including \$   |                |                  | 1,020,700             |                                 |
| 2.         | premium income)   | xxx            | 431 359 637      | 418 802 163           | 1 743 829 063                   |
| 3.         | Change in unearned premium reserves and reserve for rate credits          |                |                  |                       |                                 |
| 3.<br>4.   | Fee-for-service (net of \$  |                |                  |                       |                                 |
| <br>5.     | Risk revenue  |                |                  |                       |                                 |
| 5.<br>6.   | Aggregate write-ins for other health care related revenues                |                |                  |                       | 0                               |
| 0.<br>7.   | Aggregate write-ins for other non-health revenues                         |                |                  |                       |                                 |
| 7.<br>8.   | Total revenues (Lines 2 to 7)   |                | 445 013 513      |                       |                                 |
| 0.         | Hospital and Medical:   |                |                  |                       |                                 |
| 9.         | Hospital/medical benefits   |                | 258 044 254      | 270 412 674           | 1 022 025 725                   |
|            | Other professional services   |                |                  |                       |                                 |
| 10.        |   |                |                  |                       |                                 |
| 11.        | Outside referrals   |                |                  |                       |                                 |
| 12.        | Emergency room and out-of-area  |                |                  |                       |                                 |
| 13.        | Prescription drugs  |                |                  |                       | 14,762,346                      |
| 14.        | Aggregate write-ins for other hospital and medical                        |                |                  |                       | 0                               |
| 15.        | Incentive pool, withhold adjustments and bonus amounts                    |                |                  |                       |                                 |
| 16.        | Subtotal (Lines 9 to 15)  | 0              |                  |                       | 1,433,884,490                   |
|            | Less:   |                |                  |                       |                                 |
| 17.        | Net reinsurance recoveries  |                |                  |                       |                                 |
| 18.        | Total hospital and medical (Lines 16 minus 17)                            | 0              |                  |                       | 1,433,884,490                   |
| 19.        | Non-health claims (net)   |                | ·                |                       |                                 |
| 20.        | Claims adjustment expenses, including \$22,810,547 cost                   |                |                  |                       |                                 |
|            | containment expenses  |                |                  |                       |                                 |
| 21.        | General administrative expenses   |                |                  |                       |                                 |
| 22.        | Increase in reserves for life and accident and health contracts           |                |                  |                       |                                 |
|            | (including \$ increase in reserves for life only)                         |                |                  |                       | 0                               |
| 23.        | Total underwriting deductions (Lines 18 through 22)                       |                |                  |                       |                                 |
| 24.        | Net underwriting gain or (loss) (Lines 8 minus 23)                        |                |                  |                       |                                 |
| 25.        | Net investment income earned  |                |                  |                       |                                 |
| 26.        | Net realized capital gains (losses) less capital gains tax of             |                | , ,              | , ,                   | , ,                             |
|            | \$  |                | 20,765           |                       | 577.962                         |
| 27.        |   |                |                  |                       |                                 |
| 28.        | Net gain or (loss) from agents' or premium balances charged off [(amount  |                |                  |                       |                                 |
| 20.        | recovered \$  |                |                  |                       |                                 |
|            | (amount charged off \$)]  |                |                  |                       | (3.288                          |
| 29.        | Aggregate write-ins for other income or expenses                          |                |                  |                       |                                 |
| 29.<br>30. | Net income or (loss) after capital gains tax and before all other federal | 0              |                  |                       | 0                               |
| 30.        | income taxes (Lines 24 plus 27 plus 28 plus 29)                           | XXX            |                  |                       |                                 |
| 31.        | Federal and foreign income taxes incurred                                 |                |                  |                       |                                 |
| 32.        | Net income (loss) (Lines 30 minus 31)                                     | XXX            | (7,160,389)      | 17,926,997            | 56,229,959                      |
|            | DETAILS OF WRITE-INS  |                |                  |                       |                                 |
| 0601.      |   | XXX            |                  |                       |                                 |
| 0602.      |   |                |                  |                       |                                 |
|            |   | XXX            |                  |                       |                                 |
| 0603.      |   | XXX            |                  |                       |                                 |
| 0698.      | Summary of remaining write-ins for Line 6 from overflow page              |                |                  | 0                     | 0                               |
| 0699.      | Totals (Lines 0601 through 0603 plus 0698)(Line 6 above)                  | XXX            | 0                | 0                     | 0                               |
| 0701.      |   | XXX            |                  |                       |                                 |
| 0702.      |   | XXX            |                  |                       |                                 |
| 0703.      |   | XXX            |                  |                       |                                 |
| 0798.      | Summary of remaining write-ins for Line 7 from overflow page              |                | 0                | 0                     | 0                               |
| 0799.      | Totals (Lines 0701 through 0703 plus 0798)(Line 7 above)                  | XXX            | 0                | 0                     | 0                               |
| 1401.      | DME, Home Health Care, Ambulance, and Other LTSS                          |                |                  |                       | 0                               |
| 1402.      |   |                |                  |                       |                                 |
| 1402.      |   |                | 1                |                       |                                 |
|            |   |                |                  |                       |                                 |
| 1498.      | Summary of remaining write-ins for Line 14 from overflow page             |                |                  | 0                     | 0                               |
| 1499.      | Totals (Lines 1401 through 1403 plus 1498)(Line 14 above)                 | 0              | 0                | 567,448               | 0                               |
| 2901.      |   |                |                  |                       |                                 |
| 2902.      |   |                |                  |                       |                                 |
| 2903       |   |                |                  |                       |                                 |
| 2998.      | Summary of remaining write-ins for Line 29 from overflow page             |                |                  | 0                     | 0                               |
| 2999.      | Totals (Lines 2901 through 2903 plus 2998)(Line 29 above)                 | 0              |                  | 0                     | 0                               |

## **STATEMENT OF REVENUE AND EXPENSES (Continued)**

| <ol> <li>Net income or</li> <li>Change in valu</li> </ol> |  | Current Year<br>to Date | Prior Year<br>to Date | Prior Year Ended<br>December 31 |
|---|--|-------------------------|-----------------------|---------------------------------|
| <ol> <li>Net income or</li> <li>Change in valu</li> </ol> |  |                         |                       |                                 |
| <ol> <li>Net income or</li> <li>Change in valu</li> </ol> |  |                         |                       |                                 |
| <ol> <li>Net income or</li> <li>Change in valu</li> </ol> |  |                         |                       |                                 |
| <ol> <li>Net income or</li> <li>Change in valu</li> </ol> | CAPITAL AND SURPLUS ACCOUNT                                    |                         |                       |                                 |
| <ol> <li>Net income or</li> <li>Change in valu</li> </ol> |  |                         |                       |                                 |
| <ol> <li>Net income or</li> <li>Change in valu</li> </ol> |  |                         |                       |                                 |
| 35. Change in valu  | Irplus prior reporting year                                    |                         |                       |                                 |
| -   | (loss) from Line 32  | (7, 160, 389)           |                       |                                 |
|   | uation basis of aggregate policy and claim reserves            |                         |                       |                                 |
| 36. Change in net   | unrealized capital gains (losses) less capital gains tax of \$ | (1,224,695)             |                       |                                 |
| 37. Change in net   | unrealized foreign exchange capital gain or (loss)             |                         |                       |                                 |
| 38. Change in net   | deferred income tax  |                         |                       | (4,990,082)                     |
| 39. Change in non   | nadmitted assets   | (1,495,500)             |                       | 3,599,045                       |
| 40 Change in una  | authorized and certified reinsurance                           | 0                       | 0                     | 0                               |
| 41. Change in trea  | asury stock  | 0                       | 0                     | 0                               |
| 42. Change in surp  | plus notes   | 0                       | 0                     | 0                               |
| 43. Cumulative effe                                       | fect of changes in accounting principles                       |                         |                       |                                 |
| 44. Capital Change  | es:  |                         |                       |                                 |
| 44.1 Paid in  |  | 0                       | 0                     | 0                               |
| 44.2 Transferre   | ed from surplus (Stock Dividend)                               | 0                       | 0                     | 0                               |
| 44.3 Transferre   | ed to surplus  |                         |                       |                                 |
| 45. Surplus adjustr                                       | ments:   |                         |                       |                                 |
| 45.1 Paid in  |  | 0                       | 0                     | 0                               |
| 45.2 Transferre   | ed to capital (Stock Dividend)                                 |                         |                       |                                 |
| 45.3 Transferre   | ed from capital  |                         |                       |                                 |
| 46. Dividends to st                                       | tockholders  |                         |                       |                                 |
| 47. Aggregate write                                       | te-ins for gains or (losses) in surplus                        | 0                       | 0                     | 0                               |
| 48. Net change in   | capital & surplus (Lines 34 to 47)                             |                         |                       |                                 |
| 49. Capital and su  | rplus end of reporting period (Line 33 plus 48)                | 224,254,975             | 196,913,870           | 233, 172, 332                   |
| DETAILS OF V  |  |                         |                       |                                 |
|   |  |                         |                       |                                 |
|   |  |                         |                       |                                 |
|   |  |                         |                       |                                 |
|   | emaining write-ins for Line 47 from overflow page              | 0                       | 0                     |                                 |
|   | 4701 through 4703 plus 4798)(Line 47 above)                    | 0                       | 0                     | 0                               |

## **CASH FLOW**

|        |  | 1<br>Current Year | 2<br>Prior Year | 3<br>Prior Year Ended |
|--------|--|-------------------|-----------------|-----------------------|
|        | -  | To Date           | To Date         | December 31           |
|        | Cash from Operations   |                   |                 |                       |
| 1.     | Premiums collected net of reinsurance  |                   | 434,378,371     |                       |
| 2.     | Net investment income  |                   |                 | 17 , 369 , 970        |
| 3.     | Miscellaneous income   | 0                 | 0               | 0                     |
| 4.     | Total (Lines 1 to 3)   | 442,371,309       | 438,484,641     | 1,765,603,865         |
| 5.     | Benefit and loss related payments  |                   |                 | 1,482,460,458         |
| 6.     | Net transfers to Separate Accounts, Segregated Accounts and Protected Cell Accounts                            |                   |                 |                       |
| 7.     | Commissions, expenses paid and aggregate write-ins for deductions  |                   |                 |                       |
| 8.     | Dividends paid to policyholders  |                   |                 |                       |
| 9.     | Federal and foreign income taxes paid (recovered) net of \$ tax on capital                                     |                   |                 |                       |
|        | gains (losses)   | 1                 | 0               | 23,510,805            |
| 10.    | Total (Lines 5 through 9)  | 429,064,114       | 474,102,017     | 1,794,101,890         |
| 11.    | Net cash from operations (Line 4 minus Line 10)  | 13,307,195        | (35,617,377)    | (28,498,026           |
|        | Cash from Investments  |                   |                 |                       |
| 12.    | Proceeds from investments sold, matured or repaid:   |                   |                 |                       |
|        | 12.1 Bonds   |                   |                 |                       |
|        | 12.2 Stocks  | 0                 | 0               |                       |
|        | 12.3 Mortgage loans  | 0                 | 0               |                       |
|        | 12.4 Real estate   | 0                 | 0               | 0                     |
|        | 12.5 Other invested assets   | 0                 | 0               | 0                     |
|        | 12.6 Net gains or (losses) on cash, cash equivalents and short-term investments                                | 0                 | 0               |                       |
|        | 12.7 Miscellaneous proceeds  | 983,214           | 3,500,000       | 29,435,557            |
|        | 12.8 Total investment proceeds (Lines 12.1 to 12.7)  |                   |                 |                       |
| 13.    | Cost of investments acquired (long-term only):   |                   |                 |                       |
|        | 13.1 Bonds   |                   |                 |                       |
|        | 13.2 Stocks  | 0                 | 0               | 0                     |
|        | 13.3 Mortgage loans  |                   | 0               | 0                     |
|        | 13.4 Real estate   | 0                 | 0               | 0                     |
|        | 13.5 Other invested assets   | 0                 | 0               | 0                     |
|        | 13.6 Miscellaneous applications  | 11,150,383        | 8,008,484       | 51,794                |
|        | 13.7 Total investments acquired (Lines 13.1 to 13.6)   | 54,693,611        | 45,144,779      | 163,210,722           |
| 14.    | Net increase (or decrease) in contract loans and premium notes   | 0                 | 0               | 0                     |
| 15.    | Net cash from investments (Line 12.8 minus Line 13.7 and Line 14)  | (11,666,219)      | (10,697,132)    | (37,149,299           |
|        | Cash from Financing and Miscellaneous Sources  |                   |                 |                       |
| 16.    | Cash provided (applied):   |                   |                 |                       |
|        | 16.1 Surplus notes, capital notes  | 0                 | 0               | 0                     |
|        | 16.2 Capital and paid in surplus, less treasury stock  |                   | 0 .             | 0                     |
|        | 16.3 Borrowed funds  |                   | 0               | 0                     |
|        | 16.4 Net deposits on deposit-type contracts and other insurance liabilities                                    |                   | 0               | 0                     |
|        | 16.5 Dividends to stockholders   | 0                 | 0               | 0                     |
|        | 16.6 Other cash provided (applied)   | 10,770,579        | 4,677,620       | (12,395,174           |
| 17.    | Net cash from financing and miscellaneous sources (Line 16.1 through Line 16.4 minus Line 16.5 plus Line 16.6) | 10,770,579        | 4,677,620       | (12,395,174           |
|        | RECONCILIATION OF CASH, CASH EQUIVALENTS AND SHORT-TERM INVESTMENTS  |                   |                 |                       |
| 18.    | Net change in cash, cash equivalents and short-term investments (Line 11, plus Lines 15 and 17)                |                   | (41,636,889)    |                       |
| 19.    | Cash, cash equivalents and short-term investments:   |                   |                 |                       |
|        | 19.1 Beginning of year   | (8.613 434)       |                 |                       |
|        | 19.2 End of period (Line 18 plus Line 19.1)  | 3,798,121         | 27,792,176      | (8,613,434            |
|        |  | 0,100,1E1         |                 | (0,010,101            |
| ote: S | upplemental disclosures of cash flow information for non-cash transactions:                                    |                   |                 |                       |
|        |  |                   |                 |                       |

## **EXHIBIT OF PREMIUMS, ENROLLMENT AND UTILIZATION**

|  | 1                      | Compreh<br>(Hospital & | ensive<br>Medical) | 4                      | 5              | 6              | 7  | 8                       | 9                     | 10    |
|--|------------------------|------------------------|--------------------|------------------------|----------------|----------------|--|-------------------------|-----------------------|-------|
|  | Total                  | 2<br>Individual        | 3<br>Group         | Medicare<br>Supplement | Vision<br>Only | Dental<br>Only | Federal<br>Employees<br>Health Benefit<br>Plan | Title XVIII<br>Medicare | Title XIX<br>Medicaid | Other |
| Total Members at end of:   |                        |                        | ·                  |                        |                |                |  |                         |                       |       |
| 1. Prior Year  |                        | 0                      | 0                  | 0                      | 0              | 0              | 0  | 10,709                  | 403,111               |       |
| 2. First Quarter   |                        |                        |                    |                        |                |                |  | 11,413                  |                       |       |
| 3. Second Quarter  | 0                      |                        |                    |                        |                |                |  |                         |                       |       |
| 4. Third Quarter   | 0                      |                        |                    |                        |                |                |  |                         |                       |       |
| 5. Current Year  | 0                      |                        |                    |                        |                |                |  |                         |                       |       |
| 6. Current Year Member Months  | 1,243,020              |                        |                    |                        |                |                |  | 33,715                  | 1,209,305             |       |
| Total Member Ambulatory Encounters for Period:   |                        |                        |                    |                        |                |                |  |                         |                       |       |
| 7 Physician  |                        |                        |                    |                        |                |                |  |                         |                       |       |
| 8. Non-Physician   | 1,036,093              |                        |                    |                        |                |                |  | 56,219                  | 979,874               |       |
| 9. Total   | 1,567,249              | 0                      | 0                  | 0                      | 0              | 0              | 0  | 103,944                 | 1,463,305             |       |
| 10. Hospital Patient Days Incurred   | 89,280                 |                        |                    |                        |                |                |  | 6,943                   | 82,337                |       |
| 11. Number of Inpatient Admissions   | 14,375                 |                        |                    |                        |                |                |  | 1,118                   | 13,257                |       |
| 12. Health Premiums Written (a)  |                        |                        |                    |                        |                |                |  |                         |                       |       |
| 13. Life Premiums Direct   | 0                      |                        |                    |                        |                |                |  |                         |                       |       |
| 14. Property/Casualty Premiums Written   | 0                      |                        |                    |                        |                |                |  |                         |                       |       |
| 15. Health Premiums Earned   |                        |                        |                    |                        |                |                |  |                         | 406,727,856           |       |
| 16. Property/Casualty Premiums Earned  | 0                      |                        |                    |                        |                |                |  |                         |                       |       |
| 17. Amount Paid for Provision of Health Care Services  |                        |                        |                    |                        |                |                |  |                         |                       |       |
| 18. Amount Incurred for Provision of Health Care Services<br>a) For health premiums written; amount of Medicare Title XVIII exempt from state taxes or i | 356,263,646<br>iees \$ |                        |                    |                        |                |                |  | 32,035,244              | 324,228,402           |       |

7

## CLAIMS UNPAID AND INCENTIVE POOL, WITHHOLD AND BONUS (Reported and Unreported)

| Aging Analysis of Unpaid Claims   |             |              |              |               |               |             |  |
|---|-------------|--------------|--------------|---------------|---------------|-------------|--|
| 1   | 2           | 3            | 4            | 5             | 6             | 7           |  |
| Account   | 1 - 30 Days | 31 - 60 Days | 61 - 90 Days | 91 - 120 Days | Over 120 Days | Total       |  |
| Claims Unpaid (Reported)  |             |              |              |               |               |             |  |
|   |             |              |              |               |               |             |  |
|   |             |              |              |               |               |             |  |
|   |             |              |              |               |               |             |  |
|   |             |              |              |               |               |             |  |
|   |             |              |              |               |               |             |  |
|   |             |              |              |               |               |             |  |
|   |             |              |              |               |               |             |  |
|   |             |              |              |               |               |             |  |
|   |             |              |              |               |               |             |  |
|   |             |              |              |               |               |             |  |
|   |             |              |              |               |               |             |  |
|   |             |              |              |               |               |             |  |
|   |             |              |              |               |               |             |  |
|   |             |              |              |               |               |             |  |
|   |             |              |              |               |               |             |  |
|   |             |              |              |               |               |             |  |
|   |             |              |              |               |               |             |  |
|   |             |              |              |               |               |             |  |
|   |             |              |              |               |               |             |  |
| 0299999 Aggregate accounts not individually listed-uncovered                    |             |              |              |               |               |             |  |
|   | 51,456,366  | 105,563      | 44,233       | 210,199       | 737,453       | 52,553,814  |  |
| 0399999 Aggregate accounts not individually listed-covered<br>0499999 Subtotals | 51,456,366  | 105,563      | 44,233       |               |               | 52,553,814  |  |
| 0599999 Unreported claims and other claim reserves                              | 51,450,500  | 103,303      | 44,200       | 210, 199      | 131,433       | 74,488,651  |  |
| 0699999 Total amounts withheld  |             |              |              |               |               | /4,400,001  |  |
| 0799999 Total claims unpaid   |             |              |              |               |               | 127,042,465 |  |
| 0899999 Accrued medical incentive pool and bonus amounts                        |             |              |              |               |               | 608,465     |  |
|   |             |              |              |               |               | 008,403     |  |

## UNDERWRITING AND INVESTMENT EXHIBIT

ANALYSIS OF CLAIMS UNPAID - PRIOR YEAR - NET OF REINSURANCE

|   |   | Claims Paid Liability<br>Year to Date End of Current Quarter |  |   | 5  | 6   |
|---|---|--|--|---|--|---|
| Line of Business                              | 1<br>On<br>Claims Incurred Prior<br>to January 1 of<br>Current Year | 2<br>On<br>Claims Incurred<br>During the Year                | 3<br>On<br>Claims Unpaid<br>Dec. 31<br>of Prior Year | 4<br>On<br>Claims Incurred<br>During the Year | Claims Incurred in<br>Prior Years<br>(Columns 1 + 3) | Estimated Claim<br>Reserve and<br>Claim Liability<br>December 31 of<br>Prior Year |
| 1. Comprehensive (hospital and medical)       |   |  |  |   | 0  |   |
| 2. Medicare Supplement                        |   |  |  |   | 0  |   |
| 3. Dental Only                                |   |  |  |   | 0  |   |
| 4. Vision Only                                |   |  |  |   | 0  |   |
| 5. Federal Employees Health Benefits Plan     |   |  |  |   | 0  |   |
| 6. Title XVIII - Medicare                     |   |  |  |   | 11,447,369   | 9,892,566   |
| 7 Title XIX - Medicaid                        |   |  | 6,200,801  | 109,674,787                                   | 117,656,384  | 128,053,562   |
| 8. Other health                               |   |  |  |   | 0  |   |
| 9. Health subtotal (Lines 1 to 8)             |   |  | 6,958,803  | 120,083,662                                   | 129 , 103 , 753                                      | 137,946,128   |
| 10. Healthcare receivables (a)                |   | 6,823,256  |  |   | 3,281,377  |   |
| 11. Other non-health                          |   |  |  |   | 0  |   |
| 12. Medical incentive pools and bonus amounts | (110,350)   |  |  | 143,834                                       |  | 2,803,108   |
| 13. Totals (Lines 9-10+11+12)                 | 118,753,223   | 250,608,729  | 7,423,434  | 120,227,496                                   | 126,176,657  | 140,749,236   |

### STATEMENT AS OF MARCH 31, 2018 OF THE AMERIGROUP Tennessee, Inc. NOTES TO FINANCIAL STATEMENTS

For the purposes of the quarterly interim financial information, it is presumed that the users of the interim financial information have read or have access to the Annual Statement as of December 31, 2017. This presentation addresses only significant events occurring since the last Annual Statement.

#### 1. Summary of Significant Accounting Policies and Going Concern

#### **A. Accounting Practices**

The accompanying financial statements of AMERIGROUP Tennessee, Inc. (the "Company") have been prepared in conformity with the National Association of Insurance Commissioners' ("NAIC") *Annual Statement Instructions* and in accordance with accounting practices prescribed by the NAIC *Accounting Practices and Procedures Manual* ("NAIC SAP"), subject to any deviations prescribed or permitted by the Tennessee Department of Commerce and Insurance (the "TDCI").

A reconciliation of the Company's net income and capital and surplus between NAIC SAP and practices prescribed and permitted by the TDCI is shown below:

|            |   | SSAP # | F/S<br>Page | F/S<br>Line # | March 31,<br>2018 | December 31, 2017 |
|------------|---|--------|-------------|---------------|-------------------|-------------------|
| Net        | Income  |        |             |               |                   |                   |
| (1)        | AMERIGROUP Tennessee, Inc.<br>state basis (Page 4, Line 32,<br>Columns 2 & 4) | XXX    | XXX         | XXX           | \$ (7,160,389)    | \$ 56,229,959     |
| (2)        | State Prescribed Practices that is an increase/(decrease) from NAIC SAP:      |        |             |               |                   |                   |
| (3)        | State Permitted Practices that is an increase/(decrease) from NAIC SAP:       |        |             |               |                   |                   |
| (4)        | NAIC SAP (1-2-3=4)  | XXX    | XXX         | XXX           | \$ (7,160,389)    | \$ 56,229,959     |
| <u>Sur</u> | plus  |        |             |               |                   |                   |
| (5)        | AMERIGROUP Tennessee, Inc.<br>state basis (Page 3, Line 33,<br>Columns 3 & 4) | XXX    | XXX         | XXX           | \$ 224,254,975    | \$ 233,172,332    |
| (6)        | State Prescribed Practices that is an increase/(decrease) from NAIC SAP:      |        |             |               |                   |                   |
| (7)        | State Permitted Practices that is an increase/(decrease) from NAIC SAP:       |        |             |               |                   |                   |
| (8)        | NAIC SAP (5-6-7=8)  | XXX    | XXX         | XXX           | \$ 224,254,975    | \$ 233,172,332    |

#### B. Use of Estimates in the Preparation of the Financial Statements

No significant change.

#### **C. Accounting Policies**

(1) - (5) No significant change.

## STATEMENT AS OF MARCH 31, 2018 OF THE AMERIGROUP Tennessee, Inc. NOTES TO FINANCIAL STATEMENTS

- (6) Loan-backed securities are stated at amortized cost. Pre-payment assumptions for loanbacked securities and structured securities were obtained from broker-dealer survey values or internal estimates. These assumptions are consistent with the current interest rate and economic environment. The retrospective adjustment method is used to value all loan-backed securities. Non-investment grade loan-backed securities are stated at the lower of amortized cost or fair value.
- (7) (14) No significant change.

#### **D.** Going Concern

Not applicable.

#### 2. Accounting Changes and Corrections of Errors

Not applicable.

#### 3. Business Combinations and Goodwill

Not applicable.

#### 4. Discontinued Operations

Not applicable.

#### 5. Investments

A. - C.

Not applicable.

#### **D.** Loan-Backed Securities

- 1. The Company had no loan-backed securities at March 31, 2018.
- 2. The Company did not recognize other-than-temporary impairments on its loan-backed securities during the three months ended March 31, 2018.
- 3. The Company did not hold other-than-temporary impairments on its loan-backed securities at March 31, 2018.
- 4. The Company had no impaired securities for which an other-than-temporary impairment had not been recognized in earnings as a realized loss at March 31, 2018.
- 5. The Company had no impaired loan-backed securities at March 31, 2018.

#### E. Dollar Repurchase Agreements and/or Securities Lending Transactions

- 1. Not applicable.
- 2. No significant change.
- 3. Collateral Received
  - a. No significant change.
  - b. The fair value of that collateral and of the portion of that collateral that it has sold or repledged

\$ 11,152,278

- c. No significant change.
- 4. Not applicable.
- 5. No significant change.
- 6. Not applicable.
- 7. Not applicable.

#### F. Repurchase Agreements Transactions Accounted for as Secured Borrowing

The Company did not enter into repurchase agreement transactions accounted for as secured borrowing at March 31, 2018.

#### G. Reverse Repurchase Agreements Transactions Accounted for as Secured Borrowing

The Company did not enter into reverse repurchase agreement transactions accounted for as a secured borrowing at March 31, 2018.

#### H. Repurchase Agreements Transactions Accounted for as a Sale

The Company did not enter into repurchase agreement transactions accounted for as a sale at March 31, 2018.

#### I. Reverse Repurchase Agreements Transactions Accounted for as a Sale

The Company did not enter into reverse repurchase agreement transactions accounted for as a sale at March 31, 2018.

#### J. Real Estate

Not applicable.

#### K. Investments in Low-Income Housing Tax Credits

Not applicable.

#### L. Restricted Assets

No significant change.

#### M. Working Capital Finance Investments

Not applicable.

#### N. Offsetting and Netting of Assets and Liabilities

Not applicable.

#### **O.** Structured Notes

Not applicable.

#### P. 5\*Securities

The Company has no 5\* Securities as of March 31, 2018.

#### Q. Short Sales

The Company did not have any short sales at March 31, 2018.

### STATEMENT AS OF MARCH 31, 2018 OF THE AMERIGROUP Tennessee, Inc. NOTES TO FINANCIAL STATEMENTS

#### **R.** Prepayment Penalty and Acceleration Fees

General Account(1) Number of CUSIPs3(2) Aggregate Amount of Investment Income \$ 75,800

#### 6. Joint Ventures, Partnerships and Limited Liability Companies

No significant change.

#### 7. Investment Income

No significant change.

#### 8. Derivative Instruments

Not applicable.

#### 9. Income Taxes

No significant change.

#### 10. Information Concerning Parent, Subsidiaries, Affiliates and Other Related Parties

#### A. - C.

No significant change.

#### D. Amounts Due to or from Related Parties

At March 31, 2018, the Company reported no amounts due from affiliates and \$17,277,921 due to affiliates. The payable balance represents intercompany transactions that will be settled in accordance with the settlement terms of the intercompany agreement.

#### E. - N.

No significant change.

#### 11. Debt

Not applicable.

#### 12. Retirement Plans, Deferred Compensation, Postemployment Benefits and Compensated Absences and Other Postretirement Benefit Plans

#### A. Defined Benefit Plan

- **B.** Not applicable.
- C. Not applicable.
- **D.** Not applicable.

## STATEMENT AS OF MARCH 31, 2018 OF THE AMERIGROUP Tennessee, Inc. NOTES TO FINANCIAL STATEMENTS

#### E. Defined Contribution Plans

Not applicable.

#### F. Multiemployer Plans

The Company does not participate in a multiemployer plan.

#### G. Consolidated/Holding Company Plans

No significant change.

#### H. Post Employment Benefits and Compensated Absences

Not applicable.

#### I. Impact of Medicare Modernization Act on Postretirement Benefits (INT 04-17)

Not applicable.

#### 13. Capital and Surplus, Shareholders' Dividend Restrictions and Quasi-Reorganizations

(1) - (8)

No significant change.

#### (9) Changes in Special Surplus Funds

The change in balances of special surplus funds from the prior year are due to changes in the amounts segregated for the estimated Affordable Care Act ("ACA") health insurer fee. As of March 31, 2018, the Company fully expensed the estimated 2018 insurer fee. The insurer fee was suspended for 2019.

(10) - (13)

No significant change.

#### 14. Liabilities, Contingencies and Assessments

#### A. - F.

No significant change.

#### 15. Leases

No significant change.

#### 16. Information About Financial Instruments With Off-Balance Sheet Risk and Financial Instruments With Concentrations of Credit Risk

No significant change.

#### 17. Sale, Transfer and Servicing of Financial Assets and Extinguishments of Liabilities

#### A. Transfers of Receivables Reported as Sales

No significant change.

#### **B.** Transfer and Servicing of Financial Assets

- The Company participates in a securities lending program whereby marketable securities in its investment portfolio are transferred to independent brokers or dealers. At March 31, 2018, the fair value of securities loaned was \$10,898,239 and the carrying value of securities loaned was \$10,550,627.
- (2) (7) Not applicable.

#### C. Wash Sales

- 1. In the course of the Company's asset management, securities may be sold and reacquired within 30 days of the sale date to enhance the yield on the investments.
- 2. At March 31, 2018 there were no wash sales involving securities with an NAIC designation of 3 or below or unrated.

#### 18. Gain or Loss to the Reporting Entity from Uninsured Plans and the Uninsured Portion of Partially Insured Plans

#### A. Administrative Services Only Plans

No significant change.

#### **B.** Administrative Services Contract Plans

No significant change.

#### C. Medicare or Other Similarly Structured Cost-Based Reimbursement Contract

No significant change.

#### 19. Direct Premium Written/Produced by Managing General Agents/Third Party Administrators

#### 20. Fair Value Measurements

А.

#### (1) Fair Value Measurement at Reporting Date

| Description for each class of asset or liability | (Level    | 1)  | (Level 2   | 2)   | (Level | 3)   | Total      | Va<br>("N<br>Incl | Asset<br>llue<br>AV")<br>uded<br>evel 2 |
|--|-----------|-----|------------|------|--------|------|------------|-------------------|---|
| a. Assets at fair value                          |           |     |            |      |        |      |            |                   |   |
| Bonds  |           |     |            |      |        |      |            |                   |   |
| Industrial and misc                              |           | —   | 59,784,    | ,070 |        |      | 59,784,070 |                   | _                                       |
| Total bonds                                      | \$        | _   | \$ 59,784, | ,070 | \$     | — \$ | 59,784,070 | \$                | _                                       |
| Cash Equivalents                                 |           |     |            |      |        |      |            |                   |   |
| Industrial and misc money market funds           | 1,040,    | 725 |            |      |        |      | 1,040,725  |                   |   |
| Total Cash Equivalents                           | \$ 1,040, | 725 | \$         |      | \$     | — \$ | 1,040,725  | \$                | _                                       |
| Total assets at fair value                       | \$ 1,040, | 725 | \$ 59,784, | ,070 | \$     | — \$ | 60,824,795 | \$                |   |

- (2) As of March 31, 2018, there were no investments in Level 3 carried at fair value.
- (3) The Company's policy is to recognize transfers between Levels, if any, as of the beginning of the reporting period.
- (4) Fair values of bonds are based on quoted market prices, where available. These fair values are obtained primarily from third party pricing services, which generally use Level 1 or Level 2 inputs, for the determination of fair value to facilitate fair value measurements and disclosures. Level 2 securities primarily include United States government securities, corporate securities, securities from states, municipalities and political subdivisions, residential mortgage-backed securities and certain other assetbacked securities. For securities not actively traded, the third party pricing services may use quoted market prices of comparable instruments or discounted cash flow analyses, incorporating inputs that are currently observable in the markets for similar securities. Inputs that are often used in the valuation methodologies include, but are not limited to, broker quotes, benchmark yields, credit spreads, default rates and prepayment speeds. As the Company is responsible for the determination of fair value, the Company performs monthly analyses on the prices received from third parties to determine whether the prices are reasonable estimates of fair value. The Company's analyses include a review of month-to-month price fluctuations and, as needed, a comparison of pricing services' valuations for the identical security.

Cash equivalents primarily consist of highly rated money market funds or bonds with original maturities of three months or less. Due to the high ratings and short-term nature of these investments, cash equivalents are primarily designated as Level 1.

There have been no significant changes in the valuation techniques during the current period.

#### **B.** Fair Value Measurements Under Other Accounting Pronouncements

### STATEMENT AS OF MARCH 31, 2018 OF THE AMERIGROUP Tennessee, Inc. NOTES TO FINANCIAL STATEMENTS

#### C. Financial Instruments

| Type of<br>Financial<br>Instrument  | Aggregate<br>Fair Value | Admitted<br>Assets | (Level 1) | (Level 2)      | (Level 3)  | Not<br>Practicable<br>(Carrying<br>Value) | Net Asset<br>Value ("NAV")<br>Included in<br>Level 2 |
|-------------------------------------|-------------------------|--------------------|-----------|----------------|------------|---|--|
| Bonds                               | \$ 460,695,071          | \$ 458,300,523     | \$ —      | \$ 460,279,582 | \$ 415,489 | \$ —                                      | \$ —   |
| Cash Equivalents                    | 1,040,725               | 1,040,725          | 1,040,725 | _              | _          | _   | —  |
| Securities lending collateral asset | 11,152,278              | 11,150,383         | 8,185,761 | 2,966,517      | _          | _   | _  |

#### D. Not Practicable to Estimate Fair Value

There are no financial instruments that were not practicable to estimate at fair value.

#### 21. Other Items

No significant change.

#### 22. Events Subsequent

Subsequent events have been considered through May 15, 2018 for the statutory statement issued on May 15, 2018. There were no events occurring subsequent to March 31, 2018 requiring recognition or disclosure.

#### 23. Reinsurance

No significant change.

#### 24. Retrospectively Rated Contracts & Contracts Subject to Redetermination

#### A. - D.

No significant change.

- E. Risk Sharing Provisions of the Affordable Care Act ("ACA")
  - (1) Did the reporting entity write accident and health insurance premium that is subject to the Affordable Care Act risk sharing provisions (YES/NO)?

No

(2) Impact of Risk-Sharing Provisions of the Affordable Care Act on Admitted Assets, Liabilities and Revenue for the Current Year.

Not applicable.

(3) Roll-forward of prior year ACA risk-sharing provisions for the following asset (gross of any nonadmission) and liability balances, along with the reasons for adjustments to prior year balance.

Not applicable.

(4) Roll-forward of Risk Corridors Asset and Liability Balances by Program Benefit Year.

Not applicable.

(5) ACA Risk Corridors Receivable as of Reporting Date.

## STATEMENT AS OF MARCH 31, 2018 OF THE AMERIGROUP Tennessee, Inc. NOTES TO FINANCIAL STATEMENTS

#### 25. Change in Incurred Claims and Claim Adjustment Expenses

- A. The estimated cost of claims and claim adjustment expense attributable to insured events of prior years decreased by \$9,415,310 during 2018. This is approximately 6.5% of unpaid claims and claim adjustment expenses of \$144,744,113 as of December 31, 2017. The redundancy reflects the decreases in estimated claims and claims adjustment expenses as a result of claims payment during the year, and as additional information is received regarding claims incurred prior to 2018. Recent claim development trends are also taken into account in evaluating the overall adequacy of unpaid claims and unpaid claim adjustment expense.
- **B.** There were no significant changes in methodologies and assumptions used in calculating the liability for unpaid losses and loss adjustment expenses.

#### 26. Intercompany Pooling Arrangements

Not applicable.

#### 27. Structured Settlements

Not applicable.

#### 28. Health Care Receivables

No significant change.

#### 29. Participating Policies

Not applicable.

#### **30. Premium Deficiency Reserves**

The Company did not record any premium deficiency reserves at March 31, 2018.

#### 31. Anticipated Salvage and Subrogation

No significant change.

#### **GENERAL INTERROGATORIES**

#### PART 1 - COMMON INTERROGATORIES

#### GENERAL

| 1.1 | Did the reporting entity experience any material transactions requiring the filing of Disclosure of Material Transactions with the State of Domicile, as required by the Model Act?   | Yes [ ] No [X]     |
|-----|---|--------------------|
| 1.2 | If yes, has the report been filed with the domiciliary state?   | Yes [ ] No [ ]     |
| 2.1 | Has any change been made during the year of this statement in the charter, by-laws, articles of incorporation, or deed of settlement of the reporting entity?   | Yes [ ] No [X]     |
| 2.2 | If yes, date of change:   |                    |
| 3.1 | Is the reporting entity a member of an Insurance Holding Company System consisting of two or more affiliated persons, one or more of which<br>is an insurer?<br>If yes, complete Schedule Y, Parts 1 and 1A.  | Yes [ X ] No [ ]   |
| 3.2 | Have there been any substantial changes in the organizational chart since the prior quarter end?  | Yes [ ] No [X]     |
| 3.3 | If the response to 3.2 is yes, provide a brief description of those changes.<br>N/A   |                    |
| 3.4 | Is the reporting entity publicly traded or a member of a publicly traded group?   | Yes [ X ] No [ ]   |
| 3.5 | If the response to 3.4 is yes, provide the CIK (Central Index Key) code issued by the SEC for the entity/group.   | 0001156039         |
| 4.1 | Has the reporting entity been a party to a merger or consolidation during the period covered by this statement?   | Yes [ ] No [X]     |
| 4.2 | If yes, provide the name of the entity, NAIC Company Code, and state of domicile (use two letter state abbreviation) for any entity that has ceased to exist as a result of the merger or consolidation.  |                    |
|     | 1     2     3       Name of Entity     NAIC Company Code     State of Domicile  |                    |
| 5.  | If the reporting entity is subject to a management agreement, including third-party administrator(s), managing general agent(s), attorney-<br>in-fact, or similar agreement, have there been any significant changes regarding the terms of the agreement or principals involved?   | ] No [ X ] N/A [ ] |
| 6.1 | State as of what date the latest financial examination of the reporting entity was made or is being made.   | 12/31/2016         |
| 6.2 | State the as of date that the latest financial examination report became available from either the state of domicile or the reporting entity. This date should be the date of the examined balance sheet and not the date the report was completed or released.   | 12/31/2016         |
| 6.3 | State as of what date the latest financial examination report became available to other states or the public from either the state of domicile or the reporting entity. This is the release date or completion date of the examination report and not the date of the examination (balance sheet date).   | 09/19/2017         |
| 6.4 | By what department or departments?  |                    |
| 6.5 | Have all financial statement adjustments within the latest financial examination report been accounted for in a subsequent financial statement filed with Departments?  | X ] No [ ] N/A [ ] |
| 6.6 | Have all of the recommendations within the latest financial examination report been complied with?  | X ] No [ ] N/A [ ] |
| 7.1 | Has this reporting entity had any Certificates of Authority, licenses or registrations (including corporate registration, if applicable) suspended or revoked by any governmental entity during the reporting period?   | Yes [ ] No [X]     |
| 7.2 | If yes, give full information:  |                    |
| 8.1 | Is the company a subsidiary of a bank holding company regulated by the Federal Reserve Board?   | Yes [ ] No [X]     |
| 8.2 | If response to 8.1 is yes, please identify the name of the bank holding company.  |                    |
| 8.3 | Is the company affiliated with one or more banks, thrifts or securities firms?  | Yes [ ] No [X]     |
| 8.4 | If response to 8.3 is yes, please provide below the names and location (city and state of the main office) of any affiliates regulated by a federal regulatory services agency [i.e. the Federal Reserve Board (FRB), the Office of the Comptroller of the Currency (OCC), the Federal Deposit Insurance Corporation (FDIC) and the Securities Exchange Commission (SEC)] and identify the affiliate's primary federal regulator. |                    |

| 1              | 2                      | 3   | 4   | 5    | 6   |
|----------------|------------------------|-----|-----|------|-----|
| Affiliate Name | Location (City, State) | FRB | 000 | FDIC | SEC |
|                |                        |     |     |      |     |

## **GENERAL INTERROGATORIES**

| 9.1<br>9.11 | <ul> <li>Are the senior officers (principal executive officer, principal financial officer, principal accounting officer or controller, or persons performing similar functions) of the reporting entity subject to a code of ethics, which includes the following standards?</li> <li>(a) Honest and ethical conduct, including the ethical handling of actual or apparent conflicts of interest between personal and professional relationships;</li> <li>(b) Full, fair, accurate, timely and understandable disclosure in the periodic reports required to be filed by the reporting entity;</li> <li>(c) Compliance with applicable governmental laws, rules and regulations;</li> <li>(d) The prompt internal reporting of violations to an appropriate person or persons identified in the code; and</li> <li>(e) Accountability for adherence to the code.</li> <li>If the response to 9.1 is No, please explain:</li> </ul> | Yes [ X ] | No[]     |  |
|-------------|--|-----------|----------|--|
|             |  |           |          |  |
| 9.2         | Has the code of ethics for senior managers been amended?   | Yes [ X ] | No [ ]   |  |
| 9.21        | If the response to 9.2 is Yes, provide information related to amendment(s).<br>Administrative changes were made in February 2018 to update the President & CEO letter, and to clarify our sexual harassment policy.  |           |          |  |
| 9.3         | Have any provisions of the code of ethics been waived for any of the specified officers?   | Yes [ ]   | No [X]   |  |
| 9.31        | If the response to 9.3 is Yes, provide the nature of any waiver(s).  |           |          |  |
|             | FINANCIAL  |           |          |  |
| 10.1        | Does the reporting entity report any amounts due from parent, subsidiaries or affiliates on Page 2 of this statement?  |           |          |  |
| 10.2        | If yes, indicate any amounts receivable from parent included in the Page 2 amount:\$   |           |          |  |
|             |  |           |          |  |
|             | INVESTMENT   |           |          |  |
| 11.1        |  |           |          |  |
| 11.2        | use by another person? (Exclude securities under securities lending agreements.)   | Yes [ ]   | No [ X ] |  |
| 11.2        | n yee, give fair and complete information relating thereto.  |           |          |  |
| 12.         | Amount of real estate and mortgages held in other invested assets in Schedule BA:  |           |          |  |
| 13.         | Amount of real estate and mortgages held in short-term investments:  |           |          |  |
| 14.1        | Does the reporting entity have any investments in parent, subsidiaries and affiliates?   | Yes [ ]   | No [ X ] |  |
| 14 2        | If yes please complete the following:  |           |          |  |

| 14.2  | If yes, please complete the following:   |          |           |           |         |
|-------|--|----------|-----------|-----------|---------|
|       |  |          | 1         | 2         | 2       |
|       |  |          | Year-End  |           | Quarter |
|       |  | Book     | /Adjusted | Book/A    | djusted |
|       |  | Carry    | ing Value | Carryin   | g Value |
| 14.21 | Bonds  | \$       | 0         | \$        |         |
| 14.22 | Preferred Stock  | \$       | 0         | \$        |         |
|       | Common Stock   |          | 0         | \$        |         |
|       | Short-Term Investments   | \$       | 0         | \$        |         |
| 14.25 | Mortgage Loans on Real Estate  | \$       | 0         | \$        |         |
| 14.26 | All Other  | \$       | 0         | \$        |         |
|       | Total Investment in Parent, Subsidiaries and Affiliates (Subtotal Lines 14.21 to 14.26)              |          | 0         | \$        | 0       |
| 14.28 | Total Investment in Parent included in Lines 14.21 to 14.26 above                                    | \$       |           | \$        |         |
|       |  |          |           |           |         |
| 15.1  | Has the reporting entity entered into any hedging transactions reported on Schedule DB?              |          |           | Yes [ ] N | No [X]  |
| 15.2  | If yes, has a comprehensive description of the hedging program been made available to the domiciliar | y state? |           | Yes [ ] N | No [ ]  |
|       | If no, attach a description with this statement.   |          |           |           |         |

## GENERAL INTERROGATORIES

For the reporting entity's security lending program, state the amount of the following as of the current statement date: 16. 16.1 Total fair value of reinvested collateral assets reported on Schedule DL, Parts 1 and 2. \$ 11.152.279 16.2 Total book adjusted/carrying value of reinvested collateral assets reported on Schedule DL, Parts 1 and 2 11.150.383 \$ 16.3 Total payable for securities lending reported on the liability page. 11.150.383 \$ Excluding items in Schedule E - Part 3 - Special Deposits, real estate, mortgage loans and investments held physically in the reporting entity's 17 offices, vaults or safety deposit boxes, were all stocks, bonds and other securities, owned throughout the current year held pursuant to a custodial agreement with a qualified bank or trust company in accordance with Section 1, III - General Examination Considerations, F Outsourcing of Critical Functions, Custodial or Safekeeping Agreements of the NAIC Financial Condition Examiners Handbook? ....... For all agreements that comply with the requirements of the NAIC Financial Condition Examiners Handbook, complete the following: Yes [ X ] No [ ] 17 1 Name of Custodian(s) Custodian Address J.P. Morgan Chase, N.A. 383 Madison Ave, New York, NY 10179 For all agreements that do not comply with the requirements of the NAIC Financial Condition Examiners Handbook, provide the name location and a complete explanation: 17.2 2 Name(s) Location(s) Complete Explanation(s) Have there been any changes, including name changes, in the custodian(s) identified in 17.1 during the current quarter? Yes [ X ] No [ ] 17.3 17.4 If yes, give full information relating thereto: 2 4 3 Date of Change Reason Old Custodian New Custodian Bank of New York Mellon Corporation J.P. Morgan Chase, N.A. .02/01/2018 Operational decision to change custodian 17.5 Investment management - Identify all investment advisors, investment managers, broker/dealers, including individuals that have the authority to make investment decisions on behalf of the reporting entity. For assets that are managed internally by employees of the reporting entity, note as such. ["...that have access to the investment accounts"; "...handle securities"] Name of Firm or Individual Affiliation Anthem. Inc. Deutsche Asset Management McDonnell Investment Management, LLC U Western Asset Management U 17.5097 For those firms/individuals listed in the table for Question 17.5, do any firms/individuals unaffiliated with the reporting entity (i.e. designated with a "U") manage more than 10% of the reporting entity's assets? Yes [X] No [ ] 17.5098 For firms/individuals unaffiliated with the reporting entity (i.e. designated with a "U") listed in the table for Question 17.5, does the total assets under management aggregate to more than 50% of the reporting entity's assets?..... Yes [ X ] No [ ] For those firms or individuals listed in the table for 17.5 with an affiliation code of "A" (affiliated) or "U" (unaffiliated), provide the information for the 17.6 table below.

| 1                    | 2                                    | 3                             | 4                              | 5           |
|----------------------|--------------------------------------|-------------------------------|--------------------------------|-------------|
|                      |                                      |                               |                                | Investment  |
|                      |                                      |                               |                                | Management  |
| Central Registration |                                      |                               |                                | Agreement   |
| Depository Number    | Name of Firm or Individual           | Legal Entity Identifier (LEI) | Registered With                | (IMA) Filed |
| 105006               | Deutsche Asset Management            | CZ83K4EEEX8QVCT3B128          | Securities Exchange Commission | N0          |
| 113878               | McDonnell Investment Management, LLC |                               | Securities Exchange Commission | N0          |
| 110441               | Western Asset Management             | 549300C5A561UXU1CN46          | Securities Exchange Commission | NO          |
|                      |                                      |                               | -                              |             |

Have all the filing requirements of the Purposes and Procedures Manual of the NAIC Investment Analysis Office been followed? ..... 18 1 Yes [X] No [ ] If no, list exceptions:

18.2

19 By self-designating 5\*GI securities, the reporting entity is certifying the following elements for each self-designated 5\*GI security:

a. Documentation necessary to permit a full credit analysis of the security does not exist.

b. Issuer or obligor is current on all contracted interest and principal payments.

c. The insurer has an actual expectation of ultimate payment of all contracted interest and principal. Has the reporting entity self-designated 5\*GI securities? Yes [ ] No [ X ]

### **GENERAL INTERROGATORIES**

#### PART 2 - HEALTH

1. Operating Percentages:

|     | 1.1 A&H loss percent  |       |            |
|-----|---|-------|------------|
|     | 1.2 A&H cost containment percent  |       | 5.1 %      |
|     | 1.3 A&H expense percent excluding cost containment expenses   |       |            |
| 2.1 | Do you act as a custodian for health savings accounts?  | Yes [ | ] No [ X ] |
| 2.2 | If yes, please provide the amount of custodial funds held as of the reporting date  |       |            |
| 2.3 | Do you act as an administrator for health savings accounts?   | Yes [ | ] No [ X ] |
| 2.4 | If yes, please provide the balance of the funds administered as of the reporting date   |       |            |
| 3.  | Is the reporting entity licensed or chartered, registered, qualified, eligible or writing business in at least two states?  | Yes [ | ] No [ X ] |
| 3.1 | If no, does the reporting entity assume reinsurance business that covers risks residing in at least one state other than the state of domicile of the reporting entity? | Yes [ | ] No [ X ] |

## **SCHEDULE S - CEDED REINSURANCE**

Showing All New Reinsurance Treaties - Current Year to Date

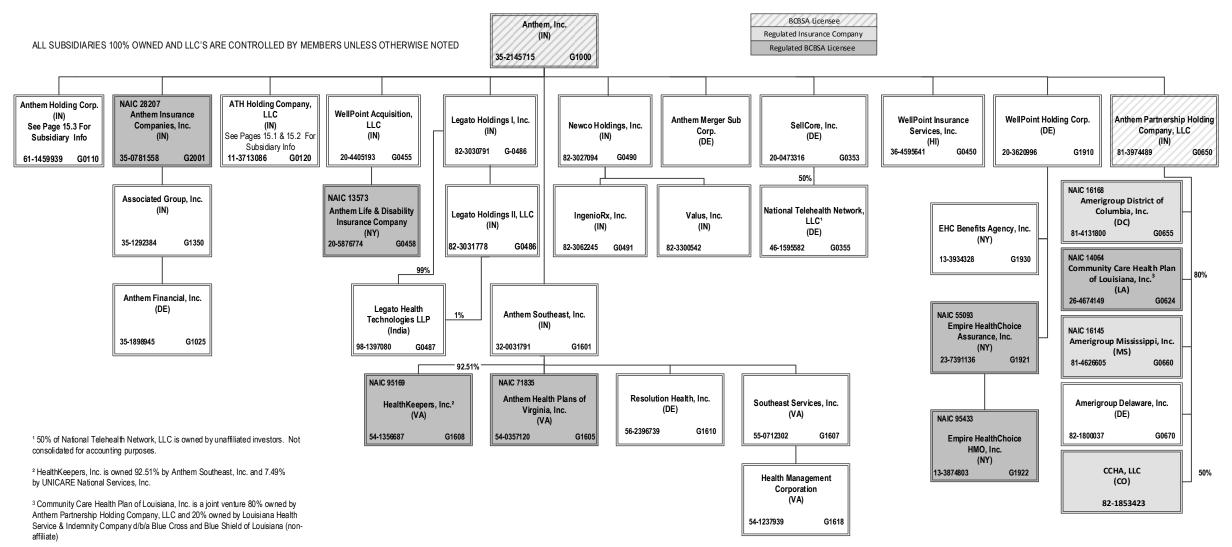
| -                                     |                                       | Showing                             | All New Reinsurance Treaties |                                 |                   |   |   |
|---------------------------------------|---------------------------------------|-------------------------------------|------------------------------|---------------------------------|-------------------|---|---|
| 1                                     | 2                                     | 3 4                                 | 5                            | 6                               | 7                 | 8<br>Opertifie d                                  | 9<br>Effective                              |
| NAIC<br>Company<br>Code               | ID<br>Number                          | Effective<br>Date Name of Reinsurer | Domiciliary<br>Jurisdiction  | Type of<br>Reinsurance<br>Ceded | Type of Reinsurer | Certified<br>Reinsurer<br>Rating<br>(1 through 6) | Date of<br>Certified<br>Reinsurer<br>Rating |
|                                       |                                       |                                     |                              |                                 |                   |   |   |
|                                       |                                       |                                     |                              |                                 |                   |   |   |
| · · · · · · · · · · · · · · · · · · · |                                       |                                     |                              |                                 |                   |   |   |
|                                       |                                       |                                     |                              |                                 |                   |   | 1   |
|                                       |                                       |                                     |                              |                                 |                   |   |   |
|                                       |                                       |                                     |                              |                                 |                   |   | l   |
| ·····                                 |                                       |                                     |                              |                                 |                   |   | h   |
| · · · · · · · · · · · · · · · · · · · |                                       |                                     |                              |                                 |                   |   | (   |
| · · · · · · · · · · · · · · · · · · · | • • • • • • • • • • • • • • • • • • • |                                     |                              |                                 |                   |   |   |
|                                       |                                       |                                     |                              |                                 |                   |   |   |
|                                       |                                       |                                     |                              |                                 |                   |   | <b></b>                                     |
|                                       |                                       |                                     |                              |                                 |                   |   | 1   |
|                                       |                                       |                                     |                              |                                 |                   |   | 1   |
|                                       |                                       |                                     |                              |                                 |                   |   |   |
|                                       |                                       |                                     |                              |                                 |                   |   | l   |
| · · · · · · · · · · · · · · · · · · · | • • • • • • • • • • • • • • • • • • • |                                     |                              |                                 |                   |   |   |
| · · · · · · · · · · · · · · · · · · · |                                       |                                     |                              |                                 |                   |   | 1   |
| · · · · · · · · · · · · · · · · · · · |                                       |                                     |                              |                                 |                   |   |   |
|                                       |                                       |                                     |                              |                                 |                   |   | l   |
|                                       |                                       |                                     |                              |                                 |                   |   |   |
| ·····                                 |                                       |                                     |                              |                                 |                   |   | 1   |
|                                       |                                       |                                     |                              |                                 |                   |   |   |
|                                       |                                       |                                     |                              |                                 |                   |   | l   |
|                                       |                                       |                                     |                              |                                 |                   |   | <b> </b>                                    |
|                                       |                                       |                                     |                              |                                 |                   |   | t   |
|                                       |                                       |                                     |                              |                                 |                   |   | 1   |
|                                       |                                       |                                     |                              |                                 |                   |   |   |
|                                       |                                       |                                     |                              |                                 |                   |   | L   |
|                                       |                                       |                                     |                              |                                 |                   |   | h   |
|                                       |                                       |                                     |                              |                                 |                   |   | [   |
| · · · · · · · · · · · · · · · · · · · |                                       |                                     |                              |                                 |                   |   |   |
|                                       |                                       |                                     |                              |                                 |                   |   | l   |
|                                       |                                       |                                     |                              |                                 |                   |   | <b> </b>                                    |
|                                       |                                       |                                     |                              |                                 |                   |   |   |
| · · · · · · · · · · · · · · · · · · · |                                       |                                     |                              |                                 |                   |   | 1   |
|                                       |                                       |                                     |                              |                                 |                   |   |   |
|                                       |                                       |                                     |                              |                                 |                   |   |   |
|                                       |                                       |                                     |                              |                                 |                   |   | ł   |
|                                       | <u> </u>                              |                                     |                              |                                 |                   |   | ٢   |
|                                       | <u> </u>                              |                                     |                              | -                               |                   |   | í<br>í                                      |
|                                       |                                       |                                     |                              |                                 |                   |   | l   |
|                                       |                                       |                                     |                              |                                 |                   |   |   |
|                                       |                                       |                                     |                              |                                 |                   |   |   |
|                                       |                                       |                                     |                              |                                 |                   |   |   |

## **SCHEDULE T - PREMIUMS AND OTHER CONSIDERATIONS**

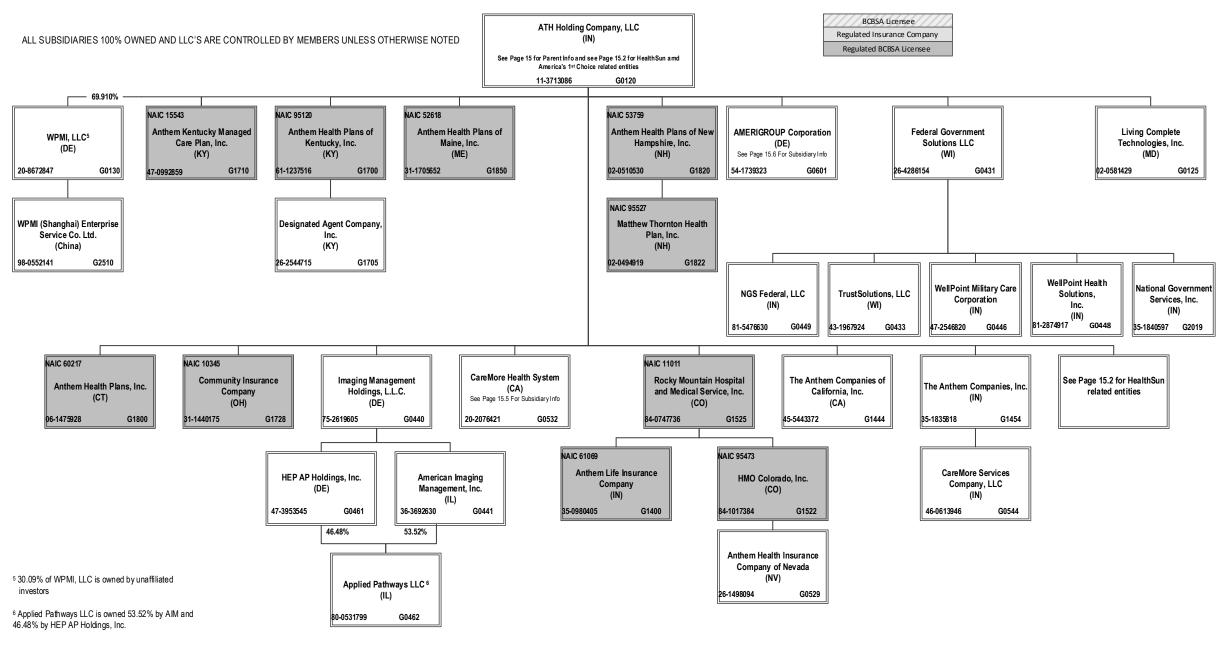
Current Year to Date - Allocated by States and Territories

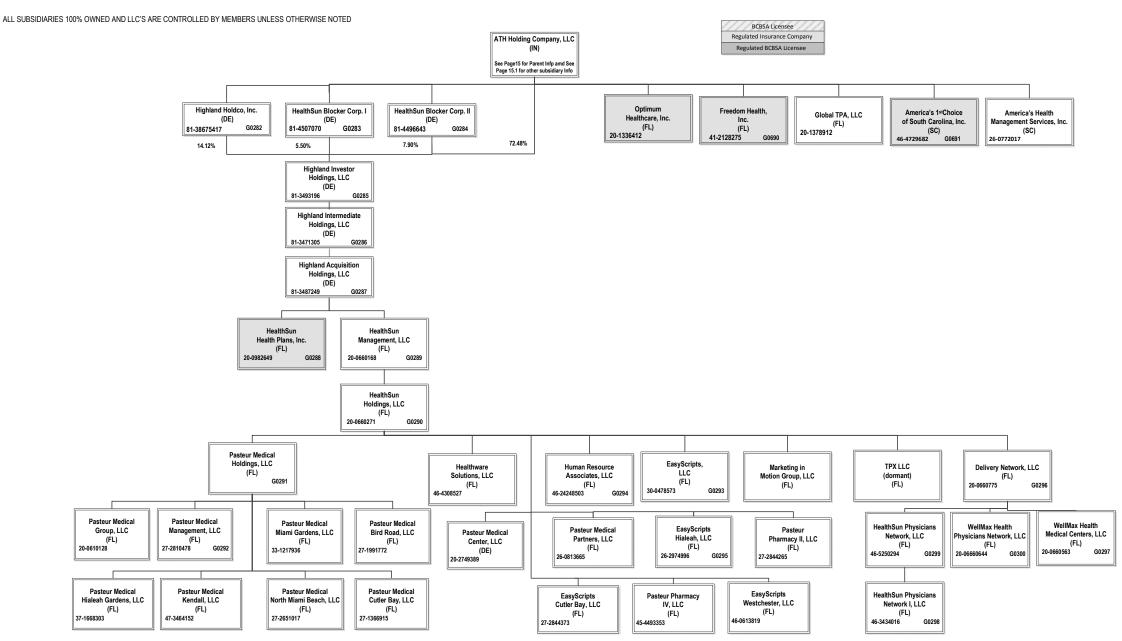
|            | Current Year to Date - Allocated by States and Territories       1     Direct Business Only |               |                    |                         |                       |   |  |                      |                        |                           |
|------------|---|---------------|--------------------|-------------------------|-----------------------|---|--|----------------------|------------------------|---------------------------|
|            |   | Active        | 2<br>Accident and  | 3                       | 4                     | 5<br>Federal<br>Employees<br>Health<br>Benefits | 6<br>Life and<br>Annuity<br>Premiums & | 7<br>Property/       | 8<br>Total             | 9                         |
|            | States, etc.  | Status<br>(a) | Health<br>Premiums | Medicare<br>Title XVIII | Medicaid<br>Title XIX | Program<br>Premiums                             | Other<br>Considerations                | Casualty<br>Premiums | Columns 2<br>Through 7 | Deposit-Type<br>Contracts |
| 1.         | Alabama AL  | N             |                    |                         |                       |   |  |                      | 0                      |                           |
| 2.         | Alaska AK   | N             |                    |                         |                       |   |  |                      | 0                      |                           |
| 3.         | Arizona AZ  | N             |                    |                         |                       |   |  |                      | 0                      |                           |
| 4.         | Arkansas AR   | N             |                    |                         |                       |   |  |                      | 0                      |                           |
| 5.         | California CA   | N             |                    |                         |                       |   |  |                      | 0                      |                           |
| 6.         | Colorado CO   | N             |                    |                         |                       |   |  |                      | 0                      |                           |
| 7.         | Connecticut CT  | N             |                    |                         |                       |   |  |                      | 0                      |                           |
| 8.         | Delaware DE   | N             |                    |                         |                       |   |  |                      | 0                      |                           |
| 9.         | District of Columbia _ DC   | N             |                    |                         |                       |   |  |                      | 0                      |                           |
| 10.<br>11. | Florida FL  | NN            |                    |                         |                       |   |  |                      | 0                      |                           |
| 11.        | Georgia GA<br>Hawaii HI   | NN            |                    |                         |                       |   |  |                      | 0                      |                           |
| 12.        | Idaho ID  | NN            |                    |                         |                       |   |  |                      | 0                      |                           |
| 13.<br>14. | Illinois  | NN            |                    |                         |                       |   |  |                      | 0                      |                           |
| 15.        | Indiana IN  | NN            |                    |                         |                       |   |  |                      | 0                      |                           |
| 16.        | lowa IA   | NN            |                    |                         |                       |   |  |                      | 0                      |                           |
| 10.        | Kansas KS   | NN            |                    |                         |                       |   |  |                      | 0                      |                           |
| 17.        | Kentucky KY   | NN            |                    |                         |                       |   |  |                      | <u>م</u>               |                           |
| 19.        | Louisiana LA  | NN.           |                    |                         |                       |   |  |                      | n                      |                           |
| 20.        | Maine ME  | N.            |                    |                         |                       |   |  |                      | n                      |                           |
| 21.        | Maryland MD   | N.            |                    |                         |                       |   |  |                      | 0                      |                           |
| 22.        | Massachusetts MA  | N             |                    |                         |                       |   |  |                      | 0                      |                           |
| 23.        | Michigan MI   | N.            |                    |                         |                       |   |  |                      | 0                      |                           |
| 24.        | Minnesota MN  | N             |                    |                         |                       |   |  |                      | 0                      |                           |
| 25.        | Mississippi MS  | N             |                    |                         |                       |   |  |                      | 0                      |                           |
| 26.        | Missouri MO   | N             |                    |                         |                       |   |  |                      | 0                      |                           |
| 27.        | Montana MT  | N             |                    |                         |                       |   |  |                      | 0                      |                           |
| 28.        | Nebraska NE   | N             |                    |                         |                       |   |  |                      | 0                      |                           |
| 29.        | Nevada NV   | N             |                    |                         |                       |   |  |                      | 0                      |                           |
| 30.        | New Hampshire NH  | N             |                    |                         |                       |   |  |                      | 0                      |                           |
| 31.        | New Jersey NJ   | N             |                    |                         |                       |   |  |                      | 0                      |                           |
| 32.        | New Mexico NM   | N             |                    |                         |                       |   |  |                      | 0                      |                           |
| 33.        | New York NY   | N             |                    |                         |                       |   |  |                      | 0                      |                           |
| 34.        | North Carolina NC   | N             |                    |                         |                       |   |  |                      | 0                      |                           |
| 35.        | North Dakota ND   | N             |                    |                         |                       |   |  |                      | 0                      |                           |
| 36.        | Ohio OH   | N             |                    |                         |                       |   |  |                      | 0                      |                           |
| 37.        | Oklahoma OK   | N             |                    |                         |                       |   |  |                      | 0                      |                           |
| 38.        | Oregon OR   | N             |                    |                         |                       |   |  |                      | 0                      |                           |
| 39.        | Pennsylvania PA   | N             |                    |                         |                       |   |  |                      | 0                      |                           |
| 40.        | Rhode Island RI   | N             |                    |                         |                       |   |  |                      | 0                      |                           |
| 41.        | South Carolina SC   | N             |                    |                         |                       |   |  |                      | 0                      |                           |
| 42.        | South Dakota SD   | N             |                    |                         |                       |   |  |                      | 0                      |                           |
| 43.        | Tennessee TN  | L             |                    | 38,271,545              | 393,088,092           |   |  |                      | 431,359,637            |                           |
| 44.        | Texas TX  | N             |                    |                         |                       |   |  |                      | 0                      |                           |
| 45.        | Utah UT   | N             |                    |                         |                       |   |  |                      | 0                      |                           |
| 46.        | Vermont VT  | N             |                    |                         |                       |   |  |                      | 0                      |                           |
| 47.        | Virginia VA   | N             |                    |                         |                       |   |  |                      | 0                      |                           |
| 48.        | Washington WA   | N             |                    |                         |                       |   |  |                      | 0                      |                           |
| 49.        | West Virginia WV  | N             |                    |                         |                       |   |  |                      | 0                      |                           |
| 50.        | Wisconsin WI  | N             |                    |                         |                       |   |  |                      | 0                      |                           |
| 51.        | Wyoming WY  | N             |                    |                         |                       |   |  |                      | 0                      |                           |
| 52.        | American Samoa AS   | N             |                    |                         |                       |   |  |                      | 0                      |                           |
| 53.        | Guam GU   | N             |                    |                         |                       |   |  |                      | 0                      |                           |
| 54.        | Puerto Rico PR  | N             |                    |                         |                       |   |  |                      | 0                      |                           |
| 55.        | U.S. Virgin Islands VI  | N             |                    |                         |                       |   |  |                      | 0                      |                           |
| 56.        | Northern Mariana  | N             |                    |                         |                       |   |  |                      | _                      |                           |
| 57.        | Islands MP<br>Canada CAN  |               |                    |                         |                       |   |  |                      |                        |                           |
| 57.<br>58. | Aggregate Other   | N             |                    |                         |                       |   |  |                      |                        |                           |
| 50.        | Aliens OT   | XXX           |                    | 0                       | 0                     | 0   | 0                                      | 0                    | 0                      |                           |
| 59.        | Subtotal  |               | 0                  | 38,271,545              | 393,088,092           | 0   | 0                                      | 0                    | 431,359,637            |                           |
| 60.        | Reporting Entity<br>Contributions for Employ  |               |                    |                         |                       |   |  |                      |                        |                           |
| 61         | Benefit Plans   |               |                    |                         | 202 000 000           | ·····   | ^                                      | ~                    |                        |                           |
| 01.        | Totals (Direct Business)<br>DETAILS OF WRITE-INS  | XXX           | 0                  | 38,271,545              | 393,088,092           | 0   | 0                                      | 0                    | 431,359,637            | 1                         |
| 58001.     |   |               |                    |                         |                       |   |  |                      |                        |                           |
| 58002.     |   |               | -                  |                         |                       |   |  |                      |                        |                           |
| 58003.     |   |               |                    |                         |                       |   |  |                      |                        |                           |
|            | Summary of remaining  |               |                    |                         |                       |   |  |                      |                        |                           |
|            | write-ins for Line 58 from  |               | -                  | -                       | ~                     | ~   | -                                      |                      | -                      |                           |
| 58000      | overflow page   |               | 0                  | 0                       | 0                     | 0   | 0                                      | 0                    | 0                      |                           |
| JU333.     | Totals (Lines 58001 throug<br>58003 plus 58998)(Line 58                                     |               |                    |                         |                       |   |  |                      |                        |                           |
|            | above)  | XXX           | 0                  | 0                       | 0                     | 0   | 0                                      | 0                    | 0                      |                           |
|            |   |               |                    |                         |                       |   |  |                      |                        |                           |

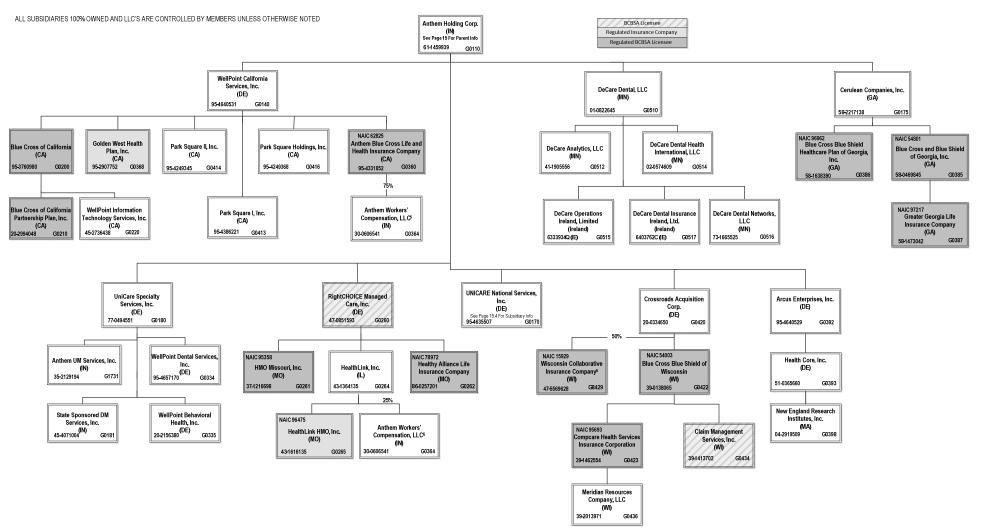
R - Registered - Non-domiciled RRGs....



<sup>4</sup> CCHA, LLC is a joint venture 50% owned by Anthem Partnership Holding Company, LLC and 50% owned by Colorado Community Health Alliance, LLC (non-affiliate)

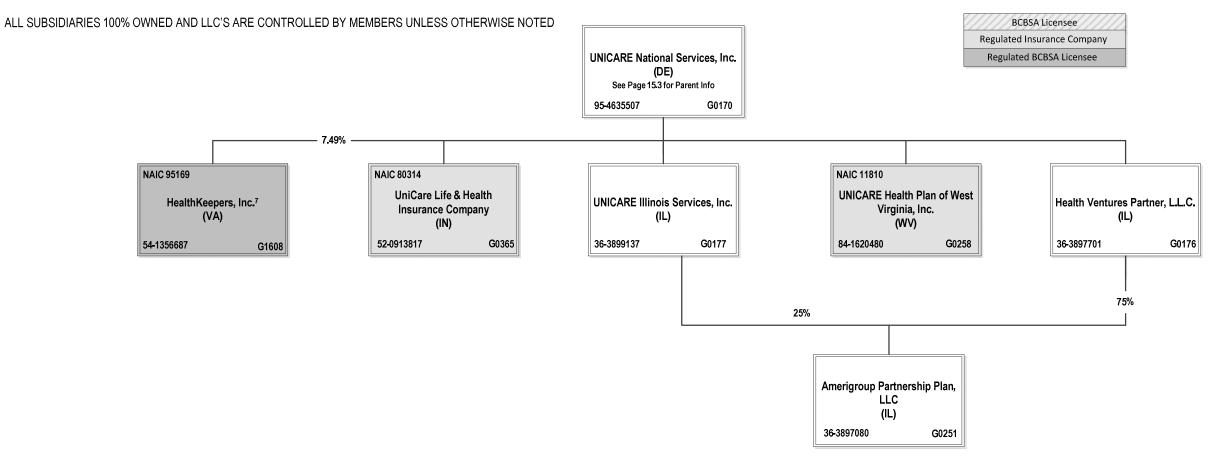




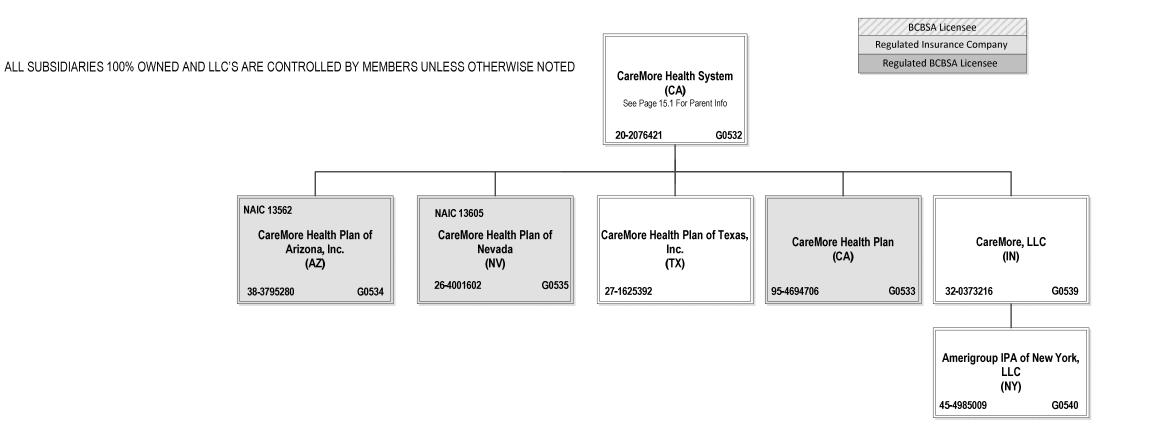


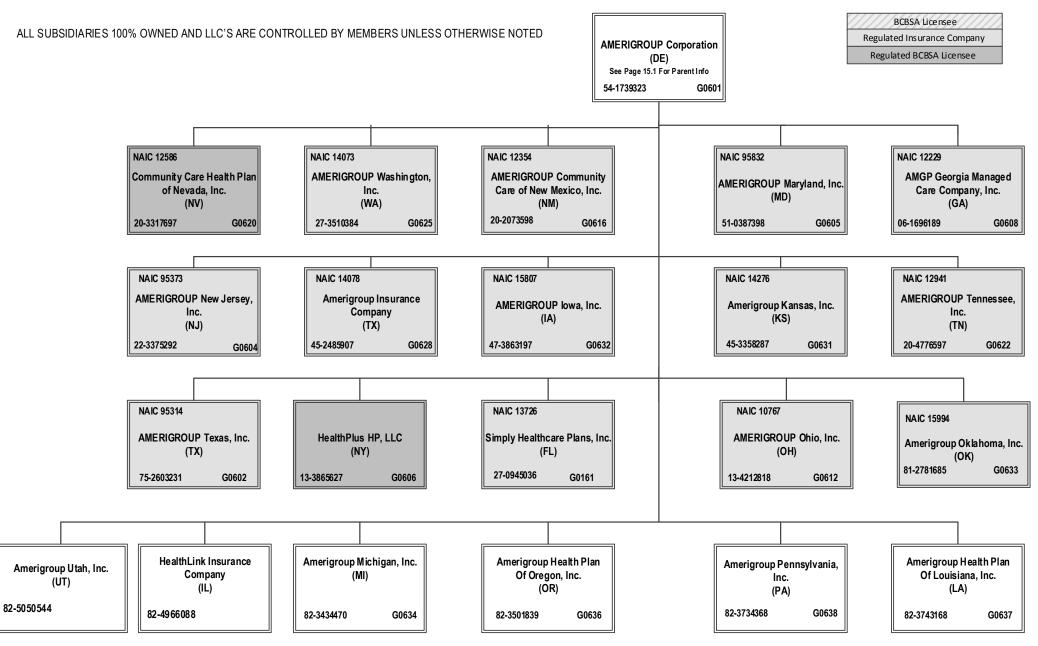
<sup>5</sup> 50% of WCIC is owned by Aurora Health Care, Inc. (non-affiliate). Not consolidated for accounting purposes.

<sup>6</sup> Anthem Workers' Compensation LLC is owned 75% by Anthem Blue Cross Life and Health Insurance Company and 25% by HealthLink, Inc.



<sup>7</sup> HealthKeepers, Inc. is owned 92.51% by Anthem Southeast, Inc. and 7.49% by UNICARE National Services, Inc.





| Coco         Name         Parter         Name         Parter         Scattering         Parter         Parter         Scattering         Parter         <  | 1               | 2          | 3       | 4          | 5       | 6          | 7                        | 8   | 9       | 10        | 11                       | 12          | 13      | 14                   | 15      | 16   |
|--|-----------------|------------|---------|------------|---------|------------|--------------------------|---|---------|-----------|--------------------------|-------------|---------|----------------------|---------|------|
| NAC         NAC         NAC         NAC         Normality         Names of<br>Data         Data         Names of<br>Data         Data         Da   |                 |            |         |            |         |            |                          |   |         |           |                          | Туре        | lf      |                      |         |      |
| Image: Constraint of the state of |                 |            |         |            |         |            |                          |   |         |           |                          | of Control  | Control |                      |         |      |
| No.         No.         Product of the first of the fir                  |                 |            |         |            |         |            |                          |   |         |           |                          | (Ownership, | is      |                      | ls an   |      |
| Barry         Coop Name         Coop Name         Description         Present (Linear Controlling)         Present (Linear Controlling) <td></td> <td></td> <td></td> <td></td> <td></td> <td></td> <td>Name of Securities</td> <td></td> <td></td> <td>Relation-</td> <td></td> <td>Board.</td> <td>Owner-</td> <td></td> <td>SCA</td> <td></td>  |                 |            |         |            |         |            | Name of Securities       |   |         | Relation- |                          | Board.      | Owner-  |                      | SCA     |      |
| Comparison         Charles         Comparison         Periods         Federal (Ubbo) Faded (Ubbo)         Names of Ubbo (Ubbo)         Directly Controlling V         Material Notice         Provide (Ubbo)         P   |                 |            |         |            |         |            | Exchange                 |   | Domi-   | ship      |                          | Management. | ship    |                      | Filing  |      |
| Company         Company         Direct         Formation         U.S. or<br>Interaction         Partner, Subality         Direct         Number of Entry Provide<br>Litty         Direct         Other         Interact Controlling           001         Arbin, Inc.         580         870000         0011000         Arbinate         101         Arbinate         Arbinate         101         Arbinate         Arbinate         Arbinate  |                 |            | NAIC    |            |         |            | if Publicly Traded       | Names of                                      | ciliarv | to        |                          |             | Provide |                      | Re-     |      |
| Code         Origo Name         Code         Number         RES         Number         RES         Number         Res         Code         Other         tage         Entityles/Press/(2)           0.671         within, Int.         -   | auo             |            | Company | ID         | Federal |            |                          | Parent, Subsidiaries                          |         | Reporting | Directly Controlled by   |             |         | Ultimate Controlling | auired? |      |
| 157         Marker, Inc.         9.498/00         001799000         001799000         001799000         001799000         001799000  |                 | Group Name |         | Number     |         | CIK        |                          | Or Affiliates                                 |         |           |                          |             |         |                      | (Y/N)   | *    |
| Bart         Bart <th< td=""><td></td><td></td><td></td><td></td><td></td><td></td><td></td><td>American Imaging Management, Inc.</td><td>IL</td><td></td><td></td><td></td><td></td><td></td><td>N</td><td></td></th<>  |                 |            |         |            |         |            |                          | American Imaging Management, Inc.             | IL      |           |                          |             |         |                      | N       |      |
| GAT         Mathe, Inc.         Math, Inc. <thmath, inc.<="" th=""> <thmath,< td=""><td></td><td></td><td></td><td></td><td></td><td></td><td></td><td></td><td></td><td></td><td></td><td></td><td></td><td></td><td></td><td></td></thmath,<></thmath,>  |                 |            |         |            |         |            |                          |   |         |           |                          |             |         |                      |         |      |
| Abox         Abox         No.         Starting  | 71 Anthem, I    | nc.        |         | 46-4729682 |         | 0001156039 |                          |   | SC      | ΙΑ        | ATH Holding Company, LLC | Ownership   | 100.000 | Anthem, Inc.         | N       |      |
| Active For         P1254         p.207300         MRIBER Dramit/ or file Metria. Inc.         Nu         I.         PRIMIN Dravation         PRIMIN Dravation<  | 71 Anthem, I    | nc         |         | 26-0772017 |         | 0001156039 |                          | America's Health Management Services, Inc     | SC      | NIA       |                          | Ownership   |         | Anthem, Inc.         | N       |      |
| Lph1         Interline   |                 |            |         |            |         |            |                          | AMERIGROUP Community Care of New Mexico, Inc. |         |           |                          |             |         |                      |         |      |
| BSP       Athen, Inc.       BS       Setting (cruss)       Contrasting       Dist (cruss)       Atten, Inc.       Dist (cruss)       Dist (cruss) <thdist (cruss)<="" th="">       Dist (cruss)</thdist>   |                 | nc         | 12354   |            |         |            |                          |   |         |           |                          |             |         |                      | N       |      |
| B/37         Anthen, Inc.         IPS         IP-417800         COUNTS 2000         Anter (arg. Dirich into into into into into into into into   |                 |            |         |            |         |            |                          |   |         |           |                          |             |         |                      | N       |      |
| BATH         Athen.         Inc.         BATHS         Athen.         Inc.         BATHS         Athen.         Inc.         Description         Operating         Distribution         Athen.         Inc.         Description         Distribution         Athen.         Inc.         Distribution         Athen.         Inc.         Distribution         Dist   |                 |            |         |            |         |            |                          |   |         |           |                          |             |         |                      | N       |      |
| DB71         Abtra         Res         B810 W         Description  |                 |            |         |            |         |            |                          |   |         |           |                          |             |         | Anthem, Inc.         | N       |      |
| DATA         Anther, Inc.         Molt         Second Sec                           |                 |            |         |            |         |            |                          |   |         |           |                          |             |         | Anthem, Inc.         | N       |      |
| Abtra         No.         Mathematics         Mathematics         No.         Mathematics         No.         Mathematics         Operation         Operation <td></td> <td></td> <td></td> <td></td> <td></td> <td></td> <td> </td> <td></td> <td></td> <td></td> <td></td> <td></td> <td></td> <td></td> <td>N</td> <td>  </td>  |                 |            |         |            |         |            |                          |   |         |           |                          |             |         |                      | N       |      |
| L6FT         Attem, Inc.         45-68039         OOT15008         Averaging IX of the York, LCL         M.         N.A.         Concerting         Totol (Inc.         Totol  |                 |            |         |            |         |            |                          |   |         |           |                          |             |         |                      | N       |      |
| L6F1         Arthen, Inc.         4/276         4/276         4/276         0/15029         Merrigray fanss, Inc.         4%         IA.         MRIGUO Corporation         Omerable         00.000         Attes, Inc.           267         Arthen, Inc.         9585         61-39738         000150039         Merrigray fanss, Inc.         -00.         A.         MRIGUO Corporation         Omerable         00.000         Attes, Inc.           267         Arthen, Inc.         92-34207         000150039         MRIGUO Program         Omerable         00.000         Attes, Inc.           267         Arthen, Inc.         9356         00150039         MRIGUO Program         -00.000         Arthen, Inc.         -00.000         Attes, Inc.         -00.0000         Attes, Inc.<  |                 |            |         |            |         |            |                          |   |         |           |                          |             |         |                      | N       |      |
| LSF7         Arthen, Inc.         S9802         51-8578/38         00015838         Attent, Inc.         LD         A         MERICAR/P Corporation         Generating         100.00         Arthen, Inc.           2077         Arthen, Inc.   |                 |            |         |            |         |            |                          |   |         |           |                          |             |         |                      | N       |      |
| JAFT         Athm, Inc.         Lie - Status         Other Status         Market (regrap Michigan, Inc.         M.         N.         N.         A.         Athme, Inc.         Incretip.         Incretip.         Inc.         Incretip.         Inc.         Incretip.         Incretip. <td></td> <td>N</td> <td></td>   |                 |            |         |            |         |            |                          |   |         |           |                          |             |         |                      | N       |      |
| ABT         Athen, Inc.         1516         81-46, 81-468865.         CONTEGES           ABT         Athen, Inc.         9573         Athen, Inc.         9573         Athen, Inc.         100,000         Athen, Inc.           ABT         Athen, Inc.         10767         13-42188         CONTESS28         Atten, Inc.         100,000         Athen, Inc.           ABT         Athen, Inc.         10978         13-42188         CONTESS28         Atten, Inc.         0.4  |                 |            |         |            |         |            |                          |   |         |           |                          |             |         |                      | N       |      |
| Optime         Anthen, Inc.         SS37         22.37322         Optimized         MERIGINAL Proc.         NL         Lit.         MERIGINAL Corporation         Operating         100.000         Anthen, Inc.           6671         Anthen, Inc.   |                 |            |         |            |         |            |                          |   |         |           |                          |             |         |                      | N       |      |
| ABT1         Athen, Inc.         JUT7         15-12/28 IL         000176303         MERIGRUP Onio, Inc.         OH         I.A.         MARIGRUP Corporation         Omerable         JUT000         Athen, Inc.           ABT1         Athen, Inc.         1594         8-27865         000176303         MERIGRUP Onio, Inc.         OH         I.A.         MARIGRUP Corporation         Omerable, 75.00         Athen, Inc.           ABT1         Athen, Inc.         25-39520         000176303         MERIGRUP Onio, Inc.         I.A.         NAL         Media II Ince.         Omerable, 75.00         Athen, Inc.           ABT         Athen, Inc.         2344         82-37862         000176303         MERIGRUP Onio, Inc.         I.A.         NAL         Media II Ince.         Omerable, 75.00         Athen, Inc.           ABT         Athen, Inc.         2144         82-378627         000176303         MERIGRUP Properation         Omerable, 25.00         Athen, Inc.           ABT         Athen, Inc.         2424         75-3034         000176303         MERIGRUP Properation         Omerable, 10.00         Athen, Inc.           ABT         Athen, Inc.         4225         65-136189         000176303         MERIGRUP Properation         Omerable, 10.000         Athen. Inc.           ABT <td></td> <td>N</td> <td></td>  |                 |            |         |            |         |            |                          |   |         |           |                          |             |         |                      | N       |      |
| L6F1         Inthem, Inc.         1594         81-72/856         000115039         Attellique (Incur) Part Let (Labora), Inc.         OK         IA.         MAEIRRUP Corporation         Dimership         1000         Attem, Inc.           0671         Arthem, Inc.         35-387080         000115039         Arerigrap Part Territry Plan, LLC         IL         NA.         Hall CXEE 111mois Services, Inc.         Dimership         25:00         Arthem, Inc.           0671         Arthem, Inc.         1244         24-77657         000115039         Arthem, Inc.         IL         NA.         AIRGINOP Corporation         Dimership         25:00         Arthem, Inc.           0671         Arthem, Inc.         1244         24-77657         000115039         Arthem, Inc.         IL         NA.         AIRGINOP Corporation         Dimership         00000         Arthem, Inc.           0671         Arthem, Inc.         1262         67-696180         000115039         ArtHem Inc.         IA         A.         AIRGINOP Corporation         Dimership         100000         Arthem, Inc.           0671         Arthem, Inc.         1223         67-696180         000115039         ArtHem Inc.         IA         IA         IA         AIRGINOP Corporation         Dimership         100.000   |                 |            |         |            |         |            |                          |   |         |           |                          |             |         |                      | N       |      |
| J6F1         Anthen, Inc.         38-380780         0001150039         Amerigroup Partnership Plan, L.C.         L.L.         N.A.         Walth Venture's Partnership.         J.S. 000         Anthen, Inc.           J6F1         Anthen, Inc.         38-3807800         0001150039         Amerigroup Partnership Plan, L.C.         L.L.         N.A.         MERIGRUP Corporation         Onnership.         J.S. 000         Anthen, Inc.           J6F1         Anthen, Inc.         .9241         24-776580         0001150039         Amerigroup Partnership Plan, L.C.         L.L.         N.A.         MERIGRUP Corporation         Onnership.         J.S. 000         Anthen, Inc.           J6F1         Anthen, Inc.         .9241         04-77657         0001150039         AMERIGRUP Tess, Inc.         T.X.         I.A.         AMERIGRUP Corporation         Onnership.         100.000         Anthen, Inc.           J6F1         Anthen, Inc.         .9229         Ge-168618         0001150039         AMERIGRUP Tess, Inc.         T.N.         A.         AMERIGRUP Corporation         Onnership.         100.000         Anthen, Inc.           J6F1         Anthen, Inc.         .9229         Ge-168648         0001150039         AMERIGRUP Tess, Inc.         N.N.         AMERIGRUP Corporation         Onnership.         100.000         Anthe  |                 |            |         |            |         |            |                          |   |         |           |                          |             |         |                      | N       |      |
| 0671         Anthem, Inc.         35-937080         00015039         Anthem, Inc.         LL         N.H.         UNCRET Line is Services, Inc.         Description         Anthem, Inc.           0671         Anthem, Inc.         2540         20-477697         00015039         Anthem, Inc.         PARA         PA  |                 |            |         |            |         |            |                          |   |         |           |                          |             |         |                      | N       |      |
| 0671         Anthen, Inc.         24.373488         0001195039         Alteringue prensylvania, Inc.         PA         NIA         Alteringue Corporation         Omership         Z5 000.         Anthen, Inc.           0671         Anthen, Inc.         95314         7-250231         0001195039         Alteringue prensylvania, Inc.         TX         IA         Alteringue prensystem         Omership         100.000         Anthen, Inc.           0671         Anthen, Inc.         95314         7-250031         0001195039         Alteringue prensystem         TX         IA         Alteringue prensystem         0mership         100.000         Anthen, Inc.           0671         Anthen, Inc.         9229         06-169819         0001195039         Alteringue prensystem, Inc.         Alteringue prensystem         0L         NIA         Alteringue prensystem         0L         NIA         NIA         Alteringue prensystem         0L         NIA         Alteringue prensystem         0L         NIA         Alteringue prensystem         NIA   |                 |            |         |            |         |            |                          |   |         |           |                          |             |         |                      | N       |      |
| 0671         Anthen, Inc.         92941         20-4776897         0001156039         AMERIGRUP Teress, Inc.         IN.         FE         AMERIGRUP Corporation         Ourreship.         100.000         Anthen, Inc.           .6671         Anthen, Inc.         .9314         72-350384         0001156039         AMERIGRUP Teress, Inc.         IX.         I.A.         AMERIGRUP Corporation         Ourreship.         100.000         Anthen, Inc.           .6671         Anthen, Inc.         .82-550544         0001156039         AMERIGRUP Teress, Inc.         IX.         I.A.         AMERIGRUP Corporation         Ourreship.         100.000         Anthen, Inc.           .6671         Anthen, Inc.         .82229         66-166189         0001156039         AMERIGRUP Corporation         Ourreship.         100.000         Anthen, Inc.           .6671         Anthen, Inc.         .62825         95-4331652         0001156039         Anthen Filencial, Inc.         CA         I.A.         AMERIGRUP Corporation         Ourreship.         100.000         Anthen, Inc.           .6671         Anthen, Inc.         .52250         61-123716         0001156039         Anthen Filencial, Inc.         CA         I.A.         WellORUP Corporation         Ourreship.         100.000         Anthen, Inc.         .6.         <  |                 |            |         |            |         |            |                          |   |         |           |                          |             |         |                      | N       |      |
| 0671         Anthem, Inc.         95314         75-200231         0001150039         MEERGYDP Texas, Inc.         TX.         IA.         MEERGYDP Corporation         Ourreship         100.000         Anthem, Inc.           0671         Anthem, Inc.         82-50564         0001150039         MEERGYDP Utah, Inc.         IX.         IA.         MEERGYDP Corporation         Ourreship         100.000         Anthem, Inc.           0671         Anthem, Inc.         8225         95-331822         0001150039         MEERGYDP Utah, Inc.         IX.         IA.         MEERGYDP Corporation         Ourreship         100.000         Anthem, Inc.           0671         Anthem, Inc.         8225         95-331822         0001150039         Anthem Financial, Inc.         IX.         IA.         MEERGYDP Corporation         Ourreship         100.000         Anthem, Inc.           0671         Anthem, Inc.         35-489845         0001150039         Anthem Financial, Inc.         IX.         IX.         MEERGYDP Corporation         Ourreship         100.000         Anthem, Inc.           0671         Anthem, Inc.         35-489845         0001150039         Anthem Financial, Inc.         IX.         IX.         IX.         IX.         IX.         IX.         IX.         IX.         IX.   | 71 Anthem, I    | nc         |         |            |         | 0001156039 |                          |   | TN      | RE        |                          | Ownership   | 100.000 | Anthem, Inc.         | N       |      |
| 0.671         Anthem, Inc.         Dec.         Ref:IRGXP Corporation         Ownership.         100.000         Anthem, Inc.          671         Anthem, Inc.         .6285044         .0001156039         AMERIGRXP Utah, Inc.        GA         IA         MERIGRXP Corporation         Ownership.         100.000         Anthem, Inc.          671         Anthem, Inc.        62825         65-438852        001156039         Anthem Inc.        64         IA         MERIGRXP Corporation         Ownership.         100.000         Anthem, Inc.          671         Anthem, Inc.        6284494        001156039         Anthem Financial, Inc.        64         IA         WellPoint California Services, Inc.         Ownership.         100.000         Anthem, Inc.          671         Anthem, Inc.        626183         31-r05652         0001156039         Anthem Health Plans of Kancky, Inc.        N.         IA         ANT Holding Corpary, LLC         Ownership.         100.000         Anthem, Inc.          671         Anthem, Inc.        625183         31-r05652         0001156039         Anthem Health Plans of Virginia, Inc.        N.         IA         ANT Holding Corpary, LLC         Ownership.         100.000         Anthem, Inc.        667         Anthem, Inc.  | 71 Anthem, I    | nc         |         | 75-2603231 |         | 0001156039 |                          | AMERIGROUP Texas, Inc.                        | TX      | IA        | AMERIGROUP Corporation   | Ownership   |         |                      | N       |      |
| L0671         Antem, Inc.  | 71 Anthem, I    | nc         |         |            |         |            |                          | AMERIGROUP Washington, Inc.                   |         |           | AMERIGROUP Corporation   |             |         |                      | N       |      |
| 0671         Anthen, Inc.         5233652         0001156039         Anthen Bile Cross Life and Health Insurance         CA.         IA.         Weil Ploint California Services, Inc.         Omership.         100.000         Anthen, Inc.           .0671         Anthen, Inc.         26-143094         0001156039         Anthen Health Insurance Company of Nevade  .   |                 |            |         |            |         |            |                          |   |         |           |                          |             |         |                      | N       |      |
| D871         Inthes, Inc.         D62825         95-4331652         0001156039         Anthem Finanial, Inc.         DC         NIA         Wei IPoint a Services, Inc.         Ourership         100.000         Anthem, Inc.           D671         Anthem, Inc.         95120         61-227376         0001156039         Anthem Finanial, Inc.         DC         NN         ANN         Associationa         Ownership         100.000         Anthem, Inc.           D671         Anthem, Inc.         95120         61-227376         0001156039         Anthem Health Plans of Kertucky, Inc.         NV         IA         ATH Holding Company, LLC         Ownership         100.000         Anthem, Inc.           D671         Anthem, Inc.         52618         31-1705652         0001156039         Anthem Health Plans of Virginia, Inc.         NV         IA         ATH Holding Company, LLC         Ownership         100.000         Anthem, Inc.           D671         Anthem, Inc.         54-0357100         40003156039         Anthem Health Plans of Virginia, Inc.         IA         ATH Holding Company, LLC         Ownership         100.000         Anthem, Inc.           D671         Anthem, Inc.         60217         06-1475628         0001156039         Anthem Health Plans, Inc.         CT         IA         ATH Holding Company, LLC </td <td>71 Anthem, I</td> <td>nc</td> <td>12229</td> <td>06-1696189</td> <td></td> <td>0001156039</td> <td></td> <td></td> <td>GA</td> <td>IA</td> <td>AMERIGROUP Corporation</td> <td>Ownership</td> <td></td> <td>Anthem, Inc</td> <td>N</td> <td></td>   | 71 Anthem, I    | nc         | 12229   | 06-1696189 |         | 0001156039 |                          |   | GA      | IA        | AMERIGROUP Corporation   | Ownership   |         | Anthem, Inc          | N       |      |
| D671         Anthem, Inc.         25-1989845         0001156039         Anthem Financial, Inc.         DE         NA         Associated Group, Inc.         Ourership         100.000         Anthem, Inc.           .0671         Anthem, Inc.         25-1438094         0001156039         Anthem Health Plans of Kentucky, Inc.         NV, NIA         HU clorado, Inc.         Ownership         100.000         Anthem, Inc.           .0671         Anthem, Inc.         52518         31-1705652         0001156039         Anthem Health Plans of Kentucky, Inc.         NV, NIA         HU clorado, Inc.         Ownership         100.000         Anthem, Inc.           .0671         Anthem, Inc.         53720         02-0510503         0001156039         Anthem Health Plans of Kentucky, Inc.         ME         IA         ANTH Holding Company, LLC         Ownership         100.000         Anthem, Inc.           .0671         Anthem, Inc.         71835         54-0357120         0001156039         Anthem Health Plans, Inc.         .07         IA         Anthem, Inc.         0wnership         100.000         Anthem, Inc.           .0671         Anthem, Inc.         52-145715         0001156039         Anthem Holding Corpany, LLC         Ownership         100.000         Anthem, Inc.           .0671         Anthem, Inc. <t< td=""><td></td><td></td><td></td><td></td><td></td><td></td><td></td><td></td><td></td><td></td><td></td><td></td><td></td><td></td><td></td><td></td></t<>   |                 |            |         |            |         |            |                          |   |         |           |                          |             |         |                      |         |      |
| JpS71         Anthem, Inc.         26-1493094         0001156039         Anthem Health Insurance Company of Nevada         NV.         NIA.         HID Colorado, Cingan, LC.         Omership.         100.000         Anthem, Inc.           _0671         Anthem, Inc.         .96120         61-1237516         0001156039         Anthem Health Plans of Maine, Inc.         KY.         I.A.         ATH Holding Company, LLC         Omership.         100.000         Anthem, Inc.           _0671         Anthem, Inc.         .53759         02-051050         0001156039         Anthem Health Plans of Name Name Name         NV.         NIA.         ATH Holding Company, LLC         Omership.         100.000         Anthem, Inc.           _0671         Anthem, Inc.         .71835         54-0857120         400317         0001156039         Anthem Health Plans of Name Name         NV.         NIA.         Anthem Sutheast, Inc.         Omership.         100.000         Anthem, Inc.           _0671         Anthem, Inc.         .60217         66-1475928         0001156039         Anthem Health Plans, Inc.         .71         .71         .71         Anthem, Inc.         .71         .71         .71         .71         .71         .71         .71         .71         .71         .71         .71         .71         .71  |                 |            |         |            |         |            |                          |   |         |           |                          |             |         |                      | N       |      |
| 1.0671         Anthem, Inc.         .95120         61-1237516         .0001156039         Anthem Health Plans of Kentucky, Inc.         .KY.         I.A.         ATH Holding Corpany, LLC         Ownership.         100.000         Anthem, Inc.           .0671         Anthem, Inc.         .53759         02-051030         .0001156039         Anthem Health Plans of Kentucky, Inc.         .KY.         I.A.         ATH Holding Corpany, LLC         Ownership.         .100.000         Anthem, Inc.           .0671         Anthem, Inc.         .71835         54-0357120         .0001156039         Anthem Health Plans of Wer Hampshire, Inc.         .NK         I.A.         ATH Holding Corpany, LLC         Ownership.         .100.000         Anthem, Inc.           .0671         Anthem, Inc.   |                 |            |         |            |         |            |                          |   |         |           |                          |             |         | Anthem, Inc.         | N       |      |
| L.0671         Anthem, Inc.         52618         31-1705652         0001156039         Anthem Health Plans of Maine, Inc.         IA.         ATH Holding Company, LLC         Ownership.         100.000         Anthem, Inc.           .0671         Anthem, Inc.         .53759         02-0510530         0001156039         Anthem Heal th Plans of New Hampshire, Inc.         .NH         I.A         ATH Holding Company, LLC         Ownership.         100.000         Anthem, Inc.           .0671         Anthem, Inc.         .0535740         0001156039         Anthem Heal th Plans of New Hampshire, Inc.         .NH         I.A         ATH Holding Company, LLC         Ownership.         100.000         Anthem, Inc.           .0671         Anthem, Inc.         .06217         06-1475928         0001156039         Anthem Heal th Plans, Inc.         .CT.         I.A         ATH Holding Company, LLC         Ownership.         100.000         Anthem, Inc.           .0671         Anthem, Inc.         .061405999         0001156039         Anthem, Inc.         .IN.  |                 |            |         |            |         |            |                          |   |         |           |                          |             |         | Anthem, Inc.         | N       |      |
| L0671         Anthem, Inc.         53759         02-0510530         0001156039         Anthem Health Plans of New Hampshire, Inc.        NL         IA         ATH Holding Company, LLC         Ownership         100.000         Anthem, Inc.          0671         Anthem, Inc.        60217         06-1475328         40003317         0001156039         Anthem Health Plans, Inc.        K.         I.A         Anthem Southeast, Inc.         Ownership         100.000         Anthem, Inc.          0671         Anthem, Inc.   |                 |            |         |            |         |            |                          |   |         |           |                          |             |         |                      | Y       | 0108 |
| L0671         Anthem, Inc.   |                 |            |         |            |         |            |                          |   |         |           |                          |             |         |                      | N       |      |
|  |                 |            |         |            |         |            |                          |   |         |           |                          |             |         |                      | N       |      |
| J. 0671       Anthem, Inc.       61-1459939       0001156039       Anthem Holding Corp.       IN       NIA       Anthem, Inc.       100.000       Anthem, Inc.         .0671       Anthem, Inc.       35-2145715       0001156039       Anthem, Inc.       IN       IN       IN       IN       Anthem, Inc.  |                 |            |         |            |         |            |                          |   |         |           |                          |             |         |                      | N       |      |
| D671         Anthem, Inc.         35-2145715         0001156039         New York Stock Exchange         Anthem, Inc.         IN.         UIP.         Anthem, Inc.         Ownership.         100.000         Anthem, Inc.         Anthem, Inc.         Anthem, Inc.         Anthem, Inc.         Anthem, Inc.         Ownership.         100.000         Anthem, Inc.         Anthem, Inc.         Anthem, Inc.         Ownership.         100.000         Anthem, Inc.         Anthem, Inc.         Anthem, Inc.         Anthem, Inc.         Ownership.         100.000         Anthem, Inc.         Anthem, Inc  |                 |            |         |            |         |            |                          |   |         |           |                          |             |         |                      | N.      |      |
|  | / I AITUIEII, I | IIU        |         | 01-1403303 |         | 0001100039 | New York Stock Evolution | Anthe nording corp.                           | INC     | NI A      | Anthem, mc.              |             |         | Antriem, mc.         | N.      |      |
|  | 71 Anthem I     | nc         |         | 35-2145715 |         | 0001156039 |                          | Anthem Inc                                    | IN      | IIIP      |                          |             |         | Anthem Inc.          | N.      |      |
|  |                 |            | 28207   |            |         |            | (                        |   |         |           | Anthem Inc               | Ownership   | 100 000 |                      | γ       | 0108 |
|  |                 |            |         |            |         |            |                          |   |         |           |                          |             |         |                      | N       |      |
| 0671         Anthem, Inc.  |                 |            |         |            |         |            |                          |   |         |           |                          |             |         |                      | N       |      |
|  |                 |            |         |            |         |            |                          |   |         |           |                          |             |         |                      |         |      |
|  | 71 Anthem, I    | nc         | 61069   | 35-0980405 |         | 0001156039 |                          | Anthem Life Insurance Company                 | IN      | IA        |                          | Ownership   |         | Anthem, Inc          | N       |      |
|  |                 | nc         |         |            |         | 0001156039 |                          |   |         | NI A      |                          |             |         |                      | N       |      |
| 0671 Anthem, Inc 0wnership 0001156039 Anthem Southeast, Inc NIA Anthem, Inc 0wnership 100.000 Anthem, Inc  |                 |            |         |            |         |            |                          |   |         |           |                          |             |         |                      | N       |      |
|  |                 |            |         |            |         |            |                          |   |         |           | Anthem, Inc.             |             |         |                      | N       |      |
|  | 71 Anthem, I    | nc         |         | 35-2129194 |         | 0001156039 |                          | Anthem UM Services, Inc                       | IN      | NI A      |                          | Ownership   |         | Anthem, Inc          | N       |      |
| Anthem Blue Cross Life and Health Insurance  |                 |            |         |            |         |            |                          |   |         |           |                          |             |         |                      |         |      |
|  |                 |            |         |            |         |            |                          |   |         |           |                          |             |         |                      | N       |      |
|  | 71 Anthem, I    | nc         |         | 30-0606541 |         | 0001156039 |                          | Anthem Workers' Compensation, LLC             | IN      | NIA       | HealthLink, Inc          | Ownership   |         | Anthem, Inc          | N       |      |

| 1   |            | 2          | 3       | 4                        | 5       | 6          | 7                  | 8   | 9         | 10         | 11   | 12                     | 13      | 14                    | 15     | 16   |
|-----|------------|------------|---------|--------------------------|---------|------------|--------------------|---|-----------|------------|--|------------------------|---------|-----------------------|--------|------|
|     |            |            |         |                          |         |            |                    |   |           |            |  | Туре                   | lf      |                       |        |      |
|     |            |            |         |                          |         |            |                    |   |           |            |  | of Control             | Control |                       |        |      |
|     |            |            |         |                          |         |            |                    |   |           |            |  | (Ownership,            | is      |                       | ls an  | 1 I  |
|     |            |            |         |                          |         |            | Name of Securities |   |           | Relation-  |  | Board,                 | Owner-  |                       | SCA    |      |
|     |            |            |         |                          |         |            | Exchange           |   | Domi-     | ship       |  | Management.            | ship    |                       | Filing | 2    |
|     |            |            | NAIC    |                          |         |            | if Publicly Traded | Names of  | ciliary   | to         |  | Attorney-in-Fact,      | Provide |                       | Re-    | ,    |
| oup |            |            | Company | ID                       | Federal |            | (U.S. or           | Parent, Subsidiaries  | Loca-     | Reporting  | Directly Controlled by   | Influence.             | Percen- | Ultimate Controlling  | quired |      |
| ode |            | Group Name | Code    | Number                   | RSSD    | CIK        | International)     | Or Affiliates   | tion      | Entity     | (Name of Entity/Person)  | Other)                 | tage    | Entity(ies)/Person(s) | (Y/N)  |      |
| Juc |            |            | Oouc    | Number                   | ROOD    | OIIX       | international)     | Of 7 timilates  | uon       | Linuty     | American Imaging Management, Inc./HEP AP   | oulery                 | tage    |                       | (1/13) | /    |
| 71  | Anthem. In |            |         |                          |         | 0001156039 |                    | Applied Pathways, LLC                                       | IL        | NIA        | Holdings. Inc.   | Ownership              |         | Anthem. Inc.          | N      |      |
|     |            | 10.        |         | 95-4640529               |         | 0001156039 |                    | Arcus Enterprises. Inc.                                     | DE        | NIA        | Anthem Holding Corp.   | Ownership              | 100.000 | Anthem, Inc.          | N      |      |
|     |            | 10.        |         | 35-1292384               |         | 0001156039 |                    | Associated Group. Inc.                                      | IN        | NIA        | Anthem Insurance Companies, Inc.   | Ownership              | 100.000 | Anthem, Inc.          | N      |      |
|     |            | 10         |         | 11-3713086               |         | 0001156039 |                    | ATH Holding Company, LLC                                    | IN        | UIP        | Anthem, Inc.   | Ownership              | 100.000 | Anthem, Inc.          | N      |      |
|     |            | 10.        |         | 58-0469845               |         | 0001156039 |                    | Blue Cross and Blue Shield of Georgia, Inc.                 | GA        | IA         | Cerulean Companies. Inc.   | Ownership              | 100.000 | Anthem, Inc.          | N      |      |
|     |            |            |         |                          |         |            |                    | Blue Cross Blue Shield Healthcare Plan of                   |           |            | or around comparison, there are a second comparison of the second compa |                        |         |                       |        |      |
| 71  | Anthem. In | 10.        | 96962   | 58-1638390               |         | 0001156039 |                    | Georgia. Inc.   | GA        | IA         | Cerulean Companies. Inc.   | Ownership              | 100.000 | Anthem, Inc.          | N      |      |
| 71  | Anthem. In | 10.        | 54003   | 39-0138065               |         | 0001156039 |                    | Blue Cross Blue Shield of Wisconsin                         |           | IA         | Crossroads Acquisition Corp.   | Ownership              | 100.000 | Anthem, Inc.          | Y      |      |
| 71  | Anthem. In | 10.        |         | 95-3760980               |         | 0001156039 |                    | Blue Cross of California                                    | CA        | IA         | WellPoint California Services. Inc.  | Ownership              | 100.000 | Anthem, Inc.          | N      |      |
|     | ,          |            |         |                          |         |            |                    | Blue Cross of California Partnership Plan,                  |           |            |  |                        |         |                       |        | 1    |
| 71  | Anthem, In | 10         |         | 20-2994048               |         | 0001156039 |                    | Inc   | CA        | IA         | Blue Cross of California   | Ownership              |         | Anthem, Inc.          | N      | 0102 |
| 71  | Anthem, In | 10         |         | 95-4694706               |         | 0001156039 |                    | CareMore Health Plan  | CA        | IA         | CareMore Health System   | Ownership              |         | Anthem, Inc.          | N      |      |
| 71  | Anthem, In | 10         | 13562   | 38-3795280               |         | 0001156039 |                    | CareMore Health Plan of Arizona, Inc                        | AZ        | IA         | CareMore Health System   | Ownership              |         | Anthem, Inc.          | N      |      |
|     |            | 10         |         | 26-4001602               |         | 0001156039 |                    | CareMore Health Plan of Nevada                              | NV        |            | CareMore Health System   | Ownership              | 100.000 | Anthem, Inc.          | N      |      |
| 71  | Anthem, In | 10         |         | 27-1625392               |         | 0001156039 |                    | CareMore Health Plan of Texas, Inc                          | TX        | NIA        | CareMore Health System   | Ownership              |         | Anthem, Inc.          | N      |      |
| 71  | Anthem, In | 10         |         | 32-0373216               |         | 0001156039 |                    | CareMore, LLC   | IN        | NI A       | CareMore Health System   | Ownership              |         | Anthem, Inc           | N      |      |
|     |            | 10         |         | 20-2076421               |         | 0001156039 |                    | CareMore Health System                                      | CA        | NI A       | ATH Holding Company, LLC   | Ownership              |         | Anthem, Inc.          | N      |      |
| 71  | Anthem, In | 10         |         | 46-0613946               |         | 0001156039 |                    | CareMore Services Company, LLC                              | IN        | NI A       | The Anthem Companies, Inc  | Ownership              |         | Anthem, Inc           | N      |      |
| 71  | Anthem, In | 10         |         | 58-2217138               |         | 0001156039 |                    | Cerulean Companies, Inc.                                    | GA        | NIA        | Anthem Holding Corp  | Ownership              |         | Anthem, Inc.          | N      |      |
|     |            | 10         |         | 39-1413702               |         | 0001156039 |                    | Claim Management Services, Inc                              | WI        |            | Blue Cross Blue Shield of Wisconsin  | Ownership              |         | Anthem, Inc           | N      |      |
| 71  | Anthem, In | 10         | 16345   |                          |         | 0001156039 |                    | CCHA, LLC   | CO        | IA         | Anthem Partnership Holding Company, LLC  | Ownership              |         | Anthem, Inc           | N      | 0107 |
|     |            |            |         |                          |         |            |                    | Community Care Health Plan of Louisiana, Inc.               |           |            |  |                        |         |                       |        |      |
|     | Anthem, In |            |         | 26-4674149               |         | 0001156039 |                    |   | LA        | IA         | Anthem Partnership Holding Company, LLC  | Ownership              |         | Anthem, Inc           | N      | 0109 |
|     |            | 10         |         | 20-3317697               |         | 0001156039 |                    | Community Care Health Plan of Nevada, Inc                   | NV        | IA         | AMERIGROUP Corporation   | Ownership              |         | Anthem, Inc           | N      |      |
| 71  | Anthem, In | 10         | 10345   | 31-1440175               |         | 0001156039 |                    | Community Insurance Company                                 | 0H        | IA         | ATH Holding Company, LLC   | Ownership              |         | Anthem, Inc           | N      |      |
|     |            |            | 05000   |                          |         |            |                    | Compcare Health Services Insurance                          |           |            |  |                        |         |                       |        |      |
| 71  | Anthem, In | 10         |         | 39-1462554               |         | 0001156039 |                    | Corporation   |           | IA         | Blue Cross Blue Shield of Wisconsin  | Ownership              |         | Anthem, Inc.          | N      |      |
|     |            | 1C         |         | 20-0334650               |         | 0001156039 |                    | Crossroads Acquisition Corp.                                | DE        | NIA        | Anthem Holding Corp  | Ownership              |         | Anthem, Inc.          | N      |      |
|     |            | 10         |         | 41-1905556               |         | 0001156039 |                    | DeCare Analytics, LLC                                       | MN        | NIA        | DeCare Dental, LLC   | Ownership              |         | Anthem, Inc.          | N      |      |
|     |            | NC         |         | 02-0574609               |         | 0001156039 |                    | DeCare Dental Health International, LLC                     | MN        | NIA        | DeCare Dental, LLC   | Ownership              |         | Anthem, Inc.          | N      |      |
|     |            | 10         |         | 73-1665525               |         | 0001156039 |                    | DeCare Dental Insurance Ireland, Ltd.                       | IRL<br>MN | NIA        | DeCare Dental, LLC   | Ownership              | 100.000 | Anthem, Inc           | N      |      |
|     |            | 1C         |         | /3-1665525<br>01-0822645 |         | 0001156039 |                    | DeCare Dental Networks, LLC<br>DeCare Dental, LLC           | MN        | NIA<br>NIA | DeCare Dental, LLC<br>Anthem Holding Corp.   | Ownership<br>Ownership |         | Anthem, Inc.          | N<br>N |      |
|     |            | 1C.        |         | 01-0622040               |         | 0001156039 |                    |   | IRL       | NIA        |  | Ownership              | 100.000 | Anthem, Inc.          | N      |      |
|     |            | 1C         |         | 20-0660775               |         | 0001156039 |                    | DeCare Operations Ireland, Limited<br>Delivery Network, LLC | FL        | NIA        | DeCare Dental, LLC<br>HealthSun Holdings. LLC  | Ownership              | 100.000 | Anthem, Inc.          | N      |      |
|     |            | 1C.        |         | 26-2544715               |         | 0001156039 |                    | Designated Agent Company, Inc.                              | FL        |            | Anthem Health Plans of Kentucky, Inc   | Ownership              | 100.000 | Anthem, Inc.          | N      |      |
|     |            | IC         |         | 20-2044710               |         | 0001156039 |                    | EasyScripts Cutler Bay, LLC                                 | NT<br>FL  | NIA<br>NIA | HealthSun Holdings, LLC  | Ownership              | 100.000 | Anthem Inc.           | N      |      |
|     |            | 1C         |         | 37-1668303               |         | 0001156039 |                    | EasyScripts Hialeah, LLC                                    | FL        |            | HealthSun Holdings, LLC  | Ownership              | 100.000 | Anthem, Inc.          | N      |      |
|     |            | 10         |         | 30-0478573               |         | 0001156039 |                    | EasyScripts Halean, LLC                                     | FL        | NIA        | HealthSun Holdings, LLC  | Ownership              |         | Anthem, Inc           | N      |      |
|     |            | 1C         |         | 46-0613819               |         | 0001156039 |                    | EasyScripts Westchester, LLC                                | FL        | NIA<br>NIA | HealthSun Holdings, LLC  | Ownership              |         | Anthem, Inc.          | N      |      |
|     | Anthem, In |            |         | 13-3934328               |         | 0001156039 |                    | EHC Benefits Agency, Inc.                                   | FL        |            | WellPoint Holding Corp   | Ownership              | 100.000 | Anthem, Inc.          |        |      |
|     |            | 10.        | 55093   | 23-7391136               |         | 0001156039 |                    | Empire HealthChoice Assurance, Inc.                         | NY        | IA         | WellPoint Holding Corp   | Ownership              | 100.000 | Anthem, Inc.          | N      |      |
|     |            | IC         |         | 13-3874803               |         | 0001156039 |                    | Empire HealthChoice HMO, Inc.                               | NY        | IA         | Empire HealthChoice Assurance, Inc   | Ownership              | 100.000 | Anthem, Inc.          |        |      |
|     |            | 10         |         | 26-4286154               |         | 0001156039 |                    | Federal Government Solutions, LLC                           |           | NIA        | ATH Holding Company, LLC   | Ownership              | 100.000 | Anthem, Inc.          | N      |      |
|     |            | 10         |         | 41-2128275               |         | 0001156039 |                    | Freedom Health. Inc.  | FL        |            | ATH Holding Company, LLC   | Ownership              | 100.000 | Anthem, Inc.          |        |      |
|     |            | 10         |         | 20-1378912               |         | 0001156039 |                    | Global TPA, LLC   |           | NIA        | ATH Holding Company, LLC   | Ownership              | 100.000 | Anthem, Inc.          | N      |      |
|     |            | 10         |         | 95-2907752               |         | 0001156039 |                    | Golden West Health Plan. Inc.                               | CA        |            | WellPoint California Services, Inc   | Ownership              | 100.000 | Anthem, Inc.          |        |      |
| •   |            |            |         | LOOVIVE                  |         |            |                    | noor noor that i hally filler                               | 0,        |            | Blue Cross and Blue Shield of Georgia, Inc.  |                        | 1       |                       |        |      |
| 71  | Anthem. In | 1C .       | 97217   | 58-1473042               |         | 0001156039 |                    | Greater Georgia Life Insurance Company                      | GA        | IA         | and the second of a songlu, more   | Ownership              | 100.000 | Anthem. Inc.          | N      |      |
|     |            | 10.        |         | 51-0365660               |         | 0001156039 |                    | Health Core. Inc.   | DE        | NIA        | Arcus Enterprises. Inc.  | Ownership              | 100.000 | Anthem, Inc.          | N      |      |
| 71  |            | 10         |         | 54-1237939               |         | 0001156039 |                    | Health Management Corporation                               | VA        | NIA        | Southeast Services. Inc.   | Ownership              | 100.000 | Anthem, Inc.          | N      |      |
|     | Anthem In  |            |         |                          |         |            |                    |   |           |            |  |                        |         |                       |        |      |
| 71  |            | 10.        |         | 36-3897701               |         | 0001156039 |                    | Health Ventures Partner, L.L.C.                             | IL        | NIA        | UNICARE National Services. Inc.  | Ownership              | 100.000 | Anthem, Inc.          | N      |      |

| 1            | 2                            | 3       | 4                          | 5       | 6          | 7                  | 8  | 9         | 10         | 11   | 12                      | 13      | 14                           | 15                                    | 16     |
|--------------|------------------------------|---------|----------------------------|---------|------------|--------------------|--|-----------|------------|--|-------------------------|---------|------------------------------|---------------------------------------|--------|
|              | -                            | Ũ       |                            | Ũ       | Ũ          | '                  | 0  | Ŭ         | 10         |  | Type                    | lf      |                              | 10                                    | 10     |
|              |                              |         |                            |         |            |                    |  |           |            |  | of Control              | Control |                              |                                       |        |
|              |                              |         |                            |         |            |                    |  |           |            |  | (Ownership,             | is      |                              | ls an                                 |        |
|              |                              |         |                            |         |            | Name of Securities |  |           | Relation-  |  | Board.                  | Owner-  |                              | SCA                                   |        |
|              |                              |         |                            |         |            |                    |  | Dami      |            |  |                         |         |                              |                                       |        |
|              |                              |         |                            |         |            | Exchange           |  | Domi-     | ship       |  | Management,             | ship    |                              | Filing                                |        |
| -            |                              | NAIC    |                            |         |            | if Publicly Traded | Names of   | ciliary   | to         |  | Attorney-in-Fact,       | Provide |                              | Re-                                   |        |
| Group        |                              | Company | ID                         | Federal |            | (U.S. or           | Parent, Subsidiaries   | Loca-     | Reporting  | Directly Controlled by   | Influence,              | Percen- | Ultimate Controlling         | quired?                               |        |
| Code         | Group Name                   | Code    | Number                     | RSSD    | CIK        | International)     | Or Affiliates  | tion      | Entity     | (Name of Entity/Person)  | Other)                  | tage    | Entity(ies)/Person(s)        | (Y/N)                                 | *      |
| 0671         | Anthem, Inc                  |         | . 54-1356687               |         | 0001156039 |                    | HealthKeepers, Inc   | VA        | IA         | UNICARE National Services, Inc   | Ownership               | 7.490   | Anthem, Inc                  | N                                     |        |
| 0671         | Anthem, Inc                  |         | . 43-1616135               |         | 0001156039 |                    | HealthLink HMO, Inc  | MO        | IA         | HealthLink, Inc  | Ownership               |         | Anthem, Inc                  | N                                     |        |
| 0671         | Anthem, Inc                  |         | 43-1364135                 |         | 0001156039 |                    | HealthLink, Inc  | IL        | NI A       | RightCHOICE Managed Care, Inc  | Ownership               |         | Anthem, Inc                  | N                                     |        |
|              | Anthem, Inc                  |         | 82-4966088                 |         | 0001156039 |                    | HealthLink Insurance Company                                   |           | NI A       | AMERIGROUP Corporation   | Ownership               |         | Anthem, Inc.                 | N                                     |        |
| 0671         | Anthem, Inc.                 |         | . 13-3865627               |         | 0001156039 |                    | HealthPlus HP, LLC   | NY        | IA         | AMERIGROUP Corporation   | Ownership               |         | Anthem, Inc.                 | N                                     | 0100   |
| 0671         | Anthem, Inc.                 |         | . 81-4507070               |         | 0001156039 |                    | HealthSun Blocker Corp. I                                      | DE        | NIA        | ATH Holding Company, LLC   | Ownership               |         | Anthem, Inc.                 | N                                     |        |
| 0671<br>0671 | Anthem, Inc<br>Anthem, Inc.  | 10122   | 81-4496643                 |         | 0001156039 |                    | HealthSun Blocker Corp. 11                                     | DE<br>FL  | NIA        | ATH Holding Company, LLC   | Ownership               |         | Anthem, Inc<br>Anthem. Inc.  | N                                     |        |
|              | Anthem, Inc.                 |         | 20-0982649<br>20-0660271   |         | 0001156039 |                    | HealthSun Health Plans, Inc<br>HealthSun Holdings, LLC         | FL<br>FL  | IA<br>NIA  | Highland Acquisition Holdings, LLC<br>HealthSun Management, LLC          | Ownership<br>Ownership  |         | Anthem, Inc.<br>Anthem. Inc. | N                                     |        |
| 0671         | Anthem, Inc.                 |         | 20-0660168                 |         | 0001156039 |                    | HealthSun Management, LLC                                      | FL        | NIA        | Highland Acquisition Holdings, LLC                                       | Ownership               | 100.000 | Anthem, Inc.                 | N                                     |        |
| 0671         | Anthem, Inc.                 |         | 46-5250294                 |         | 0001156039 |                    | HealthSun Physicians Network, LLC                              | FL        | NIA        | Delivery Network, LLC  | Ownership               | 100.000 | Anthem, Inc.                 | N                                     |        |
| 0671         | Anthem, Inc.                 | -       | 46-3434016                 |         | 0001156039 |                    | HealthSun Physicians Network, LLC                              | FL        | NIA        | HealthSun Physicians Network, LLC  | Ownership               |         | Anthem, Inc.                 | N                                     |        |
|              | Anthem, Inc.                 |         | 46-3434016                 |         | 0001156039 |                    | Healthware Solutions. LLC                                      |           | NIA<br>NIA | HealthSun Holdings, LLC  | Ownership               |         | Anthem, Inc.                 | N                                     |        |
|              | Anthem, Inc.                 | 78972   | . 86-0257201               |         | 0001156039 |                    | Healthy Alliance Life Insurance Company                        | FL        | IA         | RightCHOICE Managed Care, Inc.   | Ownership               |         | Anthem, Inc.                 | N                                     |        |
|              | Anthem, Inc                  |         | 47-3953545                 |         | 0001156039 |                    | HEP AP Holdings, Inc.  |           | NIA        | Imaging Management Holdings, L.L.C.                                      | Ownership               |         | Anthem, Inc.                 | N                                     |        |
| 0671         | Anthem, Inc.                 |         | 81-3867547                 |         | 0001156039 |                    | Highland Holdco, Inc.  |           | NIA        | ATH Holding Company, LLC   | Ownership               |         | Anthem, Inc.                 | N                                     |        |
| 0671         | Anthem, Inc.                 |         | 81-3487249                 |         | 0001156039 |                    | Highland Acquisition Holdings. LLC                             |           | NIA        | Highland Intermediate Holdings, LLC                                      | Ownership               |         | Anthem, Inc.                 | N                                     |        |
|              | Anthem, Inc.                 |         | 81-3471305                 |         | 0001156039 |                    | Highland Intermediate Holdings, LLC                            |           | NIA        | Highland Investor Holdings, LLC  | Ownership               |         | Anthem, Inc.                 | N                                     |        |
| 0671         | Anthem, Inc.                 |         | 81-3493196                 |         | 0001156039 |                    | Highland Investor Holdings, LLC                                | DE        | NIA        | ATH Holding Company, LLC   | Ownership               | 100.000 | Anthem, Inc.                 |                                       |        |
|              | /artition, filo.             |         |                            |         | 0001100000 |                    |  |           |            | Rocky Mountain Hospital and Medical                                      |                         |         | ,                            |                                       |        |
| 0671         | Anthem, Inc.                 | 95473   | 84-1017384                 |         | 0001156039 |                    | HMO Colorado, Inc.   |           | IA         | Service. Inc.  | Ownership               | 100.000 | Anthem. Inc.                 | Y                                     | 0108   |
| 0671         | Anthem, Inc.                 | 95358   | 37-1216698                 |         | 0001156039 |                    | HMO Missouri, Inc.   | MO        | IA         | RightCHOICE Managed Care, Inc.   | Ownership               |         | Anthem, Inc.                 | N                                     |        |
| 0671         | Anthem, Inc.                 |         |                            |         | 0001156039 |                    | Human Resource Associates. LLC                                 | FL        | NIA        | HealthSun Holdings, LLC  |                         |         |                              |                                       |        |
| 0671         | Anthem, Inc.                 |         | 75-2619605                 |         | 0001156039 |                    | Imaging Management Holdings, L.L.C.                            | DE        | NIA        | ATH Holding Company, LLC   | Ownership               | 100.000 | Anthem. Inc.                 | N                                     |        |
| 0671         | Anthem, Inc.                 |         | 82-3062245                 |         | 0001156039 |                    | IngenioRX, Inc.  | IN        | NI A       | Newco Holdings, Inc.   | Ownership               |         | Anthem, Inc                  | N                                     |        |
| 0671         | Anthem, Inc.                 |         |                            |         | 0001156039 |                    | Legato Health Technologies LLC                                 | IN        | NIA        | Legato Holdings I, Inc.  | Ownership               |         | Anthem, Inc.                 | N                                     | 0110   |
| 0671         | Anthem, Inc                  |         | . 82-3030791               |         | 0001156039 |                    | Legato Holdings I, Inc.  | IN        | NI A       | Anthem, Inc.   | Ownership               |         | Anthem, Inc                  | N                                     |        |
| 0671         | Anthem, Inc                  |         | 82-3031178                 |         | 0001156039 |                    | Legato Holdings II, Inc  | IN        | NIA        | Legato Holdings I, Inc   | Ownership               |         | Anthem, Inc.                 | N                                     |        |
| 0671         | Anthem, Inc                  |         | . 02-0581429               |         | 0001156039 |                    | Living Complete Technologies, Inc.                             | MD        | NI A       | ATH Holding Company, LLC   | Ownership               |         | Anthem, Inc.                 | N                                     |        |
| 0671         | Anthem, Inc                  |         |                            |         | 0001156039 |                    | Marketing in Motion Gorup, LLC                                 | FL        | NI A       | HealthSun Holdings, LLC  | Ownership               |         | Anthem, Inc                  | N                                     |        |
|              |                              |         |                            |         |            |                    |  |           |            | Anthem Health Plans of New Hampshire, Inc.                               |                         |         |                              |                                       |        |
| 0671         | Anthem, Inc                  |         | . 02-0494919               |         | 0001156039 |                    | Matthew Thornton Health Plan, Inc                              | NH        | IA         |  | Ownership               |         | Anthem, Inc.                 | N                                     |        |
|              |                              |         |                            |         |            |                    |  |           |            | Compcare Health Services Insurance                                       |                         |         |                              |                                       |        |
| 0671         | Anthem, Inc                  |         | . 39-2013971               |         | 0001156039 |                    | Meridian Resource Company, LLC                                 |           | NI A       | Corporation  | Ownership               |         | Anthem, Inc.                 | N                                     |        |
| 0671         | Anthem, Inc.                 |         | . 35-1840597               |         | 0001156039 |                    | National Government Services, Inc.                             | IN        | NIA        | Federal Government Solutions, LLC  | Ownership               |         | Anthem, Inc.                 | N                                     |        |
| 0671         | Anthem, Inc.                 | -       | 46-1595582                 |         | 0001156039 |                    | National Telehealth Network, LLC                               | DE        | NIA        | Sellcore, Inc.   | Ownership               |         | Anthem, Inc.                 | N                                     | 0105   |
| 0671         | Anthem, Inc.                 |         | . 04-2919509               |         | 0001156039 |                    | New England Research Institute, Inc.                           | MA        | NIA        | Health Core, Inc.  | Ownership               |         | Anthem, Inc.                 | N                                     |        |
|              | Anthem, Inc                  | -       | . 82-3027094               |         | 0001156039 |                    | Newco Holdings, Inc.   | IN        | NIA        | Anthem, Inc.   | Ownership               | 100.000 | Anthem, Inc.                 | N                                     |        |
| 0671         | Anthem, Inc.                 | 12259   | . 81-5476630               |         | 0001156039 |                    | NGS Federal, LLC   | IN        | NIA        | Federal Government Solutions, LLC  | Ownership               |         | Anthem, Inc.                 | N                                     |        |
|              | Anthem, Inc.                 |         | . 20-1336412               |         | 0001156039 |                    | Optimum Healthcare, Inc.                                       | FL        | NIA        | ATH Holding Company, LLC   | Ownership               | 100.000 | Anthem, Inc.                 | N                                     | ······ |
| 0671<br>0671 | Anthem, Inc.<br>Anthem, Inc. |         | . 95-4249368<br>95-4386221 |         | 0001156039 |                    | Park Square Holdings, Inc.                                     | CA<br>CA  | NIA<br>NIA | WellPoint California Services, Inc.                                      | Ownership               |         | Anthem, Inc                  | N                                     |        |
|              | Anthem, Inc                  | -       | 95-4386221                 |         | 0001156039 |                    | Park Square I, Inc<br>Park Square II. Inc.                     | CA        | NIA<br>NIA | WellPoint California Services, Inc<br>WellPoint California Services, Inc | Ownership<br>Ownership. |         | Anthem, Inc                  | N<br>N                                |        |
|              | Anthem, Inc.                 |         | . 95-4249345<br>27-1991772 |         | 0001156039 |                    | Park Square II, Inc.<br>Pasteur Medical Birds Road, LLC        | CA<br>    | NIA<br>NIA |  | Ownership               |         | Anthem, Inc.                 |                                       |        |
|              | Anthem, Inc                  |         | 27-1991772<br>20-2749389   |         | 0001156039 |                    | Pasteur Medical Birds Hoad, LLC<br>Pasteur Medical Center, LLC |           | NIA<br>NIA | Pasteur Medical Holdings, LLC<br>HealthSun Holdings, LLC                 | Ownership               |         | Anthem, Inc.<br>Anthem. Inc. | N                                     |        |
| 0671         | Anthem, Inc.                 |         | 20-2749389                 |         | 0001156039 |                    | Pasteur Medical Center, LLC<br>Pasteur Medical Cutler Bay, LLC |           | NIA<br>NIA | Pasteur Medical Holdings, LLC  | Ownership               | 100.000 | Anthem, Inc.                 | N                                     |        |
|              | Anthem, Inc.                 | -       | 20-0610128                 |         | 0001156039 |                    | Pasteur Medical Culler Bay, LLC<br>Pasteur Medical Group, LLC  | FL<br>FL  | NIA<br>NIA | Pasteur Medical Holdings, LLC<br>Pasteur Medical Holdings, LLC           | Ownership               | 100.000 | Anthem, Inc.                 | N<br>N                                |        |
| 0671         | Anthem, Inc.                 |         | . 37-1668303               |         | 0001156039 |                    | Pasteur Medical Hialeah Gardens, LLC                           |           | NIA        | Pasteur Medical Holdings, LLC<br>Pasteur Medical Holdings, LLC           | Ownership               |         | Anthem, Inc.                 | N                                     |        |
|              | Anthem, Inc.                 |         | 45-1616220                 |         | 0001156039 |                    | Pasteur Medical Holdings, LLC                                  | FL        | NIA        | HealthSun Holdings, LLC  | Ownership               | 100.000 | Anthem, Inc.                 | N                                     |        |
| 0671         | Anthem, Inc.                 |         | 47-3464152                 |         | 0001156039 |                    | Pasteur Medical Kendall, LLC                                   |           | NIA        | Pasteur Medical Holdings, LLC  | Ownership               |         | Anthem, Inc.                 | N                                     |        |
| 0671         | Anthem, Inc.                 |         | 27-2810478                 |         | 0001156039 |                    | Pasteur Medical Management, LLC                                |           | NIA        | Pasteur Medical Holdings, LLC  | Ownership               | 100.000 | Anthem, Inc.                 | N                                     |        |
| 0671         | Anthem, Inc.                 |         | 33-1217936                 |         | 0001156039 |                    | Pasteur Medical Miami Gardens, LLC                             |           | NIA        | Pasteur Medical Holdings, LLC  | Ownership               | 100.000 | Anthem, Inc.                 |                                       |        |
|              | Anthem, Inc.                 | -       | 27-2651017                 |         | 0001156039 |                    | Pasteur Medical North Miami Beach, LLC                         |           | NIA        | Pasteur Medical Holdings, LLC  | Ownership               | 100.000 | Anthem, Inc.                 | N                                     |        |
| 0671         | Anthem, Inc.                 |         | 26-0813665                 |         | 0001156039 |                    | Pasteur Medical Partners, LLC                                  | ' 5<br>FL | NIA        | HealthSun Holdings, LLC  | Ownership               | 100.000 | Anthem, Inc.                 | N                                     | 1      |
|              |                              | - 1     |                            |         |            |                    | mourour running, EEV   |           |            |  |                         |         |                              | · · · · · · · · · · · · · · · · · · · |        |

| 1           | 2          | 3       | 4            | 5       | 6          | 7                  | 8  | 9       | 10        | 11                                | 12                | 13      | 14                    | 15 16   |
|-------------|------------|---------|--------------|---------|------------|--------------------|--|---------|-----------|-----------------------------------|-------------------|---------|-----------------------|---------|
|             |            | -       |              |         | -          |                    | -  | -       | -         |                                   | Type              | lf      |                       |         |
|             |            |         |              |         |            |                    |  |         |           |                                   | of Control        | Control |                       |         |
|             |            |         |              |         |            |                    |  |         |           |                                   | (Ownership,       | is      |                       | ls an   |
|             |            |         |              |         |            | Name of Securities |  |         | Relation- |                                   | Board.            | Owner-  |                       | SCA     |
|             |            |         |              |         |            | Exchange           |  | Domi    | ship      |                                   | ,                 |         |                       | Filing  |
|             |            | NIALO   |              |         |            |                    | Number                                       | Domi-   |           |                                   | Management,       | ship    |                       |         |
| -           |            | NAIC    |              |         |            | if Publicly Traded | Names of                                     | ciliary | to        |                                   | Attorney-in-Fact, | Provide |                       | Re-     |
| Group       |            | Company | ID           | Federal |            | (U.S. or           | Parent, Subsidiaries                         | Loca-   | Reporting | Directly Controlled by            | Influence,        | Percen- | Ultimate Controlling  | quired? |
| Code        | Group Name | Code    | Number       | RSSD    | CIK        | International)     | Or Affiliates                                | tion    | Entity    | (Name of Entity/Person)           | Other)            | tage    | Entity(ies)/Person(s) | (Y/N) * |
|             | m, Inc     |         | 27-2844265   |         | 0001156039 |                    | Pasteur Pharmacy II, LLC                     | FL      | NI A      | HealthSun Holdings, LLC           | Ownership         |         | Anthem, Inc           | N       |
|             | n, Inc     |         | . 45-4493353 |         | 0001156039 |                    | Pasteur Pharmacy IV, LLC                     | FL      | NI A      | HealthSun Holdings, LLC           | Ownership         |         | Anthem, Inc           | N       |
|             | m, Inc     |         | 56-2396739   |         | 0001156039 |                    | Resolution Health, Inc                       | DE      | NI A      | Anthem Southeast, Inc             | Ownership         |         | Anthem, Inc           | N       |
| 0671 Anther | m, Inc     |         | . 47-0851593 |         | 0001156039 |                    | RightCHOICE Managed Care, Inc                | DE      | NI A      | Anthem Holding Corp               | Ownership         |         | Anthem, Inc           | N       |
|             |            |         |              |         |            |                    | Rocky Mountain Hospital and Medical Service, |         |           |                                   |                   |         |                       |         |
|             | m, Inc     | 11011   | 84–0747736   |         | 0001156039 |                    | Inc  | CO      | IA        | ATH Holding Company, LLC          | Ownership         |         | Anthem, Inc           | N       |
|             | m, Inc     |         | 20-0473316   |         | 0001156039 |                    | SellCore, Inc                                | DE      | NIA       | Anthem, Inc                       | Ownership         |         | Anthem, Inc           | N       |
|             | m, Inc     | 13726   | 27-0945036   |         | 0001156039 |                    | Simply Healthcare Plans, Inc                 | FL      | IA        | AMERIGROUP Corporation            | . Ownership       |         | Anthem, Inc           | N       |
|             | m, Inc     |         | 55-0712302   |         | 0001156039 |                    | Southeast Services, Inc.                     | VA      | NI A      | Anthem Southeast, Inc             | Ownership         | 100.000 | Anthem, Inc           | N       |
|             | n, Inc     |         | . 45-4071004 |         | 0001156039 |                    | State Sponsored DM Services, Inc             | IN      | NI A      | UNICARE Specialty Services, Inc.  | Ownership         |         | Anthem, Inc           | N       |
|             | m, Inc     |         | 35-1835818   |         | 0001156039 |                    | The Anthem Companies, Inc.                   | IN      | NI A      | ATH Holding Company, LLC          | Ownership         | 100.000 | Anthem, Inc           | N       |
|             | n, Inc     |         | . 45-5443372 |         | 0001156039 |                    | The Anthem Companies of California, Inc      | CA      | NI A      | ATH Holding Company, LLC          | Ownership         |         | Anthem, Inc           | N       |
|             | m, Inc     |         |              |         | 0001156039 |                    | TPX LLC                                      | FL      | NI A      | HealthSun Holdings, LLC           | Ownership         |         | Anthem, Inc           | N       |
|             | n, Inc     |         | . 43-1967924 |         | 0001156039 |                    | TrustSolutions, LLC                          | WI      | NIA       | Federal Government Solutions, LLC | Ownership         |         | Anthem, Inc           | N       |
|             | n, Inc     | 11810   | 84-1620480   |         | 0001156039 |                    | UNICARE Health Plan of West Virginia, Inc    | WV      | IA        | UNICARE National Services, Inc.   | Ownership         |         | Anthem, Inc.          | N       |
|             | n, Inc     |         | . 36-3899137 |         | 0001156039 |                    | UNICARE IIIinois Services, Inc.              | IL      | NI A      | UNICARE National Services, Inc.   | Ownership         |         | Anthem, Inc.          | N       |
|             | n, Inc     | 80314   | 52-0913817   |         | 0001156039 |                    | UNICARE Life & Health Insurance Company      | IN      | IA        | UNICARE National Services, Inc.   | Ownership         |         | Anthem, Inc           | N       |
| 0671 Anther | m, Inc     |         | 95-4635507   |         | 0001156039 |                    | UNICARE National Services, Inc.              | DE      | NI A      | Anthem Holding Corp               | Ownership         |         | Anthem, Inc.          | N       |
| 0671 Anthe  | n, Inc     |         | . 82-3300542 |         | 0001156039 |                    | UNICARE Specialty Services, Inc.             | DE      | NI A      | Anthem Holding Corp               | Ownership         |         | Anthem, Inc.          | N       |
|             | n, Inc     |         | . 20-0660563 |         | 0001156039 |                    | Valus, Inc                                   | IN      | NI A      | IngenioRX, Inc.                   | Ownership         |         | Anthem, Inc.          | N       |
|             | n, Inc     |         | . 20-0660644 |         | 0001156039 |                    | WellMax Health Medical Centers, LLC          | FL      | NI A      | Delivery Network, LLC             | Ownership         |         | Anthem, Inc.          | N       |
| 0671 Anthe  | n, Inc     |         | 36-4014617   |         | 0001156039 |                    | WellMax Health Physicians Network, LLC       | FL      | NIA       | Delivery Network, LLC             | Ownership         |         | Anthem, Inc.          | N       |
| 0671 Anther | n, Inc     |         | . 20-4405193 |         | 0001156039 |                    | WellPoint Acquisition, LLC                   | IN      | NI A      | Anthem, Inc                       | Ownership         |         | Anthem, Inc           | N       |
|             | n, Inc     |         | 20-2156380   |         | 0001156039 |                    | WellPoint Behavioral Health, Inc.            | DE      | NIA       | UNICARE Specialty Services, Inc.  | Ownership         |         | Anthem, Inc.          | N       |
|             | n, Inc     |         | 95-4640531   |         | 0001156039 |                    | WellPoint California Services, Inc           | DE      | NI A      | Anthem Holding Corp               | Ownership         |         | Anthem, Inc           | N       |
|             | n, Inc     |         | 95-4657170   |         | 0001156039 |                    | WellPoint Dental Services, Inc.              | DE      | NIA       | UNICARE Specialty Services, Inc.  | Ownership         |         | Anthem, Inc.          | N       |
|             | n, Inc     |         | . 81-2874917 |         | 0001156039 |                    | WellPoint Health Solutions, Inc              | DE      | NI A      | Federal Government Solutions, LLC | Ownership         |         | Anthem, Inc           | N       |
| 0671 Anthe  | n, Inc     |         | 20-3620996   |         | 0001156039 |                    | WellPoint Holding Corp                       | DE      | NIA       | Anthem, Inc.                      | Ownership         |         | Anthem, Inc.          | N       |
|             |            |         |              | 1       |            |                    | WellPoint Information Technology Services,   |         |           |                                   |                   |         |                       |         |
|             | n, Inc     |         | 45-2736438   |         | 0001156039 |                    | Inc  | CA      | NIA       | Blue Cross of California          | Ownership         | 100.000 | Anthem, Inc.          | N       |
|             | n, Inc     |         | 47-2546820   |         | 0001156039 |                    | WellPoint Insurance Services, Inc            | HI      | NI A      | Anthem, Inc.                      | Ownership         |         | Anthem, Inc           | N       |
| 0671 Anther | n, Inc     |         | 47-2546820   |         | 0001156039 |                    | WellPoint Military Care Corporation          | IN      | NIA       | Federal Government Solutions, LLC | Ownership         | 100.000 | Anthem, Inc.          | N       |
| 0671 Anther | n, Inc     |         | 47-5569628   |         | 0001156039 |                    | Wisconsin Collaborative Insurance Company    | WI      | IA        | Crossroads Acquisition Corp       | Ownership         |         | Anthem, Inc.          | N       |
| 0671 Anther | n, Inc     |         | 98-0552141   |         | 0001156039 |                    | WPMI (Shanghai) Enterprise Service Co. Ltd   | CHN     | NIA       | WPMI, LLC                         | Ownership         | 100.000 | Anthem, Inc.          | N       |
| 0671 Anther | n, Inc     |         | 20-8672847   |         | 0001156039 |                    | WPMI, LLC                                    | DE      | NI A      | ATH Holding Company, LLC          | Ownership         |         | Anthem, Inc.          | N       |
|             |            |         |              |         |            |                    |  |         |           |                                   |                   |         |                       |         |
|             |            |         |              |         |            |                    |  |         |           |                                   |                   |         |                       |         |

| Asterisk | Explanation   |
|----------|---|
| 0100     | Insurer is deemed to be an insurance affiliate in column 10, but does not have an NAIC Company Code in column 3 because it is regulated by the New York State Department of Health.   |
|          | Insurer is deemed to be an insurance affiliate in column 10, but does not have an NAIC Company Code in column 3 because it is regulated by the California Department of Managed Health Care.  |
|          | Insurer is deemed to be an insurance affiliate in column 10, but does not have an NAIC Compnay Code in column 3 because it is regulated by the California Department of Managed Health Care.  |
|          | Insurer is deemed to be an insurance affiliate in column 10, but does not have an NAIC Company Code in column 3 because it is regulated by the California Department of Managed Health Care.  |
|          | Insurer is deemed to be an insurance affiliate in column 10, but does not have an NAIC Company Code in column 3 because it is regulated by the California Department of Managed Health Care.  |
| 1        | 50% owned by unaffiliated investors   |
|          | 30.09% owned by unaffiliated investors  |
|          | 50% owned by an unaffiliated investor   |
|          | Received exemption from domestic regulator  |
|          | 20% owned by an unaffiliated investor   |
| 0110     | Legato Health Technologies LLP is a Limited Liabilty Partnership formed under the laws of India, and is 99% owned by Legato Holdings I, Inc. an Indiana corporation, and 1% owned by Legato Holdings II, LLC, an Indiana Limited Liability company. |
|          |   |

## SUPPLEMENTAL EXHIBITS AND SCHEDULES INTERROGATORIES

The following supplemental reports are required to be filed as part of your statement filing. However, in the event that your company does not transact the type of business for which the special report must be filed, your response of NO to the specific interrogatory will be accepted in lieu of filing a "NONE" report and a bar code will be printed below. If the supplement is required of your company but is not being filed for whatever reason enter SEE EXPLANATION and provide an explanation following the interrogatory questions.

Response

1. Will the Medicare Part D Coverage Supplement be filed with the state of domicile and the NAIC with this statement? ...

NO

Explanation:

- 1.
- Bar Code:
- 1. Medicare Part D Coverage Supplement [Document Identifier 365]



### STATEMENT AS OF MARCH 31, 2018 OF THE Amerigroup Tennessee, Inc. OVERFLOW PAGE FOR WRITE-INS

Prior Year 4 Total

..13,439

13,439

#### SCHEDULE A - VERIFICATION Real Estate

|     |   | 1            | 2                |
|-----|---|--------------|------------------|
|     |   |              | Prior Year Ended |
|     |   | Year to Date | December 31      |
| 1.  | Book/adjusted carrying value, December 31 of prior year                           |              |                  |
| 2.  | Cost of acquired:   |              |                  |
|     | 2.1 Actual cost at time of acquisition  |              |                  |
|     | 2.2 Additional investment made after acquisition                                  |              |                  |
| 3.  | Current year change in encumbrances   |              |                  |
| 4.  | Total gain (loss) on disposals  |              |                  |
| 5.  | Deduct amounts received on disposals  |              |                  |
| 6.  | Total foreign exchange change in book/adjusted rying                              |              |                  |
| 7.  | Deduct current year's other than temporary impairment recognized                  |              |                  |
| 8.  | Deduct current year's depreciation  |              |                  |
| 9.  | Book/adjusted carrying value at the end of current period (Lines 1+2+3+4-5+6-7-8) |              |                  |
| 10. | Deduct total nonadmitted amounts  |              |                  |
| 11. | Statement value at end of current period (Line 9 minus Line 10)                   |              |                  |

# SCHEDULE B - VERIFICATION

|     | Mongage Loans   |              |                  |
|-----|---|--------------|------------------|
|     |   | 1            | 2                |
|     |   |              | Prior Year Ended |
|     |   | Year to Date | December 31      |
| 1.  | Book value/recorded investment excluding accrued interest, December 31 of prior year                            |              |                  |
| 2.  | Cost of acquired:   |              |                  |
|     | 2.1 Actual cost at time of acquisition  |              |                  |
|     | 2.2 Additional investment made after acquisition  |              |                  |
| 3.  | Capitalized deferred interest and other   |              |                  |
| 4.  | Accrual of discount   |              |                  |
| 5.  | Unrealized valuation increase (decrease)  |              |                  |
| 6.  | Total gain (loss) on disposals  |              |                  |
| 7.  | Deduct amounts received on disposals  |              |                  |
| 8.  | Deduct amortization of premium and mortgage in est part and comitme ess and a mitme ess                         |              |                  |
| 9.  | Total foreign exchange change in book value/receneed invoenent exchange accrued interest                        |              |                  |
| 10. | Deduct current year's other than temporary impairment recognized  |              |                  |
| 11. | Book value/recorded investment excluding accrued interest at end of current period (Lines 1+2+3+4+5+6-7-8+9-10) |              |                  |
| 12. | Total valuation allowance   |              |                  |
| 13. | Subtotal (Line 11 plus Line 12)   |              |                  |
| 14. | Deduct total nonadmitted amounts  |              |                  |
| 15. | Statement value at end of current period (Line 13 minus Line 14)  |              |                  |

# SCHEDULE BA - VERIFICATION

|     | Other Long-Term Invested Assets  |              | -                |
|-----|--|--------------|------------------|
|     |  | 1            | 2                |
|     |  |              | Prior Year Ended |
|     |  | Year to Date | December 31      |
| 1.  | Book/adjusted carrying value, December 31 of prior year                            |              |                  |
| 2.  | Cost of acquired:  |              |                  |
|     | 2.1 Actual cost at time of acquisition   |              |                  |
|     | 2.2 Additional investment made after acquisition                                   |              |                  |
| 3.  | Capitalized deferred interest and other  |              |                  |
| 4.  | Accrual of discount  |              |                  |
| 5.  | Unrealized valuation increase (decrease)   |              |                  |
| 6.  | Total gain (loss) on disposals   |              |                  |
| 7.  | Deduct amounts received on disposals   |              |                  |
| 8.  | Deduct amortization of premium and depreciation                                    |              |                  |
| 9.  | Total foreign exchange change in book/adjusted carrying value                      |              |                  |
| 10. | Deduct current year's other than temporary impairment recognized                   |              |                  |
| 11. | Book/adjusted carrying value at end of current period (Lines 1+2+3+4+5+6-7-8+9-10) |              |                  |
| 12. | Deduct total nonadmitted amounts   |              |                  |
| 13. | Statement value at end of current period (Line 11 minus Line 12)                   |              |                  |

# **SCHEDULE D - VERIFICATION**

Bonds and Stocks

|     |   | 1            | 2                |
|-----|---|--------------|------------------|
|     |   |              | Prior Year Ended |
|     |   | Year to Date | December 31      |
| 1.  | Book/adjusted carrying value of bonds and stocks, December 31 of prior year                     |              |                  |
| 2.  | Cost of bonds and stocks acquired   |              |                  |
| 3.  | Accrual of discount   |              |                  |
| 4.  | Unrealized valuation increase (decrease)  | (1,550,247)  |                  |
| 5.  | Total gain (loss) on disposals  |              |                  |
| 6.  | Deduct consideration for bonds and stocks disposed of   |              |                  |
| 7.  | Deduct amortization of premium  |              | 3,251,354        |
| 8.  | Total foreign exchange change in book/adjusted carrying value                                   |              | 0                |
| 9.  | Deduct current year's other than temporary impairment recognized                                |              | 0                |
| 10. | Total investment income recognized as a result of prepayment penalties and/or acceleration fees |              | 0                |
| 11. | Book/adjusted carrying value at end of current period (Lines 1+2+3+4+5-6-7+8-9+10)              |              |                  |
| 12. | Deduct total nonadmitted amounts  |              | 0                |
| 13. | Statement value at end of current period (Line 11 minus Line 12)                                | 458,300,523  | 459,038,226      |

### **SCHEDULE D - PART 1B**


Showing the Acquisitions, Dispositions and Non-Trading Activity During the Current Quarter for all Bonds and Preferred Stock by NAIC Designation

|                                     | During the Current Quarter to                | 2                      | 3                      | 4                              | 5   | 6   | 7   | 8  |
|-------------------------------------|--|------------------------|------------------------|--------------------------------|---|---|---|--|
|                                     | Book/Adjusted<br>Carrying Value<br>Beginning | Acquisitions<br>During | Dispositions<br>During | Non-Trading Activity<br>During | Book/Adjusted<br>Carrying Value<br>End of | Book/Adjusted<br>Carrying Value<br>End of | Book/Adjusted<br>Carrying Value<br>End of | Book/Adjusted<br>Carrying Value<br>December 31 |
| NAIC Designation                    | of Current Quarter                           | Current Quarter        | Current Quarter        | Current Quarter                | First Quarter                             | Second Quarter                            | Third Quarter                             | Prior Year                                     |
| BONDS                               |  |                        |                        |                                |   |   |   |  |
| 1. NAIC 1 (a)                       |  |                        |                        | (864,219)                      |   | 0   | 0   |  |
| 2. NAIC 2 (a)                       |  |                        | 4,669,615              | (2,144,670)                    |   | 0   | 0   |  |
| 3. NAIC 3 (a)                       |  | 5, 161, 425            | 7,078,131              | 1,074,905                      |   | 0   | 0   |  |
| 4. NAIC 4 (a)                       |  | 0                      |                        | (350,733)                      | 14,232,185                                | 0   | 0   |  |
| 5. NAIC 5 (a)                       |  |                        |                        |                                |   |   |   |  |
| 6. NAIC 6 (a)                       | 0  |                        |                        |                                | 0   |   |   | 0  |
| 7. Total Bonds                      | 459,038,226                                  | 43,543,228             | 41,996,214             | (2,284,717)                    | 458,300,523                               | 0   | 0   | 459,038,226                                    |
| PREFERRED STOCK                     |  |                        |                        |                                |   |   |   |  |
| 8. NAIC 1                           | 0  |                        |                        |                                | 0   |   |   |  |
| 9. NAIC 2                           | 0  |                        |                        |                                | 0   |   |   |  |
| 10. NAIC 3                          | 0  |                        |                        |                                | 0   |   |   |  |
| 11. NAIC 4                          | 0  |                        |                        |                                | 0   |   |   |  |
| 12. NAIC 5                          | 0  |                        |                        |                                | 0   |   |   |  |
| 13. NAIC 6                          | 0  |                        |                        |                                | 0   |   |   |  |
| 14. Total Preferred Stock           | 0  | 0                      | 0                      | 0                              | 0   | 0   | 0   | 0  |
| 15. Total Bonds and Preferred Stock | 459,038,226                                  | 43,543,228             | 41,996,214             | (2,284,717)                    | 458,300,523                               | 0   | 0   | 459,038,226                                    |

(a) Book/Adjusted Carrying Value column for the end of the current reporting period includes the following amount of short-term and cash equivalent bonds by NAIC designation:

## **SCHEDULE DA - PART 1**





4 5 Paid for Accrued Interest Year-to-Date Interest Collected Year-to-Date

### **SCHEDULE DA - VERIFICATION** S

|--|

|     |   | 1            | 2                               |
|-----|---|--------------|---------------------------------|
|     |   | Year To Date | Prior Year Ended<br>December 31 |
| 1.  | Book/adjusted carrying value, December 31 of prior year                         | 0            |                                 |
| 2.  | Cost of short-term investments acquired   |              | 1,144,929,933                   |
| 3.  | Accrual of discount   |              | 0                               |
| 4.  | Unrealized valuation increase (decrease)  |              | 0                               |
| 5.  | Total gain (loss) on disposals  |              | 0                               |
| 6.  | Deduct consideration received on disposals                                      |              | 1, 194, 840, 849                |
| 7.  | Deduct amortization of premium  |              | 0                               |
| 8.  | Total foreign exchange change in book/adjusted carrying value                   |              | 0                               |
| 9.  | Deduct current year's other than temporary impairment recognized                |              | 0                               |
| 10. | Book/adjusted carrying value at end of current period (Lines 1+2+3+4+5-6-7+8-9) | 0            | 0                               |
| 11. | Deduct total nonadmitted amounts  |              | 0                               |
| 12. | Statement value at end of current period (Line 10 minus Line 11)                | 0            | 0                               |

Schedule DB - Part A - Verification - Options, Caps, Floors, Collars, Swaps and Forwards **NONE** 

Schedule DB - Part B - Verification - Futures Contracts **NONE** 

Schedule DB - Part C - Section 1 - Replication (Synthetic Asset) Transactions (RSATs) Open **NONE** 

Schedule DB-Part C-Section 2-Reconciliation of Replication (Synthetic Asset) Transactions Open **NONE** 

Schedule DB - Verification - Book/Adjusted Carrying Value, Fair Value and Potential Exposure of Derivatives

# ΝΟΝΕ

#### SCHEDULE E - PART 2 - VERIFICATION (Cash Equivalents)

|     | (Cash Equivalents)  | 1            | 2                               |
|-----|---|--------------|---------------------------------|
|     |   | Year To Date | Prior Year Ended<br>December 31 |
| 1.  | Book/adjusted carrying value, December 31 of prior year                         | 5,205,666    | 0                               |
| 2.  | Cost of cash equivalents acquired   |              |                                 |
| 3.  | Accrual of discount   |              | 0                               |
| 4.  | Unrealized valuation increase (decrease)  |              | 0                               |
| 5.  | Total gain (loss) on disposals  |              | 0                               |
| 6.  | Deduct consideration received on disposals                                      |              |                                 |
| 7.  | Deduct amortization of premium  |              | 0                               |
| 8.  | Total foreign exchange change in book/adjusted carrying value                   |              | 0                               |
| 9.  | Deduct current year's other than temporary impairment recognized                |              | 0                               |
| 10. | Book/adjusted carrying value at end of current period (Lines 1+2+3+4+5-6-7+8-9) | 1,040,725    | 5,205,666                       |
| 11. | Deduct total nonadmitted amounts  |              | 0                               |
| 12. | Statement value at end of current period (Line 10 minus Line 11)                | 1,040,725    | 5,205,666                       |

Schedule A - Part 2 - Real Estate Acquired and Additions Made

# ΝΟΝΕ

Schedule A - Part 3 - Real Estate Disposed **NONE** 

Schedule B - Part 2 - Mortgage Loans Acquired and Additions Made **NONE** 

Schedule B - Part 3 - Mortgage Loans Disposed, Transferred or Repaid **NONE** 

Schedule BA - Part 2 - Other Long-Term Invested Assets Acquired and Additions Made **NONE** 

Schedule BA - Part 3 - Other Long-Term Invested Assets Disposed, Transferred or Repaid

## NONE

## **SCHEDULE D - PART 3**

Show All Long-Term Bonds and Stock Acquired During the Current Quarter

| 4                               | 2  | 3       |                          |  | 6             | 7                      | 8                 | 9                   | 10               |
|---------------------------------|--|---------|--------------------------|--|---------------|------------------------|-------------------|---------------------|------------------|
| I                               | 2  | 3       | 4                        | Э  | 0             | 1                      | 0                 | 9                   | 10<br>NAIC Desig |
|                                 |  |         |                          |  |               |                        |                   |                     | 0                |
|                                 |  |         |                          |  | Niver barrief |                        |                   | Detal fear Assessed | nation or        |
|                                 |  |         |                          |  | Number of     |                        |                   | Paid for Accrued    | Market           |
| CUSIP                           |  |         | Date                     |  | Shares of     |                        |                   | Interest and        | Indicator        |
| Identification                  | Description  | Foreign | Acquired                 | Name of Vendor   | Stock         | Actual Cost            | Par Value         | Dividends           | (a)              |
|                                 | US TREASURY N/B 3.625% 02/15/20  |         |                          | Amherst Sec. Group   |               | 5,536,622              |                   |                     |                  |
|                                 | total - Bonds - U.S. Governments   |         |                          |  |               | 5,536,622              | 5,366,000         | 82,987              | XXX              |
| 04184R-BM-1                     | ARLINGTON TX SPL TAX REVENUE SERIES A 5.000% 02/15/35  |         | 03/08/2018               | Citigroup Global Markets                                   |               | 1, 143, 490            |                   | 0                   | 1FE              |
| 13032U-RH-3                     | CALIFORNIA ST HLTH FACS FING A SERIES A 5.000% 11/15/34  |         | 03/28/2018               | Morgan Stanley   |               |                        |                   | 0                   | 1FE              |
| 13032U-RJ-9                     | CALIFORNIA ST HLTH FACS FING A SERIES A 5.000% 11/15/35  |         | 03/28/2018               | Morgan Stanley   |               |                        |                   | 0                   | 1FE              |
| 41423P-AQ-0<br>438701-P3-2      | HARRIS CNTY TX TOLL ROAD REVEN SERIES A 5.000% 08/15/33  |         |                          | Goldman Sachs & Co   |               | 1, 175, 850            |                   | 0                   | 1FE              |
| 438701-P3-2                     | HONOLULU HAWAII CITY & COUNTY SERIES A 5.000% 07/01/35<br>HOUSTON TX APPT SYS REVENUE SERIES A 5.000% 07/01/35 |         | 01/25/2018<br>03/02/2018 | Merrill Lynch Pierce Fenner<br>Merrill Lynch Pierce Fenner |               | 2,506,279<br>1,578,640 |                   | U                   | 1FE<br>1FE       |
| 442349-AS-5<br>560551-PV-9      |  |         | 03/02/2018               | Merrill Lynch Pierce Fenner                                |               |                        | 1,400,000         |                     | IFE              |
| 560551-PY-3                     | MAINE ST TURNPIKE AUTH 5.000% 07/01/32   |         | 01/25/2018               | Merrill Lynch Pierce Fenner                                |               |                        |                   |                     | 1FE              |
| 574296-BN-8                     | MARYLAND ST STADIUM AUTH REVEN SERIES A 5.000% 05/01/32  |         |                          | Merrill Lynch Pierce Fenner                                |               | 2.983.875              | 2.500.000         | 0                   | 1FF              |
|                                 | total - Bonds - U.S. Special Revenues  |         |                          |  |               | 12,894,911             | 10,965,000        | 0                   |                  |
| 00912X-AZ-7                     | AIR LEASE CORP 2.500% 03/01/21   | 1       |                          | JP Morgan  |               | 437.276                | 440.000           | •                   | 2FE              |
| 05723K-AD-2                     | BAKER HUGHES LLC CO OBL SERIES WI 2.773% 12/15/22  |         |                          | Tax Free Exchange  |               | 400,000                | 440,000           | 1.541               |                  |
| 060505-FL-3                     | BANK OF AMERICA CORP SERIES FF 5.875% Perpet.  |         | 03/08/2018               | Bank of America  |               |                        | 220,000           | ۱,341<br>۵          | 3FE              |
| 06051G-GY-9                     | BANK OF AMERICA CORP 2.738% 01/23/22   |         |                          | Bank of America  |               |                        | 500,000           | 0                   | 1FE              |
| 115637-AS-9                     | BROWN FORMAN CORP 3.500% 04/15/25  |         |                          | Banc of America Securities                                 |               | 1,221,515              | 1,227,000         |                     | 1FE              |
| 125581-GW-2                     | CIT GROUP INC 5.250% 03/07/25  |         | 03/06/2018               | Bank of America  |               |                        |                   | 0                   | 3FE              |
| 125581-GX-0                     | . CIT GROUP INC 6.125% 03/09/28  |         | 03/06/2018               | Bank of America  |               |                        |                   | 0                   | 3FE              |
| 126650-CV-0                     | . CVS HEALTH CORP 3.700% 03/09/23  |         |                          | . Goldman Sachs & Co                                       |               | 1, 190, 239            | 1,201,000         |                     | 2FE              |
| 23371D-AB-0                     | DAE FUNDING LLC SERIES 144A 5.000% 08/01/24  |         | 02/12/2018               | Various  |               |                        |                   | 2,311               |                  |
| 29379V-BP-7                     | ENTERPRISE PRODUCTS OPER 2.800% 02/15/21   |         |                          | JP Morgan  |               | 2,948,407              | 2,950,000         | 0                   | 2FE              |
| 38141G-WT-7                     | GOLDMAN SACHS GROUP INC 3.200% 02/23/23  |         | 01/18/2018               | Goldman Sachs & Co   |               | 1,374,326              | 1,375,000         | 0                   | 1FE              |
| 43283Q-AB-6                     | . HILTON GRAND VACA LLC IN SERIES WI 6.125% 12/01/24   |         | 01/12/2018               | Tax Free Exchange<br>Goldman Sachs & Co                    |               |                        |                   |                     |                  |
| 436440-AK-7<br>436440-AM-3      | HOLOGIC INC SERIES 144A 4.375% 10/15/25<br>HOLOGIC INC SERIES 144A 4.625% 02/01/28                             |         | 01/16/2018<br>01/16/2018 | Goldman Sachs & Co<br>Goldman Sachs & Co                   |               |                        |                   |                     |                  |
| 436440-AM-3<br>45687A-AM-4      | INGERSOLL RAND GL HLD CO 2.900% 02/21/21   |         | 02/13/2018               | Banc of America Securities                                 |               | 2,036,695              | 2.040.000         |                     | 3FE<br>2FE       |
| 526057-CS-1                     | LENNAR CORP SERIES 144A 5.250% 06/01/26  |         |                          | Tax Free Exchange  |               |                        |                   |                     |                  |
| 52736R-BG-6                     | LEVI STRAUSS & CO SERIES WI 5.000% 05/01/25  |         |                          | Morgan Stanley   |               |                        |                   |                     |                  |
| 534187-BD-0                     | LINCOLN NATIONAL CORP 4.000% 09/01/23  |         | 02/07/2018               | Goldman Sachs & Co   |               | 465.440                | 450,000           | 8,050               |                  |
| 58013M-FE-9                     | MCDONALD S CORP SERIES MTN 3.350% 04/01/23   |         | 03/14/2018               | Wachovia Securities  |               | 1, 135, 568            | 1,136,000         |                     | 2FE              |
| 61744Y-AN-8                     | MORGAN STANLEY SERIES GMTN 3.125% 01/23/23   |         |                          | Morgan Stanley   |               |                        |                   |                     | 1FE              |
| 680665-AK-2                     | . OLIN CORP 5.000% 02/01/30  |         | 01/16/2018               | Citigroup Global Markets                                   |               |                        |                   | 0                   | 3FE              |
| 759187-CB-1                     | REGIONS BANK 2.750% 04/01/21   |         | 01/23/2018               | . Bony/Barclays Capital Inc                                |               | 1,449,855              | 1,450,000         |                     | 2FE              |
| 80282K-AP-1                     | SANTANDER HOLDINGS USA SERIES WI 4.400% 07/13/27   |         | 03/01/2018               | Tax Free Exchange  |               |                        |                   |                     |                  |
| 80282K-AS-5                     | SANTANDER HOLDINGS USA SERIES WI 3.400% 01/18/23   |         | 03/01/2018               | Tax Free Exchange  |               |                        |                   |                     |                  |
| 816851-BE-8                     | _ SEMPRA ENERGY 2.400% 02/01/20  |         | 01/09/2018               | RBC DOMINION SECURITIES                                    |               |                        |                   | 0                   |                  |
| 817565-CB-8<br>853496-AD-9      | SERVICE CORP INTERNATIONAL 5.375% 05/15/24<br>STANDARD INDUSTRIES INC SERIES 144A 4.750% 01/15/28              |         | 02/07/2018<br>01/12/2018 | .Stifel Nicolaus & Co<br>Bank of America                   |               |                        |                   |                     | 3FE              |
| 853496-AD-9<br>85571B-AJ-4      |  |         | 01/12/2018               | Bank of America  |               |                        |                   |                     |                  |
| 87264A-AV-7                     | T-MOBILE USA INC 4.750% 02/01/28   |         | 01/25/2018               | Deutsche Bank  |               |                        |                   | /20, <i>1</i>       | 3FE              |
| 056162-AN-0                     | BABSON CLO LTD SERIES 2015-1A CLASS AR 144A 2.735% 01/20/31  | D       | 01/22/2018               | J P Morgan   |               | 2.300,000              | 2,300,000         | V                   | 1FE              |
|                                 | total - Bonds - Industrial and Miscellaneous (Unaffiliated)  |         |                          |  |               | 25, 111, 695           | 25, 109, 000      | 50.989              | XXX              |
|                                 | al - Bonds - Part 3  |         |                          |  |               | 43.543.228             | 41,440,000        | 133.976             | XXX              |
|                                 | al - Bonds - Part 5  |         |                          |  |               | 43, 543, 228<br>XXX    | 41,440,000<br>XXX | XXX                 | XXX              |
|                                 |  |         |                          |  |               |                        |                   |                     |                  |
| 8399999. Tota                   |  |         |                          |  |               | 43,543,228             | 41,440,000        | 133,976             | XXX              |
|                                 | al - Preferred Stocks - Part 3   |         |                          |  |               | 0                      | XXX               | 0                   | XXX              |
|                                 | al - Preferred Stocks - Part 5   |         |                          |  |               | XXX                    | XXX               | XXX                 | XXX              |
|                                 | al - Preferred Stocks  |         |                          |  |               | 0                      | XXX               | 0                   | XXX              |
|                                 | al - Common Stocks - Part 3  |         |                          |  |               | 0                      | XXX               | 0                   | XXX              |
|                                 | al - Common Stocks - Part 5  |         |                          |  |               | XXX                    | XXX<br>XXX        | XXX                 | XXX              |
|                                 | al - Common Stocks   |         |                          |  |               | 0                      |                   | 0                   | XXX              |
| 9899999. Tota<br>9999999 - Tota | al - Preferred and Common Stocks   |         |                          |  |               | 0                      | XXX<br>XXX        | 0                   | XXX<br>XXX       |
|                                 | als<br>mon stock bearing the NAIC market indicator "I I" provide: the number of su                             |         |                          |  |               | 43,543,228             | ~~~               | 133,976             | ~~~              |

(a) For all common stock bearing the NAIC market indicator "U" provide: the number of such issues

## SCHEDULE D - PART 4

Show All Long-Term Bonds and Stock Sold, Redeemed or Otherwise Disposed of During the Current Quarter

| CUSIP         For-         Disposal         Name         Number of         Consid-eration         Par Value         Actual         Current         Unrealized         Current         Other Than         Adjusted         Carrying         Book/           Iffication         Description         eign         Date         of Purchaser         Stock         Par Value         Cost         Value         Value         Value         Disposal         Value         Disposal         Stock         Paydom         Stock         Stock </th <th>17 18<br/>reign<br/>hange<br/>Realized<br/>Gain<br/>ss) on (Loss) on<br/>posal Disposal</th> <th>19<br/>Total Gain<br/>(Loss) on<br/>Disposal</th> <th>20<br/>Bond<br/>Interest/<br/>Stock<br/>Dividends<br/>Received</th> <th>21<br/>Stated<br/>Con-<br/>tractual</th> <th>22<br/>NAIC<br/>Desig-<br/>nation<br/>or<br/>Market</th>   | 17 18<br>reign<br>hange<br>Realized<br>Gain<br>ss) on (Loss) on<br>posal Disposal | 19<br>Total Gain<br>(Loss) on<br>Disposal | 20<br>Bond<br>Interest/<br>Stock<br>Dividends<br>Received | 21<br>Stated<br>Con-<br>tractual | 22<br>NAIC<br>Desig-<br>nation<br>or<br>Market |
|--|---|---|---|----------------------------------|--|
| CUSIP         For-         Disposal         Name         Number of<br>Shares of<br>ification         Consid-<br>eration         Par Value         Actual         Current<br>Valuation         Current<br>Valuation         Total<br>Foreign<br>Book/         Foreign<br>Foreign<br>Book         Book         Adjusted<br>Carrying         Current<br>Value  | hange Realized<br>iain Gain<br>ss) on (Loss) on                                   | (Loss) on                                 | Interest/<br>Stock<br>Dividends                           | Con-<br>tractual                 | Desig-<br>nation<br>or                         |
| CUSIP<br>Ident-<br>ification         For-<br>eign         Disposal<br>eign         Name         Name         Consid-<br>Shares of<br>Shares of<br>Shares         Prior Year<br>(Consid-<br>eration         Actual         Actual         Current<br>Book/<br>Valuation         Current<br>Year's<br>(Amor-<br>tization)/         Current<br>Majusted         Change in<br>Book/<br>Value         Foreign<br>Book/<br>Adjusted         Book/<br>Adjusted         Andpuster           0101         Description         For-<br>eign         03/01/2018         Name         Stares of<br>Shares of<br>Stares         Consid-<br>eration         Par Value         Acctual         Carrying<br>Value         Increase/<br>(Decrease)         Corretion         nized         13)         Value         Date         Date         Date         Date         Date         Disposal         03/01/2018         Paydown         134,240         134,240         139,525         139,388         0         .(1,051)         0        0   | hange Realized<br>iain Gain<br>ss) on (Loss) on                                   | (Loss) on                                 | Interest/<br>Stock<br>Dividends                           | Con-<br>tractual                 | Desig-<br>nation<br>or                         |
| CUSIP         For-         Disposal         Name         Shares of         Consid-<br>eration         Actual         Prior Year         Valuation         Book/<br>Valuation         Value         Adjusted         For-<br>Carrying         Book/<br>Value         Value         Adjusted         For-<br>Carrying         Disposal         Name         Shares of         Consid-<br>eration         Par Value         Cost         Value         Disposal         Unspected         Value         Va  | hange Realized<br>iain Gain<br>ss) on (Loss) on                                   | (Loss) on                                 | Interest/<br>Stock<br>Dividends                           | Con-<br>tractual                 | nation<br>or                                   |
| CUSIP         For-         Disposal         Name         Shares of         Consid-<br>eration         Actual         Prior Year         Given Transment         Value         Adjusted         Book/         Adjusted         Carrying         Book/         Value         Adjusted         For-         Disposal         Name         Shares of         Consid-<br>eration         Par Value         Actual         Carrying         Unrealized         Value         Adjusted         Carrying         Disposal         Value         Adjusted         Carrying         Disposal         Value         Adjusted         For-         Disposal         Name         Stock         eration         Par Value         Cost         Value         Value         Value         Value         Value         Value         Disposal         Use of Carrying         Disposal         Value         Disposal         Disposal         Cost         Value         Cost         Value         Disposal         Di  | hange Realized<br>iain Gain<br>ss) on (Loss) on                                   | (Loss) on                                 | Interest/<br>Stock<br>Dividends                           | Con-<br>tractual                 | nation<br>or                                   |
| CUSIP         Ident-<br>ification         For-<br>eign         Disposal<br>Date         Name<br>of Purchaser         Name<br>Stares of<br>Stares of<br>Stares         Consid-<br>eration         Prior Year<br>Book/<br>Adjusted         Current<br>Number of<br>Adjusted         Change in<br>Book/<br>Adjusted         Adjusted<br>Carrying         Change in<br>Book         Adjusted<br>Carrying         Change in<br>Book         Adjusted<br>Carrying         For-<br>Prior Year's<br>(Amor-<br>tization)/         Change in<br>Prior Year's<br>(Amor-<br>tization)/         Adjusted<br>Carrying         For-<br>Carrying         Change in<br>Book         Adjusted<br>Carrying         For-<br>Prior Year's<br>(Amor-<br>tization)/         Current<br>(Amor-<br>tization)/         Other Than<br>Recog-<br>(11 + 12 -         Adjusted<br>Carrying         For-<br>Prior Year's<br>(Amor-<br>tization)/         Current<br>Recog-<br>(11 + 12 -         Other Than<br>Carrying         Adjusted<br>Carrying         For-<br>Prior Year's<br>(Amor-<br>tization)/         Current<br>Recog-<br>(11, 051)         Other Than<br>Carrying         Adjusted<br>Carrying         For-<br>Prior Year's<br>(Amor-<br>tization)/         Current<br>Recog-<br>(11, 051)         Other Than<br>Carrying         Adjusted<br>Carrying         For-<br>Prior Year's<br>(Amor-<br>tization)/         Current<br>Recog-<br>(11, 051)         Other Than<br>Carrying         Adjusted<br>Carrying         Current<br>Carrying         Current<br>Carrying         Other Than<br>Carrying         Adjusted<br>Carrying         Current<br>Carrying         Current<br>Carrying         Current<br>Carrying         Current<br>Carrying         Current<br>Carrying         Current<br>Carrying         Curerese/<br>Carrying         Current<br>Carrying  | hange Realized<br>iain Gain<br>ss) on (Loss) on                                   | (Loss) on                                 | Interest/<br>Stock<br>Dividends                           | Con-<br>tractual                 | or   |
| CUSIP<br>Ident-<br>ification         Mumber of<br>bigon         Number of<br>bigon         Number of<br>Shares of<br>bigon         Consid-<br>eration         Book/<br>Adjusted         Unrealized<br>Valuation         Year's<br>(Amor-<br>Value         Temporary<br>(Amor-<br>Value         Carrying<br>Value         Book<br>/Adjusted         Value         Book<br>/Adjusted         Carrying<br>Value         Carryin   | hange Realized<br>iain Gain<br>ss) on (Loss) on                                   | (Loss) on                                 | Stock<br>Dividends  | Con-<br>tractual                 |  |
| CUSIP<br>Ident-<br>ification         Description         For-<br>eign         Disposal<br>Date         Number of<br>Shares of<br>Of Purchaser         Number of<br>Shares of<br>Stock         Actual<br>Par Value         Adjusted<br>Carrying         Value<br>Value         Impairment<br>(Amor-<br>tization)/         Value         // Adjusted         Value         // Date         Date         Date         Date         Date         Accretion         Impairment         Value         // Adjusted         Date         Date <thd< td=""><td>ain Gain<br/>ss) on (Loss) on</td><td>(Loss) on</td><td>Dividends</td><td>tractual</td><td>Market</td></thd<>  | ain Gain<br>ss) on (Loss) on  | (Loss) on                                 | Dividends   | tractual                         | Market   |
| Ident-<br>ification         For-<br>pescription         For-<br>eign         Disposal<br>Date         Name<br>of Purchaser         Shares of<br>Stock         Consid-<br>eration         Actual<br>Par Value         Carrying<br>Value         Increase/<br>(Decrease)         tization)/<br>Accretion         Recog-<br>nized         (11 + 12 -<br>13)         Carrying<br>Value         Disposal<br>Date         Disposal<br>Date         Disposal<br>Date         Disposal<br>Date         Consid-<br>eration         Par Value         Carrying<br>Value         Increase/<br>Value         tization)/         Recog-<br>nized         (11 + 12 -<br>13)         Carrying<br>Value         Disposal<br>Date         Disposal<br>Da   | ss) on (Loss) on  | (Loss) on                                 |   |                                  | warket   |
| Ident-<br>ification         For-<br>pescription         For-<br>eign         Disposal<br>Date         Name<br>of Purchaser         Shares of<br>Stock         Consid-<br>eration         Actual<br>Par Value         Carrying<br>Value         Increase/<br>(Decrease)         tization)/<br>Accretion         Recog-<br>nized         (11 + 12 -<br>13)         Carrying<br>Value         Disposal<br>Date         Disposal<br>Date         Disposal<br>Date         Disposal<br>Date         Consid-<br>eration         Par Value         Carrying<br>Value         Increase/<br>Value         tization)/         Recog-<br>nized         (11 + 12 -<br>13)         Carrying<br>Value         Disposal<br>Date         Disposal<br>Da   | ss) on (Loss) on  |   | Received  |                                  | In-  |
| ification         Description         eign         Date         of Purchaser         Stock         eration         Par Value         Cost         Value         Date   |   |   |   | Maturity                         | dicator  |
| GNMA         II         POOL         MA2753         3.00%         04/20/45         0.3/01/2018         Paydown         54,034         55,114         55,084         0         (1,051)         0         54,034         54,034  | 00  |   | DuringYear  | Date                             | (a)  |
| 36179R-D7-1         GNMA II POOL MA2826         3.500% 05/20/45  | 0   | Disposal                                  |   |                                  | (a)  |
|  |   | 0   |   |                                  | 1  |
| 36179S-GK-7 GNMA II POOL MA3802 3.000% 07/20/46 03/01/2018 Paydown 59,116 59,116 60,289 60,270 0 (1,154) 0 (1,154) 0 59,11636180J-V6-8 GNMA POOL AD6937 3.50% 03/20/43 02 (2,554) 0        |   | 0   |   | 05/20/2045<br>09/20/2045         | 1  |
|  | 0   | 0   |   |                                  | 1  |
|  |   | 0   |   | 07/20/2046<br>03/20/2043         | 1  |
|  |   | 0   |   | 03/20/2043                       | 1  |
|  | 0   | 0   |   | 09/15/2043                       | 1  |
|  | 0   | 0   |   | 09/15/2039                       | 1  |
|  |   |   |   |                                  | ·  |
| 0599999. Subtotal - Bonds - U.S. Governments 357,516 357,516 373,182 372,692 0 (15,178) 0 (15,178) 0 357,516   | 0 0   | 0   | 1,982   | XXX                              | XXX  |
| Bony/Barclays Capital  |   |   |   |                                  | 155  |
|  |   |   |   | 03/15/2020                       | 1FE  |
|  |   |   | 5,500   |                                  | . 1FE  |
| 97705L-FL-3 WISCONSIN ST 5.000% 05/01/21   | 0   |   | ,   | 05/01/2021                       |  |
| 1799999. Subtotal - Bonds - U.S. States, Territories and Possessions 5,031,732 4,950,000 5,672,190 5,014,875 0 (10,792) 0 5,004,082  | 0 27,649  | 27,649                                    | 71,402  | XXX                              | XXX  |
|  |   |   |   | 07/01/2019                       | 1FE  |
| WASHINGTON SUBN SAN DIST MD 5.000% 06/01/19  |   |   |   |                                  |  |
| 940157-TH-3  |   | )(5,650)                                  | ,   | 06/01/2019                       | 1FE  |
| 2499999. Subtotal - Bonds - U.S. Political Subdivisions of States, Territories and Possessions 3,742,252 3,575,000 4,445,296 3,750,053 0 (11,602) 0 (11,602) 0 3,739,451   | 0 3.801   | 3.801                                     | 50,226  | XXX                              | XXX  |
| 3128//7-116-9 FHL/00 POLL 005769 5.000% 12/10/39 0.00%12/10/139 0.00%12/12/18 0.23,518 22,428 0.0 (2,148) 0.0 (2,148) 0.0 (2,148)  | 0 0,001   | 0,001                                     |   |                                  | 1  |
| 312W/9-K2-7 FHLMC 60LD PO0L 607213 3.500% 11/01/42 00/01/2018 Paydown 45.315 45.315 45.315 0.0 (2,637) | 0 0   | 0   |   |                                  | 1  |
| 312001-12-1 (1.938) 0 (1.938) 0 (3.005 (1.938) 0 (1.938) 0 (3.05 (1.938) 0 (1.938) 0 (3.05 (1. | 0 0   | 0   |   |                                  | 1  |
| 312943-74-2 FGLMC POOL A85259 4.000% 12/01/40 0.00% | 0 0   | 0   | 109   |                                  | 1  |
|  | 0 0   | 0   |   |                                  | 1  |
|  | 0 0   | 0   |   |                                  | 1  |
|  | 0 0   | 0   |   | 08/01/2046                       | 1  |
|  | 0 0   | 0   |   | 06/01/2042                       | 1  |
| 31354-1K-6 FHLmc GOL POL 660714 4.000% 01/01/4E 03/01/2018 Paydown 73.201 77.338 0 (4.133) 0 (4.133) 0 (7.131)   | 0 0   | 0   | 489   | 01/01/2046                       | 1  |
| 31368H-II4-2 FNM POOL 190379 5.50% 05/01/37 03/01/2018 Paydown 104,244 116,427 116,142 0 (11,898) 0 (11,898) 0 (11,898) 0 (11,898)   | 0 0   | 0   |   | 05/01/2037                       | 1  |
| Final Series 2013-45 CLASS OB 4 000%   |   |   |   |                                  | ·  |
|  | 0 0   | 0   |   |                                  | 1  |
| 3136G1-AZ-2 FNMA 1.000% 01/30/18 01/30/18 01/30/2018 Maturity 5,366,000 5,366,000 5,365,463 5,365,991 0 9 0 5,366,000  | 0 0   | 0   |   | 01/30/2018                       | 1  |
| FHLING MULTIFAMILY STRUCTURED SERIES 4182  |   |   |   |                                  |  |
|  | 0 0   | 0   |   |                                  | 1  |
| 3138AX-VV-8 FINIA POL A 6091 4.000% 12/01/41 03/01/2018 Paydown 27.901 27.901 29.864 29.774 0 (1.874) 0 (1.874) 0 27.901   | 0 0   | 0   |   |                                  | 1  |
| - 3138E-HX-8 FNMA POL AJ8345 4 000% 12/01/41 03/01/2016 Paydown 16,820 16,820 17,932 17,924 0 (10/7) 0 (10/7) 0 (10/7) 0 16,820  | 0 0   | 0   |   | 12/01/2041                       | 1  |
| 3138EH-HII-8 FINIA POL AK654 .00% 04/01/27 03/01/2016 Paydown 29,559 29,59 11,402 .00% 66 0 (1,407) 0 2,959  | 0 0   | 0   | 140   | 04/01/2027                       | 1  |
| 3138E-HT-4 FINIA POL AL0241 4.000% 04/01/41 03/01/2018 Paydown 20.544 22.069 21.960 0.0 (1,415) 0.0 (1,415) 0.20.544   | 0 0   | 0   |   | 04/01/2041                       | 1  |
| 3138EX-M-7 FINIA POL A13093 3.500% 02/01/43 03/01/2018 Paydown 51.567 51.567 54.629 54.392 0.0 (2.825) 0.0 (2.825) 0.0 (2.825)   | 0 0   | 0   |   | 02/01/2043                       | 1  |
| 3138EX-RG-2 FINIA POL A13186 5.500% 03/01/39 03/01/39 03/01/39 04/04/00 4.480 4.490 4.480 4.970 4.953 0.0 (474) 0.0 4.480  | 0 0   | 0   |   | 03/01/2039                       | 1  |
| 3138EX-U9-4 FNMA POOL AL3307 4.000% 11/01/42 0/01/01/2118 Paydown 37,549 37,549 39,057 38,988 0 (1,439) 0 (1,439) 0 37,549   | 0 0   | 0   | 236   |                                  | 1  |
| 3138EX-WE-1 FNMA POOL AL3344 4.500% 10/01/42 0.00% 01/01/20 0.00% 01/01/01/20 0.00% 01/01/01/01/01/01/01/01/01/01/01/01/01/0                                 | 0 0   | 0   | 166   | 10/01/2042                       | 1  |
|  | 0 0   | n   |   | 12/01/2042                       | 1  |
| 3138E-DB-7 FINIA POL AL6397 3.500% 01/01/30 0/01/2018 Pavdown 58,116 58,116 61,340 61.005 0 (2,888) 0 (2,888) 0 58,116   | 0 0   | 0   | 339   | 01/01/2030                       | 1  |
| 3138EP-2X-7 FNMA POOL AL9789 3.000% 12/01/31 0.00% 01/01/2018 Paydown 134,890 134,890 134,67 0 (3,576) 0 (3,576) 0 (3,576) 0 134,690   | 0 0   | 0   | 695   | 12/01/2031                       | 1  |
| 3133EP-HV-5 FNMA POOL AL9243 4.500% 06/01/44 0/0360 0 130,490 130,490 130,490 141,031 140,850 0 (10,360) 0 (10,360) 0 130,490  | 0 0   | 0   |   |                                  | 1  |
| 1338/9-MF-4 FMA POC AS0357 4 000% 0/07/43 0. | 0 0   | n   |   | 09/01/2043                       | 1  |
| 3138/CTN-3 FMMA POL AS3256 4.000% 09/01/44   | 0 0   | 0   |   |                                  | 1  |
| 3138/D-20-2 FINIA POLL AS4371 3.500% 02/01/45 0/01/2018 Paydown 17,197 17,651 7661 0/01/445 0 (445) 0 17,197   | 0 0   | 0   |   |                                  | 1  |
| 3139IID-RW-3 FINIA POUL A\$4100 4.500% 12/01/44 0.00/01/2018 Paydown 3,626 3,626 3,970 3,965 0.0 (338) 0.0 3,626   | 0 0   | 0   | 27  |                                  | 1  |
| 3138/JE-FK-7 FMMA POOL AS4989 3.00% 05/01/45 0 | 0 0   | 0   |   | 05/01/2045                       | 1  |
| 3138/L/GH-5 FNMA POOL A88299 3.000% 11/01/46 0.00% 01/01/2018 Paydown 66.597 66.597 66.274 66.278 0.0 319 0.0 56.597   | 0 0   | 0   | 302   | 11/01/2046                       | 1  |
| 313873-MT-5 FINIA POL AX2169 4.000% 11/01/44 0/02/01/2018 Paydown 37,728 37,728 40,198 0/028 0/2359 0 (2,359) 0 (2,359) 0 37,728   | 0 0   | 0   | 252   |                                  | 1  |
| 314020-2/-2 FMMA POOL 735288 5.000% 03/01/25 03/01/25 03/01/25 14.087  | 0 0   | 0   | 117   | 03/01/2035                       | 1  |
| 31403DV-4 FMMA POOL 745418 5.50% 04/01/36 03/01/2018 Paydown 17,414 17,414 18,949 18,857 0 (1,443) 0 17,414  | 0 0   | 0   |   | 04/01/2036                       | 1  |
| 3140EV-VB-0 FNMA POL BC1509 5000% 06/01/46 0/01/2018 Paydown 70.828 73.927 73.829 0 (3.001) 0 (3.001) 0 70.828   | 0 0   | 0   |   | 08/01/2046                       | 1  |
| 314120-21II-8 FNMA POL 932389 4 500% 01/01/40 0 (3071/2018 Paydown 57,319 57,319 57,319 52,460 52,297 0 (4,978) 0 (4,978) 0 (5,076) 57,319   | 0 0   | 0   |   | 01/01/2040                       | 1  |
| 314166-TA-6 FNMA POOL 995245 5.000% 01/01/39 00/01/2018 Paydown 29,366 29,366 32,119 31,933 0 (2,627) 0 (2,627) 0 29,366   | 0 0   | 0   | 243   | 01/01/2039                       | 1  |
|  | ······  |   |   |                                  |  |

### SCHEDULE D - PART 4

Show All Long-Term Bonds and Stock Sold, Redeemed or Otherwise Disposed of During the Current Quarter

|             |   | -    |              |                          |           | g ronn be  | 1         |             | 1          |            |             | Ū.          | ne Current Quarter  |            |           |           |   |   |                |         |
|-------------|---|------|--------------|--------------------------|-----------|------------|-----------|-------------|------------|------------|-------------|-------------|---------------------|------------|-----------|-----------|---|---|----------------|---------|
| 1           | 2   | 3    | 4            | 5                        | 6         | 7          | 8         | 9           | 10         | Cł         | nange In Bo | ok/Adjusted | Carrying Value      | 16         | 17        | 18        | 19                                      | 20                                      | 21             | 22      |
|             |   |      |              |                          |           |            |           |             |            | 11         | 12          | 13          | 14 15               |            |           |           |   |   |                |         |
|             |   |      |              |                          |           |            |           |             |            |            |             | 10          |                     |            |           |           |   |   |                | NIAIO   |
|             |   |      |              |                          |           |            |           |             |            |            |             |             | Total Total         |            |           |           |   |   |                | NAIC    |
|             |   |      |              |                          |           |            |           |             |            |            |             | Current     | Change in Foreign   |            |           |           |   |   |                | Desig-  |
|             |   |      |              |                          |           |            |           |             |            |            |             |             |                     | Book/      |           |           |   | Bond                                    |                | nation  |
|             |   |      |              |                          |           |            |           |             |            |            |             | Year's      | Book/ Exchange      |            |           |           |   |   |                |         |
|             |   |      |              |                          |           |            |           |             | Prior Year |            | Current     | Other Thar  | Adjusted Change in  | Adjusted   | Foreign   |           |   | Interest/                               | Stated         | or      |
|             |   |      |              |                          |           |            |           |             | Book/      | Unrealized |             | Temporary   | , ,                 | Carrying   | Exchange  | Realized  |   | Stock                                   | Con-           | Market  |
|             |   |      |              |                          |           |            |           |             |            |            |             |             |                     |            |           |           |   |   |                |         |
| CUSIP       |   |      |              |                          | Number of |            |           |             | Adjusted   | Valuation  | (Amor-      | Impairmen   | t Value /Adjusted   | Value at   | Gain      | Gain      | Total Gain                              | Dividends                               | tractual       | In-     |
| Ident-      |   | For- | Disposal     | Name                     | Shares of | Consid-    |           | Actual      | Carrying   | Increase/  | tization)/  | Recog-      | (11 + 12 - Carrying | Disposal   | (Loss) on | (Loss) on | (Loss) on                               | Received                                | Maturity       | dicator |
|             |   |      |              |                          |           |            |           |             | , ,        |            | ,           | 0           |                     |            | · · ·     | · · · ·   | · · ·                                   |   |                |         |
| ification   | Description                                 | eign | Date         | of Purchaser             | Stock     | eration    | Par Value | Cost        | Value      | (Decrease) | Accretion   | nized       | 13) Value           | Date       | Disposal  | Disposal  | Disposal                                | DuringYear                              | Date           | (a)     |
| 31416C-D3-7 | FNMA POOL 995722 5.000% 05/01/38            |      | 03/01/2018 . | Pavdown                  |           |            |           |             |            | 0          | (1,666)     | 0           |                     |            | 0         | 0         | 0                                       |   | 05/01/2038     | 1       |
|             | FNMA POOL AB3394 4.500% 08/01/41            |      | 03/01/2018   | Pavdown                  |           |            | 31,544    |             |            | 0          | (2,641)     | 0           | (2,641)             | 31,544     | 0         | 0         | 0                                       |   | 08/01/2041     | 1       |
|             |   |      | 03/01/2018   | Pavdown                  |           |            | 31.048    | 32,985      |            |            | (1,715)     |             | (1,715) 0           |            | 0         | 0         | 0                                       |   |                | 4       |
|             | FNMA POOL AB9068 3.500% 04/01/43            |      |              |                          |           |            |           |             |            | 0          |             | 0           |                     |            | 0         | 0         | 0                                       |   | 04/01/2043     |         |
|             | FNMA POOL AB9069 3.500% 04/01/43            |      | 03/01/2018   | Paydown                  |           |            |           |             |            | 0          | (1,319)     | 0           |                     |            | 0         | 0         | 0                                       |   | 04/01/2043     | 1       |
|             | FNMA POOL MA1770 4.500% 02/01/44            |      | 03/01/2018 . | Paydown                  |           |            |           |             |            | 0          | (4,497)     | 0           |                     |            | 0         | 0         | 0                                       |   | 02/01/2044     | 1       |
| 31418A-JL-3 | FNMA POOL MA1166 3.500% 09/01/32            |      | 03/01/2018 . | Paydown                  |           |            |           |             |            | 0          | (1,908)     | 0           |                     |            | 0         | 0         | 0                                       |   | 09/01/2032     | 1       |
|             | FNMA POOL AE3525 4.000% 03/01/41            |      | 03/01/2018   | Pavdown                  |           | 17.820     |           | 19,162      | 19.086     | 0          | (1,266)     | 0           | (1,266) 0           | 17.820     | 0         | 0         | 0                                       | 163                                     | .03/01/2041    | 1       |
|             |   |      |              |                          |           |            |           |             |            |            |             |             |                     |            | 0         | 10.054    | 10.054                                  |   |                | 455     |
| 442435-YM-9 | HOUSTON TEX UTIL SYS REV 5.000% 11/15/18    |      | 02/08/2018   | Goldman Sachs & Co       |           | 1,027,500  | 1,000,000 | 1, 142, 160 | 1,017,403  | 0          | (2,253)     | 0           |                     | 1,015,149  | 0         |           |   |   | . 11/15/2018 . |         |
| 679111-US-1 | OKLAHOMA ST TURNPIKE AUTH 5.000% 01/01/18 . |      | 01/01/2018 . | Maturity                 |           |            |           |             |            | 0          | 0           | 0           | 0                   |            | 0         | 0         | 0                                       |   | 01/01/2018     | . 1FE   |
|             | SALT RIVER PROJ AZ AGRIC IMPT 5.000%        | 1    | 1            |                          |           |            |           |             |            | 1          | 1           |             |                     |            |           |           |   |   |                |         |
| 79575D-P5-3 | 12/01/18                                    | 1    | 01/25/2018   | Goldman Sachs & Co       |           | 679.899    | 660.000   | 804.203     | 679.472    | 0          | (1.644)     | 0           | (1.644) 0           | 677.827    | 0         | 2.072     | 2.072                                   | 5.317                                   | 12/01/2018     | 1FE     |
|             |   | 1    |              |                          |           |            |           | , .         |            |            |             | -           |                     |            |           |           |   |   |                |         |
| 3199999.    | Subtotal - Bonds - U.S. Special Reven       | iues |              | •                        |           | 10,020,386 | 9,972,987 | 10,542,775  | 10,137,078 | 0          | (131,113)   | 0           | (131,113) 0         | 10,005,963 | 0         | 14,423    | 14,423                                  | 79,078                                  | XXX            | XXX     |
|             | ACCO BRANDS CORP SERIES 144A 5.250%         | 1    |              | 1                        |           |            |           |             |            | I          | 1           | 1           |                     |            |           |           |   |   |                | 7       |
| 00081T-AJ-7 | 12/15/24                                    | I    |              | Goldman Sachs & Co       |           |            |           |             |            | 0          | (70)        | 0           |                     |            | 0         | (1, 147)  | (1,147)                                 | .6.412                                  | 12/15/2024     | 3FE     |
|             | AES CORPORATION 7.375% 07/01/21             | 1    | 03/14/2018   |                          |           | 1,700,625  | 1,500,000 | 1,668,750   | 1,601,046  | n          | (5,484)     | n           | (5.484)             | 1,595,562  | n         |           |   | 78.052                                  |                | 3FE     |
| 00130H-BW-4 | AES CORPORATION 5.500% 04/15/25             |      | 03/14/2018   | Corporate Action         |           |            |           |             |            | 0          |             | 0           |                     |            | 0         | 4.747     | 4.747                                   | 1.883                                   |                | 3FE     |
|             |   |      |              |                          |           |            |           |             |            |            |             | 0           |                     |            | 0         |           |   |   |                |         |
| 002824-BC-3 | ABBOTT LABORATORIES 2.350% 11/22/19         |      | 03/22/2018 _ |                          |           |            |           |             |            | 0          | (386)       | 0           |                     |            | 0         | (2,908)   | (2,908)                                 |   | 11/22/2019     | 2FE     |
|             | AMER AIRLIN 13-2 BSERIES 144A SERIES WI     |      |              | Redemption 100.0000      |           |            |           |             |            |            |             |             |                     |            |           |           |   |   |                |         |
| 02376T-AC-2 | 5.600% 07/15/20                             |      | 01/15/2018   |                          |           |            |           |             |            | 0          | (17)        | 0           |                     |            | 0         | (1,185)   | (1,185)                                 |   | 07/15/2020     | 3FE     |
|             | BB&T CORPORATION SERIES MTN 2.050% 06/19/18 |      |              |                          |           |            |           |             |            |            |             |             |                     |            |           |           |   |   |                |         |
| 05531F-AN-3 |   |      | 02/06/2019   | Morgan Stanley           |           | 459.581    | 460.000   | 459.328     | 459,934    | 0          | 26          | 0           |                     | 459.961    | ٥         | (379)     | (379)                                   |   |                | 1FE     |
|             |   |      |              |                          |           |            |           |             |            |            |             | 0           |                     |            | 0         | (073)     | (0/3)                                   |   |                |         |
|             | BAKER HUGHES A GE CO LLC SERIES 144A 2.773% |      |              |                          |           |            |           |             |            |            |             |             |                     |            |           |           |   |   |                |         |
|             | 12/15/22                                    |      | 01/31/2018 . | . Tax Free Exchange      |           |            | 400,000   | 400,000     | 400,000    | 0          | 0           | 0           | 0                   | 400 , 000  | 0         | 0         | 0                                       | 1,541                                   | 12/15/2022     | . 1FE   |
| 06051G-EX-3 | BANK OF AMERICA CORP MTN 2.600% 01/15/19    |      | 01/18/2018 . | Pershing                 |           |            |           |             |            | 0          | (55)        | 0           | (55)                |            | 0         |           |   |   | 01/15/2019     | 1FE     |
| 128195-AN-4 | CALATLANTIC GROUP INC 5.250% 06/01/26       |      | 02/01/2018 . | Tax Free Exchange        |           | 340,000    |           |             |            | 0          | 0           | 0           | 0 0                 |            | 0         | 0         | 0                                       |   | 06/01/2026     | 3FF     |
|             |   |      |              | Citigroup Global Markets |           |            |           |             |            |            |             |             |                     |            |           | •         |   |   |                | 0. 2    |
| 400704 45 0 |   |      | .03/14/2018  | orrigioup drobar markers |           | 4 000 040  | 4 000 000 | 4 000 000   | 4 000 000  |            | 0           |             |                     | 4 000 000  | 0         | (4.057)   | (4.057)                                 | .4.031                                  | 00/04/0040     | 1FF     |
| 166764-AE-0 | CHEVRONTEXACO CORP 1.718% 06/24/18          |      |              |                          |           | 1,028,043  |           | 1,030,000   | 1,030,000  | 0          | 0           | 0           |                     |            | 0         | (1,957)   | (1,957)                                 |   | 06/24/2018     |         |
| 20826F-AS-5 | CONOCOPHILLIPS COMPANY 4.200% 03/15/21      |      | 01/22/2018 . | . Call 104.8680          |           |            |           |             |            | 0          |             | 0           |                     |            | 0         |           |   |   | 03/15/2021     | 1FE     |
|             | DS SERIVICES OF AMERICA I SERIES 144A       |      |              |                          |           |            |           |             |            |            |             |             |                     |            |           |           |   |   |                |         |
| 23340J-AA-7 | 10.000% 09/01/21                            |      | 01/30/2018   | Call 105.0000            |           | 749.700    | 714,000   | 837.165     | 743,855    | 0          | (1,413)     | 0           | (1,413) 0           | 742.442    | 0         | (28,442)  | (28,442)                                | 65.252                                  | .09/01/2021    | 3FE     |
|             | DELTA AIRLINES SERIES 2007-1 CLASS B EETC   |      |              | Redemption 100.0000      |           |            | ,         |             |            |            |             |             |                     | ,          |           | , , ,     | , , ,                                   | .,                                      |                |         |
| 047967 DI 0 | 8.021% 08/10/22                             |      | .02/10/2018  | 100.0000                 |           |            |           |             |            | 0          | (575)       | 0           | (676) 0             |            | 0         | (16,000)  | (16,000)                                | E 570                                   | 00/10/0000     | 000     |
|             |   |      |              |                          |           |            |           |             |            |            | (575)       | <u>0</u>    |                     |            | <u>0</u>  | (16,028)  | (16,028)                                | 5,573                                   | 08/10/2022     | 2FE     |
| 256/46-AD-0 | DOLLAR TREE INC SERIES WI 5.250% 03/01/20 _ |      |              | Call 101.3130            |           | 911,817    |           | 930,791     |            | 0          | (1,987)     | l0          |                     |            | 0         | (11,817)  | <u>(</u> 11,817)                        |   | 03/01/2020     | 3FE     |
| 1           |   | 1    | 1            | Citigroup Global Markets |           |            |           |             |            | 1          | 1           | 1           | 1                   | 1          | 1         |           | 1                                       |   |                | 1       |
| 26441C-AK-1 | DUKE ENERGY CORP 2.100% 06/15/18            |      |              | .1                       |           | 1.248.971  | 1,250,000 | 1,248,638   | 1.249.870  |            |             | 0           |                     | 1,249,905  | 0         | (930)     |   | 4,375                                   | 06/15/2018     | 2FE     |
|             | ENTEGRIS INC SERIES 144A 4.625% 02/10/26    | 1    | 01/18/2018   | Goldman Sachs & Co       |           |            |           |             |            | ۵<br>۱     | 0           | n           | 0 0                 |            | n         |           |   |   | 02/10/2026     | 3FE     |
|             | FREEPORT-MCMORAN C&G 2.375% 03/15/18        |      | 03/15/2018   | Maturity                 |           |            |           |             | 49,349     |            |             |             | 651 0               |            | 0         |           |   |   | 03/15/2018     | 3FE     |
|             |   |      |              |                          |           |            |           |             |            | 0          |             |             |                     |            | 0         |           |   |   |                |         |
|             | GOLDMAN SACHS GROUP INC 2.900% 07/19/18     |      | 01/18/2018 _ | Pershing                 |           | 1,757,473  | 1,750,000 | 1,793,820   | 1,758,014  | 0          | (843)       | 0           |                     | 1,757,170  | 0         |           |   |   | 07/19/2018     | 1FE     |
| 418056-AV-9 | HASBRO INC 3.500% 09/15/27                  |      | 03/22/2018 . | Bank of America          |           |            | 1,075,000 | 1,073,646   | 1,073,681  | 0          |             | 0           |                     | 1,073,708  | 0         | (75, 187) | (75, 187)                               |   | 09/15/2027     | 2FE     |
|             | HILTON GRAND VACA LLC IN SERIES 144A 6.125% | 1    |              | 1                        |           |            |           | 1           |            |            | 1           | 1           |                     |            | 1         |           |   |   |                |         |
| 43283Q-AA-8 | 12/01/24                                    | 1    | 01/12/2018   | Tax Free Exchange        |           |            |           |             |            | 0          | 0           | n           |                     |            | 0         | <u>ہ</u>  | 0                                       | 2.372                                   | 12/01/2024     | 3EE     |
| TOLOOQ-AA-0 | 12/ VI/ LT                                  |      |              |                          |           |            |           |             |            |            | 0           |             | 0                   |            | 0         | 0         | 0                                       |   |                | J L     |
|             |   | 1    |              | Bony/Barclays Capital    |           |            |           |             |            | 1          | 1           | 1           | 1 .                 |            | 1         |           |   |   |                |         |
| 45031U-CD-1 | ISTAR INC 5.250% 09/15/22                   |      | 01/26/2018 . | . Inc                    |           |            |           |             |            | L0         | 0           | ļ0          | L0 L0               |            | L0        | 1,575     | 1,575                                   |   | 09/15/2022     | 3FE     |
|             | LADDER CAP FIN LLLP SERIES 144A 5.250%      | 1    |              |                          |           |            |           |             |            | 1          | 1           | 1           |                     |            |           |           |   |   |                |         |
| 505742-AF-3 |   | L    | 01/26/2018 . | J P Morgan               |           | 216,038    |           |             |            |            | 0           | 0           |                     |            | 0         |           |   |   |                | 3FE     |
|             | LADDER CAP FIN LLLP CORP SERIES 144A 5.250% |      |              |                          |           |            |           | 2.0,000     |            |            |             | [           |                     |            |           |           |   |   |                |         |
| E0E740 AC 4 |   | 1    | 01/00/0010   | Manager Otherstow        |           | 400 450    | 400,000   | 400,000     | 457 700    | 0.000      | _           |             | 0.000               | 400,000    | •         | 0.450     | 0.450                                   | 0.005                                   | 10/01/0005     | 055     |
| 505742-AG-1 |   |      |              | Morgan Stanley           | <u> </u>  |            |           | 460,000     | 457,700    | 2,300      | 0           | ······0     | 2,3000              | 460 , 000  | ·····0    | 3,450     | 3,450                                   | 8 , 385                                 | 10/01/2025     | 3rt     |
| 1           | MET LIFE GLOB FUNDING I SERIES SERIES 144A  | 1    | 1            | Citigroup Global Markets |           |            |           |             |            | 1          | 1           |             |                     |            |           |           |   |   |                |         |
|             | 1.875% 06/22/18                             |      | 02/13/2018 _ |                          |           |            |           |             |            | 0          |             | 0           |                     |            | 0         | (679)     |   | 2,374                                   | 06/22/2018     | 1FE     |
| 61761J-B3-2 | MORGAN STANLEY 2.800% 06/16/20              | 1    | 01/18/2018   | Morgan Stanley           |           | 2,257,290  | 2,250,000 | 2,247,300   | 2,248,625  | 0          | 32          | 0           | 32 0                | 2,248,657  | 0         | 8,633     |   |   | .06/16/2020    | 1FE     |
|             | SANTANDER HOLDINGS USA SERIES 144A 4.400%   |      |              |                          | [         |            |           | [           | ,,         |            |             | [           |                     | ,,,        |           | ,         | , | , |                |         |
| 80282K-AN-6 | 07/13/27                                    | 1    |              | Tay Eres Evaluates       |           |            | 775 000   | 770 574     |            |            | 10          |             | 10 0                | 770 047    | •         |           |   |   | 07/12/0007     | 2FE     |
| ØUZ02K-AN-6 |   |      |              | Tax Free Exchange        |           |            | 775,000   | 773,574     | //3,628    | 0          | 19          | ······      | n                   | 773,647    | 0         | 0         | 0                                       |   | 07/13/2027     | . ∠FE   |
| 1           | SANTANDER HOLDINGS USA SERIES 144A 3.400%   | 1    |              |                          |           |            |           |             |            | 1          |             | 1           |                     |            |           |           |   |   |                | I       |
| 80282K-AQ-9 | 01/18/23                                    |      | 03/01/2018 . |                          |           |            |           |             |            | 0          |             | 0           |                     |            | 0         | 0         | 0                                       | 3,447                                   | 01/18/2023     | 2FE     |
| 1           | SPRINT SPECTRUM SPEC I SERIES A-1 3.360%    | 1    |              | Redemption 100.0000      |           |            |           |             |            | 1          |             | 1           |                     |            |           |           |   |   |                |         |
| 85208N-AA-8 |   | 1    | 03/20/2018   |                          |           |            |           |             |            | 0          | 0           | 0           | 0 0                 |            | ٥         | 1         | 1                                       |   | 09/20/2021     | 2EE     |
|             | VV/ 4V/ 41                                  | 1    |              |                          |           |            |           |             |            |            | 0           |             | +0 +0               | £0, 124    | 0         | ·····     | ·····                                   |   |                | . 61 h  |
|             |   |      |              |                          |           |            |           |             |            |            |             |             |                     |            |           |           |   |   |                |         |

### SCHEDULE D - PART 4

Show All Long-Term Bonds and Stock Sold, Redeemed or Otherwise Disposed of During the Current Quarter

| 1  |  |        |               |                       |           |              |            |              |            |                                       |            |             |              |           |            |           |           |            |            |             |          |
|--|--|--------|---------------|-----------------------|-----------|--------------|------------|--------------|------------|---------------------------------------|------------|-------------|--------------|-----------|------------|-----------|-----------|------------|------------|-------------|----------|
|  | Z                                      | 3      | 4             | 5                     | 6         | 7            | 8          | 9            | 10         |                                       | ange In Bo | ok/Adjusted | Carrying Va  |           | 16         | 17        | 18        | 19         | 20         | 21          | 22       |
|  |  |        |               |                       |           |              |            |              |            | 11                                    | 12         | 13          | 14           | 15        |            |           |           |            |            |             |          |
|  |  |        |               |                       |           |              |            |              |            |                                       |            |             | Total        | Total     |            |           |           |            |            |             | NAIC     |
|  |  |        |               |                       |           |              |            |              |            |                                       |            | Current     | Change in    | Foreign   |            |           |           |            |            |             | Desig-   |
|  |  |        |               |                       |           |              |            |              |            |                                       |            | Year's      | Book/        | Exchange  | Book/      |           |           |            | Bond       |             | nation   |
|  |  |        |               |                       |           |              |            |              | Prior Year |                                       | Current    | Other Than  | Adjusted     | Change in | Adjusted   | Foreign   |           |            | Interest/  | Stated      | or       |
|  |  |        |               |                       |           |              |            |              | Book/      | Unrealized                            | Year's     | Temporary   | Carrving     | Book      | Carrying   | Exchange  | Realized  |            | Stock      | Con-        | Market   |
| CUSIP                                      |  |        |               |                       | Number of |              |            |              | Adjusted   | Valuation                             | (Amor-     | Impairment  | Value        | /Adjusted | Value at   | Gain      | Gain      | Total Gain | Dividends  | tractual    | In-      |
| Ident-                                     |  | For-   | Disposal      | Name                  | Shares of | Consid-      |            | Actual       | Carrying   | Increase/                             | tization)/ | Recog-      | (11 + 12 -   | Carrying  | Disposal   | (Loss) on | (Loss) on | (Loss) on  | Received   | Maturity    | dicator  |
| ification                                  | Description                            | eign   | Date          | of Purchaser          | Stock     | eration      | Par Value  | Cost         | Value      | (Decrease)                            | Accretion  | nized       | <b>`</b> 13) | Value     | Date       | Disposal  | Disposal  | Disposal   | DuringYear | Date        | (a)      |
|  | TED AIR 2014 2 B PTT SERIES B 4.625%   |        |               | Redemption 100.0000   |           |              |            |              |            | , , , , , , , , , , , , , , , , , , , |            |             |              |           |            |           |           |            | č          |             | <u>`</u> |
| 90932Q-AB-2 09/03                          |  |        | 03/03/2018    |                       |           | 74, 151      |            |              |            | 0                                     | (32)       |             | (32)         | 0         |            | 0         | (712)     | (712)      |            |             |          |
|  | LIAM CARTER 5.250% 08/15/21            |        |               | Mitsubishi Securities |           | 1,026,250    | 1,000,000  | 1,040,000    | 1,015,613  | 0                                     |            |             | (643)        | 0         | 1,014,970  | 0         | 11,280    |            |            | _08/15/2021 |          |
|  | RESOURCES SERIES 144A 9.750% 03/01/22  | D      | 03/07/2018    | Corporate Action      |           |              | 450,000    |              |            | 0                                     |            | 0           |              | 0         |            | 0         | 53,331    |            |            | _03/01/2022 | 2FE      |
| MALLI                                      | LINCKRODT FIN SB SERIES 144A 5.500%    | n      | 01/20/2019    | Bank of America       |           | 25.275       |            |              |            | .5.550                                | 0          | 0           | 5.550        | 0         |            | 0         | (4,725)   | (4,725)    | 106        | .04/15/2025 | AEE      |
|  | TURE CDO LTD SERIES 2014-16A CLASS A1R | D      |               | Dalik of Allerica     |           | 20,270       |            |              |            |                                       | 0          | 0           |              | 0         | 0,000 (م   | 0         | (4,723)   | (4,723)    |            |             | 4FE      |
|  | A 2.837% 04/15/26                      | D      | 01/16/2018    | Pavdown               |           | 3,500,000    | 3,500,000  | 3,500,000    | 3,500,000  | 0                                     | 0          | 0           | 0            | 0         | 3,500,000  | 0         | 0         | 0          | 22.177     | 04/15/2026  | 1FE      |
|  | D TRE SPA 5.000% 01/20/26              | D      | 02/26/2018    | Bank of America       |           |              |            |              |            |                                       | 0          | 0           |              | 0         |            | 0         | (47,175)  | (47, 175)  |            | .01/20/2026 |          |
| 3899999. Subto                             | total - Bonds - Industrial and Misce   | llanec | ous (Unaffili | ated)                 |           | 22,968,092   | 22,721,257 | 23,138,804   | 22,870,702 | 29,858                                | (10,357)   | 0           | 19,501       | 0         | 22,890,203 | 0         | 2,091     | 2,091      | 428,853    | XXX         | XXX      |
| 8399997. Total                             | I - Bonds - Part 4                     |        |               | ·                     |           | 42,119,978   | 41,576,760 | 44, 172, 247 | 42,145,400 | 29,858                                | (179,042)  | 0           | (149,184)    | 0         | 41,996,215 | 0         | 47,964    | 47,964     | 631,541    | XXX         | XXX      |
| 8399998. Total                             | II - Bonds - Part 5                    |        |               |                       |           | XXX          | XXX        | XXX          | XXX        | XXX                                   | XXX        | XXX         | XXX          | XXX       | XXX        | XXX       | XXX       | XXX        | XXX        | XXX         | XXX      |
| 8399999. Total                             | II - Bonds                             |        |               |                       |           | 42,119,978   | 41,576,760 | 44, 172, 247 | 42,145,400 | 29,858                                | (179,042)  | 0           | (149,184)    | 0         | 41,996,215 | 0         | 47,964    | 47,964     | 631,541    | XXX         | XXX      |
| 8999997. Total                             | I - Preferred Stocks - Part 4          |        |               |                       |           | 0            | XXX        | 0            | 0          | 0                                     | 0          | 0           | 0            | 0         | 0          | 0         | 0         | 0          | 0          | XXX         | XXX      |
| 8999998. Total - Preferred Stocks - Part 5 |  |        |               |                       |           | XXX          | XXX        | XXX          | XXX        | XXX                                   | XXX        | XXX         | XXX          | XXX       | XXX        | XXX       | XXX       | XXX        | XXX        | XXX         | XXX      |
| 8999999. Total - Preferred Stocks          |  |        |               |                       |           | 0            | XXX        | 0            | 0          | 0                                     | 0          | 0           | 0            | 0         | 0          | 0         | 0         | 0          | 0          | XXX         | XXX      |
| 9799997. Total - Common Stocks - Part 4    |  |        |               |                       |           | 0            | XXX        | 0            | 0          | 0                                     | 0          | 0           | 0            | 0         | 0          | 0         | 0         | 0          | 0          | XXX         | XXX      |
| 9799998. Total - Common Stocks - Part 5    |  |        |               |                       |           | XXX          | XXX        | XXX          | XXX        | XXX                                   | XXX        | XXX         | XXX          | XXX       | XXX        | XXX       | XXX       | XXX        | XXX        | XXX         | XXX      |
| 9799999. Total - Common Stocks             |  |        |               |                       |           | 0            | XXX        | 0            | 0          | 0                                     | 0          | 0           | 0            | 0         | 0          | 0         | 0         | 0          | 0          | XXX         | XXX      |
| 9899999. Total                             | I - Preferred and Common Stocks        |        |               |                       |           | 0            | XXX        | 0            | 0          | 0                                     | 0          | 0           | 0            | 0         | 0          | 0         | 0         | 0          | 0          | XXX         | XXX      |
| 9999999 - Total                            | als                                    |        |               |                       |           | 42, 119, 978 | XXX        | 44, 172, 247 | 42,145,400 | 29,858                                | (179,042)  | 0           | (149,184)    | 0         | 41,996,215 | 0         | 47,964    | 47,964     | 631,541    | XXX         | XXX      |

(a) For all common stock bearing the NAIC market indicator "U" provide: the number of such issues.....

Schedule DB - Part A - Section 1 - Options, Caps, Floors, Collars, Swaps and Forwards Open **NONE** 

Schedule DB - Part B - Section 1 - Futures Contracts Open

Schedule DB - Part B - Section 1B - Brokers with whom cash deposits have been made **NONE** 

Schedule DB - Part D - Section 1 - Counterparty Exposure for Derivative Instruments Open **NONE** 

Schedule DB - Part D-Section 2 - Collateral for Derivative Instruments Open - Pledged By **NONE** 

Schedule DB - Part D-Section 2 - Collateral for Derivative Instruments Open - Pledged To

# ΝΟΝΕ

### **SCHEDULE DL - PART 1**

### SECURITIES LENDING COLLATERAL ASSETS

Reinvested Collateral Assets Owned Current Statement Date (Securities lending collateral assets reported in aggregate on Line 10 of the Assets page and not included on Schedules A, B, BA, D, DB and E)

| I<br>CUSIP<br>Identification | 2<br>Description   | 3<br>Code | 4<br>NAIC<br>Designation/<br>Market Indicator | 5<br>Fair Value   | 6<br>Book/Adjusted<br>Carrying Value | 7<br>Maturity Date |
|------------------------------|--|-----------|---|-------------------|--------------------------------------|--------------------|
|                              | - U.S. Government Bonds  |           |   | 0                 | 0                                    | XXX                |
|                              | - All Other Government Bonds<br>- U.S. States, Territories and Possessions Bonds     |           |   | 0                 | 0                                    | XXX<br>XXX         |
|                              | - U.S. Political Subdivisions Bonds  |           |   | 0                 | 0                                    | XXX                |
| 3199999. Total               | - U.S. Special Revenues Bonds<br>BANK OF NOVA SCOTIA HOUSTON                         |           |   | 0                 | 0                                    | XXX                |
| 6417G-Q2-7                   | BANK OF NOVA SCUTTA HOUSTON  |           | 1   | 96,748<br>139,068 |                                      |                    |
| 3299999. Subto               | otal - Bonds - Industrial and Miscellaneous (Unaffiliated) - Issue                   |           |   | 235,816           | 235,919                              | XXX                |
|                              | Industrial and Miscellaneous (Unaffiliated) Bonds     Hybrid Securities              |           |   | 235,816           | 235,919                              | XXX<br>XXX         |
|                              | - Parent, Subsidiaries and Affiliates Bonds  |           |   | 0                 | 0                                    | XXX                |
|                              | otal - SVO Identified Funds  |           |   | 0                 | 0                                    | XXX                |
|                              | - Issuer Obligations   |           |   | 235,816           | 235,919                              | XXX                |
|                              | - Residential Mortgage-Backed Securities     - Commercial Mortgage-Backed Securities |           |   | 0                 | 0                                    | XXX<br>XXX         |
|                              | - Other Loan-Backed and Structured Securities  |           |   | 0                 | 0                                    | XXX                |
| 6599999. Total               | - SVO Identified Funds   |           |   | 0                 | 0                                    | XXX                |
| 6699999. Total               |  |           |   | 235,816           | 235,919                              | XXX                |
|                              | - Preferred Stocks<br>- Common Stocks  |           |   | 0                 | 0                                    | XXX<br>XXX         |
| 7699999. Total               | - Preferred and Common Stocks  |           |   | 0                 | 0                                    | XXX                |
| 00000-00-0                   | DEUTSCHE BANK AG, LONDON BRANCH<br>DEUTSCHE BANK AG, LONDON BRANCH                   |           |   |                   |                                      |                    |
| 00000-00-0                   | MORGAN STANLEY   |           |   |                   |                                      |                    |
| 00000-00-0<br>3664B-F5-0     | MORGAN STANLEY<br>Antalis SA   |           |   |                   |                                      |                    |
| 3664B-F5-0                   | Antalis SA   |           |   |                   |                                      |                    |
| 3606B-UA-2<br>3606B-UA-2     | CIBC NY  |           |   |                   |                                      |                    |
| 3608C-ER-9                   | CANADIAN IMPERIAL BK OF COMM CP  |           |   |                   |                                      |                    |
| 3608C-ER-9<br>6115W-EX-1     | CANADIAN IMPERIAL BK OF COMM CP<br>CHARTA LLC  |           |   |                   |                                      |                    |
| 6115W-EX-1<br>2549L-JU-0     | CHARTA LLC   |           |   |                   |                                      |                    |
| 2549L-JU-0<br>2549L-JU-0     | CREDIT SUISSE, NY<br>CREDIT SUISSE, NY   |           |   |                   |                                      |                    |
| 363F7-F4-5<br>363F7-F4-5     | DANSKE CORP  |           |   |                   |                                      |                    |
| 8802W-3C-0                   | KELLS FUNDING, LLC   |           |   |                   |                                      |                    |
| 8802W-3C-0<br>3944R-F4-5     | KELLS FUNDING, LLC   |           |   |                   |                                      |                    |
| 3944R-F4-5                   | LMA AMERICAS LLC   |           |   |                   |                                      |                    |
| 6274M-EV-0<br>6274M-EV-0     | MANHATTAN ASSET FUNDING COMPANY<br>MANHATTAN ASSET FUNDING COMPANY                   |           |   |                   |                                      |                    |
| 0700A-TY-0                   | MIZUHO BANK LIMITED NEW YORK   |           |   |                   |                                      |                    |
| 0700A-TY-0<br>5602U-J6-6     | MIZUHO BANK LIMITED NEW YORK   |           |   |                   | 111,303<br>92,918                    |                    |
| 5602U-J6-6<br>9033L-2G-3     | NORINCHUKIN BANK LONDON  |           |   |                   |                                      |                    |
| 9033L-2G-3                   | OCBC NEW YORK  |           |   |                   |                                      |                    |
| 9033L-2S-7<br>9033L-2S-7     | OCBC NEW YORK  |           |   |                   |                                      |                    |
| 6582K-EM-9                   | RIDGEFIELD FUNDING COMPANY, LLC A  |           |   |                   |                                      |                    |
| 6582K-EM-9<br>8012U-BM-6     | RIDGEFIELD FUNDING COMPANY, LLC A  |           |   |                   |                                      |                    |
| 8012U-BM-6<br>8012U-BU-8     | ROYAL BANK OF CANADA   |           |   |                   |                                      |                    |
| 8012U-BU-8<br>8012U-BU-8     | ROYAL BANK OF CANADA NY  |           |   |                   |                                      |                    |
| 3369Y-ZR-0<br>3369Y-ZR-0     | SOCIETE GENERALE NEW YORK  |           |   |                   | 61,945<br>                           |                    |
| 5325T-ZH-1                   | STANDARD CHARTERED NY  |           |   |                   |                                      |                    |
| 5325T-ZH-1<br>6564E-6J-0     | STANDARD CHARTERED NY  |           |   |                   |                                      |                    |
| 6564E-6J-0                   | SUMITOMO MITSUI TRUST BANK LTD, NY   |           |   |                   |                                      |                    |
| 6565B-AW-1<br>6565B-AW-1     | SUMITOMO BK NY   |           |   |                   |                                      |                    |
| 6958J-QM-4<br>6958J-QM-4     | SVENSKA NY   |           |   |                   |                                      |                    |
| 9233H-EM-2                   | TOYOTA MOTOR CREDIT CORP   |           |   |                   |                                      |                    |
| 9233H-EM-2                   | TOYOTA MOTOR CREDIT CORP   |           |   |                   |                                      |                    |
| 00000-00-0                   | - Short-Term Invested Assets (Schedule DA type)<br>CITIGROUP GLOBAL MARKETS INC      |           |   | 5,675,388<br>     | 5,674,088<br>                        | XXX                |
| 00000-00-0                   | CITIGROUP GLOBAL MARKETS INC<br>ML PIERCE FENNER & SMITH INC                         |           |   |                   |                                      |                    |
| 00000-00-0                   | NATIXIS NEW YORK BRANCH  |           |   |                   |                                      |                    |
| 00000-00-0                   | ML PIERCE FENNER & SMITH INC   |           |   |                   |                                      |                    |
| 00000-00-0                   | PERSHING LLC   |           |   |                   |                                      |                    |
| 00000-00-0                   | PERSHING LLC   |           |   |                   |                                      |                    |
| 00000-00-0                   | CITIGROUP GLOBAL MARKETS INC   |           |   |                   |                                      |                    |
| 00000-00-0                   | ABBEY NATL TSY SERV STAMFORD   |           |   |                   |                                      |                    |
| 00000-00-0                   | LANDESBANK HESSEN THUR LDN   |           |   |                   |                                      |                    |
| 00000-00-0                   | BANK OF MONTREAL, LONDON   |           |   |                   |                                      |                    |
| 00000-00-0                   | BANK OF MONTREAL, LONDON   |           |   |                   |                                      |                    |
| 00000-00-0                   | SHINKIN CENTRAL BANK   |           |   |                   |                                      |                    |
| 00000-00-0<br>00000-00-0     | SHIZUOKA BANK NEW YORK   |           |   |                   |                                      |                    |
| 5582W-X5-8<br>5582W-X5-8     | BNP PARIBAS, NY<br>BNP PARIBAS, NY   |           |   |                   |                                      |                    |
| 6706B-3C-0                   | THE CHIBA BANK LTD NEW YORK BRANCH   |           |   |                   |                                      |                    |
| 6706B-3C-0<br>6891U-5J-6     | THE CHIBA BANK LTD NEW YORK BRANCH   |           |   |                   |                                      |                    |
| 6891U-5J-6                   | CHINA CONSTRUCTION BANK CORP NY  |           |   |                   |                                      |                    |
| 5581C-DL-6<br>5581C-DL-6     | IND AND COM BK OF CHINA LTD, NY BR<br>IND AND COM BK OF CHINA LTD, NY BR             |           |   |                   |                                      |                    |
| 5607L-EG-5                   | MACQUARIE BANK LTD   |           |   |                   |                                      |                    |
| 5607L-EG-5<br>2124M-EM-8     | MACQUARIE BANK LTD   |           |   |                   |                                      |                    |
| 2124M-EM-8                   | SHEFFIELD RECEIVABLE CORP.   |           |   |                   |                                      |                    |
|                              | <ul> <li>Cash Equivalents (Schedule E Part 2 type)</li> </ul>                        |           |   | 5.241.075         | 5,240,376                            | XXX                |

.....9, 379, 783

### **SCHEDULE DL - PART 2**

### SECURITIES LENDING COLLATERAL ASSETS

Reinvested Collateral Assets Owned Current Statement Date (Securities lending collateral assets included on Schedules A, B, BA, D, DB and E and not reported in aggregate on Line 10 of the Assets page)

| 1               | 2           | 3       | 4<br>NAIC        | 5          | 6              | 7             |
|-----------------|-------------|---------|------------------|------------|----------------|---------------|
| CUSIP           |             |         | Designation/     |            | Book/Adjusted  |               |
| Identification  | Description | Code    | Market Indicator | Fair Value | Carrying Value | Maturity Date |
|                 |             |         |                  |            |                |               |
|                 |             |         |                  |            |                |               |
|                 |             |         |                  |            |                |               |
|                 |             |         |                  |            |                |               |
|                 |             |         |                  |            |                |               |
|                 |             |         |                  |            |                |               |
|                 |             |         |                  |            |                |               |
|                 |             |         |                  |            |                |               |
|                 | ·           | <b></b> |                  | L          |                |               |
|                 | ·····       |         |                  |            |                |               |
|                 |             | <b></b> | ·····            |            |                |               |
|                 |             |         |                  |            |                |               |
|                 |             |         |                  |            |                |               |
|                 |             |         |                  |            |                |               |
| 9999999 - Total | ls          |         | •                |            |                | XXX           |

Total activity for the year
 Average balance for the year

Fair Value \$ ----Fair Value \$ ----

Book/Adjusted Carrying Value \$ ----Book/Adjusted Carrying Value \$ ----

# SCHEDULE E - PART 1 - CASH

|   |          | Month    | End Depository                                   | Balances                                    |              |  |               |      |
|---|----------|----------|--|---|--------------|--|---------------|------|
| 1   | 2        | 3        | 4  | 5   |              | ook Balance at End of Each Month<br>During Current Quarter |               |      |
|   |          | Rate of  | Amount of<br>Interest Received<br>During Current | Amount of<br>Interest Accrued<br>at Current | 6            | 7  | 8             |      |
| Depository  | Code     | Interest | Quarter  | Statement Date                              | First Month  | Second Month   | Third Month   | *    |
| Bank of America   |          | 0.000    | 0  | 0   | 9,022,873    | 4,865,007  | 0             | XXX  |
| JP Morgan   | <b>.</b> | 0.000    | 0  | 0   |              |  |               | XXX  |
| Mellon Bank   |          |          |  |   | 0            |  | 14,772,605    | XXX. |
| Wells Fargo   |          |          |  |   | (14,048,778) | (11,204,662)   | ( 12,023,338) | XXX  |
| 0199998. Deposits in depositories that do not<br>exceed the allowable limit in any one depository (See<br>instructions) - Open Depositories | xxx      | xxx      |  |   |              |  |               | xxx  |
| 0199999. Totals - Open Depositories   | XXX      | XXX      | 0  | 0   | (5,017,536)  | (853,966)  | 2,757,396     | XXX  |
| 0299998. Deposits in depositories that do not exceed the allowable limit in any one depository (See instructions) - Suspended Depositories  | xxx      | xxx      |  |   |              |  |               | xxx  |
| 0299999. Totals - Suspended Depositories  | XXX      | XXX      | 0  | 0   | 0            | 0  | 0             | XXX  |
| 0399999. Total Cash on Deposit  | XXX      | XXX      | 0  | 0   | (5,017,536)  | (853,966)  | 2,757,396     | XXX  |
| 0499999. Cash in Company's Office   | XXX      | XXX      | XXX  | XXX   |              |  |               | XXX  |
|   |          |          |  |   |              |  |               |      |
|   |          |          |  |   |              |  |               |      |
|   |          |          |  |   |              |  |               | ·    |
|   |          |          |  |   |              |  |               |      |
|   |          |          |  |   |              |  |               |      |
| 0599999. Total - Cash   | XXX      | XXX      | 0  | 0   | (5,017,536)  | (853,966)  | 2,757,396     | XXX  |

### **SCHEDULE E - PART 2 - CASH EQUIVALENTS**

Show Investments Owned End of Current Quarter

|                 | · · · · · · · · · · · · · · · · · · ·                             | snow investments Ov | med Lind of Guilen | Quarter          |               |                |                    |                 |
|-----------------|---|---------------------|--------------------|------------------|---------------|----------------|--------------------|-----------------|
| 1               | 2   | 3                   | 4                  | 5                | 6             | 7              | 8                  | 9               |
|                 |   |                     |                    |                  |               | Book/Adjusted  | Amount of Interest | Amount Received |
| CUSIP           | Description   | Code                | Date Acquired      | Rate of Interest | Maturity Date | Carrying Value | Due and Accrued    | During Year     |
|                 | - U.S. Government Bonds   |                     |                    |                  | ···•·····     | 0              | 0                  | 0               |
|                 | - All Other Government Bonds                                      |                     |                    |                  |               | Ű              | <u> </u>           | 0               |
|                 | - U.S. States, Territories and Possessions Bonds                  |                     |                    |                  |               | 0              | 0                  | 0               |
|                 | - U.S. Political Subdivisions Bonds                               |                     |                    |                  |               | 0              | 0                  | 0               |
|                 | - U.S. Special Revenues Bonds                                     |                     |                    |                  |               | 0              | 0                  | 0               |
|                 | - Industrial and Miscellaneous (Unaffiliated) Bonds               |                     |                    |                  |               | 0              | 0                  | 0               |
|                 | - Hybrid Securities   |                     |                    |                  |               | 0              | 0                  | 0               |
| 5500000 Total   | - Parent, Subsidiaries and Affiliates Bonds                       |                     |                    |                  |               | 0              | 0                  | 0               |
| 6000000 Subt    | stal - SVO Identified Funds                                       |                     |                    |                  |               | 0              | 0                  | 0               |
|                 | - Issuer Obligations  |                     |                    |                  |               | 0              | 0                  | 0               |
|                 | - Residential Mortgage-Backed Securities                          |                     |                    |                  |               | 0              | 0                  | 0               |
| 70999999. Total | - Commercial Mortgage-Backed Securities                           |                     |                    |                  |               | 0              | 0                  | 0               |
|                 | - Other Loan-Backed and Structured Securities                     |                     |                    |                  |               | 0              | 0                  | 0               |
|                 | - SVO Identified Funds  |                     |                    |                  |               | 0              | 0                  | 0               |
| 8399999. Total  |   |                     |                    |                  |               | 0              | 0                  | 0               |
|                 |   |                     |                    |                  | XXX           | 0              | 0                  | 0               |
|                 | GOLDMAN SACHS FIN SQ TREASURY                                     |                     |                    | 0.000            |               |                | 0                  | 4,499           |
| 8599999. Subt   | tal - Exempt Money Market Mutual Funds - as Identified by the SVO |                     |                    |                  |               | 1,040,725      | 0                  | 4,499           |
|                 |   |                     |                    |                  |               |                |                    |                 |
|                 |   |                     |                    |                  |               |                |                    |                 |
|                 |   |                     |                    |                  |               |                |                    |                 |
|                 |   |                     |                    |                  |               |                |                    |                 |
|                 |   |                     |                    |                  |               |                |                    |                 |
|                 |   |                     |                    |                  |               |                |                    |                 |
|                 |   |                     |                    |                  |               |                |                    |                 |
|                 |   |                     |                    |                  |               |                |                    |                 |
|                 |   |                     |                    |                  |               |                |                    |                 |
|                 |   |                     |                    |                  |               |                |                    |                 |
|                 |   |                     |                    |                  |               |                |                    |                 |
|                 |   |                     |                    |                  |               |                |                    |                 |
|                 |   |                     |                    |                  |               |                |                    |                 |
|                 |   |                     |                    |                  |               |                |                    |                 |
|                 |   |                     |                    |                  |               |                |                    |                 |
|                 |   |                     |                    |                  |               |                |                    |                 |
|                 |   |                     |                    |                  |               |                |                    |                 |
|                 |   |                     |                    |                  |               |                |                    |                 |
|                 |   |                     |                    |                  |               |                |                    |                 |
|                 |   |                     |                    |                  |               |                |                    |                 |
|                 |   |                     |                    |                  |               |                |                    |                 |
| 8899999 - Tota  | I Cash Equivalents  |                     |                    |                  |               | 1,040,725      | 0                  | 4,499           |



#### SUPPLEMENT FOR THE QUARTER ENDING MARCH 31, 2018 OF THE Amerigroup Tennessee, Inc.

#### **MEDICARE PART D COVERAGE SUPPLEMENT** (Not of Poinsurance)

| NAIC | Group Code 0671  | (Net O       | Reinsurance)   |              | NAIC Com       | pany Code 12941 |
|------|--|--------------|----------------|--------------|----------------|-----------------|
|      |  | Individual   | Coverage       | Group Co     | overage        | 5               |
|      |  | 1<br>Insured | 2<br>Uninsured | 3<br>Insured | 4<br>Uninsured | Total Cash      |
| 1.   | Premiums Collected   |              | XXX            |              |                |                 |
| 2.   | Earned Premiums  |              | XXX            |              | XXX            | XXX             |
| 3.   | Claims Paid  |              |                |              | XXX            |                 |
| 4.   | Claims Incurred  |              |                |              | XXX            | xxx             |
| 5.   | Reinsurance Coverage and Low Income Cost<br>Sharing - Claims Paid Net of Reimbursements<br>Applied (a) |              |                |              |                |                 |
| 6.   | Aggregate Policy Reserves - Change   |              |                |              |                | xxx             |
| 7.   | Expenses Paid  |              | XXX            |              |                |                 |
| 8.   | Expenses Incurred  |              | XXX            |              |                | xxx             |
| 9.   | Underwriting Gain or Loss  |              | XXX            |              |                | xxx             |
| 10.  | Cash Flow Result   | XXX          | XXX            | XXX          | XXX            |                 |

(a) Uninsured Receivable/Payable with CMS at End of Quarter: \$ ...... due from CMS or \$ ...... due to CMS

#### AMERIGROUP Tennessee, Inc. - Middle Region Report 2A For the Period Ending 03/31/18

| For the Period Ending 03/31/18   |                                |                               |                                  |
|--|--------------------------------|-------------------------------|----------------------------------|
| Member Months  | Current Period<br>486,656      | Year-To-Date Total<br>486,656 | Previous Year Total<br>1,935,354 |
| Revenues:  | 400,000                        | 400,000                       | 1,000,004                        |
| TennCare Capitation  | 161,057,397                    | 161,057,397                   | 620,288,491                      |
| Investment   | 1,682,311                      | 1,682,311                     | 5,934,595                        |
| Other Revenues   | 4,197,757                      | 4,197,757                     | 3,438,890                        |
| Total Revenues<br>Estimated Expenses:  | 166,937,465                    | 166,937,465                   | 629,661,976                      |
| Hospital and Medical (w/o Mental Health)   |                                |                               |                                  |
| Capitated Physician Services   |                                |                               | -                                |
| Fee-for Service Physician Services   | 31,098,744                     | 31,098,744                    | 123,776,767                      |
| Inpatient Hospital Services  | 24,305,656                     | 24,305,656                    | 89,118,456                       |
| Outpatient Hospital Services   | 7,164,722                      | 7,164,722                     | 29,993,945                       |
| Emergency Room Services Dental Services  | 6,884,650                      | 6,884,650                     | 29,803,459                       |
| Vision Services  | 441,652                        | 441,652                       | 1,798,635                        |
| Pharmacy Services  | -                              | -                             |                                  |
| Home Health Services   | 3,659,785                      | 3,659,785                     | 14,658,945                       |
| Chiropractic Services  |                                | -                             | -                                |
| Radiology Services   | 3,304,309                      | 3,304,309                     | 14,487,849                       |
| Laboratory Services Durable Medical Equipment Services                                       | 2,196,140<br>1,117,594         | 2,196,140<br>1,117,594        | 8,503,608<br>3,921,463           |
| Transportation Services  | 3,537,253                      | 3,537,253                     | 14,278,358                       |
| Outside Referrals  |                                |                               |                                  |
| Occupancy, Depreciation and Amortization   | -                              | -                             | -                                |
| Other Medical and Hospital Services - Write-Ins  | -                              | -                             |                                  |
| Subtotal Medical and Hospital  | 83,710,505                     | 83,710,505                    | 330,341,485                      |
| Mental Health and Substance Abuse Services   |                                |                               |                                  |
| Inpatient Psychiatric Facility Services  | 3,157,540                      | 3,157,540                     | 10,322,723                       |
| Inpatient Substance Abuse Treatment and Detox  | 789,048                        | 789,048                       | 5,698,314                        |
| Outpatient Mental Health Services  | 5,062,837                      | 5,062,837                     | 13,805,684                       |
| Outpatient Substance Abuse Treatment and Detox   | 195,242                        | 195,242                       | 7,678,350                        |
| Housing/Residential Treatment  | 1,553,860                      | 1,553,860                     | 6,040,331                        |
| Specialized Crisis Services  | 805,206                        | 805,206                       | 3,248,906                        |
| Psychiatric Rehab and Support Services   | 1,201,077                      | 1,201,077                     | 4,682,264                        |
| Case Management<br>Forensics   | 5,019,749                      | 5,019,749                     | 13,489,761                       |
| Other Judicial   | -                              |                               | -                                |
| Pharmacy   | -                              | -                             | -                                |
| Lab Services   |                                | -                             | -                                |
| Transportation   |                                | -                             | -                                |
| Occupancy, Depreciation and Amortization<br>Other Mental Health and Substance Abuse Services |                                |                               | -                                |
| PCP and Specialist Services  |                                |                               | -                                |
| Other Mental Health Services - Write-Ins   |                                |                               | -                                |
| Subtotal MH&SAS  | 17,784,559                     | 17,784,559                    | 64,966,333                       |
|  |                                |                               |                                  |
| CHOICES  |                                |                               |                                  |
| Nursing Facility Care  | 25,598,295                     | 25,598,295                    | 97,646,233                       |
| HCBS Services Subtotal CHOICES   | <u>7,556,553</u><br>33,154,848 | 7,556,553<br>33,154,848       | <u> </u>                         |
| Subiolal Choices   | 55,154,646                     | 33,134,040                    | 128,439,789                      |
| Value Based Payouts  | -                              |                               | 11,847                           |
| Value Based Recoveries   |                                | -                             |                                  |
| Other Medical Incentive Pool and Withhold Adjustments  |                                | -                             | -                                |
| Subtotal Hospital, Medical, MH&SAS, CHOICES  | 134,649,912                    | 134,649,912                   | 523,759,434                      |
|  |                                |                               |                                  |
| LESS:  |                                |                               |                                  |
| Net Reinsurance Recoveries Incurred  | -                              |                               | -                                |
| Copayments<br>Subrogation and Coordination of Benefits                                       |                                |                               |                                  |
| Subtotal Reinsurance, Copay, Subrogation   | -                              | -                             | -                                |
| Total Hospital, Medical, MH&SAS  | 134,649,912                    | 134,649,912                   | 523,759,434                      |
| Administration:  |                                |                               |                                  |
| Compensation   | 5,310,953                      | 5,310,953                     | 21,767,587                       |
| Direct and Allocated Admin expenses  | 10,953,337                     | 10,953,337                    | 40,723,711                       |
| Marketing  | 24,864                         | 24,864                        | 154,446                          |
| Interest Expense<br>Premium Tax Expense  | -<br>9,584,264                 | -<br>9,584,264                | -<br>37,257,682                  |
| Occupancy, Depreciation, and Amortization  | 144,121                        | 144,121                       | 681,422                          |
| Other Administration - Write-Ins   | 10,772,945                     | 10,772,945                    | 6,794,243                        |
| Total Administration Expanses  | 20 700 405                     | 20 700 495                    | 107 270 001                      |

| Other Administration - Write-Ins         | 10,772,945  | 10,772,945  | 6,794,243   |
|--|-------------|-------------|-------------|
| Total Administration Expenses            | 36,790,485  | 36,790,485  | 107,379,091 |
| Total Expenses                           | 171,440,397 | 171,440,397 | 631,138,525 |
| Extraordinary Item                       |             | -           | -           |
| Provision for Income Tax                 | 1,454,178   | 1,454,178   | (481,385)   |
| Net Income (Loss)                        | (5,957,110) | (5,957,110) | (995,165)   |
|  |             |             |             |
| Write-Ins for Other Revenues             |             |             |             |
| HIF Reimbursement                        | 3,288,259   | 3,288,259   | -           |
| ASO for ECF                              | 909,498     | 909,498     | 3,438,890   |
| Total Other Revenues                     | 4,197,757   | 4,197,757   | 3,438,890   |
| Write-Ins for Other Medical and Hospital |             |             |             |
| Total Other Medical and Hospital         | -           | <u> </u>    | -           |
| Write-Ins for Other MH & SS              |             |             |             |
| Total Other MH & SS                      | -           | -           | -           |
| Write-Ins for Other Administration       |             |             |             |
| ACA Health Insurer Fee                   | 10,811,706  | 10,811,706  | -           |
| Claims Adjustment Expense                | (162,465)   | (162,465)   | (405,940)   |
| DME/Vision Network Admin Fees            |             | -           | 293,641     |
| External Labor Services                  | 538,685     | 538,685     | 1,692,233   |
| Printing                                 | 102,302     | 102,302     | 522,182     |
| Implementation Fee                       |             | · ·         | -           |
| Mailings                                 | 78,020      | 78,020      | 366,775     |
| Bad Debt                                 | 388,826     | 388,826     | 958,276     |
| Telecommunication                        | 82,412      | 82,412      | 278,688     |
| Travel                                   | 143,859     | 143,859     | 613,960     |
| Liquidated Damages                       | (1,279,442) | (1,279,442) | 2,173,416   |
| Other Administration < \$175,000 YTD     | 69,042      | 69,042      | 301,012     |
| Total Other Administration               | 10,772,945  | 10,772,945  | 6,794,243   |
|  |             |             |             |

#### AMERIGROUP Tennessee, Inc. - East Region Report 2A For the Period Ending 03/31/18

| For the Period Ending 03/31/18   |                                 |                                 |                                  |
|--|---------------------------------|---------------------------------|----------------------------------|
| Member Months  | Current Period<br>377,707       | Year-To-Date Total<br>377,707   | Previous Year Total<br>1,550,033 |
| Revenues:  | 517,101                         | 011,101                         | 1,000,000                        |
| TennCare Capitation  | 128,949,714                     | 128,949,714                     | 559,235,052                      |
| Investment   | 1,154,175                       | 1,154,175                       | 4,808,175                        |
| Other Revenues Total Revenues  | <u>2,839,180</u><br>132,943,069 | <u>2,839,180</u><br>132,943,069 | <u>1,242,281</u><br>565,285,508  |
| Estimated Expenses:  | 102,040,000                     | 102,040,000                     | 000,200,000                      |
| Hospital and Medical (w/o Mental Health)   |                                 |                                 |                                  |
| Capitated Physician Services   |                                 |                                 | -                                |
| Fee-for Service Physician Services<br>Inpatient Hospital Services                  | 22,614,679<br>15,582,508        | 22,614,679<br>15,582,508        | 88,700,050<br>62,439,575         |
| Outpatient Hospital Services   | 5,058,450                       | 5,058,450                       | 19,358,312                       |
| Emergency Room Services  | 5,416,160                       | 5,416,160                       | 24,417,082                       |
| Dental Services  | -                               | -                               | -                                |
| Vision Services Pharmacy Services  | 241,981                         | 241,981                         | 967,281                          |
| Home Health Services   | 654,400                         | 654,400                         | 2,226,075                        |
| Chiropractic Services  | -                               | -                               | -                                |
| Radiology Services   | 2,694,403                       | 2,694,403                       | 11,920,672                       |
| Laboratory Services Durable Medical Equipment Services                             | 1,352,988<br>749,088            | 1,352,988<br>749,088            | 5,502,325<br>2,856,326           |
| Transportation Services  | 2,859,581                       | 2,859,581                       | 11,881,958                       |
| Outside Referrals  |                                 |                                 | -                                |
| Occupancy, Depreciation and Amortization   | -                               | -                               | -                                |
| Other Medical and Hospital Services - Write-Ins<br>Subtotal Medical and Hospital   | 57,224,238                      | - 57,224,238                    | 230,269,656                      |
|  | 01,221,200                      | 01,221,200                      | 200,200,000                      |
| Mental Health and Substance Abuse Services   |                                 |                                 |                                  |
| Inpatient Psychiatric Facility Services  | 2,558,683                       | 2,558,683                       | 9,023,569                        |
| Inpatient Substance Abuse Treatment and Detox<br>Outpatient Mental Health Services | 639,671<br>3,333,022            | 639,671<br>3,333,022            | 5,069,069<br>7,431,582           |
| Outpatient Substance Abuse Treatment and Detox                                     | 139,928                         | 139,928                         | 4,499,964                        |
| Housing/Residential Treatment  | 324,044                         | 324,044                         | 1,289,543                        |
| Specialized Crisis Services  | 377,700                         | 377,700                         | 1,557,598                        |
| Psychiatric Rehab and Support Services<br>Case Management                          | 691,223<br>3,048,957            | 691,223<br>3,048,957            | 3,294,646<br>9,565,815           |
| Forensics  | -                               | -                               | -                                |
| Other Judicial   | -                               | -                               | -                                |
| Pharmacy<br>Lab Services   | -                               |                                 |                                  |
| Transportation   |                                 |                                 |                                  |
| Occupancy, Depreciation and Amortization   | -                               | -                               | -                                |
| Other Mental Health and Substance Abuse Services                                   |                                 |                                 |                                  |
| PCP and Specialist Services<br>Other Mental Health Services - Write-Ins            | 1                               |                                 |                                  |
| Subtotal MH&SAS  | 11,113,228                      | 11,113,228                      | 41,731,786                       |
|  |                                 |                                 |                                  |
| CHOICES  |                                 |                                 |                                  |
| Nursing Facility Care<br>HCBS Services   | 32,498,015<br>4,373,539         | 32,498,015<br>4,373,539         | 131,833,003<br>17,784,230        |
| Subtotal CHOICES   | 36,871,554                      | 36,871,554                      | 149,617,233                      |
|  |                                 | , ,                             |                                  |
| Value Based Payouts  | -                               |                                 | 37,025                           |
| Value Based Recoveries<br>Other Medical Incentive Pool and Withhold Adjustments    | 1                               |                                 |                                  |
|  |                                 |                                 |                                  |
| Subtotal Hospital, Medical, MH&SAS, CHOICES  | 105,209,020                     | 105,209,020                     | 421,655,700                      |
| 1 500  |                                 |                                 |                                  |
| LESS:<br>Net Reinsurance Recoveries Incurred                                       |                                 |                                 |                                  |
| Copayments   |                                 |                                 |                                  |
| Subrogation and Coordination of Benefits   | -                               | -                               | -                                |
| Subtotal Reinsurance, Copay, Subrogation   | -                               | -                               | -                                |
| Total Hospital, Medical, MH&SAS<br>Administration:                                 | 105,209,020                     | 105,209,020                     | 421,655,700                      |
| Compensation   | 4,654,269                       | 4,654,269                       | 19,892,290                       |
| Direct and Allocated Admin expenses  | 7,480,063                       | 7,480,063                       | 29,456,720                       |
| Marketing  | 19,095                          | 19,095                          | 124,392                          |
| Interest Expense   | 7 627 066                       | 7 627 066                       | -                                |
| Premium Tax Expense<br>Occupancy, Depreciation, and Amortization                   | 7,637,066<br>116,939            | 7,637,066<br>116,939            | 33,592,507<br>825,547            |
| Other Administration - Write-Ins   | 8,218,070                       | 8,218,070                       | 2,716,001                        |
| Total Administration Expenses  | 28,125,502                      | 28,125,502                      | 86,607,458                       |
| Total Expenses   | 133,334,522                     | 133,334,522                     | 508,263,158                      |

|  | 20,120,002  | 20,120,002  | 00,007,400  |
|--|-------------|-------------|-------------|
| Total Expenses                           | 133,334,522 | 133,334,522 | 508,263,158 |
| Extraordinary Item                       | -           | -           | -           |
| Provision for Income Tax                 | 1,625,685   | 1,625,685   | 18,590,418  |
| Net Income (Loss)                        | (2,017,138) | (2,017,138) | 38,431,932  |
| Write-Ins for Other Revenues             |             |             |             |
| HIF Reimbursement                        | 2,480,945   | 2,480,945   | -           |
| ASO for ECF                              | 358,235     | 358,235     | 1,242,281   |
| Total Other Revenues                     | 2,839,180   | 2,839,180   | 1,242,281   |
| Write-Ins for Other Medical and Hospital |             |             |             |
| Total Other Medical and Hospital         |             | <u> </u>    | -           |
| Write-Ins for Other MH & SS              |             |             |             |
| Total Other MH & SS                      |             | -<br>-      | -           |
| Write-Ins for Other Administration       |             |             |             |
| ACA Health Insurer Fee                   | 7,444,291   | 7,444,291   | -           |
| Claims Adjustment Expense                | (96,136)    | (96,136)    | (1,006,120) |
| DME/Vision Network Admin Fees            | -           | -           | 235,464     |
| External Labor Services                  | 420,958     | 420,958     | 1,409,557   |
| Printing                                 | 86,569      | 86,569      | 415,057     |
| Implementation Fee                       | -           |             | -           |
| Mailings                                 | 60,623      | 60,623      | 295,666     |
| Bad Debt                                 | 30,264      | 30,264      | 180,483     |
| Telecommunication                        | 68,848      | 68,848      | 255,379     |
| Travel                                   | 127,978     | 127,978     | 548,482     |
| Liquidated Damages                       | 13,300      | 13,300      | 118,500     |
| Other Administration < \$175,000 YTD     | 61,375      | 61,375      | 263,533     |
| Total Other Administration               | 8,218,070   | 8,218,070   | 2,716,001   |

#### AMERIGROUP Tennessee, Inc. - West Region Report 2A For the Period Ending 03/31/18

| For the Period Ending 03/31/18   |                           |                                  |                                  |
|--|---------------------------|----------------------------------|----------------------------------|
| Member Months  | Current Period<br>344,942 | Year-To-Date Total<br>344,942    | Previous Year Total<br>1,444,949 |
| Revenues:  |                           | •••,••=                          | .,,                              |
| TennCare Capitation  | 108,878,774               | 108,878,774                      | 462,090,561                      |
| Investment   | 901,707                   | 901,707                          | 3,675,771                        |
| Other Revenues Total Revenues  | 2,444,578<br>112,225,059  | <u>2,444,578</u><br>112,225,059  | <u>1,154,443</u><br>466,920,775  |
| Estimated Expenses:  |                           | 112,220,000                      | 400,020,110                      |
| Hospital and Medical (w/o Mental Health)   |                           |                                  |                                  |
| Capitated Physician Services   |                           |                                  | -                                |
| Fee-for Service Physician Services   | 20,349,916                | 20,349,916                       | 93,025,708                       |
| Inpatient Hospital Services<br>Outpatient Hospital Services                              | 14,042,454<br>3,621,981   | 14,042,454<br>3,621,981          | 62,545,094<br>18,269,912         |
| Emergency Room Services  | 4,751,688                 | 4,751,688                        | 22,829,500                       |
| Dental Services  | -                         | -                                | -                                |
| Vision Services  | 243,828                   | 243,828                          | 1,132,911                        |
| Pharmacy Services  | - 1 200 959               | - 1 200 959                      | -                                |
| Home Health Services<br>Chiropractic Services  | 1,209,858                 | 1,209,858                        | 5,096,089                        |
| Radiology Services   | 1,908,437                 | 1,908,437                        | 9,234,709                        |
| Laboratory Services  | 1,116,208                 | 1,116,208                        | 5,228,168                        |
| Durable Medical Equipment Services   | 543,339                   | 543,339                          | 2,168,075                        |
| Transportation Services  | 2,513,366                 | 2,513,366                        | 11,379,687                       |
| Outside Referrals<br>Occupancy, Depreciation and Amortization                            |                           |                                  | -                                |
| Other Medical and Hospital Services - Write-Ins  |                           | -                                |                                  |
| Subtotal Medical and Hospital  | 50,301,075                | 50,301,075                       | 230,909,853                      |
|  |                           |                                  |                                  |
| Mental Health and Substance Abuse Services   | 0.000.070                 | 0.000.070                        | 0.440.447                        |
| Inpatient Psychiatric Facility Services<br>Inpatient Substance Abuse Treatment and Detox | 2,893,873<br>723,046      | 2,893,873<br>723,046             | 9,418,447<br>5,118,780           |
| Outpatient Mental Health Services  | 1,647,736                 | 1,647,736                        | 4,281,821                        |
| Outpatient Substance Abuse Treatment and Detox   | 90,275                    | 90,275                           | 3,113,324                        |
| Housing/Residential Treatment  | 713,766                   | 713,766                          | 2,917,291                        |
| Specialized Crisis Services  | 277,576                   | 277,576                          | 1,300,584                        |
| Psychiatric Rehab and Support Services<br>Case Management                                | 494,405<br>1,768,384      | 494,405<br>1,768,384             | 2,184,334<br>6,729,159           |
| Forensics  | - 1,700,304               |                                  |                                  |
| Other Judicial   |                           | -                                | -                                |
| Pharmacy   |                           |                                  | -                                |
| Lab Services   |                           |                                  | -                                |
| Transportation<br>Occupancy, Depreciation and Amortization                               |                           |                                  |                                  |
| Other Mental Health and Substance Abuse Services   |                           | -                                | -                                |
| PCP and Specialist Services  | -                         | -                                | -                                |
| Other Mental Health Services - Write-Ins   | -                         | -                                | -                                |
| Subtotal MH&SAS  | 8,609,061                 | 8,609,061                        | 35,063,740                       |
| CHOICES  |                           |                                  |                                  |
| Nursing Facility Care  | 21,589,303                | 21,589,303                       | 94,726,559                       |
| HCBS Services  | 3,870,027                 | 3,870,027                        | 17,009,280                       |
| Subtotal CHOICES   | 25,459,330                | 25,459,330                       | 111,735,839                      |
| Value Based Payouts  |                           |                                  | 2,319                            |
| Value Based Recoveries   |                           |                                  | - 2,019                          |
| Other Medical Incentive Pool and Withhold Adjustments                                    |                           | -                                |                                  |
| Subtotal Hospital, Medical, MH&SAS, CHOICES  | 84,369,466                | 84,369,466                       | 377,711,751                      |
|  | 04,309,400                | 04,009,400                       | 577,711,751                      |
| LESS:  |                           |                                  |                                  |
| Net Reinsurance Recoveries Incurred  |                           |                                  | -                                |
| Copayments<br>Subrogation and Coordination of Benefits                                   |                           |                                  | -                                |
| Subtotal Reinsurance, Copay, Subrogation   | -                         | -                                |                                  |
| Total Hospital, Medical, MH&SAS  | 84,369,466                | 84,369,466                       | 377,711,751                      |
| Administration:  |                           |                                  |                                  |
| Compensation   | 4,032,434                 | 4,032,434                        | 16,990,849                       |
| Direct and Allocated Admin expenses  | 6,127,470                 | 6,127,470                        | 24,248,187                       |
| Marketing<br>Interest Expense  | 17,442                    | 17,442                           | 115,383                          |
| Premium Tax Expense  | 6,451,533                 | 6,451,533                        | 27,757,587                       |
| Occupancy, Depreciation, and Amortization  | 102,011                   | 102,011                          | 528,242                          |
| Other Administration - Write-Ins   | 7,218,492                 | 7,218,492                        | 3,204,737                        |
| Total Administration Expenses  | 23,949,382<br>108,318,848 | <u>23,949,382</u><br>108,318,848 | 72,844,985<br>450,556,736        |
| Total Expenses<br>Extraordinary Item   | 100,310,048               | 100,310,040                      | 400,000,700                      |

| Occupancy, Depreciation, and Amortization | 102,011     | 102,011     | 528,242     |
|---|-------------|-------------|-------------|
| Other Administration - Write-Ins          | 7,218,492   | 7,218,492   | 3,204,737   |
| Total Administration Expenses             | 23,949,382  | 23,949,382  | 72,844,985  |
| Total Expenses                            | 108,318,848 | 108,318,848 | 450,556,736 |
| Extraordinary Item                        | -           | -           | -           |
| Provision for Income Tax                  | 2,425,462   | 2,425,462   | 5,335,001   |
| Net Income (Loss)                         | 1,480,749   | 1,480,749   | 11,029,038  |
| Write-Ins for Other Revenues              |             |             |             |
| HIF Reimbursement                         | 2,072,766   | 2,072,766   | -           |
| ASO for ECF                               | 371,812     | 371,812     | 1,154,443   |
| Total Other Revenues                      | 2,444,578   | 2,444,578   | 1,154,443   |
| Write-Ins for Other Medical and Hospital  |             |             |             |
| Total Other Medical and Hospital          | -           | -           | -           |
| Write-Ins for Other MH & SS               |             |             |             |
| Total Other MH & SS                       |             |             | -           |
|   |             |             |             |
| Write-Ins for Other Administration        |             |             |             |
| ACA Health Insurer Fee                    | 6,616,357   | 6,616,357   | -           |
| Claims Adjustment Expense                 | (162,516)   | (162,516)   | (185,185)   |
| DME/Vision Network Admin Fees             |             |             | 298,342     |
| External Labor Services                   | 385,776     | 385,776     | 1,235,613   |
| Printing                                  | 72,433      | 72,433      | 383,829     |
| Implementation Fee                        |             |             | -           |
| Mailings                                  | 55,095      | 55,095      | 274,163     |
| Bad Debt                                  | 11,430      | 11,430      | 135,810     |
| Telecommunication                         | 63,449      | 63,449      | 223,210     |
| Travel                                    | 105,955     | 105,955     | 458,475     |
| Liquidated Damages                        | 11,400      | 11,400      | 171,186     |
| Other Administration < \$175,000 YTD      | 59,112      | 59,112      | 209,294     |
| Total Other Administration                | 7,218,492   | 7,218,492   | 3,204,737   |

# **EXHIBIT 2 - ACCIDENT AND HEALTH PREMIUMS DUE AND UNPAID**

| 1<br>Name of Debtor   | 2<br>1 - 30 Days | 3<br>31 - 60 Days | 4<br>61 - 90 Days | 5<br>Over 90 Days | 6<br>Nonadmitted | 7<br>Admitted |
|---|------------------|-------------------|-------------------|-------------------|------------------|---------------|
| 0199999 Total individuals   |                  |                   |                   | ,                 |                  |               |
| Group Subscribers:  |                  |                   |                   |                   |                  |               |
| 0299997. Group subscriber subtotal                                    | 0                | 0                 | 0                 | 0                 | 0                | 0             |
| 0299998. Premiums due and unpaid not individually listed              |                  |                   |                   |                   |                  |               |
| 0299999. Total group  | 0                | 0                 | 0                 | 0                 | 0                | 0             |
| 0399999. Premiums due and unpaid from Medicare entities               | 403,692          | 28,166            | 8,633             | 46,994            |                  | 487,485       |
| 0499999. Premiums due and unpaid from Medicaid entities               | 15,407,495       | 0                 | 0                 | 0                 |                  | 15,407,495    |
|   |                  |                   |                   |                   |                  |               |
|   |                  |                   |                   |                   |                  |               |
|   |                  |                   |                   |                   |                  |               |
|   |                  |                   |                   |                   |                  |               |
|   |                  |                   |                   |                   |                  |               |
|   |                  |                   |                   |                   |                  |               |
|   |                  |                   |                   |                   |                  |               |
|   |                  |                   |                   |                   |                  |               |
|   |                  |                   |                   |                   |                  |               |
|   |                  |                   |                   |                   |                  |               |
|   |                  |                   |                   |                   |                  |               |
|   | -  +             |                   |                   |                   |                  |               |
|   | -                |                   |                   |                   |                  |               |
|   |                  |                   |                   |                   |                  |               |
|   |                  |                   |                   |                   |                  |               |
| 0599999 Accident and health premiums due and unpaid (Page 2, Line 15) | 15,811,187       | 28,166            | 8,633             | 46,994            | 0                | 15,894,980    |

# **EXHIBIT 3 - HEALTH CARE RECEIVABLES**

| 1   | 2           | 3            | 4            | 5            | 6           | 7         |
|---|-------------|--------------|--------------|--------------|-------------|-----------|
| Name of Debtor  | 1 - 30 Days | 31 - 60 Days | 61 - 90 Days | Over 90 Days | Nonadmitted | Admitted  |
| Express Scripts   |             |              | 1,844,410    |              |             | 3,807,359 |
| CVS Caremark  |             |              |              |              |             |           |
| 0199998. Aggregate Pharmaceutical Rebate Receivables Not Individually Listed  |             |              |              |              |             |           |
| 0199999. Total Pharmaceutical Rebate Receivables                              | 1,962,949   | 0            | 1,844,410    | 276,370      | 276,370     | 3,807,359 |
| 0299998. Aggregate Claim Overpayment Receivables Not Individually Listed      | 1,427,960   | 303,421      | 525,901      | 1,303,365    | 3,560,648   |           |
| 0299999. Total Claim Overpayment Receivables                                  | 1,427,960   | 303,421      | 525,901      | 1,303,365    | 3,560,648   | 0         |
| 0399998. Aggregate Loans and Advances to Providers Not Individually Listed    |             |              |              | 200,000      | 200,000     |           |
| 0399999. Total Loans and Advances to Providers                                | 0           | 0            | 0            | 200,000      | 200,000     | 0         |
| 0499998. Aggregate Capitation Arrangement Receivables Not Individually Listed |             |              |              |              |             |           |
| 0499999. Total Capitation Arrangement Receivables                             | 0           | 0            | 0            | 0            | 0           | 0         |
| 0599998. Aggregate Risk Sharing Receivables Not Individually Listed           |             |              |              |              |             |           |
| 0599999. Total Risk Sharing Receivables                                       | 0           | 0            | 0            | 0            | 0           | 0         |
| 0699998. Aggregate Other Receivables Not Individually Listed                  | 2,087,598   | 372,659      |              |              | 2,460,256   |           |
| 0699999. Total Other Receivables  | 2,087,598   | 372,659      | 0            | 0            | 2,460,256   | 0         |
|   |             |              |              |              |             |           |
|   |             |              |              |              |             |           |
|   |             |              |              |              |             |           |
|   |             |              |              |              |             |           |
|   |             |              |              |              |             |           |
|   |             |              |              |              |             |           |
| 0799999 Gross health care receivables   | 5,478,507   | 676,080      | 2,370,311    | 1,779,735    | 6,497,274   | 3,807,359 |

# **EXHIBIT 5 - AMOUNTS DUE FROM PARENT, SUBSIDIARIES AND AFFILIATES**

| 1   | 2         | 3            | 4          | 5            | 6           | Admitted     |                  |
|---|-----------|--------------|------------|--------------|-------------|--------------|------------------|
| Name of Affiliate                               | 1 30 Dave | 31 60 Dave   | 61 00 Dave | Over 90 Dave | Nonadmitted | 7<br>Current | 8<br>Non-Current |
|   |           | 51 - 00 Davs | 01-30 Davs |              | Nonaumilieu | 0 Ourrent    | Non-Current      |
| 0199999 Total - Individually listed receivables |           |              |            |              |             | 0            |                  |
| 0299999 Receivables not individually listed     |           |              |            |              |             | 0            |                  |
| 0399999 Total gross amounts receivable          | 0         |              |            |              |             | 0            |                  |