QUARTERLY STATEMENT

OF THE

AMERIGROUP Tennessee, Inc.

of

Nashville

in the state of

Tennessee

TO THE

Insurance Department


OF THE STATE OF

Tennessee

FOR THE QUARTER ENDED June 30, 2018

HEALTH

2018



HEALTH QUARTERLY STATEMENT

AS OF JUNE 30, 2018

OF THE CONDITION AND AFFAIRS OF THE

AMERIGROUP Tennessee, Inc.

NAIC	Group Code 0671 0671 NAIC Compan	y Code <u>12941</u> Employer's I	D Number 20-4776597
Organized under the Laws of		, State of Domicile or Port of E	ntry TN
Country of Domicile	United Sta	tes of America	
Licensed as business type:	Health Mainter	nance Organization	
Is HMO Federally Qualified? Y	es[]No[X]		
Incorporated/Organized	04/26/2006	Commenced Business	04/01/2007
Statutory Home Office		- (z	Nashville , TN, US 37214
	(Street and Number)	(City or	Town, State, Country and Zip Code)
Main Administrative Office	4425 Cor	poration Lane	
	The state with state fight states and states	ind Number)	
ter and the second s	ginia Beach , VA, US 23462	/	757-490-6900 ea Code) (Telephone Number)
100	own, State, Country and Zip Code)		
Mail Address	4425 Corporation Lane		rginia Beach , VA, US 23462
	(Street and Number or P.O. Box)	(City or	Town, State, Country and Zip Code)
Primary Location of Books and I		poration Lane	
10-		ind Number)	757-490-6900
A- Colorise	ginia Beach , VA, US 23462 own, State, Country and Zip Code)	'(Ar	ea Code) (Telephone Number)
	onn, olaid, dobhny ana Ep dobdy	(* *	
Internet Website Address	www.am	erigroup.com	
Statutory Statement Contact	Bette Lou Gronseth		757-518-3638
Bott	(Name) e.Gronseth@amerigroup.com		(Area Code) (Telephone Number) 757-557-6742
	(E-mail Address)		(FAX Number)
	OF	ICERS	
Chairperson	Charles Brian Shipp	Vice President/Assistant Secretary	Jack Louis Young
	Edna Laverne Willingham #	Secretary	
Vincent Edward Sc		THER Noble, Assistant Treasurer	
	DIRECTORS	OR TRUSTEES	
Carter Alle		Irene Kelaghan	Charles Brian Shipp
Edna Laverne \	Villingham #		
State of	Tennessee SS:		

The officers of this reporting entity being duly sworn, each depose and say that they are the described officers of said reporting entity, and that on the reporting period stated above, all of the herein described assets were the absolute property of the said reporting entity, free and clear from any liens or claims thereon, except as herein stated, and that this statement, together with related exhibits, schedules and explanations therein contained, annexed or referred to, is a full and true statement of all the assets and liabilities and of the in accordance with the NAIC Annual Statement Instructions and Accounting Practices and Procedures manual except to the extent that: (1) state law may differ: or, (2) that state rules or regulations require differences in reporting not related to accounting practices and procedures, according to the best of their information, knowledge and belief, respectively. Furthermore, the scope of this attestation by the described officers also includes the related corresponding electronic filing with the NAIC, when required, that is an exact copy (except for formatting differences due to electronic filing) of the enclosed statement. The electronic filing may be requested by various regulators in lieu of or in addition

to the enclosed statement. 2 Edna Laverne Willingham Vincent Edward Scher an Kiefer Kathi President/CEO Treasurer Secretary a. Is this an original filing? Yes [X] No [] Subscribed and TE D. SAMUAR orn to before me this b. If no. 2018 lay of 1. State the amendment number 2 Date filed 3 Number of pages attached TE. NO. PUBLI NOSON COM

SSION EXPIRES 13



Amerigroup Tennessee, Inc.

Statement of Actuarial Opinion

This Opinion is	X U	nqualified	Qualifie	d	□ Adverse		
Identification Section	on	Prescribe Only	ed Wording	I Prescribed with Additiona	d Wording al Wording		evised Wording
Scope Section	☑ Prescribed Wording □ Prescribed Wording □ R Only with Additional Wording		evised Wording				
Reliance Section		Prescrib Only			Prescribed Wording with Additional Wording		evised Wording
Opinion Section		Prescribe Only	ed Wording	Prescribed with Additional	U	⊠ R	evised Wording
Relevant Comment	s					🗵 Re	vised Wording
The Actuarial Memorandum includes "Deviation from Standard" wording regarding conformity with an Actuarial Standard of Practice							

Identification

I, Kecia Rockoff, Director & Actuary III, am an employee of Anthem Inc., and a member of the American Academy of Actuaries. I was appointed on November 01, 2017 in accordance with the requirements of the annual statement instructions for Amerigroup Tennessee, Inc., a subsidiary of Anthem, Inc. I meet the Academy qualification standards for rendering the opinion.

Scope

I have examined the assumptions and methods used in determining loss reserves, actuarial liabilities and related items listed below, as shown in the quarterly statement of the organization as prepared for filing with state regulatory officials, as of June 30, 2018:

A. Claims unpaid (Page 3, Line 1)	\$120,626,795
B. Accrued medical incentive pool and bonus payments (Page 3, Line 2)	\$1,645,188
C. Unpaid claims adjustment expenses (Page 3, Line 3)	\$3,440,165
D. Aggregate health policy reserves (Page 3, Line 4) including unearned	
premium reserves, premium deficiency reserves and additional policy	
reserves from the Underwriting and Investment Exhibit - Part 2D	\$43,045,535
E. Aggregate life policy reserves (Page 3, Line 5)	\$0
F. Property/casualty unearned premium reserves (Page 3, Line 6)	\$0
G. Aggregate health claim reserves (Page 3, Line 7)	\$0

H. Any other loss reserves, actuarial liabilities, or related items presented as liabilities in the quarterly statement

Not Applicable

I. Specified actuarial items presented as assets in the quarterly statement	
1. Portion of RX Rebate Receivables (part of Page 2; Line 24; Column 1)	\$811,305
2. Portion of AR CMS - Medicare Final Sweep (part of Page 2; Line 15.3)	\$249,409

3. Portion of AR CMS - Medicare Mid Year Sweep (part of Page 2; Line 15.3) \$540,043

Reliance

In forming my opinion on Unearned Premium Reserves (part of Aggregate Health Policy Reserves) and Legal Claim Reserves (part of Unpaid Claims), I relied upon data prepared by Vince Scher, Staff VP Investment Programs & Treasurer, and Michelle Rothenberg-Williams, Managing Assoc Gen Counsel, Sr., Litigation, Anthem Inc. as certified in the attached statements. I evaluated that data for reasonableness and consistency.

In other respects, my examination included such review of the actuarial assumptions and actuarial methods and of the underlying basic liability records and such tests of the actuarial calculations as I considered necessary. I also reconciled the underlying basic liability records to the Underwriting and Investment Exhibit, Analysis of Claims Unpaid of the company's current quarterly statement.

Opinion

In my opinion, the amounts carried in the balance sheet on account of the items identified above:

- A. Are in accordance with accepted actuarial standards consistently applied and are fairly stated in accordance with sound actuarial principles;
- B. Are based on actuarial assumptions relevant to contract provisions and appropriate to the purpose for which the statement was prepared;
- C. Meet the requirements of the Insurance Laws and regulations of the state of Tennessee, and are at least as great as the minimum aggregate amounts required by the state in which this statement is filed;
- D. Make a good and sufficient provision for all unpaid claims and other actuarial liabilities of the organization under the terms of its contracts and agreements;
- E. Are computed on the basis of assumptions and methods consistent with those used in computing the corresponding items in the annual statement of the preceding year-end; and
- F. Include appropriate provision for all actuarial items that ought to be established.

The Underwriting and Investment Exhibit, Analysis of Claims Unpaid was reviewed for reasonableness and consistency with the applicable Actuarial Standards of Practice.

Actuarial methods, considerations, and analyses used in forming my opinion conform to the relevant Standards of Practice as promulgated from time to time by the Actuarial Standards Board, which standards form the basis of this statement of opinion.

Relevant Comments

The liabilities being valued are mainly short term in nature, have no investment income or interest component, are not discounted for interest, and do not fluctuate with changes in the interest rate environment. As a result, no asset adequacy analysis was performed.

Historical claim payment patterns, which form the basis for the majority of the claims unpaid estimate, were analyzed net of claim recoveries, and I am satisfied that this treatment is reasonable based on past experience, current and reasonably anticipated activities.

My review also included consideration of incentive contracts with service providers and the effect on the reserves. I have not reviewed the financial position of any party related by contract to the Company, including those under a capitation agreement with the Company. I have relied on the opinion of the Company that such parties are in a financial position to meet all liabilities resulting from such contracts.

This opinion has been prepared solely for the Board and management of the Company for filing with insurance regulatory agencies of states in which the Company is licensed.

Kecia Rockoff, FSA, MAAA Anthem, Inc. 4170 Ashford Dunwoody Road NE Ste. 100 Atlanta, GA 30319 (470) 591-5871 kecia.rockoff@anthem.com August 13, 2018

	Að	SETS				
	Current Statement Date					
		1 Assets	2 Nonadmitted Assets	3 Net Admitted Assets (Cols. 1 - 2)	December 31 Prior Year Net Admitted Assets	
1.	Bonds	462.047.052	0	, ,	459.038.226	
		,,,,,,,,,		,,		
	2.1 Preferred stocks			0	0	
	2.2 Common stocks				0	
	Mortgage loans on real estate:				0	
э.				0	0	
	3.1 First liens					
				0	0	
	4.1 Properties occupied by the company (less \$					
	,			0	0	
	4.2 Properties held for the production of income (less			_	_	
	\$			0	0	
	4.3 Properties held for sale (less \$					
	encumbrances)			0	0	
5.	Cash (\$4,088,066), cash equivalents					
	(\$1,071,730) and short-term					
	investments (\$)				(8,613,434	
6.	Contract loans (including \$ premium notes)				0	
	Derivatives				0	
8.	Other invested assets					
-	Receivables for securities					
	Securities lending reinvested collateral assets					
	Aggregate write-ins for invested assets					
	Subtotals, cash and invested assets (Lines 1 to 11)					
			0		450,470,560	
13.	Title plants less \$ charged off (for Title insurers					
	only)					
	Investment income due and accrued	4,559,830	0	4,559,830	4,582,947	
-	Premiums and considerations:				_	
	15.1 Uncollected premiums and agents' balances in the course of collection		0	23, 182, 508	7,014,288	
	15.2 Deferred premiums, agents' balances and installments booked but					
	deferred and not yet due (including \$					
	earned but unbilled premiums)			0	0	
	15.3 Accrued retrospective premiums (\$					
	contracts subject to redetermination (\$4,601,811)	4,601,811	0	4,601,811		
16.	Reinsurance:					
	16.1 Amounts recoverable from reinsurers			0	0	
	16.2 Funds held by or deposited with reinsured companies			0	0	
	16.3 Other amounts receivable under reinsurance contracts				0	
17.	Amounts receivable relating to uninsured plans		0			
	Current federal and foreign income tax recoverable and interest thereon					
	Net deferred tax asset					
	Guaranty funds receivable or on deposit					
20.	Electronic data processing equipment and software				0	
	Furniture and equipment, including health care delivery assets				0	
<u>۲</u> ۱.	(\$	2 000 005	2 000 005	•	0	
	Net adjustment in assets and liabilities due to foreign exchange rates					
	Receivables from parent, subsidiaries and affiliates				0	
	Health care (\$					
	Aggregate write-ins for other than invested assets	742,651		0	0	
26.	Total assets excluding Separate Accounts, Segregated Accounts and Protected Cell Accounts (Lines 12 to 25)	550 250 708	8 784 452	541 466 346	488 911 405	
27.	From Separate Accounts, Segregated Accounts and Protected Cell		0,704,432			
					0	
28.	Total (Lines 26 and 27)	550,250,798	8,784,452	541,466,346	488,911,405	
	DETAILS OF WRITE-INS					
1101.						
1102.						
1103.						
1198.	Summary of remaining write-ins for Line 11 from overflow page	0	0	0	0	
1199.	Totals (Lines 1101 through 1103 plus 1198)(Line 11 above)	0			0	
2501.	Prepaid Expenses-			0	0	
2502.	· · ·					
2502.						
	Summary of remaining write-ins for Line 25 from overflow page				0	
2598.						

ASSETS

LIABILITIES, CAPITAL AND SURPLUS

			Current Period		Prior Year
		1	2	3	4
		Covered	Uncovered	Total	Total
1.	Claims unpaid (less \$ reinsurance ceded)				
2.	Accrued medical incentive pool and bonus amounts		0		2,803,108
3.	Unpaid claims adjustment expenses	3,440,165		3,440,165	3,994,876
4.	Aggregate health policy reserves, including the liability of				
	\$ for medical loss ratio rebate per the Public				
	Health Service Act				
5.	Aggregate life policy reserves			0	0
6.	Property/casualty unearned premium reserve			0	0
7.	Aggregate health claim reserves			0	0
8.	Premiums received in advance				
9.	General expenses due or accrued				5, 195, 764
10.1	Current federal and foreign income tax payable and interest thereon				
	(including \$ on realized gains (losses))	4,858,241		4,858,241	
10.2	Net deferred tax liability			0	0
11.	Ceded reinsurance premiums payable			0	0
12.	Amounts withheld or retained for the account of others			0	0
13.	Remittances and items not allocated			2,294,654	4,554,510
14.	Borrowed money (including \$ current) and				
	interest thereon \$ (including				
	\$ current)			0	0
15.	Amounts due to parent, subsidiaries and affiliates			74,306,144	
16.	Derivatives			0	0
17.	Payable for securities	3, 100,000		3, 100,000	0
18.	Payable for securities lending				0
19.	Funds held under reinsurance treaties (with \$				
	authorized reinsurers, \$0 unauthorized				
	reinsurers and \$0 certified reinsurers)			0	0
20.	Reinsurance in unauthorized and certified (\$				
	companies				0
21.	Net adjustments in assets and liabilities due to foreign exchange rates				0
22.	Liability for amounts held under uninsured plans				
23.	Aggregate write-ins for other liabilities (including \$				
	current)				
24.	Total liabilities (Lines 1 to 23)		0		
25.	Aggregate write-ins for special surplus funds	XXX			
26.	Common capital stock				
27.	Preferred capital stock				
28.	Gross paid in and contributed surplus				
29.	Surplus notes				
30.	Aggregate write-ins for other than special surplus funds	XXX			0
31.	Unassigned funds (surplus)	XXX	XXX		
32.	Less treasury stock, at cost:				
	32.1 shares common (value included in Line 26				
	\$	XXX	XXX		
	32.2 shares preferred (value included in Line 27				
	\$	XXX			
33.	Total capital and surplus (Lines 25 to 31 minus Line 32)	XXX	XXX		
34.	Total liabilities, capital and surplus (Lines 24 and 33)	XXX	XXX	541,466,346	488,911,405
	DETAILS OF WRITE-INS				
2301.	Accrued Premium Tax				
2302.	Other Premium Liability	7,532,401		7,532,401	
2303.	Escheat Liability	1,116,507		1,116,507	1,005,348
2398.	Summary of remaining write-ins for Line 23 from overflow page		0		
2399.	Totals (Lines 2301 through 2303 plus 2398)(Line 23 above)	37,034,598	0	37,034,598	40,035,129
2501.	Estimated ACA Health Insurer fee	XXX	xxx	0	
2502.					
2503.					
2598.	Summary of remaining write-ins for Line 25 from overflow page		XXX	0	0
2599.	Totals (Lines 2501 through 2503 plus 2598)(Line 25 above)	XXX	XXX	0	29,571,438
3001.					
3002.					
3003.		XXX			
3098.	Summary of remaining write-ins for Line 30 from overflow page				0
1	Totals (Lines 3001 through 3003 plus 3098)(Line 30 above)	XXX	XXX	0	0

STATEMENT OF REVENUE AND EXPENSES

		Current To D		Prior Year To Date	Prior Year Ended December 31	
		1 Uncovered	2 Total	3 Total	4 Total	
1.	Member Months					
2.	Net premium income (including \$ non-health		, ,,,	,- , -	· · · · · · · · · · · · · · · · · · ·	
	premium income)				1,743,829,063	
3.	Change in unearned premium reserves and reserve for rate credits		(4,556,188)			
4.	Fee-for-service (net of \$					
5.	Risk revenue	XXX				
6.	Aggregate write-ins for other health care related revenues			0	0	
7.	Aggregate write-ins for other non-health revenues			0 .	0	
8.	Total revenues (Lines 2 to 7)	XXX			1,777,324,747	
	Hospital and Medical:					
9.	Hospital/medical benefits				1,033,035,725	
10.	Other professional services			111,491,369		
11.	Outside referrals					
12.	Emergency room and out-of-area			68,147,040		
13.	Prescription drugs					
14.	Aggregate write-ins for other hospital and medical				0	
15.	Incentive pool, withhold adjustments and bonus amounts			2,388,373	5,292,927	
16.	Subtotal (Lines 9 to 15)	0			1,433,884,490	
	Less:					
17.	Net reinsurance recoveries					
18.	Total hospital and medical (Lines 16 minus 17)	0			1,433,884,490	
19.	Non-health claims (net)					
20.	Claims adjustment expenses, including \$46, 162,011 cost					
	containment expenses					
21.	General administrative expenses		105 , 188 , 204	80,525,106		
22.	Increase in reserves for life and accident and health contracts					
	(including \$ increase in reserves for life only)				0	
23.	Total underwriting deductions (Lines 18 through 22)				1,709,342,418	
24.	Net underwriting gain or (loss) (Lines 8 minus 23)					
25.	Net investment income earned		8,136,606	7,205,249		
26.	Net realized capital gains (losses) less capital gains tax of					
	\$					
27.	Net investment gains (losses) (Lines 25 plus 26)	0	9,294,532	7,254,658		
28.	Net gain or (loss) from agents' or premium balances charged off [(amount					
	recovered \$)					
	(**************************************		(1,618)			
29.	Aggregate write-ins for other income or expenses	0	0	0	0	
30.	Net income or (loss) after capital gains tax and before all other federal income taxes (Lines 24 plus 27 plus 28 plus 29)	~~~~		16 920 167		
21				6,045,397	100 704	
31. 32.	Net income (loss) (Lines 30 minus 31)	XXX XXX	11,735,655	10,784,770	27, 199, 734 56, 229, 959	
32.	DETAILS OF WRITE-INS	~~~	11,755,055	10,704,770	50,223,353	
0601		2007				
0601.						
0602.						
0603.						
0698.	Summary of remaining write-ins for Line 6 from overflow page	XXX		0	0	
0699.	Totals (Lines 0601 through 0603 plus 0698)(Line 6 above)	XXX	0	0	0	
0701.		XXX				
0702.		XXX				
0703.		XXX				
0798.	Summary of remaining write-ins for Line 7 from overflow page	XXX	0	0	0	
0799.	Totals (Lines 0701 through 0703 plus 0798)(Line 7 above)	XXX	0	0	0	
1401.	DME, Home Health Care, Ambulance, and Other LTSS					
1402.						
1403						
1498.	Summary of remaining write-ins for Line 14 from overflow page	0	0	0	0	
1499.	Totals (Lines 1401 through 1403 plus 1498)(Line 14 above)	0	0	16,025	0	
2901.		, , , , , , , , , , , , , , , , , , ,	ĭ	10,020	0	
2901.						
2903						
2998.	Summary of remaining write-ins for Line 29 from overflow page	_	0	~	^	

STATEMENT OF REVENUE AND EXPENSES (Continued)

1	STATEMENT OF REVENUE AND EA			3
		Current Year to Date	Prior Year to Date	Prior Year Ended December 31
	CAPITAL AND SURPLUS ACCOUNT			
33.	Capital and surplus prior reporting year	233, 172, 332		
34.	Net income or (loss) from Line 32	11,735,655		
35.	Change in valuation basis of aggregate policy and claim reserves			
36.	Change in net unrealized capital gains (losses) less capital gains tax of \$(500,874)	(1,884,238)		
37.	Change in net unrealized foreign exchange capital gain or (loss)			
38.	Change in net deferred income tax	(219,946)		
39.	Change in nonadmitted assets			3,599,045
40	Change in unauthorized and certified reinsurance	0	0	0
41.	Change in treasury stock	0	0	0
42.	Change in surplus notes	0	0	0
43.	Cumulative effect of changes in accounting principles			
44.	Capital Changes:			
	44.1 Paid in	0	0	0
	44.2 Transferred from surplus (Stock Dividend)	0	0	0
	44.3 Transferred to surplus			
45.	Surplus adjustments:			
	45.1 Paid in	0	0	0
	45.2 Transferred to capital (Stock Dividend)			
	45.3 Transferred from capital			
46.	Dividends to stockholders	(55,600,000)		
47.	Aggregate write-ins for gains or (losses) in surplus	0	0	0
48.	Net change in capital & surplus (Lines 34 to 47)	(45,485,591)		
49.	Capital and surplus end of reporting period (Line 33 plus 48)	187,686,741	190,479,457	233, 172, 332
	DETAILS OF WRITE-INS			
4701.				
4702.				
4703.				
4798.	Summary of remaining write-ins for Line 47 from overflow page	0	0	0
4799.	Totals (Lines 4701 through 4703 plus 4798)(Line 47 above)	0	0	0

CASH FLOW

	CASITIEON	1	2	3
		Current Year To Date	Prior Year To Date	Prior Year Ended December 31
	Cash from Operations			
1.	Premiums collected net of reinsurance			1,748,233,894
2.	Net investment income		8,230,925	
3.	Miscellaneous income	0	0	0
4.	Total (Lines 1 to 3)	. 893,402,626	886,441,954	1,765,603,865
5.	Benefit and loss related payments			1,482,460,458
6.	Net transfers to Separate Accounts, Segregated Accounts and Protected Cell Accounts			
7.	Commissions, expenses paid and aggregate write-ins for deductions			
8.	Dividends paid to policyholders			
9.	Federal and foreign income taxes paid (recovered) net of \$(1,973) tax on capital			
	gains (losses)	9,209,705	10,050,433	23,510,805
10.	Total (Lines 5 through 9)	870,425,536	924,342,878	1,794,101,890
11.	Net cash from operations (Line 4 minus Line 10)	22,977,090	(37,900,925)	(28,498,026
	Cash from Investments			
12.	Proceeds from investments sold, matured or repaid:			
	12.1 Bonds	78 637 065	49 101 158	96 625 866
	12.2 Stocks			
	12.2 Stocks			0
	12.4 Real estate			
	12.5 Other invested assets		0 .	
	12.5 Other invested assets			
				0
	12.7 Miscellaneous proceeds		0	29,435,557
	12.8 Total investment proceeds (Lines 12.1 to 12.7)			126,061,423
13.	Cost of investments acquired (long-term only):			
	13.1 Bonds		105,913,244	
	13.2 Stocks	0	0	0
	13.3 Mortgage loans	0	0	0
	13.4 Real estate	0	0	0
	13.5 Other invested assets	0	0	0
	13.6 Miscellaneous applications	24,380,906	11,883,854	51,794
	13.7 Total investments acquired (Lines 13.1 to 13.6)	108,896,920	117,797,098	163,210,722
14.	Net increase (or decrease) in contract loans and premium notes	0	0	0
15.	Net cash from investments (Line 12.8 minus Line 13.7 and Line 14)	(27,108,061)	(68,695,940)	(37, 149, 299
	Cash from Financing and Miscellaneous Sources			
16.	Cash provided (applied):			
	16.1 Surplus notes, capital notes	0	0	0
	16.2 Capital and paid in surplus, less treasury stock	0	0	0
	16.3 Borrowed funds		0	0
	16.4 Net deposits on deposit-type contracts and other insurance liabilities		0	0
	16.5 Dividends to stockholders		0	0
	16.6 Other cash provided (applied)	73,504,201	36,274,526	(12,395,174
17.	Net cash from financing and miscellaneous sources (Line 16.1 through Line 16.4 minus Line 16.5			
	plus Line 16.6)	17,904,201	36,274,526	(12,395,174
40	RECONCILIATION OF CASH, CASH EQUIVALENTS AND SHORT-TERM INVESTMENTS	10 770 000		(70 040 400
18.	Net change in cash, cash equivalents and short-term investments (Line 11, plus Lines 15 and 17)		(70,322,339)	(78,042,499
19.	Cash, cash equivalents and short-term investments:	(0.0)	00 /00 005	
	19.1 Beginning of year			
	19.2 End of period (Line 18 plus Line 19.1)	5,159,796	(893,274)	(8,613,434
Note: S	upplemental disclosures of cash flow information for non-cash transactions:			
	01. Depreciation			

EXHIBIT OF PREMIUMS, ENROLLMENT AND UTILIZATION

	1	Comprehe (Hospital &	ensive Medical)	4	5	6	7	8	9	10
		2	3	Medicare	Vision	Dental	Federal Employees Health Benefit	Title XVIII	Title XIX	
	Total	Individual	Group	Supplement	Only	Only	Plan	Medicare	Medicaid	Other
Total Members at end of:										
1. Prior Year		0	0	0	0	0	0	10,709	403,111	
2. First Quarter								11,413		
3. Second Quarter										
4. Third Quarter	0									
5. Current Year	0									
6. Current Year Member Months	2,445,388							68,733	2,376,655	
Total Member Ambulatory Encounters for Period:										
7 Physician										
8. Non-Physician	1,981,477							118,191	1,863,286	
9. Total	2,947,192	0	0	0	0	0	0	212,658	2,734,534	
10. Hospital Patient Days Incurred	159,353							12,004	147,349	
11. Number of Inpatient Admissions	26,887							1,830	25,057	
12. Health Premiums Written (a)										
13. Life Premiums Direct	0									
14. Property/Casualty Premiums Written	0									
15. Health Premiums Earned										
16. Property/Casualty Premiums Earned	0									
17. Amount Paid for Provision of Health Care Services								62,324,094		
18. Amount Incurred for Provision of Health Care Services (a) For health premiums written: amount of Medicare Title XVIII exempt from state taxes or f	708,585,890 ees \$							63,090,589	645,495,301	

7

CLAIMS UNPAID AND INCENTIVE POOL, WITHHOLD AND BONUS (Reported and Unreported)

Aging Analysis of Unpaid	Claims		-			
1	2	3	4	5	6	7
Account	1 - 30 Days	31 - 60 Days	61 - 90 Days	91 - 120 Days	Over 120 Days	Total
Claims Unpaid (Reported)						
0299999 Aggregate accounts not individually listed-uncovered						0
0399999 Aggregate accounts not individually listed-covered	51,667,395	427,735	43,520	36,219	777,540	52,952,409
049999 Subtotals	51,667,395	427,735	43,520			52,952,409
0599999 Unreported claims and other claim reserves	01,001,000	121,100	10,020	00,210	,010	67,674,386
0699999 Total amounts withheld						0.,0.1,000
0799999 Total claims unpaid						120,626,795
0899999 Accrued medical incentive pool and bonus amounts						1,645,188
						.,,

UNDERWRITING AND INVESTMENT EXHIBIT

ANALYSIS OF CLAIMS UNPAID - PRIOR YEAR - NET OF REINSURANCE

	Claims Year to	s Paid	Liab End of Curr		5	6
Line of Business	1 On Claims Incurred Prior to January 1 of Current Year	2 On Claims Incurred During the Year	3 On Claims Unpaid Dec. 31 of Prior Year	4 On Claims Incurred During the Year	Claims Incurred in Prior Years (Columns 1 + 3)	Estimated Claim Reserve and Claim Liability December 31 of Prior Year
1. Comprehensive (hospital and medical)					0	(
2. Medicare Supplement					0	(
3. Dental Only					0	(
4. Vision Only					0	(
5. Federal Employees Health Benefits Plan					0	(
6. Title XVIII - Medicare			(703,743)		9,439,962	9,892,566
7 Title XIX - Medicaid					110,590,167	
8. Other health					0	(
9. Health subtotal (Lines 1 to 8)		606, 586, 336	(7,096,435)		120,030,129	
10. Healthcare receivables (a)		6,939,161			1,290,062	(
11. Other non-health					0	(
12. Medical incentive pools and bonus amounts			1, 144, 436		1,824,567	2,803,108
13. Totals (Lines 9-10+11+12)	126,516,633	600,546,510	(5,951,999)	128,223,982	120,564,634	140,749,236

For the purposes of the quarterly interim financial information, it is presumed that the users of the interim financial information have read or have access to the Annual Statement as of December 31, 2017. This presentation addresses only significant events occurring since the last Annual Statement.

1. Summary of Significant Accounting Policies and Going Concern

A. Accounting Practices

The accompanying financial statements of AMERIGROUP Tennessee, Inc. (the "Company") have been prepared in conformity with the National Association of Insurance Commissioners' ("NAIC") *Annual Statement Instructions* and in accordance with accounting practices prescribed by the NAIC *Accounting Practices and Procedures Manual* ("NAIC SAP"), subject to any deviations prescribed or permitted by the Tennessee Department of Commerce and Insurance (the "TDCI").

A reconciliation of the Company's net income and capital and surplus between NAIC SAP and practices prescribed and permitted by the TDCI is shown below:

		SSAP#	F/S Page	F/S Line #	June 30, 2018	December 31, 2017
Net	Income					
(1)	AMERIGROUP Tennessee, Inc. state basis (Page 4, Line 32, Columns 2 & 4)	XXX	XXX	XXX	\$ 11,735,655	\$ 56,229,959
(2)	State Prescribed Practices that is an increase/(decrease) from NAIC SAP:					
(3)	State Permitted Practices that is an increase/(decrease) from NAIC SAP:					
(4)	NAIC SAP (1-2-3=4)	XXX	XXX	XXX	\$ 11,735,655	\$ 56,229,959
Sur	plus					
(5)	AMERIGROUP Tennessee, Inc. state basis (Page 3, Line 33, Columns 3 & 4)	XXX	XXX	XXX	\$ 187,686,741	\$ 233,172,332
(6)	State Prescribed Practices that is an increase/(decrease) from NAIC SAP:					
(7)	State Permitted Practices that is an increase/(decrease) from NAIC SAP:					
(8)	NAIC SAP (5-6-7=8)	XXX	XXX	XXX	\$ 187,686,741	\$ 233,172,332

B. Use of Estimates in the Preparation of the Financial Statements

No significant change.

C. Accounting Policies

(1) - (5) No significant change.

- (6) Loan-backed securities are stated at amortized cost. Pre-payment assumptions for loanbacked securities and structured securities were obtained from broker-dealer survey values or internal estimates. These assumptions are consistent with the current interest rate and economic environment. The retrospective adjustment method is used to value all loan-backed securities. Non-investment grade loan-backed securities are stated at the lower of amortized cost or fair value.
- (7) (14) No significant change.

D. Going Concern

Not applicable.

2. Accounting Changes and Corrections of Errors

Not applicable.

3. Business Combinations and Goodwill

Not applicable.

4. Discontinued Operations

Not applicable.

5. Investments

A. - C.

Not applicable.

D. Loan-Backed Securities

- 1. Prepayment assumptions for single-class and multi-class mortgage-backed and assetbacked securities were obtained from broker-dealer survey values or internal estimates. The Company used various third-party pricing sources in determining the market value of its loan-backed securities.
- 2. The Company did not recognize other-than-temporary impairments on its loan-backed securities during the six months ended June 30, 2018.
- 3. The Company did not hold other-than-temporary impairments on its loan-backed securities at June 30, 2018.
- 4. The Company had no impaired securities for which an other-than-temporary impairment had not been recognized in earnings as a realized loss at June 30, 2018.
- 5. The Company had no impaired loan-backed securities at June 30, 2018.

E. Dollar Repurchase Agreements and/or Securities Lending Transactions

- 1. Not applicable.
- 2. No significant change.
- 3. Collateral Received
 - a. No significant change.
 - b. The fair value of that collateral and of the portion of that collateral that it has sold or repledged
 - c. No significant change.
- 4. Not applicable.

24,389,021

- 5. No significant change.
- 6. Not applicable.
- 7. Not applicable.

F. Repurchase Agreements Transactions Accounted for as Secured Borrowing

The Company did not enter into repurchase agreement transactions accounted for as secured borrowing at June 30, 2018.

G. Reverse Repurchase Agreements Transactions Accounted for as Secured Borrowing

The Company did not enter into reverse repurchase agreement transactions accounted for as a secured borrowing at June 30, 2018.

H. Repurchase Agreements Transactions Accounted for as a Sale

The Company did not enter into repurchase agreement transactions accounted for as a sale at June 30, 2018.

I. Reverse Repurchase Agreements Transactions Accounted for as a Sale

The Company did not enter into reverse repurchase agreement transactions accounted for as a sale at June 30, 2018.

J. Real Estate

Not applicable.

K. Investments in Low-Income Housing Tax Credits

Not applicable.

L. Restricted Assets

No significant change.

M. Working Capital Finance Investments

Not applicable.

N. Offsetting and Netting of Assets and Liabilities

The Company had no netted assets and liabilities at June 30, 2018.

O. Structured Notes

Not applicable.

P. 5*Securities

The Company has no 5* Securities as of June 30, 2018.

Q. Short Sales

The Company did not have any short sales at June 30, 2018.

R. Prepayment Penalty and Acceleration Fees

	General Account
(1) Number of CUSIPs	8
(2) Aggregate Amount of Investment Income	\$ 175,427

6. Joint Ventures, Partnerships and Limited Liability Companies

Not applicable.

7. Investment Income

No significant change.

8. Derivative Instruments

Not applicable.

9. Income Taxes

No significant change.

10. Information Concerning Parent, Subsidiaries, Affiliates and Other Related Parties

A. Nature of the Relationship

No significant change.

B. Significant Transactions for the Period

The following significant transactions took place between the Company and its affiliates:

The Board of Directors of the Company declared an ordinary dividend in the amount of \$56,000,000 on May 29, 2018. The Company paid the dividend to its parent company, AMERIGROUP Corporation, on June 12, 2018.

C. Intercompany Management and Service Arrangements

No significant change.

D. Amounts Due to or from Related Parties

At June 30, 2018, the Company reported no amounts due from affiliates and \$74,306,144 due to affiliates. The payable balance represents intercompany transactions that will be settled in accordance with the settlement terms of the intercompany agreement.

E. - N.

No significant change.

11. Debt

12. Retirement Plans, Deferred Compensation, Postemployment Benefits and Compensated Absences and Other Postretirement Benefit Plans

A. Defined Benefit Plan

Not applicable.

- **B.** Not applicable.
- C. Not applicable.
- **D.** Not applicable.

E. Defined Contribution Plans

Not applicable.

F. Multiemployer Plans

The Company does not participate in a multiemployer plan.

G. Consolidated/Holding Company Plans

No significant change.

H. Post Employment Benefits and Compensated Absences

Not applicable.

I. Impact of Medicare Modernization Act on Postretirement Benefits (INT 04-17)

Not applicable.

13. Capital and Surplus, Shareholders' Dividend Restrictions and Quasi-Reorganizations

(1) - (8)

No significant change.

(9) Changes in Special Surplus Funds

The change in balances of special surplus funds from the prior year are due to changes in the amounts segregated for the estimated Affordable Care Act ("ACA") health insurer fee. As of June 30, 2018, the Company fully expensed the estimated 2018 insurer fee. The insurer fee was suspended for 2019.

(10) - (13)

No significant change.

14. Liabilities, Contingencies and Assessments

No significant change.

15. Leases

No significant change.

16. Information About Financial Instruments With Off-Balance Sheet Risk and Financial Instruments With Concentrations of Credit Risk

Not applicable.

17. Sale, Transfer and Servicing of Financial Assets and Extinguishments of Liabilities

A. Transfers of Receivables Reported as Sales

No significant change.

B. Transfer and Servicing of Financial Assets

- The company participates in a securities lending program whereby marketable securities in its investment portfolio are transferred to independent brokers or dealers. At June 30, 2018, the fair value of securities loaned was \$23,865,128 and the carrying value of securities loaned was \$22,372,151.
- (2) (7) Not applicable.

C. Wash Sales

- 1. In the course of the Company's asset management, securities may be sold and reacquired within 30 days of the sale date to enhance the yield on the investments.
- 2. At June 30, 2018 there were no wash sales involving securities with an NAIC designation of 3 or below or unrated.

18. Gain or Loss to the Reporting Entity from Uninsured Plans and the Uninsured Portion of Partially Insured Plans

A. Administrative Services Only Plans

No significant change.

B. Administrative Services Contract Plans

No significant change.

C. Medicare or Other Similarly Structured Cost-Based Reimbursement Contract

No significant change.

19. Direct Premium Written/Produced by Managing General Agents/Third Party Administrators

20. Fair Value Measurements

A.

(1) Fair Value Measurement at Reporting Date

Description for each class of asset or liability	(L	evel 1)	(Level 2)	(I	Level 3)	Total	(I	Net Asset Value ("NAV") ncluded n Level 2
a. Assets at fair value								
Bonds								
Industrial and misc	\$		\$ 77,405,617	\$		\$ 77,405,617	\$	_
Total bonds	\$		\$ 77,405,617	\$		\$ 77,405,617	\$	
Cash Equivalents								
Industrial and misc money market funds	\$ 1,	071,730	\$ _	\$		\$ 1,071,730	\$	_
Total Cash Equivalents	\$ 1,	071,730	\$ 	\$		\$ 1,071,730	\$	
Total assets at fair value	\$ 1,	071,730	\$ 77,405,617	\$		\$ 78,477,347	\$	

- (2) As of June 30, 2018, there were no investments in Level 3 carried at fair value.
- (3) The Company's policy is to recognize transfers between Levels, if any, as of the beginning of the reporting period.
- (4) Fair values of bonds are based on quoted market prices, where available. These fair values are obtained primarily from third party pricing services, which generally use Level 1 or Level 2 inputs, for the determination of fair value to facilitate fair value measurements and disclosures. Level 2 securities primarily include United States government securities, corporate securities, securities from states, municipalities and political subdivisions, residential mortgage-backed securities and certain other assetbacked securities. For securities not actively traded, the pricing services may use quoted market prices of comparable instruments or discounted cash flow analyses, incorporating inputs that are currently observable in the markets for similar securities. Inputs that are often used in the valuation methodologies include, but are not limited to, broker quotes, benchmark yields, credit spreads, default rates and prepayment speeds. The Company has controls in place to review the pricing services' qualifications and procedures used to determine fair values. In addition, the Company periodically reviews the pricing services' pricing methodologies, data sources and pricing inputs to ensure the fair values obtained are reasonable.

Cash equivalents primarily consist of highly rated money market funds or bonds with original maturities of three months or less. Due to the high ratings and short-term nature of these investments, cash equivalents are primarily designated as Level 1.

There have been no significant changes in the valuation techniques during the current period.

B. Fair Value Measurements Under Other Accounting Pronouncements

C. Financial Instruments

Type of Financial Instrument	Aggregate Fair Value	Admitted Assets	(Level 1)	(Level 2)	(Level 3)	Not Practicable (Carrying Value)	Net Asset Value ("NAV") Included in Level 2
Bonds	\$ 461,341,890	\$ 462,047,052	\$ —	\$ 459,575,447	\$ 1,766,443	\$	\$
Cash Equivalents	1,071,730	1,071,730	1,071,730	_	_	_	
Securities lending collateral asset	24,389,021	24,380,906	17,297,123	7,091,898	_	_	_

D. Not Practicable to Estimate Fair Value

There are no financial instruments that were not practicable to estimate at fair value.

21. Other Items

No significant change.

22. Events Subsequent

Subsequent events have been considered through August 15, 2018 for the statutory statement issued on August 15, 2018. There were no events occurring subsequent to June 30, 2018 requiring recognition or disclosure.

23. Reinsurance

No significant change.

24. Retrospectively Rated Contracts & Contracts Subject to Redetermination

A. - D.

No significant change.

- **E.** Risk Sharing Provisions of the Affordable Care Act ("ACA")
 - (1) Did the reporting entity write accident and health insurance premium that is subject to the Affordable Care Act risk sharing provisions (YES/NO)?

No

(2) Impact of Risk-Sharing Provisions of the Affordable Care Act on Admitted Assets, Liabilities and Revenue for the Current Year.

Not applicable.

(3) Roll-forward of prior year ACA risk-sharing provisions for the following asset (gross of any nonadmission) and liability balances, along with the reasons for adjustments to prior year balance.

Not applicable.

(4) Roll-forward of Risk Corridors Asset and Liability Balances by Program Benefit Year.

Not applicable.

(5) ACA Risk Corridors Receivable as of Reporting Date.

25. Change in Incurred Claims and Claim Adjustment Expenses

- A. The estimated cost of claims and claim adjustment expense attributable to insured events of prior years decreased by \$14,651,991 during 2018. This is approximately 10.1% of unpaid claims and claim adjustment expenses of \$144,744,113 as of December 31, 2017. The redundancy reflects the decreases in estimated claims and claims adjustment expenses as a result of claims payment during the year, and as additional information is received regarding claims incurred prior to 2018. Recent claim development trends are also taken into account in evaluating the overall adequacy of unpaid claims and unpaid claim adjustment expense.
- **B.** There were no significant changes in methodologies and assumptions used in calculating the liability for unpaid losses and loss adjustment expenses.

26. Intercompany Pooling Arrangements

Not applicable.

27. Structured Settlements

Not applicable.

28. Health Care Receivables

No significant change.

29. Participating Policies

Not applicable.

30. Premium Deficiency Reserves

The Company did not record any premium deficiency reserves at June 30, 2018.

31. Anticipated Salvage and Subrogation

No significant change.

GENERAL INTERROGATORIES

PART 1 - COMMON INTERROGATORIES

GENERAL

1.1	Did the reporting entity experience any material transactions requiring the filing of Disclosure of Material Transactions with the State of Domicile, as required by the Model Act?	Yes [X] No []
1.2	If yes, has the report been filed with the domiciliary state?	Yes [X] No []
2.1	Has any change been made during the year of this statement in the charter, by-laws, articles of incorporation, or deed of settlement of the reporting entity?	Yes [] No [X]
2.2	If yes, date of change:	
3.1	Is the reporting entity a member of an Insurance Holding Company System consisting of two or more affiliated persons, one or more of which is an insurer?	Yes [X] No []
3.2	Have there been any substantial changes in the organizational chart since the prior quarter end?	Yes [] No [X]
3.3	If the response to 3.2 is yes, provide a brief description of those changes. N/A	
3.4	Is the reporting entity publicly traded or a member of a publicly traded group?	Yes [X] No []
3.5	If the response to 3.4 is yes, provide the CIK (Central Index Key) code issued by the SEC for the entity/group.	0001156039
4.1	Has the reporting entity been a party to a merger or consolidation during the period covered by this statement?	Yes [] No [X]
4.2	If yes, provide the name of the entity, NAIC Company Code, and state of domicile (use two letter state abbreviation) for any entity that has ceased to exist as a result of the merger or consolidation.	
	1 2 3 Name of Entity NAIC Company Code State of Domicile	
5.	If the reporting entity is subject to a management agreement, including third-party administrator(s), managing general agent(s), attorney- in-fact, or similar agreement, have there been any significant changes regarding the terms of the agreement or principals involved?] No [X] N/A []
6.1	State as of what date the latest financial examination of the reporting entity was made or is being made.	12/31/2016
6.2	State the as of date that the latest financial examination report became available from either the state of domicile or the reporting entity. This date should be the date of the examined balance sheet and not the date the report was completed or released.	12/31/2016
6.3	State as of what date the latest financial examination report became available to other states or the public from either the state of domicile or the reporting entity. This is the release date or completion date of the examination report and not the date of the examination (balance sheet date).	09/19/2017
6.4	By what department or departments?	
6.5	State of Tennessee Department of Commerce and Insurance, TennCare Division Have all financial statement adjustments within the latest financial examination report been accounted for in a subsequent financial statement filed with Departments?	X] No [] N/A []
6.6	Have all of the recommendations within the latest financial examination report been complied with?	X] No [] N/A []
7.1	Has this reporting entity had any Certificates of Authority, licenses or registrations (including corporate registration, if applicable) suspended or revoked by any governmental entity during the reporting period?	Yes [] No [X]
7.2	If yes, give full information:	
8.1	Is the company a subsidiary of a bank holding company regulated by the Federal Reserve Board?	Yes [] No [X]
8.2	If response to 8.1 is yes, please identify the name of the bank holding company.	
8.3	Is the company affiliated with one or more banks, thrifts or securities firms?	Yes [] No [X]
8.4	If response to 8.3 is yes, please provide below the names and location (city and state of the main office) of any affiliates regulated by a federal regulatory services agency [i.e. the Federal Reserve Board (FRB), the Office of the Comptroller of the Currency (OCC), the Federal Deposit Insurance Corporation (FDIC) and the Securities Exchange Commission (SEC)] and identify the affiliate's primary federal regulator.	

1	2	3	4	5	6
Affiliate Name	Location (City, State)	FRB	000	FDIC	SEC

GENERAL INTERROGATORIES

9.1	 Are the senior officers (principal executive officer, principal financial officer, principal accounting officer or controller, or persons performing similar functions) of the reporting entity subject to a code of ethics, which includes the following standards? (a) Honest and ethical conduct, including the ethical handling of actual or apparent conflicts of interest between personal and professional relationships; (b) Full, fair, accurate, timely and understandable disclosure in the periodic reports required to be filed by the reporting entity; 	Yes [X] No []
	(c) Compliance with applicable governmental laws, rules and regulations;	
	(d) The prompt internal reporting of violations to an appropriate person or persons identified in the code; and	
0.11	(e) Accountability for adherence to the code.	
9.11	If the response to 9.1 is No, please explain:	
9.2	Has the code of ethics for senior managers been amended?	Yes [X] No []
9.21	If the response to 9.2 is Yes, provide information related to amendment(s).	
	Administrative changes were made in February 2018 to update the President & CEO letter, and to clarify our sexual harassment policy.	
9.3	Have any provisions of the code of ethics been waived for any of the specified officers?	Yes [] No [X]
9.31	If the response to 9.3 is Yes, provide the nature of any waiver(s).	
	FINANCIAL	
	TINANVIAE	
10.1	Does the reporting entity report any amounts due from parent, subsidiaries or affiliates on Page 2 of this statement?	Yes [] No [X]
10.2	If yes, indicate any amounts receivable from parent included in the Page 2 amount:\$	0
	INVESTMENT	
	INVESTWENT	
11.1	Were any of the stocks, bonds, or other assets of the reporting entity loaned, placed under option agreement, or otherwise made available for	
	use by another person? (Exclude securities under securities lending agreements.)	Yes [] No [X]
11.2	If yes, give full and complete information relating thereto:	
12.	Amount of real estate and mortgages held in other invested assets in Schedule BA:	
13.	Amount of real estate and mortgages held in short-term investments:	
14.1	Does the reporting entity have any investments in parent, subsidiaries and affiliates?	
14.2	If yes, please complete the following:	
	1 Deter Vere Fred	2
	Prior Year-End Book/Adjusted	Current Quarter Book/Adjusted
	Carrying Value	Carrying Value
14.01	Pondo	

		Carrying Value		Carrying Value	
14.21	Bonds	\$	0	\$	
14.22	Preferred Stock	.\$	0	\$	
14.23	Common Stock	.\$	0	\$	
	Short-Term Investments		0	\$	
	Mortgage Loans on Real Estate		0	\$	
14.26	All Other	\$	0	\$	
14.27	Total Investment in Parent, Subsidiaries and Affiliates (Subtotal Lines 14.21 to 14.26)	.\$	0	\$	0
14.28	Total Investment in Parent included in Lines 14.21 to 14.26 above	.\$		\$	
	Has the reporting entity entered into any hedging transactions reported on Schedule DB? If yes, has a comprehensive description of the hedging program been made available to the domiciliary state? If no, attach a description with this statement.			Yes [] No [X] Yes [] No []	

GENERAL INTERROGATORIES

For the reporting entity's security lending program, state the amount of the following as of the current statement date: 16. 16.1 Total fair value of reinvested collateral assets reported on Schedule DL, Parts 1 and 2. \$ 24.389.020 16.2 Total book adjusted/carrying value of reinvested collateral assets reported on Schedule DL, Parts 1 and 2 24 380 906 \$ 16.3 Total payable for securities lending reported on the liability page. 24 380 906 \$ 17 Excluding items in Schedule E - Part 3 - Special Deposits, real estate, mortgage loans and investments held physically in the reporting entity's offices, vaults or safety deposit boxes, were all stocks, bonds and other securities, owned throughout the current year held pursuant to a custodial agreement with a qualified bank or trust company in accordance with Section 1, III - General Examination Considerations, F Outsourcing of Critical Functions, Custodial or Safekeeping Agreements of the NAIC Financial Condition Examiners Handbook? For all agreements that comply with the requirements of the NAIC Financial Condition Examiners Handbook, complete the following: Yes [X] No [] 17 1 Name of Custodian(s) Custodian Address JP Morgan Chase Bank, N.A 383 Madison Ave, New York, NY 10179 For all agreements that do not comply with the requirements of the NAIC Financial Condition Examiners Handbook, provide the name location and a complete explanation: 172 2 Name(s) Location(s) Complete Explanation(s) 17.3 Have there been any changes, including name changes, in the custodian(s) identified in 17.1 during the current quarter?] No [X] Yes [If yes, give full information relating thereto: 17.4 2 Old Custodian New Custodian Date of Change Reason Investment management – Identify all investment advisors, investment managers, broker/dealers, including individuals that have the authority to make investment decisions on behalf of the reporting entity. For assets that are managed internally by employees of the reporting entity, note as such. ["...that have access to the investment accounts"; "...handle securities"] 17.5 Name of Firm or Individual Affiliation Anthem, Inc. Deutsche Asset Management McDonnell Investment Management, LLC П Western Asset Management U 17.5097 For those firms/individuals listed in the table for Question 17.5, do any firms/individuals unaffiliated with the reporting entity (i.e. Yes [X] No []

17.5098 For firms/individuals unaffiliated with the reporting entity (i.e. designated with a "U") listed in the table for Question 17.5, does the total assets under management aggregate to more than 50% of the reporting entity's assets?..... Yes [X] No []

For those firms or individuals listed in the table for 17.5 with an affiliation code of "A" (affiliated) or "U" (unaffiliated), provide the information for the 176 table below.

1	2	3	4	5
				Investment
				Management
Central Registration				Agreement
Depository Number	Name of Firm or Individual	Legal Entity Identifier (LEI)	Registered With	(IMA) Filed
105006	Deutsche Asset Management	CZ83K4EEEX8QVCT3B128	Securities Exchange Commission	NO
113878	McDonnell Investment Management, LLC		Securities Exchange Commission	NO
	Western Asset Management			
	-			

18 1 Have all the filing requirements of the Purposes and Procedures Manual of the NAIC Investment Analysis Office been followed? Yes [X] No [] If no, list exceptions: 18.2

By self-designating 5*GI securities, the reporting entity is certifying the following elements for each self-designated 5*GI security: 19.

a. Documentation necessary to permit a full credit analysis of the security does not exist.

b. Issuer or obligor is current on all contracted interest and principal payments

c. The insurer has an actual expectation of ultimate payment of all contracted interest and principal. Has the reporting entity self-designated 5*GI securities? Yes [] No [X]

designated with a "U") manage more than 10% of the reporting entity's assets?

GENERAL INTERROGATORIES

PART 2 - HEALTH

1. Operating Percentages:

	1.1 A&H loss percent		
	1.2 A&H cost containment percent		5.2 %
	1.3 A&H expense percent excluding cost containment expenses		
2.1	Do you act as a custodian for health savings accounts?	Yes [] No [X]
2.2	If yes, please provide the amount of custodial funds held as of the reporting date		
2.3	Do you act as an administrator for health savings accounts?	Yes [] No [X]
2.4	If yes, please provide the balance of the funds administered as of the reporting date		
3.	Is the reporting entity licensed or chartered, registered, qualified, eligible or writing business in at least two states?	Yes [] No [X]
3.1	If no, does the reporting entity assume reinsurance business that covers risks residing in at least one state other than the state of domicile of the reporting entity?	Yes [] No [X]

SCHEDULE S - CEDED REINSURANCE

Showing All New Reinsurance Treaties - Current Year to Date

		r.					.	
1	2	3	Showing All New Reinsuran 4	5	6	7	8	9
NAIC Company	ID	Effective		Domiciliary	Type of Reinsurance		Certified Reinsurer Rating	Effective Date of Certified Reinsurer
Code	Number	Date	Name of Reinsurer	Jurisdiction	Ceded	Type of Reinsurer	(1 through 6)	Rating
	<u> </u>							
	<u> </u>							
	L							
	l						L	
	ſ						1	
	ſ						1	
	ſ						ſ	
	ſ						ſ	
	ſ						(
	[[
	[[
	[[]	
	[†						[]	
	[+				-		[
[(t				-		(t	
	[[
	1							
· · · · · · · · · · · · · · · · · · ·								
· · · · · · · · · · · · · · · · · · ·								
	f+							
	f+						t	
	t+						t	
	t+						t	
	t+		NO				t	
	t+							
	t+							
	t+				-			
	t+						t	
	t+						t	
	t+						t	
	t+							
	t							
	f				-			
	t				-			
	t				-		[
	t						tt	
	t						t	
	t						t	
	t						t	
	t				-		t	
· · · · · · · · · · · · · · · · · · ·	t				-			
	t				-			
	t				-		tt	
	t						f	
	t						<u>∤</u> }	
	t						<u>∤</u> }	
	t						<u>∤</u> }	
	t							
					-			
	<u>ا</u> ــــــــــــــــــــــــــــــــــــ						<u>ا ا</u>	

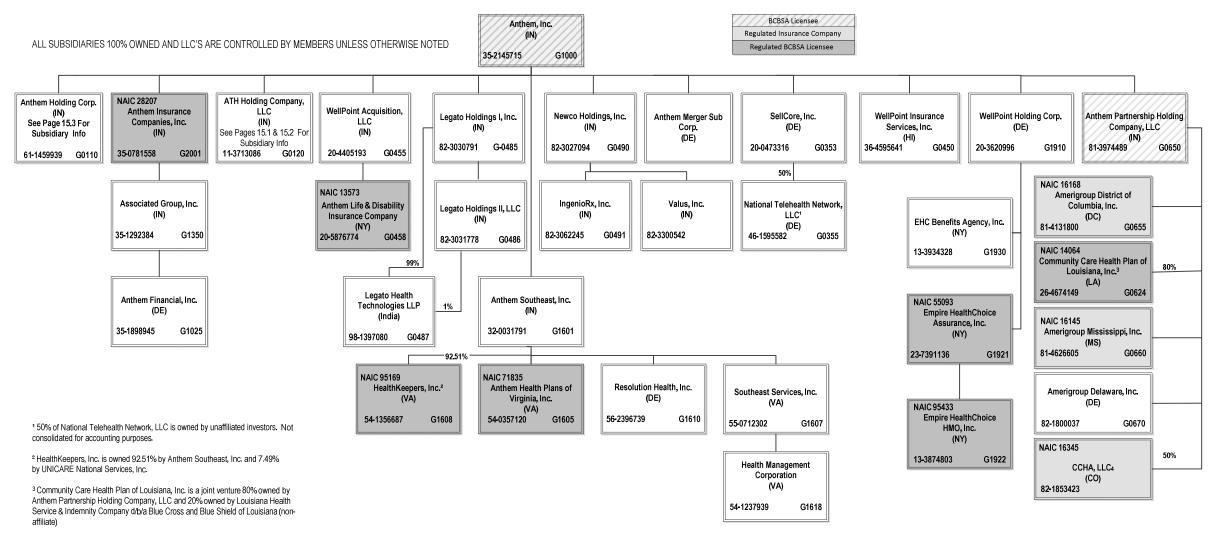
SCHEDULE T - PREMIUMS AND OTHER CONSIDERATIONS

Current Year to Date - Allocated by States and Territories

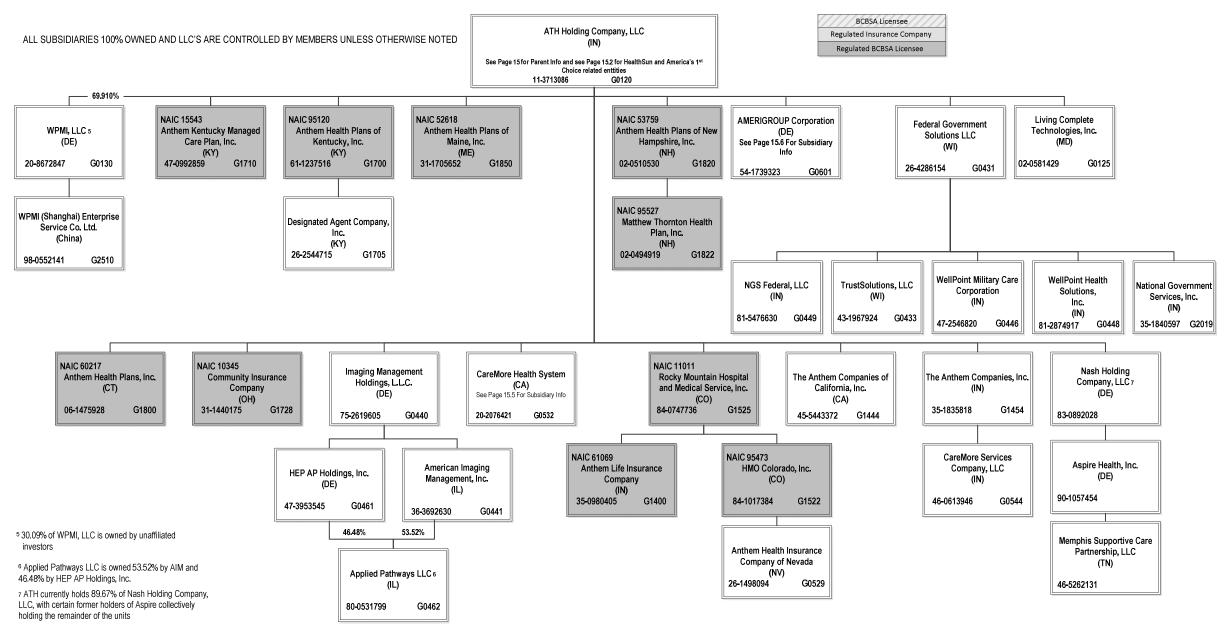
		T	1	Direct Business Only									
			Active	2 Accident and	3	4	5 Federal Employees Health Benefits	6 Life and Annuity Premiums &	7 Property/	8 Total	9		
	States, etc.		Status (a)	Health Premiums	Medicare Title XVIII	Medicaid Title XIX	Program Premiums	Other Considerations	Casualty Premiums	Columns 2 Through 7	Deposit-Type Contracts		
1.	, , ,	AL .	(a) N							0	Contracto		
2.	Alaska A		N							0			
3.	Arizona A	z.	N							0			
4.	Arkansas A		N							0			
5.	California C	A .	N							0			
6.		0	N							0			
7.	Connecticut		N							0			
8. 9.	Delaware [District of Columbia _ [DE .	NN							0			
9. 10.	Florida F	-	NI							0			
10.	Georgia		NNNN							0			
12.	Hawaii Hawaii		N							0			
13.	Idaho II		N							0			
14.	Illinois II	-	N							0			
15.	Indiana II	N .	N							0			
16.	lowa l	A .	N							0			
17.	Kansas k	-	N							0			
18.	Kentucky k		N							0			
19.	Louisiana L		N							0			
20.	Maine		N							0			
21.	Maryland N		N							0			
22.	Massachusetts N		N							0			
23. 24.	Michigan N Minnesota	ЛІ ЛN	NNNNN							<u>ل</u>			
24. 25.	Mississippi		N N							<u>ں</u>			
26.		//S //O	NNNN							<u>ر</u>			
27.	Montana N	-	N							0			
28.	Nebraska		N.							0			
29.	Nevada	٩V .	N				*			0			
30.	New Hampshire	NH .	N							0			
31.	New Jersey N		N							0			
32.	New Mexico		N							0			
33.	New York		N							0			
34. 25	North Carolina N		N							0			
35. 36	North Dakota N		N							0			
36. 37.		DH .	N							0			
37. 38.	Oklahoma (Oregon (DK. DR.	NN							U			
30. 39.	Pennsylvania F		IV							<u>ر</u>			
40.	Rhode Island F		N N							ںں			
41.	South Carolina		N							0			
42.	South Dakota		N							0			
43.	Tennessee T		L			808,479,838				886,323,062			
44.	Texas T	x.	N							0			
45.	Utah L	JT .	N							0			
46.	Vermont		N							0			
47.	Virginia		N							0			
48.	Washington V		N							0			
49. 50	West Virginia V		N							0			
50. 51.	Wisconsin V Wyoming V		N N										
51. 52.	American Samoa A		NNNNN							0			
52.	Guam	-	N							<u>ں</u> ۱			
54.	Puerto Rico F		N							0			
55.	U.S. Virgin Islands V		N.							0			
56.	Northern Mariana												
	Islands N		N							0			
57.	Canada	CAN .	N							0			
58.	Aggregate Other Aliens 0	т	XXX	0	0	0	0	0	0	0	0		
59.	Subtotal		XXX	0			0	0	0		0		
60.	Reporting Entity Contributions for Emp Benefit Plans	oloyee	xxx		. ,					0			
61	Totals (Direct Business		XXX XXX	0	77,843,224	808,479,838	0	0	0	886,323,062	0		
	DETAILS OF WRITE-I	-	7004	, , , , , , , , , , , , , , , , , , ,	,010,224	,,	5	J		, 020, 002	0		
58001.			XXX										
58002.			XXX										
58003. 58998	Summary of remaining		XXX										
	write-ins for Line 58 fro overflow page	m	xxx	0	0	0	0	0	0	0	0		
58999.	Totals (Lines 58001 thr 58003 plus 58998)(Line												
	above)		XXX	0	0	0	0	0	0	0	0		
a) Activ	e Status Counts: ensed or Chartered - Li						1 R - Regis	tered - Non-don		0			

L - Licensed or Chartered - Licensed Insurance carrier or domiciled RRG... R - Registered - Non-domiciled RRGs....

14



⁴CCHA, LLC is a joint venture 50% owned by Anthem Partnership Holding Company, LLC and 50% owned by Colorado Community Health Alliance, LLC (non-affiliate)



America's Health

Management Services, Inc.

(SC)

G0693

26-0772017

(FL)

G0300

(FL)

G0296

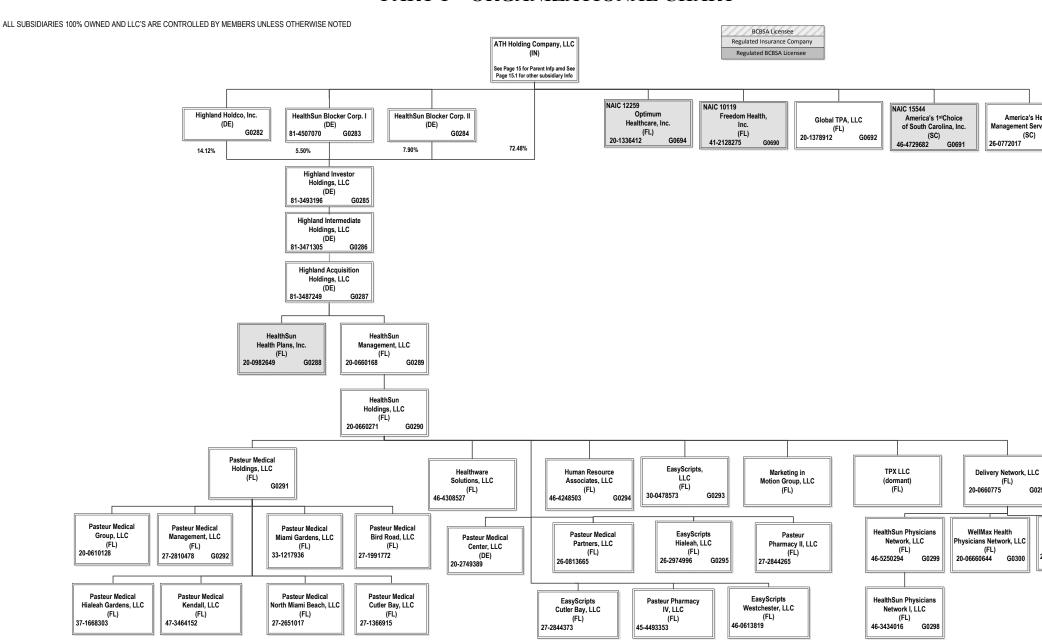
WellMax Health

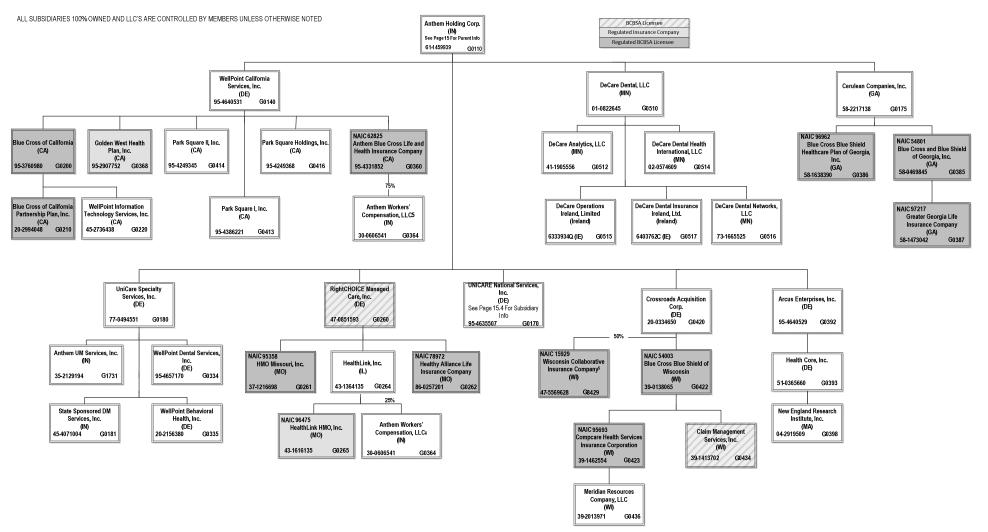
Medical Centers, LLC

(FL)

G0297

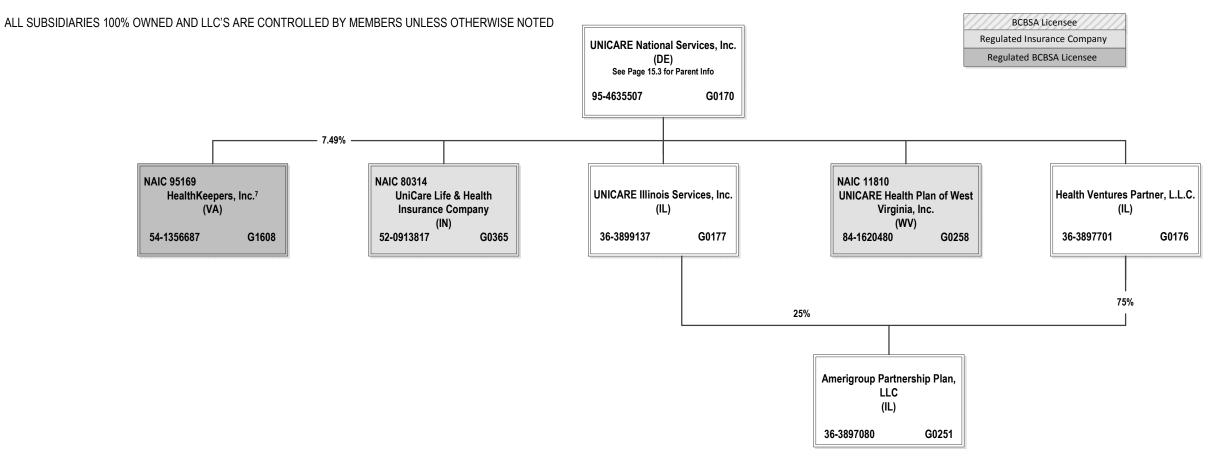
20-0660563



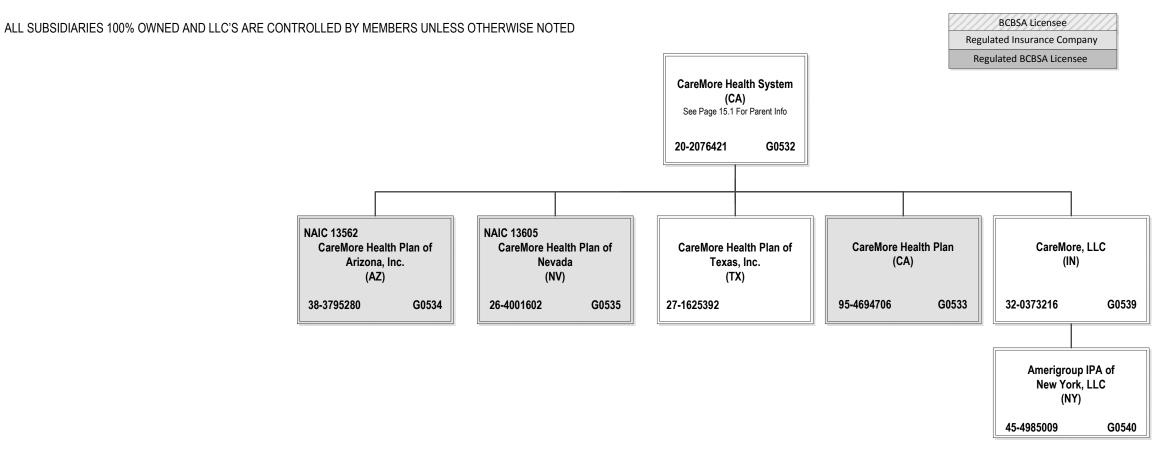


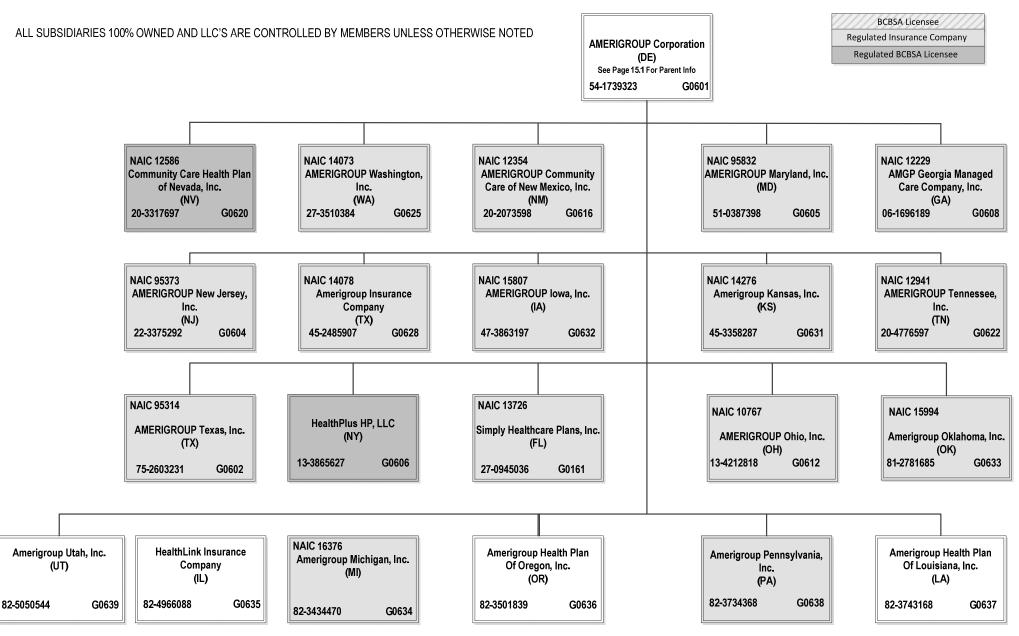
⁵ 50% of WCIC is owned by Aurora Health Care, Inc. (non-affiliate). Not consolidated for accounting purposes.

⁶ Anthem Workers' Compensation LLC is owned 75% by Anthem Blue Cross Life and Health Insurance Company and 25% by HealthLink, Inc.



⁷ HealthKeepers, Inc. is owned 92.51% by Anthem Southeast, Inc. and 7.49% by UNICARE National Services, Inc.





SCHEDULE Y PART 1A - DETAIL OF INSURANCE HOLDING COMPANY SYSTEM

1	2	3	4	5	6	7	8	9	10	11	12	13	14	15	16
											Туре	lf			
											of Control	Control			
											(Ownership.	is		ls an	
						Name of Securities			Relation-		Board.	Owner-		SCA	
						Exchange		Domi-	ship		Management,	ship		Filing	
		NAIC				if Publicly Traded	Names of	ciliarv	to		Attorney-in-Fact,	Provide		Re-	
0			ID	E a da na l				,		Directly Controlled by			Litting at a Countralitie o	-	
Group		Company		Federal	011/	(U.S. or	Parent, Subsidiaries	Loca-	Reporting	Directly Controlled by	Influence,	Percen-	Ultimate Controlling	quired?	*
Code	Group Name	Code	Number	RSSD	CIK	International)	Or Affiliates	tion	Entity	(Name of Entity/Person)	Other)	tage	Entity(ies)/Person(s)	(Y/N)	Ŷ
0671	Anthem, Inc		36-3692630		0001156039		American Imaging Management, Inc.	IL	NI A	Imaging Management Holdings, L.L.C.	Ownership	100.000	Anthem, Inc	N	
							America's 1st Choice of South Carolina, Inc.				a				
0671	Anthem, Inc.		46-4729682		0001156039			SC	IA	ATH Holding Company, LLC	Ownership		Anthem, Inc.	N	
0671	Anthem, Inc		26-0772017		0001156039		America's Health Management Services, Inc	SC	NI A	ATH Holding Company, LLC	Ownership		Anthem, Inc	N	
0074		10051	00 0070500		0001150000		AMERIGROUP Community Care of New Mexico, Inc.				a	100,000			
0671	Anthem, Inc.		20-2073598		0001156039			NM	IA	AMERIGROUP Corporation	Ownership		Anthem, Inc.	N	
0671 0671	Anthem, Inc.		54-1739323 82-1800037		0001156039		AMERIGROUP Corporation	DE	UDP	ATH Holding Company, LLC	Ownership		Anthem, Inc	N	
	Anthem, Inc Anthem. Inc.		82-1800037 81-4131800		0001156039		AMERIGROUP Delaware, Inc	DE DC	NIA IA	Anthem Partnership Holding Company, LLC	Ownership Ownership		Anthem, Inc.	N	
0671	Anthem, Inc.		82-3743168		0001156039		Amerigroup District of Columbia, Inc.			Anthem Partnership Holding Company, LLC			Anthem, Inc.	N	
	Anthem, Inc.		82-3743168 82-3501839		0001156039		Amerigroup Health Plan of Louisiana, Inc Amerigroup Health Plan of Oregan, Inc	LA OR	NIA NIA	AMERIGROUP Corporation AMERIGROUP Corporation	Ownership Ownership		Anthem, Inc	N	
0671	Anthem, Inc.		45-2485907		0001156039			UH TX	NIA IA	AMERIGROUP Corporation	Ownership Ownership	100.000	Anthem, Inc.		
0671	Anthem, Inc.		45-2485907		0001156039		Amerigroup Insurance Company AMERIGROUP Iowa, Inc.	IX IA	IA IA		Ownership Ownership		Anthem, Inc.	N N	
	Anthem, Inc.		47-3863197		0001156039		AMERIGHOUP Towa, Inc Amerigroup IPA of New York, LLC	NY	NIA	AMERIGROUP Corporation CareMore. LLC	Ownership Ownership		Anthem, Inc.	N	
0671	Anthem, Inc.		45-4985009		0001156039		Amerigroup IPA of New York, LLC Amerigroup Kansas, Inc	NY	NIA IA	AMERIGROUP Corporation	Ownership Ownership		Anthem, Inc.	N	
	Anthem, Inc.		45-3358287		0001156039		AMERIGROUP Maryland, Inc.	KS	IA	AMERIGROUP Corporation	Ownership		Anthem, Inc.	N	
0671	Anthem, Inc.		82-3434470		0001156039			MI	IA IA		Ownership		Anthem, Inc.	N	
	Anthem, Inc.		82-3434470		0001156039		Amerigroup Michigan, Inc Amerigroup Mississippi, Inc	MI	IA	AMERIGROUP Corporation Anthem Partnership Holding Company, LLC	Ownership		Anthem, Inc.	N	
0671	Anthem, Inc.		22-3375292		0001156039		AMERIGROUP New Jersey, Inc.	NJ	IA IA	AMERIGROUP Corporation	Ownership Ownership	100.000	Anthem, Inc.	N	
0671	Anthem, Inc.		13-4212818		0001156039		AMERIGROUP New Jersey, Inc.	0H	IA	AMERIGROUP Corporation	Ownership	100.000	Anthem, Inc.	N	
0671	Anthem, Inc.		81-2781685		0001156039		AMERIGROUP ONTO, Inc.	0H	IA IA	AMERIGROUP Corporation	Ownership Ownership	100.000	Anthem, Inc.	N	
0671	Anthem, Inc.		36-3897080		0001156039		Amerigroup Partnership Plan, LLC	UK		Health Ventures Partner, L.L.C.	Ownership Ownership		Anthem, Inc.	N	
0671	Anthem, Inc.		36-3897080		0001156039		Amerigroup Partnership Plan, LLC	IL	NIA	UNICARE Illinois Services, Inc.	Ownership		Anthem, Inc	N	
	Anthem, Inc.		82-3734368		0001156039		Amerigroup Pennsylvania, Inc.	IL	IA	AMERIGROUP Corporation	Ownership	25.000	Anthem, Inc.	N	
0671	Anthem, Inc.		20-4776597		0001156039		AMERIGROUP Tennessee. Inc.	FA		AMERIGROUP Corporation	Ownership		Anthem, Inc.	N	
0671	Anthem, Inc.		75-2603231		0001156039		AMERIGROUP Texas, Inc.	TX	n⊑ IA	AMERIGROUP Corporation	Ownership	100.000	Anthem, Inc.	N	
0671	Anthem, Inc.		27-3510384		0001156039		AMERIGROUP Washington, Inc.	WA	IA	AMERIGROUP Corporation	Ownership	100.000	Anthem, Inc.	N	
0671	Anthem, Inc.		82-5050544		0001156039		AMERIGROUP Utah. Inc.	UT	NIA	AMERIGROUP Corporation	Ownership	100.000	Anthem, Inc.	N	
0671	Anthem. Inc.		06-1696189		0001156039		AMGP Georgia Managed Care Company, Inc.	GA	IA	AMERIGROUP Corporation	Ownership	100.000	Anthem. Inc.	N	
			00 1000100		0001100000		Anthem Blue Cross Life and Health Insurance	un			owner arrp				
0671	Anthem. Inc.	62825	95-4331852		0001156039		Company	CA	ΙΑ	WellPoint California Services. Inc	Ownership	100.000	Anthem. Inc.	N	
0671	Anthem, Inc.		35-1898945		0001156039		Anthem Financial, Inc.	DE	NIA	Associated Group. Inc.	Ownership	100.000	Anthem, Inc.	N	
0671	Anthem, Inc.		26-1498094		0001156039		Anthem Health Insurance Company of Nevada	NV	NIA	HMO Colorado. Inc.	Ownership	100.000	Anthem, Inc.	N	1
0671	Anthem, Inc.		61-1237516		0001156039		Anthem Health Plans of Kentucky, Inc.	KY	IA	ATH Holding Company, LLC	Ownership	100.000	Anthem, Inc.	Ŷ	0108
	Anthem, Inc.		31-1705652		0001156039		Anthem Health Plans of Maine, Inc.	ME	IA.	ATH Holding Company, LLC	Ownership	100.000	Anthem, Inc.	N	
	Anthem, Inc.		02-0510530		0001156039		Anthem Health Plans of New Hampshire, Inc	NH	IA	ATH Holding Company, LLC	Ownership	100.000	Anthem, Inc.	N	
0671	Anthem, Inc.		54-0357120		0001156039		Anthem Health Plans of Virginia, Inc.	VA	IA.	Anthem Southeast, Inc.	Ownership	100.000	Anthem, Inc.	N	
	Anthem. Inc.		06-1475928		0001156039		Anthem Health Plans, Inc.	CT	IA	ATH Holding Company, LLC	Ownership	100.000	Anthem, Inc.	N	
0671	Anthem, Inc.		61-1459939		0001156039		Anthem Holding Corp.	IN	NI A	Anthem, Inc.	Ownership	100.000	Anthem, Inc.	N	
						New York Stock Exchange	· ·								
0671	Anthem, Inc.		35-2145715		0001156039	(NYSE)	Anthem, Inc.	IN					Anthem, Inc.	N	
0671	Anthem, Inc.		35-0781558		0001156039		Anthem Insurance Companies, Inc.	IN	IA	Anthem, Inc	Ownership	100.000	Anthem, Inc	Y	0108
0671	Anthem, Inc.	15543	47-0992859		0001156039		Anthem Kentucky Managed Care Plan, Inc.	KY	IA	ATH Holding Company, LLC	Ownership	100.000	Anthem, Inc.	N	
0671	Anthem, Inc.		20-5876774		0001156039		Anthem Life & Disability Insurance Company	NY	IA	WellPoint Acquisition, LLC	Ownership		Anthem, Inc.	N	
							,			Rocky Mountain Hospital and Medical					
0671	Anthem, Inc	61069	35-0980405		0001156039		Anthem Life Insurance Company	IN	IA	Service, Inc.	Ownership		Anthem, Inc	N	
0671	Anthem, Inc.				0001156039		Anthem Merger Sub Corp.	DE	NI A	Anthem, Inc.	Ownership	100.000	Anthem, Inc.	N	
0671	Anthem, Inc		81-3974489		0001156039		Anthem Partnership Holding Company, LLC	DE	NI A	Anthem, Inc.	Ownership		Anthem, Inc	N	
0671	Anthem, Inc.		32-0031791		0001156039		Anthem Southeast, Inc.	IN	NI A	Anthem, Inc.	Ownership	100.000	Anthem, Inc.	N	
0671	Anthem, Inc		35-2129194		0001156039		Anthem UM Services, Inc.	IN	NI A	UNICARE Specialty Services, Inc.	Ownership		Anthem, Inc	N	
										Anthem Blue Cross Life and Health Insurance					
0671	Anthem, Inc		30-0606541		0001156039		Anthem Workers' Compensation, LLC	IN	NI A	Company	Ownership		Anthem, Inc	N	
0671	Anthem, Inc.		30-0606541		0001156039		Anthem Workers' Compensation, LLC	IN	NIA	HealthLink, Inc.	Ownership		Anthem, Inc.	N	
						•							•		

SCHEDULE Y PART 1A - DETAIL OF INSURANCE HOLDING COMPANY SYSTEM

						_	-	-							
1	2	3	4	5	6	7	8	9	10	11	12	13	14	15	16
											Туре	lf			
											of Control	Control			
											(Ownership,	is		ls an	
									Datada						
						Name of Securities			Relation-		Board,	Owner-		SCA	
						Exchange		Domi-	ship		Management,	ship		Filing	
		NAIC				if Publicly Traded	Names of	ciliary	to		Attorney-in-Fact,	Provide		Re-	
Group		Company	ID	Federal		(U.S. or	Parent, Subsidiaries	Loca-	Reporting	Directly Controlled by	Influence.	Percen-	Ultimate Controlling	auired?	,
Code	Group Name			RSSD	CIK	International)	Or Affiliates	tion	Entity	(Name of Entity/Person)	Other)		Entity(ies)/Person(s)	(Y/N)	*
Code	Group Name	Code	Number	8990	CIN	international)	Of Allillates	lion	Enuty		Other)	tage	Enury(les)/Person(s)	(T/N)	_
										American Imaging Management, Inc./HEP AP					
0671 Anthem	, Inc				0001156039		Applied Pathways, LLC	IL	NI A	Holdings, Inc.	Ownership		Anthem, Inc	N	0107
0671 Anthem	, Inc		95-4640529		0001156039		Arcus Enterprises, Inc.	DE	NIA	Anthem Holding Corp.	Ownership		Anthem, Inc.	N	
0671 Anthem	, Inc		90-1057454		0001156039		Aspire Health, Inc.	DE	NIA	Nash Holding Company, LLC	Ownership	100.000	Anthem, Inc	N	
	. Inc.		35-1292384		0001156039		Associated Group, Inc.	IN	NIA	Anthem Insurance Companies, Inc.	Ownership		Anthem, Inc.	N	
	. Inc.		11-3713086		0001156039		ATH Holding Company, LLC	IN	UIP	Anthem. Inc.	Ownership		Anthem. Inc.	N	
	Inc.		58-0469845		0001156039		Blue Cross and Blue Shield of Georgia. Inc.	GA	IA	Cerulean Companies, Inc.	Ownership		Anthem, Inc.	N	
OOT 1 AIT (THEIII	, mc		30-0403043		0001100039					cerurean companies, inc.	ownership		Anthem, mc.		
							Blue Cross Blue Shield Healthcare Plan of					400.000			
	, Inc		58-1638390		0001156039		Georgia, Inc.	GA	IA	Cerulean Companies, Inc.	Ownership		Anthem, Inc	N	
	, Inc		39-0138065		0001156039		Blue Cross Blue Shield of Wisconsin	WI	IA	Crossroads Acquisition Corp	Ownership		Anthem, Inc	Y	
0671 Anthem	, Inc		95-3760980		0001156039		Blue Cross of California	CA	IA	WellPoint California Services, Inc.	Ownership	100.000	Anthem, Inc.	N	0101
		1		1	1	1	Blue Cross of California Partnership Plan,							1	
0671 Anthem	. Inc	l	20-2994048		0001156039		Inc	CA	IA	Blue Cross of California	Ownership	100.000	Anthem. Inc	N	
	. Inc.		95-4694706	1	0001156039		CareMore Health Plan		IA	CareMore Health System	Ownership		Anthem, Inc.	N	0103
	. Inc.		38-3795280		0001156039		CareMore Health Plan of Arizona. Inc.	AZ	IA	CareMore Health System	Ownership		Anthem, Inc.	N	
	, Inc.		26-4001602		0001156039		CareMore Health Plan of Nevada		IA	CareMore Health System	Ownership		Anthem, Inc.	N	
	, Inc		27-1625392		0001156039		CareMore Health Plan of Texas, Inc	TX	NI A	CareMore Health System	Ownership		Anthem, Inc	N	
	, Inc		32-0373216		0001156039		CareMore, LLC	IN	NI A	CareMore Health System	Ownership		Anthem, Inc	N	
	, Inc		20-2076421		0001156039		CareMore Health System	CA	NI A	ATH Holding Company, LLC	Ownership		Anthem, Inc	N	
0671 Anthem	, Inc		46-0613946		0001156039		CareMore Services Company, LLC	IN	NIA	The Anthem Companies, Inc.	Ownership		Anthem, Inc	N	
0671 Anthem	, Inc		58-2217138		0001156039		Cerulean Companies, Inc.	GA	NI A	Anthem Holding Corp.	Ownership		Anthem, Inc.	N	
0671 Anthem	Inc.		39-1413702		0001156039		Claim Management Services, Inc.		NIA	Blue Cross Blue Shield of Wisconsin	Ownership	100.000	Anthem, Inc.	Ν	
	. Inc	16345			0001156039		CCHA. LLC	CO	IA	Anthem Partnership Holding Company, LLC	Ownership		Anthem, Inc.	N	0107
	, mo				0001100000		Community Care Health Plan of Louisiana, Inc			Anthom rat ther simp hording company, LEC	owner strip				
0671 An them	. Inc.	14064	26-4674149		0001156039		community care nearth rian of Louistana, mo	LA	IA	Anthem Partnership Holding Company, LLC	Ownership		Anthem, Inc	N	
							Owners it of the lite lite Dise of Neurale Line	LA NV							
	, Inc		20-3317697		0001156039		Community Care Health Plan of Nevada, Inc		IA	AMERIGROUP Corporation	Ownership		Anthem, Inc.	N	
0671 Anthem	, Inc	10345	31-1440175		0001156039		Community Insurance Company	0H	IA	ATH Holding Company, LLC	Ownership		Anthem, Inc	N	
							Compcare Health Services Insurance								
0671 Anthem	, Inc		39-1462554		0001156039		Corporation		IA	Blue Cross Blue Shield of Wisconsin	Ownership		Anthem, Inc.	N	
0671 Anthem	, Inc		20-0334650		0001156039		Crossroads Acquisition Corp.	DE	NIA	Anthem Holding Corp.	Ownership	100.000	Anthem, Inc.	N	
0671 Anthem	Inc.		41-1905556		0001156039		DeCare Analytics. LLC		NIA	DeCare Dental, LLC	Ownership	100.000	Anthem, Inc.	N	
0671 Anthem	, Inc		02-0574609		0001156039		DeCare Dental Health International, LLC	MN	NI A	DeCare Dental, LLC	Ownership	100.000	Anthem, Inc.	N	
	, Inc		02 001 1000		0001156039		DeCare Dental Insurance Ireland, Ltd.	IRL	NIA	DeCare Dental, LLC	Ownership		Anthem, Inc.	N	
	, Inc		73-1665525		0001156039		DeCare Dental Networks, LLC		NIA	DeCare Dental, LLC	Ownership Ownership		Anthem, Inc	NN.	
			01-0822645		0001156039							100.000	Anthem, Inc. Anthem. Inc.		
	, Inc		U 1-0822645				DeCare Dental, LLC	MN	NIA	Anthem Holding Corp.	Ownership			N	
	, Inc				0001156039		DeCare Operations Ireland, Limited	IRL	NIA	DeCare Dental, LLC	Ownership		Anthem, Inc	N	
	, Inc		20-0660775		0001156039		Delivery Network, LLC		NI A	HealthSun Holdings, LLC	Ownership		Anthem, Inc	N	
0671 Anthem	, Inc		26-2544715		0001156039		Designated Agent Company, Inc.		NI A	Anthem Health Plans of Kentucky, Inc.	Ownership		Anthem, Inc	N	
	, Inc.		27-2844373		0001156039		EasyScripts Cutler Bay, LLC		NI A	HealthSun Holdings, LLC	Ownership		Anthem, Inc.	N	
	. Inc		37-1668303		0001156039		EasyScripts Hialeah, LLC	FL	NI A	HealthSun Holdings, LLC	Ownership	100.000	Anthem. Inc.	N	
	, Inc.		30-0478573	1	0001156039		EasyScripts LLC		NIA	HealthSun Holdings, LLC	Ownership		Anthem, Inc.	N	1
	. Inc.		46-0613819		0001156039		EasyScripts Westchester, LLC	E FL	NIA	HealthSun Holdings, LLC	Ownership		Anthem, Inc.	N	
	, Inc		13-3934328		0001156039			FL NY	NIA NIA		Ownership		Anthem, Inc.	N N	
							EHC Benefits Agency, Inc.			WellPoint Holding Corp					
	, Inc		23-7391136		0001156039		Empire HealthChoice Assurance, Inc.	NY	IA	WellPoint Holding Corp	Ownership		Anthem, Inc	N	
	, Inc	95433	13-3874803		0001156039		Empire HealthChoice HMO, Inc	NY	IA	Empire HealthChoice Assurance, Inc	Ownership		Anthem, Inc	N	
	, Inc		26-4286154		0001156039		Federal Government Solutions, LLC		NI A	ATH Holding Company, LLC	Ownership		Anthem, Inc	N	
0671 Anthem	, Inc		41-2128275		0001156039		Freedom Health, Inc.		NIA	ATH Holding Company, LLC	Ownership		Anthem, Inc.	N	
	, Inc		20-1378912		0001156039		Global TPA, LLC		NI A	ATH Holding Company, LLC	Ownership		Anthem, Inc.	N	
	, Inc.		95-2907752		0001156039		Golden West Health Plan. Inc.	CA	IA	WellPoint California Services, Inc.	Ownership	100.000	Anthem, Inc.	N	0104
	, mo		33-2301132				uoruon most nearth rian, nie.			Blue Cross and Blue Shield of Georgia. Inc.	omici on p				
0074	les.	97217	58-1473042	1	0001156039	1	Onester Orenzia Life Incompany Or	~	1.4	Dive cross and Dive onleid of Georgia, Inc.	0	100,000	Anthem. Inc.		
	, Inc						Greater Georgia Life Insurance Company	GA	IA		Ownership			N	
	, Inc		51-0365660		0001156039		Health Core, Inc.	DE	NI A	Arcus Enterprises, Inc.	Ownership		Anthem, Inc.	N	
	, Inc		54-1237939		0001156039		Health Management Corporation	VA	NIA	Southeast Services, Inc.	Ownership		Anthem, Inc	N	
0671 Anthem	, Inc		36-3897701		0001156039		Health Ventures Partner, L.L.C	IL	NI A	UNICARE National Services, Inc.	Ownership		Anthem, Inc	N	
															-

SCHEDULE Y PART 1A - DETAIL OF INSURANCE HOLDING COMPANY SYSTEM

1	2	3	4	5	6	7	8	9	10	11	12	13	14	15	16
	-	ũ		Ũ	°		Ŭ	U U				lf			
											Туре				
											of Control	Control			
											(Ownership,	is		ls an	
											(
						Name of Securities			Relation-		Board,	Owner-		SCA	
						Exchange		Domi-	ship		Management,	ship		Filina	
		NIAIO					N	-						5	
		NAIC				if Publicly Traded	Names of	ciliary	to		Attorney-in-Fact,	Provide		Re-	
Group		Company	ID	Federal		(U.S. or	Parent, Subsidiaries	Loca-	Reporting	Directly Controlled by	Influence,	Percen-	Ultimate Controlling	quired?	1
Code	Group Name	Code	Number	RSSD	CIK	International)	Or Affiliates	tion	Entity	(Name of Entity/Person)	Other)	tage	Entity(ies)/Person(s)	(Y/N)	*
				ROOD	-	international)					0 (101)			(T/N)	
0671 Anthem,	Inc	95169	. 54-1356687		0001156039		HealthKeepers, Inc.	VA	IA	Anthem Southeast, Inc.	Ownership		Anthem, Inc.	N	
0671 Anthem.	Inc.		54-1356687		0001156039		HealthKeepers. Inc.	VA	IA	UNICARE National Services, Inc	Ownership	7.490	Anthem, Inc.	N	
	Inc.	96475	43-1616135		0001156039		HealthLink HMO, Inc.	MO	IA	HealthLink. Inc.	Ownership	100.000	Anthem, Inc.	N	
	Inc		43-1364135		0001156039		HealthLink, Inc	IL	NI A	RightCHOICE Managed Care, Inc	Ownership		Anthem, Inc	N	
0671 Anthem,	Inc		82-4966088		0001156039		HealthLink Insurance Company	IL	NI A	AMERIGROUP Corporation	Ownership		Anthem, Inc.	N	
0671 Anthem.	Inc.		13-3865627		0001156039		HealthPlus HP. LLC	NY	ΙΑ	AMERIGROUP Corporation	Ownership	100.000	Anthem, Inc	N	0100
	Inc.		81-4507070		0001156039		HealthSun Blocker Corp. 1	DE	NIA	ATH Holding Company, LLC	Ownership	100.000	Anthem, Inc.	N	
0671 Anthem,	Inc		. 81-4496643		0001156039		HealthSun Blocker Corp. II	DE	NI A	ATH Holding Company, LLC	Ownership		Anthem, Inc	N	
0671 Anthem.	Inc.	10122	20-0982649		0001156039		HealthSun Health Plans, Inc.	FL	IA	Highland Acquisition Holdings, LLC	Ownership	100.000	Anthem. Inc.	N	
	Inc.		20-0660271	1	0001156039		HealthSun Holdings, LLC	FL	NIA	HealthSun Management, LLC	Ownership.	100.000	Anthem, Inc.	N	
			20-0660168		0001156039			FL					Anthem, Inc.		
	Inc			-			HealthSun Management, LLC		NIA	Highland Acquisition Holdings, LLC	Ownership	100.000		N	
0671 Anthem,	Inc		46-5250294		0001156039		HealthSun Physicians Network, LLC		NIA	Delivery Network, LLC	Ownership		Anthem, Inc.	N	
0671 Anthem	Inc.		46-3434016		0001156039		HealthSun Physicians Network I, LLC	FL	NIA	HealthSun Physicians Network, LLC	Ownership	100 000	Anthem, Inc.	N	
	Inc.		46-4308527	1	0001156039		Healthware Solutions, LLC		NIA	HealthSun Holdings, LLC	Ownership	100.000	Anthem, Inc.	N	1
	Inc	78972		.	0001156039		Healthy Alliance Life Insurance Company	MO	IA	RightCHOICE Managed Care, Inc	Ownership	100.000	Anthem, Inc	N	
	Inc.		47-3953545		0001156039		HEP AP Holdings, Inc.	DE	NIA	Imaging Management Holdings, L.L.C.	Ownership	100.000	Anthem. Inc.	N	
0671 Anthem	Inc		81-3867547		0001156039		Highland Holdco, Inc.	DE	NIA	ATH Holding Company, LLC	Ownership.	100.000	Anthem, Inc.	N	
,			81-3487249		0001156039				NIA			100.000	Anthem, Inc.		
	Inc						Highland Acquisition Holdings, LLC	DE		Highland Intermediate Holdings, LLC	Ownership			N	
0671 Anthem,	Inc		81-3471305		0001156039		Highland Intermediate Holdings, LLC	DE	NI A	Highland Investor Holdings, LLC	Ownership		Anthem, Inc	N	
0671 Anthem.	Inc.		81-3493196		0001156039		Highland Investor Holdings, LLC	DE	NIA	ATH Holding Company, LLC	Ownership	100.000	Anthem. Inc.	N	
							inginalia infootor horanigo, 220			Rocky Mountain Hospital and Medical					
	Inc	95473	. 84-1017384		0001156039		HMO Colorado, Inc.	CO	IA	Service, Inc	Ownership	100.000	Anthem, Inc	Y	0108
0671 Anthem.	Inc.		37-1216698		0001156039		HMO Missouri. Inc.	MO	ΙΑ	RightCHOICE Managed Care, Inc.	Ownership	100.000	Anthem, Inc.	N	
	Inc.				0001156039		Human Resource Associates, LLC	FL	NIA	HealthSun Holdings, LLC	Ownership	100.000	Anthem, Inc.	N	
	Inc		. 75-2619605		0001156039		Imaging Management Holdings, L.L.C	DE		ATH Holding Company, LLC	Ownership		Anthem, Inc	N	
0671 Anthem,	Inc		82-3062245		0001156039		IngenioRX, Inc.	IN	NI A	Newco Holdings, Inc.	Ownership		Anthem, Inc.	N	
0671 Anthem.	Inc				0001156039		Legato Health Technologies LLC	IN	NIA	Legato Holdings I, Inc.	Ownership	100.000	Anthem, Inc.	N.	
			00.0000701					IN.	NIA					N	
	Inc		82-3030791		0001156039		Legato Holdings I, Inc			Anthem, Inc	Ownership		Anthem, Inc		
0671 Anthem,	Inc		82-3031178		0001156039		Legato Holdings II, Inc.	IN	NI A	Legato Holdings I, Inc	Ownership		Anthem, Inc.	N	
0671 Anthem.	Inc.		02-0581429		0001156039		Living Complete Technologies, Inc.	MD	NIA	ATH Holding Company, LLC	Ownership	100.000	Anthem, Inc.	N	
	Inc.				0001156039		Marketing in Motion Gorup, LLC	FL	NIA	HealthSun Holdings, LLC	Ownership	100.000	Anthem, Inc.	N	
	IIIC				0001100039		marketing in motion dorup, LLC	· · · · FL	NIA		Owner strip		Antinem, mc.	N	
1		1		1	1	1			1	Anthem Health Plans of New Hampshire, Inc.	1		1	1	1
0671 Anthem,	Inc		02-0494919		0001156039		Matthew Thornton Health Plan, Inc.	NH	IIA		Ownership.		Anthem, Inc.	N	
	Inc.		46-5262131		0001156039		Memphis Supportive Care Partnership, LLC	TN	NIA	Nash Holding Company, LLC	Ownership	100.000	Anthem, Inc.	N	
AITUICIII,			- 10 0202101				momphilo ouppor live oure rai literality, LLC				omoromp		niterion, mo.	·	
		1		1	1	1				Compcare Health Services Insurance	I	1		1	1
	Inc		39-2013971	.	0001156039		Meridian Resource Company, LLC	WI	NI A	Corporation	Ownership	100.000	Anthem, Inc.	. N	
0671 Anthem.	Inc.		83-0892028		0001156039		Nash Holding Company, LLC	DE	NIA	ATH Holding Company, LLC	Ownership.	100.000	Anthem, Inc.	N	
	Inc		35-1840597		0001156039		National Government Services. Inc.	IN	NIA	Federal Government Solutions, LLC	Owner ship	100.000	Anthem. Inc.	N	
	Inc		46-1595582		0001156039		National Telehealth Network, LLC	DE	NIA	Sellcore, Inc	Ownership		Anthem, Inc	N	0105
	Inc		04-2919509		0001156039		New England Research Institute, Inc.	MA	NI A	Health Core, Inc.	Ownership	100.000	Anthem. Inc.	N	
	Inc.		82-3027094	1	0001156039		Newco Holdings, Inc.	IN	NIA	Anthem. Inc.	Ownership	100.000	Anthem, Inc.	N	
	Inc		81-5476630	-	0001156039		NGS Federal, LLC	IN	NI A	Federal Government Solutions, LLC	Ownership	100.000	Anthem, Inc	N	
0671 Anthem,	Inc		20-1336412		0001156039		Optimum Healthcare, Inc.		NIA	ATH Holding Company, LLC	Ownership		Anthem, Inc	N	
	Inc		95-4249368	1	0001156039		Park Square Holdings, Inc.	CA.	NIA	WellPoint California Services, Inc.	Ownership.	100.000	Anthem, Inc.	N	
	Inc.		95-4386221	1	0001156039		Park Square I, Inc.	CA	NIA	WellPoint California Services, Inc.	Ownership	100.000	Anthem, Inc.	N	
	Inc		95-4249345		0001156039		Park Square II, Inc	CA	NI A	WellPoint California Services, Inc	Ownership		Anthem, Inc	N	
0671 Anthem,	Inc.		27-1991772		0001156039		Pasteur Medical Birds Road, LLC		NI A	Pasteur Medical Holdings, LLC	Ownership	100.000	Anthem, Inc.	N	
	Inc.		20-2749389		0001156039		Pasteur Medical Center, LLC	DE	NIA	HealthSun Holdings, LLC	Ownership	100 000	Anthem Inc	N	
											ound on p				
	Inc		27-1366915		0001156039		Pasteur Medical Cutler Bay, LLC	FL		Pasteur Medical Holdings, LLC	Ownership		Anthem, Inc	N	
0671 Anthem,	Inc		20-0610128		0001156039		Pasteur Medical Group, LLC		NI A	Pasteur Medical Holdings, LLC	Ownership		Anthem, Inc.	N	
0671 Anthem.	Inc.		37-1668303		0001156039		Pasteur Medical Hialeah Gardens, LLC	FL		Pasteur Medical Holdings, LLC	Ownership	100.000	Anthem, Inc.	N	
	Inc.								NIA			100.000	Anthem, Inc.	N.	
			45-1616220		0001156039		Pasteur Medical Holdings, LLC	FL		HealthSun Holdings, LLC	Ownership				
0671 Anthem,	Inc		47-3464152		0001156039		Pasteur Medical Kendall, LLC		NIA	Pasteur Medical Holdings, LLC	Ownership		Anthem, Inc.	N	
			07.00/0/70	1	0001156039	1	Pasteur Medical Management, LLC		NIA	Pasteur Medical Holdings, LLC	Ownership	100.000	Anthem, Inc.	M	
0671 Anthem.	Inc		27-2810478		0001100039		Pasteur Medical Manadement IIC	FL	NIA			100 000	Anthem Inc	IN	

SCHEDULE Y PART 1A - DETAIL OF INSURANCE HOLDING COMPANY SYSTEM

Group Code Group Name .0671 Anthem, Inc. .067		ny ID	Federal RSSD CIK 0001156039	Name of Securities Exchange if Publicly Traded (U.S. or International)	Names of Parent, Subsidiaries Or Affiliates Pasteur Medical Miani Gardens, LLC	Domi- ciliary Loca- tion	Relation- ship to Reporting		Type of Control (Ownership, Board, Management, Attorney-in-Fact,	If Control is Owner- ship Provide		ls an SCA Filing Re-	
Code Group Name 0671 Anthem, Inc. 0671 Anthe	Compan Code	ny ID Number 33-1217936 27-2651017 26-0813665 27-2844265 45-4493353 56-2396739	RSSD CIK 0001156039 0001156039 0001156039 0001156039 0001156039	Exchange if Publicly Traded (U.S. or	Parent, Subsidiaries Or Affiliates	ciliary Loca-	ship to		of Control (Ownership, Board, Management, Attorney-in-Fact,	is Owner- ship Provide		SCA Filing	
Code Group Name .0671 Anthem, Inc. .0671	Compan Code	ny ID Number 33-1217936 27-2651017 26-0813665 27-2844265 45-4493353 56-2396739	RSSD CIK 0001156039 0001156039 0001156039 0001156039 0001156039	Exchange if Publicly Traded (U.S. or	Parent, Subsidiaries Or Affiliates	ciliary Loca-	ship to		(Ownership, Board, Management, Attorney-in-Fact,	is Owner- ship Provide		SCA Filing	
Code Group Name .0671 Anthem, Inc. .0671	Compan Code	ny ID Number 33-1217936 27-2651017 26-0813665 27-2844265 45-4493353 56-2396739	RSSD CIK 0001156039 0001156039 0001156039 0001156039 0001156039	Exchange if Publicly Traded (U.S. or	Parent, Subsidiaries Or Affiliates	ciliary Loca-	ship to		Board, Management, Attorney-in-Fact,	Owner- ship Provide		SCA Filing	
Code Group Name .0671 Anthem, Inc. .0671	Compan Code	ny ID Number 33-1217936 27-2651017 26-0813665 27-2844265 45-4493353 56-2396739	RSSD CIK 0001156039 0001156039 0001156039 0001156039 0001156039	Exchange if Publicly Traded (U.S. or	Parent, Subsidiaries Or Affiliates	ciliary Loca-	ship to		Management, Attorney-in-Fact,	ship Provide		Filing	
Code Group Name .0671 Anthem, Inc. .0671	Compan Code	ny ID Number 33-1217936 27-2651017 26-0813665 27-2844265 45-4493353 56-2396739	RSSD CIK 0001156039 0001156039 0001156039 0001156039 0001156039	if Publicly Traded (U.S. or	Parent, Subsidiaries Or Affiliates	ciliary Loca-	to		Attorney-in-Fact,	Provide			
Code Group Name .0671 Anthem, Inc. .0671	Compan Code	ny ID Number 33-1217936 27-2651017 26-0813665 27-2844265 45-4493353 56-2396739	RSSD CIK 0001156039 0001156039 0001156039 0001156039 0001156039	(U.S. or	Parent, Subsidiaries Or Affiliates	Loca-						Re-	
Code Group Name .0671 Anthem, Inc. .0671		Number 33-1217936 27-2651017 26-0813665 27-2844265 45-4493353 56-2396739	RSSD CIK 0001156039 0001156039 0001156039 0001156039 0001156039	1	Or Affiliates		Reporting						1
.0671 Anthem, Inc. .0671 </td <td></td> <td>33-1217936 27-2651017 26-0813665 27-2844265 45-4493353 56-2396739</td> <td>0001156039 0001156039 0001156039 0001156039 0001156039</td> <td>International)</td> <td></td> <td>tion</td> <td>-</td> <td>Directly Controlled by</td> <td>Influence,</td> <td>Percen-</td> <td>Ultimate Controlling</td> <td>quired?</td> <td></td>		33-1217936 27-2651017 26-0813665 27-2844265 45-4493353 56-2396739	0001156039 0001156039 0001156039 0001156039 0001156039	International)		tion	-	Directly Controlled by	Influence,	Percen-	Ultimate Controlling	quired?	
		27-2651017 26-0813665 27-2844265 45-4493353 56-2396739			Pastour Modical Miami Gardons IIC		Entity	(Name of Entity/Person)	Other)	tage	Entity(ies)/Person(s)	(Y/N)	*
0671 Anthem, Inc. 0671		26-0813665 27-2844265 45-4493353 56-2396739				FL		asteur Medical Holdings, LLC	Ownership		m, Inc	N	
0671 Anthem, Inc. 0671		27–2844265 45–4493353 56–2396739			Pasteur Medical North Miami Beach, LLC	FL		Pasteur Medical Holdings, LLC	Ownership		m, Inc	N	
0671 Anthem, Inc. 0671		45-4493353 56-2396739			Pasteur Medical Partners, LLC	FL		kealthSun Holdings, LLC	Ownership		m, Inc	N	
0671 Anthem, Inc. 0671		56-2396739	0001156039		Pasteur Pharmacy II, LLC	FL		lealthSun Holdings, LLC	Ownership		m, Inc	N	
0671 Anthem, Inc. 0671					Pasteur Pharmacy IV, LLC	FL		lealthSun Holdings, LLC	Ownership		m, Inc	N	
		47-0851593			Resolution Health, Inc.	DE		nthem Southeast, Inc	Ownership		m, Inc	N	
0671 Anthem, Inc. 0671	11011				RightCHOICE Managed Care, Inc.	DE	NIA A	nthem Holding Corp	Ownership	100.000 Anthe	m, Inc	N	
.0671 Anthem, Inc.					Rocky Mountain Hospital and Medical Service,								
.0671 Anthem, Inc. .0671 </td <td></td> <td></td> <td></td> <td></td> <td>Inc</td> <td>C0</td> <td></td> <td>TH Holding Company, LLC</td> <td>Ownership</td> <td></td> <td>m, Inc</td> <td>N</td> <td></td>					Inc	C0		TH Holding Company, LLC	Ownership		m, Inc	N	
0671 Anthem, Inc. 0671		20-0473316			SellCore, Inc	DE		nthem, Inc.	Ownership		m, Inc	N	
0671 Anthem, Inc.					Simply Healthcare Plans, Inc.	FL		MERIGROUP Corporation	Ownership		m, Inc	N	
.0671 Anthem, Inc.		55-0712302			Southeast Services, Inc.	VA		nthem Southeast, Inc.	Ownership		m, Inc	N	
.0671 Anthem, Inc.		45-4071004			State Sponsored DM Services, Inc.	IN		NICARE Specialty Services, Inc	Ownership		m, Inc	N	
0671 Anthem, Inc.		35-1835818			The Anthem Companies, Inc.	IN		TH Holding Company, LLC	Ownership		m, Inc	N	
0671 Anthem, Inc.		45-5443372			The Anthem Companies of California, Inc	CA		TH Holding Company, LLC	Ownership		m, Inc	N	
0671 Anthem, Inc.					TPX LLC	FL		lealthSun Holdings, LLC	Ownership		m, Inc	N	
0671 Anthem, Inc.		43-1967924	0001156039		TrustSolutions, LLC	WI		ederal Government Solutions, LLC	Ownership		m, Inc	N	
0671 Anthem, Inc.					UNICARE Health Plan of West Virginia, Inc	WV		NICARE National Services, Inc.	Ownership		m, Inc	N	
0671 Anthem, Inc.		36-3899137			UNICARE IIIinois Services, Inc	IL		NICARE National Services, Inc	Ownership		m, Inc	N	
.0671 Anthem, Inc.					UNICARE Life & Health Insurance Company	IN		NICARE National Services, Inc.	Ownership		m, Inc	N	
0671 Anthem, Inc		95-4635507			UNICARE National Services, Inc.	DE		nthem Holding Corp	Ownership		m, Inc	N	
		82-3300542			UNICARE Specialty Services, Inc.	DE		nthem Holding Corp.	Ownership		m, Inc	N	
0671 Anthem, Inc		20-0660563			Valus, Inc.	IN		ngenioRX, Inc.	Ownership		m, Inc	N	
0671 Anthem, Inc. 0671 Anthem, Inc. 0671 Anthem, Inc. 		20-0660644			WellMax Health Medical Centers, LLC	FL		elivery Network, LLC	Ownership		m, Inc	N	
0671 Anthem, Inc 0671 Anthem, Inc		36-4014617			WellMax Health Physicians Network, LLC	FL		elivery Network, LLC	Ownership		m, Inc	N	
0671 Anthem, Inc 0671 Anthem, Inc		20-4405193			WellPoint Acquisition, LLC	IN		nthem, Inc.	Ownership		m, Inc	N	
		20-2156380			WellPoint Behavioral Health, Inc.	DE		NICARE Specialty Services, Inc	Ownership		m, Inc	N	
0671 Anthem, Inc 0671 Anthem, Inc		95-4640531			WellPoint California Services, Inc.	DE		nthem Holding Corp.	Ownership		m, Inc	N	
		95-4657170			WellPoint Dental Services, Inc.	DE		NICARE Specialty Services, Inc.	Ownership		m, Inc m. Inc.	N	
,		81-2874917			WellPoint Health Solutions, Inc.	DE		ederal Government Solutions, LLC	0wnership			N	
		20-3620996			WellPoint Holding Corp	DE	NIA A	nthem, Inc	Ownership	100.000 Anthe	m, Inc	N	
0074		45.0700400	0001150000		WellPoint Information Technology Services,	~				400,000, 4,44			
		45-2736438 47-2546820			Inc. WellPoint Insurance Services, Inc.	CA		Ilue Cross of California	Ownership		m, Inc	N	
						HI		nthem, Inc.	Ownership		m, Inc	N	
		47 0540000			WellPoint Military Care Corporation	IN		ederal Government Solutions, LLC	Ownership		m, Inc	N	0107
		47-2546820		-	Wisconsin Collaborative Insurance Company			Crossroads Acquisition Corp IPMI. LLC	Ownership		m, Inc	N	0107
		47-5569628			WPMI (Shanghai) Enterprise Service Co. Ltd	CHN			Ownership		m, Inc m Inc	N	0100
			0001156039		WPMI, LLC	DE	NIA A	TH Holding Company, LLC	Ownership		m, Inc	N	0106

Asterisk	Explanation
0100	Insurer is deemed to be an insurance affiliate in column 10, but does not have an NAIC Company Code in column 3 because it is regulated by the New York State Department of Health.
0101	Insurer is deemed to be an insurance affiliate in column 10, but does not have an NAIC Company Code in column 3 because it is regulated by the California Department of Managed Health Care.
0102	Insurer is deemed to be an insurance affiliate in column 10, but does not have an NAIC Compnay Code in column 3 because it is regulated by the California Department of Managed Health Care.
0103	Insurer is deemed to be an insurance affiliate in column 10, but does not have an NAIC Company Code in column 3 because it is regulated by the California Department of Managed Health Care.
0104	Insurer is deemed to be an insurance affiliate in column 10, but does not have an NAIC Company Code in column 3 because it is regulated by the California Department of Managed Health Care.
0105	50% owned by unaffiliated investors
0106	30.09% owned by unaffiliated investors
0107	50% owned by an unaffiliated investor
0108	Received exemption from domestic regulator
0109	20% owned by an unaffiliated investor

Asterisk	Explanation
0110 L	Legato Health Technologies LLP is a Limited Liability Partnership formed under the laws of India, and is 99% owned by Legato Holdings I, Inc. an Indiana corporation, and 1% owned by Legato Holdings II, LLC, an Indiana Limited Liability company.
0111 /	ATH Holding Company, LLC holds an 89.67% ownership interest with certain former holders of Aspire Health, Inc. collectively holding the remainder of the shares

SUPPLEMENTAL EXHIBITS AND SCHEDULES INTERROGATORIES

The following supplemental reports are required to be filed as part of your statement filing. However, in the event that your company does not transact the type of business for which the special report must be filed, your response of NO to the specific interrogatory will be accepted in lieu of filing a "NONE" report and a bar code will be printed below. If the supplement is required of your company but is not being filed for whatever reason enter SEE EXPLANATION and provide an explanation following the interrogatory questions.

Response

1. Will the Medicare Part D Coverage Supplement be filed with the state of domicile and the NAIC with this statement? ...

NO

Explanation:

- 1.
- Bar Code:
- 1. Medicare Part D Coverage Supplement [Document Identifier 365]



STATEMENT AS OF JUNE 30, 2018 OF THE Amerigroup Tennessee, Inc. **OVERFLOW PAGE FOR WRITE-INS**

Addition	al Write-ins for Liabilities Line 23				
			Current Period		Prior Year
		1	2	3	4
		Covered	Uncovered	Total	Total
2304.	Other Liabilities				
2397.	Summary of remaining write-ins for Line 23 from overflow page	16,711	0	16,711	13,439

SCHEDULE A - VERIFICATION Real Estate

		1	2
			Prior Year Ended
		Year to Date	December 31
1.	Book/adjusted carrying value, December 31 of prior year		
2.	Cost of acquired:		
	2.1 Actual cost at time of acquisition		
	2.2 Additional investment made after acquisition		
3.	Current year change in encumbrances		
4.	Total gain (loss) on disposals		
5.	Deduct amounts received on disposals		
6.	Total foreign exchange change in book/adjusted orying and management of the second secon		
7.	Deduct current year's other than temporary impairment recognized		
8.	Deduct current year's depreciation		
9.	Book/adjusted carrying value at the end of current period (Lines 1+2+3+4-5+6-7-8)		
10.	Deduct total nonadmitted amounts		
11.	Statement value at end of current period (Line 9 minus Line 10)		

SCHEDULE B - VERIFICATION

	Mongage Loans		
		1	2
			Prior Year Ended
		Year to Date	December 31
1.	Book value/recorded investment excluding accrued interest, December 31 of prior year		
2.	Cost of acquired:		
	2.1 Actual cost at time of acquisition		
	2.2 Additional investment made after acquisition		
3.	Capitalized deferred interest and other		
4.	Accrual of discount		
5.	Unrealized valuation increase (decrease)		
6.	Total gain (loss) on disposals		
7.	Deduct amounts received on disposals		
8.	Deduct amortization of premium and mortgage in est part and comitme ess and a mitme ess		
9.	Total foreign exchange change in book value/receneed invoenent exchange accrued interest		
10.	Deduct current year's other than temporary impairment recognized		
11.	Book value/recorded investment excluding accrued interest at end of current period (Lines 1+2+3+4+5+6-7-8+9-10)		
12.	Total valuation allowance		
13.	Subtotal (Line 11 plus Line 12)		
14.	Deduct total nonadmitted amounts		
15.	Statement value at end of current period (Line 13 minus Line 14)		

SCHEDULE BA - VERIFICATION

	Other Long-Term Invested Assets	1	2
		1	Prior Year Ended
		Year to Date	December 31
1.	Book/adjusted carrying value, December 31 of prior year		
2.	Cost of acquired:		
	2.1 Actual cost at time of acquisition		
	2.2 Additional investment made after acquisition		
3.	Capitalized deferred interest and other		
4.	Accrual of discount		
5.	Unrealized valuation increase (decrease)		
6.	Total gain (loss) on disposals		
7.	Deduct amounts received on disposals		
8.	Deduct amortization of premium and depreciation		
9.	Total foreign exchange change in book/adjusted carrying value		
10.	Deduct current year's other than temporary impairment recognized		
11.	Book/adjusted carrying value at end of current period (Lines 1+2+3+4+5+6-7-8+9-10)		
12.	Deduct total nonadmitted amounts		
13.	Statement value at end of current period (Line 11 minus Line 12)		

SCHEDULE D - VERIFICATION

Bonds and Stocks

		1	2
			Prior Year Ended
		Year to Date	December 31
1.	Book/adjusted carrying value of bonds and stocks, December 31 of prior year		
2.	Cost of bonds and stocks acquired		
3.	Accrual of discount		
4.	Unrealized valuation increase (decrease)	(2,385,112)	
5.	Total gain (loss) on disposals		
6.	Deduct consideration for bonds and stocks disposed of		
7.	Deduct amortization of premium		
8.	Total foreign exchange change in book/adjusted carrying value		0
9.	Deduct current year's other than temporary impairment recognized		0
10.	Total investment income recognized as a result of prepayment penalties and/or acceleration fees		0
11.	Book/adjusted carrying value at end of current period (Lines 1+2+3+4+5-6-7+8-9+10)		
12.	Deduct total nonadmitted amounts		0
13.	Statement value at end of current period (Line 11 minus Line 12)	462,047,052	459,038,226

SCHEDULE D - PART 1B


Showing the Acquisitions, Dispositions and Non-Trading Activity During the Current Quarter for all Bonds and Preferred Stock by NAIC Designation

	During the Current Quarter to	2	3	4	5	6	7	8
	Book/Adjusted Carrying Value	Acquisitions	Dispositions	Non-Trading Activity	Book/Adjusted Carrying Value	Book/Adjusted Carrying Value	Book/Adjusted Carrying Value	Book/Adjusted Carrying Value
	Beginning	During	Dispositions	During	End of	End of	End of	December 31
NAIC Designation	of Current Quarter	Current Quarter	Current Quarter	Current Quarter	First Quarter	Second Quarter	Third Quarter	Prior Year
BONDS								
							0	
1. NAIC 1 (a)							0	
2. NAIC 2 (a)		6,661,981	7,529,423					
3. NAIC 3 (a)		8,851,148	4,737,478				0	
4. NAIC 4 (a)			1,534,774				0	14,612,918
5. NAIC 5 (a)		0	0			1,310,750	0	
6. NAIC 6 (a)	0	0	0	39,100	0	39,100	0	C
7. Total Bonds	458,300,522	40,972,786	35,484,897	(1,741,359)	458,300,522	462,047,052	0	459,038,226
PREFERRED STOCK								
FREI ERRED STOCK								
						_		
8. NAIC 1						0		
9. NAIC 2	0					0		
10. NAIC 3	0					0		
11. NAIC 4	0					0		
12. NAIC 5	0					0		
13. NAIC 6						0		
14. Total Preferred Stock	0	0	0	0	0	0	0	C
15. Total Bonds and Preferred Stock	458,300,522	40,972,786	35,484,897	(1,741,359)	458,300,522	462,047,052	0	459,038,226
	450,500,522	40,312,100	00,404,097	(1,741,009)	400,000,022	402,047,032	0	400,000,220

(a) Book/Adjusted Carrying Value column for the end of the current reporting period includes the following amount of short-term and cash equivalent bonds by NAIC designation:

SCHEDULE DA - PART 1





4 5 Paid for Accrued Interest Year-to-Date Interest Collected Year-to-Date

SCHEDULE DA - VERIFICATION S

|--|

		1	2
		Year To Date	Prior Year Ended December 31
1.	Book/adjusted carrying value, December 31 of prior year	0	49,910,916
2.	Cost of short-term investments acquired		1,144,929,933
3.	Accrual of discount		0
4.	Unrealized valuation increase (decrease)		0
5.	Total gain (loss) on disposals		0
6.	Deduct consideration received on disposals		1, 194, 840, 849
7.	Deduct amortization of premium		0
8.	Total foreign exchange change in book/adjusted carrying value		0
9.	Deduct current year's other than temporary impairment recognized		0
10.	Book/adjusted carrying value at end of current period (Lines 1+2+3+4+5-6-7+8-9)	0	0
11.	Deduct total nonadmitted amounts		0
12.	Statement value at end of current period (Line 10 minus Line 11)	0	0

Schedule DB - Part A - Verification - Options, Caps, Floors, Collars, Swaps and Forwards **NONE**

Schedule DB - Part B - Verification - Futures Contracts **NONE**

Schedule DB - Part C - Section 1 - Replication (Synthetic Asset) Transactions (RSATs) Open **NONE**

Schedule DB-Part C-Section 2-Reconciliation of Replication (Synthetic Asset) Transactions Open **NONE**

Schedule DB - Verification - Book/Adjusted Carrying Value, Fair Value and Potential Exposure of Derivatives

ΝΟΝΕ

SCHEDULE E - PART 2 - VERIFICATION

(Cash Equivalents)

		1	2
			Prior Year Ended
		Year To Date	December 31
1.	Book/adjusted carrying value, December 31 of prior year	5,205,666	0
2.	Cost of cash equivalents acquired		215,261,279
3.	Accrual of discount		0
4.	Unrealized valuation increase (decrease)		0
5.	Total gain (loss) on disposals		0
6.	Deduct consideration received on disposals	606,642,244	
7.	Deduct amortization of premium		0
8.	Total foreign exchange change in book/adjusted carrying value		0
9.	Deduct current year's other than temporary impairment recognized		0
10.	Book/adjusted carrying value at end of current period (Lines 1+2+3+4+5-6-7+8-9)	1,071,730	5,205,666
11.	Deduct total nonadmitted amounts		0
12.	Statement value at end of current period (Line 10 minus Line 11)	1,071,730	5,205,666

Schedule A - Part 2 - Real Estate Acquired and Additions Made

ΝΟΝΕ

Schedule A - Part 3 - Real Estate Disposed **NONE**

Schedule B - Part 2 - Mortgage Loans Acquired and Additions Made **NONE**

Schedule B - Part 3 - Mortgage Loans Disposed, Transferred or Repaid **NONE**

Schedule BA - Part 2 - Other Long-Term Invested Assets Acquired and Additions Made **NONE**

Schedule BA - Part 3 - Other Long-Term Invested Assets Disposed, Transferred or Repaid

ΝΟΝΕ

SCHEDULE D - PART 3

Show All Long-Term Bonds and Stock Acquired During the Current Quarter

1 2 5 4 5 6 7 8 9 MC model backed ba				Show All	Long-Term Bonds and Stock Acquired During the Current Quarter					
Longing Longing <t< td=""><td>1</td><td>2</td><td>3</td><td>4</td><td>5</td><td>6</td><td>7</td><td>8</td><td>9</td><td>10</td></t<>	1	2	3	4	5	6	7	8	9	10
Longing Longing <t< td=""><td></td><td></td><td></td><td></td><td></td><td></td><td></td><td></td><td></td><td>NAIC Desia-</td></t<>										NAIC Desia-
Date Date Date Name of Yanow Name										0
DOUGH Description Outs' Date Name of Vancor Since of Per Value Indexes of the Vancor 199900 Solution 1 Sonte Vancor						Number of			Daid for Accrued	
Interfactor Description Description Form Acquined Name of Verder Since Head Cont Per Value Distance Inf. 20000 Teal Cont 1.55 (and 1.5	011015									
Imbe 4 Low Larger Fails Ske Ling Ske Carlow Low Ske Carlow Res of Carlow Res of Carlow Low Ske Carlow <thlow carlow<="" ske="" th=""></thlow>										
319999. Source of Sourc	Identification	Description	Foreign	Acquired	Name of Vendor	Stock	Actual Cost	Par Value	Dividends	(a)
Symbol Institution Symbol Sy	3137BD-H7-4	FHLMC MULTIFAMILY STRUCTURED P SERIES 4384 CLASS BA 3.000% 08/15/43		04/24/2018	Bank of America					1
Symbol Institution Symbol Sy	3199999 Sub						952 500	1 000 000	2 167	XXX
mdsd mdsd <t< td=""><td></td><td></td><td></td><td>04/19/2019</td><td>Various</td><td></td><td></td><td>.,,</td><td></td><td></td></t<>				04/19/2019	Various			.,,		
1015-10 0.000011 Monos Monor Monos Mono										
Instruct										
NUMBER-14 NUMBER ON IF GROS VIN - 4000 VINA Add VINA State I Add VINA										
Name Name <th< td=""><td></td><td></td><td></td><td></td><td></td><td></td><td></td><td></td><td></td><td></td></th<>										
Non-2 Print Housses (0) State Office State Office State Office										
MBRE B M BRE B M STAD GMS A MAR STAD GMS A MAR STAD GMS A MAR ST										
Nome Action Action Action Action Action Action Nome Action										
SUB1-6-1 UD2: ON IF GERIG II. S00. 00/200 IF Free Energy 6.00. 00										
BN10-5-4 ULX BFT 0: S.300 (00 S.300 (00 S.300 (00 1 (110) BN10-1 ULX BFT 0: S.300 (00 S.300 (00 1 (110) BN10-1 ULX BFT 0: S.300 (00 S.300 (00 1 (110) BN10-1 ULX BFT 0: S.300 (00 S.300 (00 1 (110) BN10-1 S.300 (00 S.300 (00 S.300 (00 1 (110) BN10-1 S.300 (00 S.300 (00 S.300 (00 1 (110) BN10-1 S.300 (00 S.300 (00 S.300 (00 1 (110) BN10-1 S.300 (00 S.300 (00 S.300 (00 1 (110) SNS1-2 S.300 (00 S.300 (00 S.300 (00 1 (110) SNS1-2 S.300 (00 S.300 (00) S.300 (00) 1 (110) SNS1-2 S.300 (00) (00) S.300 (00) (00) S.300 (00) (00) 1 (110) SNS1-2 S.300 (00) (00) (00) S.300 (00) (00) (00) (00) (00) (00) (00) (
Institution Number of an and a state of a state state state of a state of a state state of a state of a								1		
(1005-1-4) MCENNE (FERDIS 144, 4/35 07/52) (1007-03) (1										
criss.4-9 used/or UFE (sold as R00 Sinter) Mail as R00 Origina Marka Origina Mark			. A							
6409-67 TOBRER For UND () 15 (01) 5 (01-0) (01										
thttp://discussion/di									······································	
SSB5-4 LUNK 07 SUS 01 4707 LEP11078 LEP11078 <thlep11078< th=""> LEP11078 <thlep11078< th=""></thlep11078<></thlep11078<>			D							
17052-6-4 C1188W 5001 201 108 108 40 52 001 201 201 201 201 201 201 201 201 20										
17052-6-4 C1188W 5001 201 108 108 40 52 001 201 201 201 201 201 201 201 201 20					Tax Free Exchange					
mmath constraint constraint <th< td=""><td></td><td></td><td></td><td></td><td>JP Morgan</td><td></td><td>4,291,006</td><td>4,250,000</td><td></td><td>1FE</td></th<>					JP Morgan		4,291,006	4,250,000		1FE
Start 4.0. Start 4.0.0. Start 4.0.0. Sta		OCTAGON INVESTMENT PARTNERS XV SERIES 2013-1A CLASS BR 144A 3.953% 07/17/30	D						······································	
0x861-4-3 Aix 0017142 0.007728 0.00778 0.007728 0.007728		GENERAL MILLS INC 3.200% 04/16/21		04/03/2018	Goldman Sachs & Co					
2004-00 Exit Contract Find with Setter 44 5.084 1.082.00	79546V-AL-0	SALLY HOLDINGS/SALLY CAP 5.625% 12/01/25			Various					3FE
Integration Light Mit Organ Strate Display Light Mit Mit Organ Strate Display Light Mit Mit Organ St	054561-AA-3	AXA EQUITABLE HOLDINGS I SERIES 144A 3.900% 04/20/23			J P Morgan .				.0	2FE
9x8784-1-3 9x820x110000x7818 to S18 to S1000x72 0,000 987 9E. 9x814-x-5 0x814 to S1000x72 0,000 0 9E. 9x814-x-5 0x814 to S1000x72 0,000 0 9E. 9x814-x-5 0x814 to S10000x72 0,000 0 9E. 9x814-x-5 0x814 to S10000x72 0,000 0 9E. 9x814-x-5 0x814 to S10000x72 0,0000 0 9E. 9x814-x-5 0x814 to S10000x70 0,00000000000000000000000000000000000	24704A-AC-0	DELL EQUIPMENT FINANCE TRUST SERIES 2018-1 CLASS A2B 144A 5.084% 10/22/20			Bony/Barclays Capital Inc		1,360,000		0	1FE
9x8784-1-3 9x820x110000x7818 to S18 to S1000x72 0,000 987 9E. 9x814-x-5 0x814 to S1000x72 0,000 0 9E. 9x814-x-5 0x814 to S1000x72 0,000 0 9E. 9x814-x-5 0x814 to S10000x72 0,000 0 9E. 9x814-x-5 0x814 to S10000x72 0,000 0 9E. 9x814-x-5 0x814 to S10000x72 0,0000 0 9E. 9x814-x-5 0x814 to S10000x70 0,00000000000000000000000000000000000	013822-AC-5	ALCOA NEDERLAND HOLDING SERIES 144A 6.125% 05/15/28	D	05/17/2018	J P Morgan		1,622,875	1,600,000		3FE
Statures gt p of the PT is 15 700 (607/28) Labora Securities 1,370,00 1,370,00 0 9E Statures Stature	847788-AT-3			04/16/2018				90,000		
81768-6-7 SND600 SMX SR1E 8001 3450 66/2/21 0.5176/2018 Chi (aga Lin Car) 959.28 \$60.00 0 9E 1058-16-6 BXX GR 403L IIC SR75 66/15/20 0.5172/018 Tat Enclose 950.200 0 9E 1055-16-6 BXX GR 403L IIC SR75 66/15/20 0.5172/018 Tat Enclose 950.200 0 9E 1055-16-6 BXX GR 401L IIC SR15 141 S200 (GR 402 0.5172/018 Tet Enclose 950.200 0 9E 1055-16-7 MEED CORP IIT SR151141 S200 (GR 404 0.5172/018 Fet Enclose 950.200 0 9E 1056-16-7 MEED CORP IIT SR151141 S200 (GR 404 950.1012/11 Fet Enclose 950.200 0 9E 1056-16-7 MEED CORP IIT SR151141 S200 (GR 404 950.2018 Part Issee 950.2018 1700.00 970.00 0 9E 1056-16-7 MEED SINIE INU SISE SINIE 143.5278 (MA1 S278 (MA1 S2	361841-AK-5			05/07/2018	Wachovia Securities		1.370.000	1.370.000	0	3FE
12008-0-0-0 DK 1.024. IN 0.5 875. 00/15/28 980.000 0 982 00510-0-5 DK 0.04 IN 0.5 875. 00/15/28 3001 12/20/23 DK 1/2/23 DK									0	
000510-4									0	
State Advance FMR Iskac OXP Senies 144 5, 250 (6/1/28)										
983114-4-3 WOMM HUTLS & REXRS SRIES 144 5.375 0.015/26										
00000-44-7 AMERI ORDIT AUTONDELE RECEI SERIES 20149 1-0.XSS B 3.2800 0/17/324 05/17/2018 Paribas 1.799.003 1.799.003 1.790.000 0 PE 00000-14-0 BMIT TEM-NCIDES INS SERIES 1444 5.5705 0/17/526 05/17/2018 Morgan Stanley 0.001.750 0.000 0 0.01 FE 00051-44-7 INIX SENIES 1444 5.5705 0/15/27 0.05/17/2018 Orcit Isiase, New York 1.700.000 1.700.000 0.00 0.00 FE 55354-0-7 NIX INIX SENIES 1444 5.5705 0/5/15/27 0.05/17/2018 Viarioas 0.07/17/018 Viarioas 1.001.000 .000.00 0.00 FE 553540-4-7 NIX INIX SENIES 1444 2.5505 0/5/15/27 0.05/17/2018 Viarioas 0.07/17/018 Viarioas 0.07/17/018 Viarioas 0.000.00 0.000 0.									0	
100003-A4-8 B0X TEXPANLOLES INC SPIIES 1444 5,578 00/75/26					Par i has				0	
200513-V-7 0H4LES SPHIBA COPP 2.61% 66/21/21					Nornan Stanley					
28244-E-1 IP/TEN SENIGR LUM PLOS SENES 2015-563 (LASS k2 14kl 3.568 (LAFS 11) 0					Gradit Suizes New York					
issistant issistant <t< td=""><td></td><td></td><td>n</td><td></td><td></td><td></td><td></td><td></td><td></td><td></td></t<>			n							
072744-C-7 BVER US FINANCE II LL CSRIES 14A 2.985% 06/25/21 0.61/12/018 J P Morgan 20.05% 20.05% 20.05% 0.01 27E 05306%-A-7 NWIPE OF F.75% 0.61/12/018 Bin/Micrai space factor 20.00 <t< td=""><td></td><td></td><td></td><td></td><td></td><td></td><td></td><td></td><td>100</td><td></td></t<>									100	
Bission Au-Ar NUKIFI CORP 6.70% (60/15/26		RAVER IN FINANCE II II C SERIES 1//A 2 065% 06/05/01			P Margan					
States										
389999. Subtotal - Bonds - Industrial and Miscellaneous (Unaffiliated) 40.020_286 41.850.668 65.234 XXX 83999997. Total - Bonds - Part 3 40.972,766 42.850.668 67.401 XXX 83999997. Total - Bonds - Part 3 XXX XXX XXX XXX 83999997. Total - Bonds - Part 5 XXX XXX XXX XXX 83999997. Total - Bonds 42.850.668 67.401 XXX 83999997. Total - Preferred Stocks - Part 5 0 XXX 0 XXX 83999997. Total - Preferred Stocks - Part 3 0 XXX 0 XXX 83999997. Total - Preferred Stocks - Part 3 0 XXX XXX XXX 83999997. Total - Common Stocks - Part 3 0 XXX XXX XXX 9799997. Total - Common Stocks - Part 3 0 XXX XXX XXX 9799997. Total - Common Stocks - Part 5 XXX XXX XXX XXX 9799997. Total - Common Stocks - Part 5 0 XXX XXX XXX 97999997. Total - Common Stocks 10 XXX <td< td=""><td></td><td></td><td></td><td></td><td></td><td></td><td></td><td></td><td></td><td></td></td<>										
8399997. Total - Bonds - Part 3 42,850,668 87,401 XXX 8399998. Total - Bonds - Part 5 XXX XXX <td></td> <td></td> <td></td> <td></td> <td></td> <td></td> <td>, , ,</td> <td>, ,</td> <td></td> <td></td>							, , ,	, ,		
839998. Total - Bonds - Part 5 XXX X								,,		
839999. Total - Bonds 42,850,668 87,401 XXX 8999997. Total - Preferred Stocks - Part 3 0 XXX 0 XXX 8999997. Total - Preferred Stocks - Part 5 XXX XXX XXX XXX XXX 8999999. Total - Preferred Stocks - Part 5 0 XXX XXX XXX XXX 8999997. Total - Preferred Stocks 0 XXX XXX XXX XXX 8999999. Total - Preferred Stocks 0 XXX 0 XXX 9799997. Total - Common Stocks - Part 3 0 XXX 0 XXX 9799999. Total - Common Stocks - Part 5 XXX XXX XXX XXX 97999999. Total - Common Stocks - Part 5 XXX XXX XXX 9799999. Total - Common Stocks Part 5 XXX XXX XXX 9899999. Total - Preferred and Common Stocks 0 XXX 0 XXX 9899999. Total - Preferred and Common Stocks 0 XXX 9XX 0 XXX 9999999. Totals 40,972,786 XXX 87,401 <td>8399997. Tota</td> <td>al - Bonds - Part 3</td> <td></td> <td></td> <td></td> <td></td> <td>40,972,786</td> <td>42,850,668</td> <td>87,401</td> <td>XXX</td>	8399997. Tota	al - Bonds - Part 3					40,972,786	42,850,668	87,401	XXX
839999. Total - Bonds 42,850,668 87,401 XXX 8999997. Total - Preferred Stocks - Part 3 0 XXX 0 XXX 8999997. Total - Preferred Stocks - Part 5 XXX XXX XXX XXX XXX 8999999. Total - Preferred Stocks - Part 5 0 XXX XXX XXX XXX 8999997. Total - Preferred Stocks 0 XXX XXX XXX XXX 8999999. Total - Preferred Stocks 0 XXX 0 XXX 9799997. Total - Common Stocks - Part 3 0 XXX 0 XXX 9799999. Total - Common Stocks - Part 5 XXX XXX XXX XXX 97999999. Total - Common Stocks - Part 5 XXX XXX XXX 9799999. Total - Common Stocks Part 5 XXX XXX XXX 9899999. Total - Preferred and Common Stocks 0 XXX 0 XXX 9899999. Total - Preferred and Common Stocks 0 XXX 9XX 0 XXX 9999999. Totals 40,972,786 XXX 87,401 <td>8399998, Tota</td> <td>al - Bonds - Part 5</td> <td>-</td> <td></td> <td></td> <td></td> <td>XXX</td> <td>XXX</td> <td>XXX</td> <td>XXX</td>	8399998, Tota	al - Bonds - Part 5	-				XXX	XXX	XXX	XXX
899997. Total - Preferred Stocks - Part 3 0 XXX 0 XXX 899998. Total - Preferred Stocks - Part 5 XXX										
899998. Total - Preferred Stocks - Part 5 XXX							40,972,786	1	87,401	
8999999. Total - Preferred Stocks0XXX0XXX979997. Total - Common Stocks - Part 30XXX0XXX979998. Total - Common Stocks - Part 5XXXXXXXXXXXXXXX9799999. Total - Common Stocks0XXXXXXXXXXXX9799999. Total - Common Stocks0XXX0XXX9799999. Total - Preferred and Common Stocks0XXX0XXX9999999. Total - Preferred and Common Stocks0XXX0XXX9999999 - Totals40.972,786XXX87,401XXX							0		0	
979997. Total - Common Stocks - Part 3 0 XXX 0 XXX 979998. Total - Common Stocks - Part 5 XXX 9799999. Total - Common Stocks - Part 5 0 XXX 90000 XXX 0 XXX 90000 1 <td< td=""><td>8999998. Tota</td><td>al - Preferred Stocks - Part 5</td><td></td><td></td><td></td><td></td><td>XXX</td><td>XXX</td><td>XXX</td><td>XXX</td></td<>	8999998. Tota	al - Preferred Stocks - Part 5					XXX	XXX	XXX	XXX
979997. Total - Common Stocks - Part 3 0 XXX 0 XXX 979998. Total - Common Stocks - Part 5 XXX 9799999. Total - Common Stocks - Part 5 0 XXX 90000 XXX 0 XXX 90000 1 <td< td=""><td>8999999 Tota</td><td>al - Preferred Stocks</td><td></td><td></td><td></td><td></td><td>0</td><td>XXX</td><td>0</td><td>XXX</td></td<>	8999999 Tota	al - Preferred Stocks					0	XXX	0	XXX
9799998. Total - Common Stocks - Part 5 XXX XXX XXX XXX XXX 9799999. Total - Common Stocks 0 XXX 0 XXX 9899999. Total - Preferred and Common Stocks 0 XXX 0 XXX 9999999 - Totals 40.972,786 XXX 87,401 XXX							0		0	
979999. Total - Common Stocks 0 XXX 0 XXX 9899999. Total - Preferred and Common Stocks 0 XXX 0 XXX 9999999 - Totals 40,972,786 XXX 87,401 XXX							*		0	
9899999. Total - Preferred and Common Stocks 0 XXX 0 XXX 9999999 - Totals 40.972,786 XXX 87,401 XXX							XXX		XXX	
9899999. Total - Preferred and Common Stocks 0 XXX 0 XXX 9999999 - Totals 40.972,786 XXX 87,401 XXX	9799999. Tota	al - Common Stocks					0	XXX	0	XXX
9999999 - Totals XXX 87,401 XXX									- -	
							40,9/2,786	~~~~	87,401	~~~

(a) For all common stock bearing the NAIC market indicator "U" provide: the number of such issues

SCHEDULE D - PART 4

Show All Long-Term Bonds and Stock Sold, Redeemed or Otherwise Disposed of During the Current Quarter

-						ing-renn bu			deemed of C		Jispuseu	or During t	ne Current Quarter							
1	2	3	4	5	6	7	8	9	10	Ch	ange In Bo	ok/Adjusted	Carrying Value	16	17	18	19	20	21	22
	-	Ŭ		8	Ŭ		Ŭ	0	10	11	12			- 10		10	10	20	21	
										11	12	13	14 15							
													Total Total							NAIC
												Current	Change in Foreign							Desig-
														D 1/						
												Year's	Book/ Exchange	Book/				Bond		nation
									Prior Year		Current	Other Thar	n Adjusted Change in	Adjusted	Foreign			Interest/	Stated	or
										Lines allows at			, ,			Peolized				-
									Book/	Unrealized	Year's	Temporary	/ Carrying Book	Carrying	Exchange	Realized		Stock	Con-	Market
CUSIP					Number of				Adjusted	Valuation	(Amor-	Impairmen	t Value /Adjusted	Value at	Gain	Gain	Total Gain	Dividends	tractual	In-
Ident-		For-	- Disposal	Name	Shares of	Consid-		Actual	Carrying	Increase/	tization)/	Recog-	(11 + 12 - Carrying	Disposal	(Loss) on	(Loss) on	(Loss) on	Received	Maturity	dicator
ification	Description	eign	n Date	of Purchaser	Stock	eration	Par Value	Cost	Value	(Decrease)	Accretion	nized	13) Value	Date	Disposal	Disposal	Disposal	DuringYear	Date	(a)
36179R-BW-8	GNMA 11 POOL MA2753 3.000% 04/20/45			Paydown						0	(1,065)	0			0	0	0		04/20/2045	1
	GNMA 11 POOL MA2826 3.500% 05/20/45		.06/01/2018	Pavdown		136,441	136,441			0	(5,243)	0		136,441	0	0	0	1.988		1
	GNMA 11 POOL MA3105 3.500% 09/20/45			Paydown						0	(1,901)	0	(1,901) 0		0	0	0	653		1
										0		0			0	0	0			
36179S-GK-7	GNMA 11 POOL MA3802 3.000% 07/20/46		06/01/2018 _	Paydown						0	(1,326)	0			0				07/20/2046	
36180J-V6-8	GNMA POOL AD6937 3.500% 03/20/43			. Paydown		6,202	6,202	6,710	6,684	0	(482)	0			0	0	0			. 1
36180K-B2-6	GNMA POOL AD7257 3.500% 03/15/43			Paydown						0	(3,569)	0			0	0	0		03/15/2043	. 1
3620AC-Z3-1	GNMA POOL 726262 5.000% 09/15/39			Paydown			10,878			0	(1,034)	0	(1,034)0		0	0				1
	GNMA POOL 710695 5.500% 07/15/39		06/01/2018	Paydown		27,615	27,615	31,550		0	(3,832)	0	(3,832) 0		0	0	0	518	.07/15/2039	1
																				1
0599999. 5	Subtotal - Bonds - U.S. Governments			-		396, 352	396, 352	415,340	414,804	0	(18,452)	0	(18,452) 0	396, 352	0	0	0	5,824	XXX	XXX
	FLORIDA ST BRD ED SERIES C 5.000% 06/01/21																			
34153P-Q3-5				ВВ&Т					704,001	0					0				06/01/2021	. 1FE
	LAMAR CONSOLIDATED INDEPENDENT 5.000%															,200	, 200			
513174-UT-7	02/15/23			DDC		1,712,903	1,520,000	1,814,470	1 704 061	0	(15 144)	0	(15 144) 0	1,709,117	0	3,786	3,786		00/15/0000	1FE
		1			·				1,724,261	0	(15,144)	0			0				02/15/2023	
2499999. 5	Subtotal - Bonds - U.S. Political Subdi	vision	ns of States,	Territories and Poss	essions	2,420,025	2,170,000	2,582,198	2,428,262	0	(21,232)	0	(21,232) 0	2,407,030	0	12,995	12,995	74,819	XXX	XXX
3128M7-W6-9	FHLMC POOL G05769 5.000% 12/01/39			Paydown						0	(2,535)	0			0	0	0		12/01/2039	1
3128M9-K2-7	FHLMC GOLD POOL G07213 3.500% 11/01/42			Paydown						0		0			0	0	0	227	11/01/2042	1
												0			0	0	0			
	FHLMC GOLD POOL G08564 4.500% 12/01/43			Paydown		65, 101				0	(3,709)			65, 101	0	0	0	1, 170	12/01/2043	
	FGLMC POOL A95259 4.000% 12/01/40			Paydown						0	(942)				0	0	0		12/01/2040	. 1
3132L7-YL-7	FHLMC POOL V82515 3.500% 06/01/46			Paydown						0	(2,435)	0	(2,435)		0	0	0		06/01/2046	. 1
3132M4-KD-6	FHLMC GOLD POOL Q24192 4.000% 01/01/44			Pavdown		103, 110	103, 110	109.763	109.548	0	(6,438)	0	(6,438)		0	0	0	1.659	.01/01/2044	1
31335A-2S-6	FHLMC GOLD POOL G60785 4.000% 08/01/46			Paydown		148,482	148,482	156,950	156,824	0	(8,342)		(8,342)	148,482	0	0	0	2,479	08/01/2046	1
										0			(2,654)	34.959	0	0	0	2,473		4
	FHLMC GOLD POOL G60237 4.500% 06/01/42			Paydown						0	(2,654)				0		0		06/01/2042	
31335A-YK-8	FHLMC GOLD POOL G60714 4.000% 01/01/46			Paydown			137,611		145,380	0	(7,769)				0	0	0	2,326	01/01/2046	. 1
31368H-M4-2	FNMA POOL 190379 5.500% 05/01/37			Paydown						0	(10 , 216)	0			0	0	0	2,072	05/01/2037	. 1
	FNMA SERIES 2013-45 CLASS CB 4.000%																			
3136AD-3F-4	12/25/42			Paydown						0	(2,765)	0			0	0	0		12/25/2042	1
	FHLMC MULTIFAMILY STRUCTURED SERIES 4182										(2,700)		(2,700)							·
0.407D0 V0 0			00/01/00/0			50.005	50.005				(0.010)		(0.010)	50.005				700	05 / 15 /00 / 1	
	CLASS KT 3.500% 05/15/41			Paydown						0	(3,019)				0	0	0		05/15/2041	·
3138AX-XV-8	FNMA POOL AJ6091 4.000% 12/01/41			Paydown			8,966			0	(602)	0			0	0	0	141	12/01/2041	. 1
3138E1-HX-8	FNMA POOL AJ8345 4.000% 12/01/41			Paydown				40,847		0	(2,506)	0			0	0	0	647	12/01/2041	. 1
3138EB-HW-8	FNMA POOL AK6544 3.000% 04/01/27			Paydown		40,328	40,328	42,843	42,248	0	(1,919)	0	(1,919) 0	40,328	0	0	0	517	04/01/2027	1
	FNMA POOL AL0241 4.000% 04/01/41			Paydown			6,613			0	(456)			6.613	0	0	0	111	04/01/2041	1
	FNMA POOL AL3093 3.500% 02/01/43			Paydown						0	(400)	0	(2,386)		0	0	0		02/01/2043	1
										0		0			0	0	0			
	FNMA POOL AL3186 5.500% 03/01/39			Paydown		5,988	5,988	6,643	6,621	0	(633)	0		5,988	0	0	0	142		
	FNMA POOL AL3307 4.000% 11/01/42			Paydown						0	(1,147)	0			0	0	0		11/01/2042	. 1
	FNMA POOL AL3344 4.500% 10/01/42			Paydown						0	(1,642)	0			0	0	0		10/01/2042	. 1
3138EL-BR-3	FNMA POOL AL3647 4.000% 12/01/42			Paydown							(2,750)				0	0	0		12/01/2042	. 1
3138EP-DB-7	FNMA POOL AL6397 3.500% 01/01/30			Paydown						n	(3,732)	٥	(3,732)		0	0	0	1,051	.01/01/2030	1
	FNMA POOL AL9789 3.000% 12/01/31			Paydown						0	(3,618)	0	(3,618) 0		n	n	0	1,772	12/01/2031	1
																	·0			1
3138ER-HV-5	FNMA POOL AL9243 4.500% 06/01/44			Paydown		107,315			115,835		(8,520)			107,315	0			1,980	06/01/2044	·
3138W9-MF-4	FNMA POOL AS0357 4.000% 09/01/43			. Paydown						0	(7,177)			113,792	0	0	0	1,925	09/01/2043	. 1
3138WC-TN-3	FNMA POOL AS3256 4.000% 09/01/44			Paydown					134,481	0	(8,225)	0			0	0	0	2, 141	09/01/2044	. 1
3138WD-2D-2	FNMA POOL AS4371 3.500% 02/01/45			Paydown						0	(826)	0			0	0	0	481	02/01/2045	1
3138WD-RW-3	FNMA POOL AS4100 4.500% 12/01/44			Paydown						0	(6,790)	0			0	0	0	1,283		1
	FNMA POOL AS4989 3.500% 05/01/45									0	(3,393)	0	(3,393)		0	0	0	1,817	05/01/2045	1
				Paydown						0		0			0	0	0			
3138WJ-GH-5	FNMA POOL AS8299 3.000% 11/01/46			Paydown								<u>0</u>			0	0	0	1,025	11/01/2046	· [
3138Y3-MT-5	FNMA POOL AX2169 4.000% 11/01/44			Paydown		19,501				0	(1,220)	0	(1,220)0		0	0	·0		11/01/2044	. 1
31402Q-2V-2	FNMA POOL 735288 5.000% 03/01/35			Paydown		14,007			15, 112	0	(1,105)	0			0	0	0		03/01/2035	. 1
31403D-DX-4	FNMA POOL 745418 5.500% 04/01/36	I		Paydown							(1,374)								04/01/2036	1
	FNMA POOL BC1509 3.000% 08/01/46	1		Paydown		100,822	100,822	105,233	105,095	n	(4,272)		(4,272)	100,822	n	n	0	1,322	08/01/2046	1
3140EV-VB-0															0	0				1
				Paydown						·0	(4,082)				0	·0	·····.		01/01/2040	· [
31416B-TA-6	FNMA POOL 995245 5.000% 01/01/39	1		Paydown						0	(2,624)	l0			·····0	······	ļ0	<u>5</u> 97	01/01/2039	
31416C-D3-7	FNMA POOL 995722 5.000% 05/01/38			Paydown						0	(2, 153)	0			0	0	0		05/01/2038	. 1
31416Y-XY-9	FNMA POOL AB3394 4.500% 08/01/41	1		Paydown						0	(1,848)				0	0			08/01/2041	. 1
	FNMA POOL AB9068 3.500% 04/01/43			Paydown						0	(433)	0	(433)		0	0	0		04/01/2043	1
	FNMA POOL AB9069 3.500% 04/01/43								61,926	^	(3,571)		(3,571) 0		۰ ۱	۰ ۱	^	841	04/01/2043	1
				Paydown	<u> </u>					·0					·0	·0	·······			· [·····
	FNMA POOL MA1770 4.500% 02/01/44			Paydown		60,719				0	(4,268)	0		60,719	0	0	0	1, 176	02/01/2044	. 1

SCHEDULE D - PART 4

Show All Long-Term Bonds and Stock Sold, Redeemed or Otherwise Disposed of During the Current Quarter

1 2 3 4 5 6 7 8 9 10	1	2	3	4	5	6	7		9	10			Ű,			16	17	18	19	20	21	22
Description Figure Fi	1	2	3	4	5	0	1	0	9	10				1 0		10	17	10	19	20	21	22
Bits For Description Monto Description Processo Description												12	13									NAIC
And in the section of the section is and interval in the section is and interval interva													Current									_
Bit Description Person Nume Person Person Person Person Person Person Person Person															0	Deels/				Dand		
Description Finance										Drive Vare		• •			0		E a series a				04-4-4	
CJSP Processor Pro														,	0							-
berry For Dispose Name Dispose Dis														, ,		, ,	0					
Instant Description englo Propose South Propose Propose Description			_																			
$ \begin{array}{ $														`				· · ·				
$ \begin{array}{c c c c c c c c c c c c c c c c c c c $			eign			Stock					(Decrease)		nized	,	Value		Disposal	Disposal	Disposal			(a)
Both off R > DF 00 PHR 1 = 100 Option of R > DF 00 PHR 1 = 100 Option of R > DF 00 PHR 1 = 100 Option of R > DF 00 PHR 1 = 100 Option of R > DF 00 PHR 1 = 100 Option of R > DF 00 PHR 1 = 100 Option of R > DF 00 PHR 1 = 100 Option Of R > DF 00 PHR 1 = 100 DF 00 PHR 1 = 100 DF 00 PHR											0		0		0		0	0	0			. 1
Memory Part Part Part Part Part Part Part Part	31419D-4K-4			06/01/2018	Paydown						0	(1,644)	0	(1,644)	0		0	0	0		03/01/2041	. 1
Bills and No. Jier Jier Beils. Wales Bartes Filts of the set of	69/517_0P_/		•	05/15/2019	Piper leffries & Co		2 422 701	2 100 000	2 208 172	2 242 840	0	(7, 290)	0	(7, 290)	0	2 225 569	0	197 222	197 222	92 /17	09/01/2020	100
number number<	004317-0D-4				riper Jerries α co			2,100,000	2,300,173		0	(1,200)	0	(1,200)	0		0	107,223				
3199990 Subsci	812643-JM-7			05/21/2018	Piper Jeffries & Co		816.578	750.000	880.575	810.887	0	(6,603)	0	(6,603)	0	804.284	0	12,293	12,293	33.542	07/01/2021	1FE
Barel 10 Barel 10 (all column) Barel 10			nues						,	,	0	, , ,	0	, , ,	0	, ,	0	,	,			
matrix			1	06/22/2018	Call 100.0000						-		0		-		0					
mark							,									,				,		
Definite of 2002 Intra feature 1,00,00<	023135-AR-7		.	06/06/2018	Tax Free Exchange						0		0		0		0	0	0	7 , 345	08/21/2020	2FE
$ \begin{array}{c c c c c c c c c c c c c c c c c c c $																						
$1407 + 3 \\ 1407 + 3 $	06051G-GV-5	12/20/23					1,630,937	1,637,000	1,630,518	1,630,548	0		0		0	1,630,937	0	0	0		12/20/2023	1FE
Display - Dis	115697 40 0	PROWN FORMAN CORP 2 FOOV 04/15/25		05 /20 /20 10			1 222 100	1 007 000	1 001 515	0	0	116	0	116	0	1 001 600	0	550	550	7 754	04/15/0005	100
Burnet Control in Sunt 54.0 Sunt 75 Har State										576 000	81 064		0		0		0					
1350-06 1007/200 11fd Nineling Lo 45100 45000 45700 1008 3 3 9												(1,700)										
Sample - Barting Hank Ling - Less 06 24/21 Section - State - S	131347-CK-0				Stifel Nicolaus & Co							0	0		0		0	(36,700)	(36,700)		06/01/2026	3FE
Strong A												(12,654)	0		0		0					
373114-03 30000 65/07/001 8 bacop 1,21/26 1,30000 5,374.300 <	37247D-AP-1			05/31/2018	Pershing							0	0		0		0	(40,090)	(40,090)		09/24/2021	4FE
shth Shth <th< th=""><th>0700411 40 0</th><th>GEORGIA PACIFIC SERIES 144A 3.734% 07/15/23</th><th>3</th><th>05 (00 (0040</th><th>10 D</th><th></th><th>4 044 050</th><th>4 000 000</th><th>4 400 004</th><th>4 400 007</th><th></th><th></th><th></th><th></th><th></th><th>4 400 007</th><th>0</th><th>44.050</th><th>44.050</th><th>00.004</th><th>07 (45 (0000</th><th>455</th></th<>	0700411 40 0	GEORGIA PACIFIC SERIES 144A 3.734% 07/15/23	3	05 (00 (0040	10 D		4 044 050	4 000 000	4 400 004	4 400 007						4 400 007	0	44.050	44.050	00.004	07 (45 (0000	455
genult genult<											0	0	0		0		0					
Sample -40 Sample -40 <th>301410-111-7</th> <th></th> <th></th> <th></th> <th></th> <th></th> <th></th> <th>1,3/3,000</th> <th></th> <th>u</th> <th>0</th> <th></th> <th>0</th> <th></th> <th>0</th> <th></th> <th>0</th> <th>(20,579)</th> <th>(20,5/9)</th> <th></th> <th></th> <th></th>	301410-111-7							1,3/3,000		u	0		0		0		0	(20,579)	(20,5/9)			
APRE OWNER APRE Strikt Strikt <th< th=""><th></th><th></th><th></th><th>.04/10/2018</th><th>100.000</th><th></th><th>5.026</th><th>.5.026</th><th>.5.026</th><th>.5.026</th><th>0</th><th>0</th><th>0</th><th>0</th><th>0</th><th>5.026</th><th>0</th><th>0</th><th>0</th><th></th><th>10/10/2019</th><th>1FE</th></th<>				.04/10/2018	100.000		5.026	.5.026	.5.026	.5.026	0	0	0	0	0	5.026	0	0	0		10/10/2019	1FE
dedd2-+0 21 0.458 / 2 2 02% (0/15/47 (0/0/2018) 29 yman 557; 148 .0 .6, 279 .0 .6, 279 .0 .6, 279 .0 <th></th> <th></th> <th></th> <th>05/30/2018</th> <th>Piper Jeffries & Co</th> <th></th> <th></th> <th></th> <th></th> <th></th> <th>0</th> <th>(1,963)</th> <th>0</th> <th>(1,963)</th> <th>0</th> <th></th> <th>0</th> <th>(57,872)</th> <th>(57,872)</th> <th></th> <th></th> <th></th>				05/30/2018	Piper Jeffries & Co						0	(1,963)	0	(1,963)	0		0	(57,872)	(57,872)			
Setes: Field 4 A 7261 1172/27 6/71172/58 Tar Free Exchange 480.00 4																						
52807-01 URMR 02P SRIES 144 5.250 (00/763) 0.69(11/27)8 The ref be bundly 5 0.5917-02					,						0	(6,279)	0		0		0	0	0			
5688-9-1 WARTNO (01 COP 4.400 (7):72/2 66/11/2018 Bank of America 1,502,95 1,302,000 1,494,500 1,494,500 0,000 0,000 0,000 0,1494,890 0,0 3,661 3,661 5,084 6,01/7/2027 FE Soft 34-74 MIXIN (01 COP 4.4000 (7):27/2027 6,01 1,302,950 1,302,050 1,349,480 0,0 3,00 3,611 3,661 7,028 6,01/7/2027 FE Soft 34-74 MIXIN (01 COP 4.4000 (7):27/2027 6,01 1,302,080 1,355,68 0,0 0,0 9 0 1,355,68 0,0 3,651 3,661 7,028 6,04/7/2028 FE Soft 34-76 0/17/274 6,01 1,302,080 1,402,88 1,402,89 0 0 1,402,89 0 1,410,89 1,402,89 1,402,89 1,402,89											0	0	0		0		0	0	0			
Biology F-F											0	0	0		0		0					
S013H-F-9 WIGNI TOMLOUTION SERIES 144 5200 (77,749) 6,11 103,389 7,7,80 9,1135,587 9 3,651 7,7,80 9,04/02/023 FE. S05112-6-9 01/15/24 00/15/23 01/15/24 01	000040 Ai 1				Dank of America			1,000,000				200		200			0	0,004	0,004		91/15/2021	0.5
5611-26-9 0/15/24 FE	58013M-FE-9				Paribas		1, 139, 238	1,136,000	1, 135, 568	0	0		0		0	1, 135, 587	0				04/01/2023	2FE
640470-6-5 INART HU-TLATIC LLC 10000X 1230/28		MICRON TECHNOLOGY INC SERIES 144A 5.250%																				
B8888-8-9 6V4.2C COMPARTIN 2 4 000 9015/23											0		0		0		0					
BRINT SPRINT S											0	0	0		0		0					
85000+NA-B 09/20/21 09/20/21 00/20/201	68389X-BL-8			04/18/2018			1,435,605	1,500,000	1,508,565		0	(366)	0	(366)	0		0	(70,986)	(70,986)			. 1FE
Bit B	85208N-44-8			06/20/2018			28 125	28 125	28 125	28 124	0	0	0	0	0	28 124	0	1	1	473	09/20/2021	2FF
1003401-4E-4 06/03/2018 - - 06/03/2018 - - 06/03/2012 2FE 95255-40-8 0F/15/201 0F/15/2018 - 0F/15/201 953,346 910,000 916,750 913,375 - 1,210 - 6633 0 944,012 0 (4,012) - 95,956 07/15/201 9FE 960113-M-3 4,75% 0F/15/2018 0F/15/2018 <th>00200N AA 0</th> <th></th> <th></th> <th></th> <th>Redemption 100.0000</th> <th></th> <th></th> <th></th> <th></th> <th></th> <th></th> <th></th> <th></th> <th>0</th> <th></th> <th></th> <th>0</th> <th>''</th> <th></th> <th></th> <th></th> <th></th>	00200N AA 0				Redemption 100.0000									0			0	''				
Bits T CORPORT IN SERIES 14A 4.75% D/30/2018 Call 102.7652 935,346 910,000 916,750 913,375 1,210 (.572) 0. 6.38 0. 914,012	90345W-AE-4	06/03/21		06/03/2018			17,518				0	(145)	0	(145)	0		0	(983)	(983)		06/03/2021	2FE
MestLake OFBIOAL COOP Series Series VII		WEST CORPORATION SERIES 144A 4.750%											l i		1							
	952355-AQ-8			04/30/2018	Call 102.7852						1,210	(572)	0	638	0	914,012	0	(4,012)	(4,012)		07/15/2021	3FE
Number Num Num Number Number Number Number Number Number Number	000410 45 0			05 /15 /0010	0-11 100 1000		1 040 000	1 000 000	1 005 045	1 000 044	^	004	_	004	_	1 007 040	^	10,050	10, 050	00.005	05 /15 /0000	055
	960413-AK-3			00/15/2018	Uali 102.4380		1,946,322			I,880,841	0	801	0	801	0	1,887,642	0		12,358		vo/ 15/2023	2rt
OCTAGON INVESTIBINT PARTNERS 26 SERIES 16-1A (2ASS B1 144A 4.776% 04/15/27) 0 06/13/2018 Paydoin	91911K-AJ-1		A	05/31/2018	J P Morgan		145.775	140.000	141, 150	140.945	0	(115)	0	(115)	0	140.829	0	4.946	4.946	6.547	03/15/2022	3FE
3899999. Subtotal - Bonds - Industrial and Miscellaneous (Unaffiliated) 29,300,739 28,402,837 27,370,940 23,114,563 143,858 (24,197) 0 119,661 0 27,305,630 0 895,480 894,322 XXX XXX 8399997. Total - Bonds - Part 4 36,692,517 36,155,221 36,038,988 31,485,514 143,858 (21,981) 0 (72,023) 0 35,484,896 0 1,107,991 1,040,591 XXX XXX 8399998. Total - Bonds - Part 5 XXX								,														
8399997. Total - Bonds - Part 4 36,692,517 36,155,221 39,033,988 31,485,514 143,858 (215,881) 0 (72,023) 0 35,484,896 0 1,107,991 1,107,991 1,040,591 XXX XXX 8399998. Total - Bonds - Part 5 XXX <	67590Y-AC-4	CLASS B1 144A 4.776% 04/15/27	D	06/13/2018	Paydown			3, 100,000	3,100,000	3, 100,000	0	0	0	0	0	3, 100,000	0	0	0		04/15/2027	1FE
8399998. Total - Bonds - Part 5 XXX	3899999. \$	Subtotal - Bonds - Industrial and Misc	ellaneo	us (Unaffili	ated)		28,300,739	28,402,837	27,370,940	23, 114, 563	143,858	(24, 197)	0	119,661	0	27,305,630	0	895,480	895,480	804,322	XXX	XXX
8399999. Total - Bonds 36,692,517 36,155,221 36,038,988 31,485,514 143,858 (215,881) 0 (72,023) 0 35,448,896 0 1,107,991 1,040,591 XXX XXX 8999997. Total - Preferred Stocks - Part 4 0 0 XXX XX 0	8399997.	Fotal - Bonds - Part 4					36,692,517	36,155,221	36,038,988	31,485,514	143,858	(215,881)	0	(72,023)	0	35,484,896	0	1,107,991	1,107,991	1,040,591	XXX	XXX
8399999. Total - Bonds 36,692,517 36,155,221 36,038,988 31,485,514 143,858 (215,881) 0 (72,023) 0 35,448,896 0 1,107,991 1,040,591 XXX XXX 8999997. Total - Preferred Stocks - Part 4 0 0 XXX XX 0	8399998.	Fotal - Bonds - Part 5					XXX	XXX	XXX	XXX	XXX	XXX	XXX	XXX	XXX	XXX	XXX	XXX	XXX	XXX	XXX	XXX
8999997. Total - Preferred Stocks - Part 4 0 0 XX 0															0							
8999998. Total - Preferred Stocks - Part 5 XXX XXX XXX XXX XXX XXX XXX XXX XXX							00,002,017						۰ ۱		0		•	1,107,001	1 1	1 1.1		
							XXX		0	*	o	•	XXX	0	÷	•	•	XXX	•	v		
										^^^^	^^^^	^^^^			^^^^		^^^^			^^^^		
	09999999.	I ULAI - FIEIEITEU SLOCKS					0	~~~	0	0	0	0	0	0	0	0	0	0	0	0	~~~	~~~

SCHEDULE D - PART 4

Show All Long-Term Bonds and Stock Sold, Redeemed or Otherwise Disposed of During the Current Quarter

1	2	3	4	5	6	7	8	9	10			ok/Adjusted			16	17	18	19	20	21	22
										11	12	13	14	15							
													Total	Total							NAIC
												Current	Change in	Foreign							Desig-
												Year's	Book/	Exchange	Book/				Bond		nation
									Prior Year		Current	Other Than	Adjusted	Change in	Adjusted	Foreign			Interest/	Stated	or
									Book/	Unrealized	Year's	Temporary	Carrying	Book	Carrying	Exchange			Stock	Con-	Market
CUSIP					Number of				Adjusted	Valuation	(Amor-	Impairment	Value	/Adjusted	Value at	Gain	Gain	Total Gain	Dividends	tractual	In-
Ident-		For-	Disposal	Name	Shares of	Consid-		Actual	Carrying	Increase/	tization)/	Recog-	(11 + 12 -	Carrying	Disposal	(Loss) on		(Loss) on	Received	Maturity	dicator
ification	Description	eign	Date	of Purchaser	Stock	eration	Par Value	Cost	Value	(Decrease)	Accretion	nized	13)	Value	Date	Disposal	Disposal	Disposal	DuringYear	Date	(a)
9799997. T	otal - Common Stocks - Part 4					0	XXX	0	0	0	0	0	0	0	0	0	0	0	0	XXX	XXX
9799998. T	otal - Common Stocks - Part 5					XXX	XXX	XXX	XXX	XXX	XXX	XXX	XXX	XXX	XXX	XXX	XXX	XXX	XXX	XXX	XXX
9799999. T	otal - Common Stocks					0	XXX	0	0	0	0	0	0	0	0	0	0	0	0	XXX	XXX
9899999. T	otal - Preferred and Common Stoc	ks				0	XXX	0	0	0	0	0	0	0	0	0	0	0	0	XXX	XXX
9999999 - 1	Totals					36,692,517	XXX	36,038,988	31,485,514	143,858	(215,881)	0	(72,023)	0	35,484,896	0	1,107,991	1,107,991	1,040,591	XXX	XXX

(a) For all common stock bearing the NAIC market indicator "U" provide: the number of such issues.....

Schedule DB - Part A - Section 1 - Options, Caps, Floors, Collars, Swaps and Forwards Open **NONE**

Schedule DB - Part B - Section 1 - Futures Contracts Open

Schedule DB - Part B - Section 1B - Brokers with whom cash deposits have been made **NONE**

Schedule DB - Part D - Section 1 - Counterparty Exposure for Derivative Instruments Open **NONE**

Schedule DB - Part D-Section 2 - Collateral for Derivative Instruments Open - Pledged By **NONE**

Schedule DB - Part D-Section 2 - Collateral for Derivative Instruments Open - Pledged To

NONE

SCHEDULE DL - PART 1

SECURITIES LENDING COLLATERAL ASSETS Reinvested Collateral Assets Owned Current Statement Date (Securities lending collateral assets reported in aggregate on Line 10 of the Assets page and not included on Schedules A, B, BA, D, DB and E)

1	es lending collateral assets reported in aggregate on Line 10 2	3	4		5	edules A, B, BA, D, 6	DB and E) 7
CUSIP	Description	Codo	NA Design	nation/		Book/Adjusted	Maturity Data
Identification 912810-EF-1	Description UNITED STATES OF AMERICA BOND FIXED 8.75% 15/MAY/2020 USD 100	Code	Market I		Fair Value	Carrying Value	Maturity Date
912810-EL-8	UNITED STATES OF AMERICA BOND FIXED 8% 15/NOV/2021 USD 100		1				
912810-FM-5 912810-FQ-6	UNITED STATES OF AMERICA BOND FIXED 6.25% 15/MAY/2030 USD 100 UNITED STATES OF AMERICA BOND FIXED 3.375% 15/APR/2032 USD 100		1	l	8,476 	8,476 .18,781	
912810-FR-4	UNITED STATES OF AMERICA BOND FIXED 3.373% 13/APA/2032 03D 100		1				
912810-FS-2	UNITED STATES OF AMERICA BOND FIXED 2% 15/JAN/2026 USD 100		1	L			
912810-RB-6 912810-RC-4	UNITED STATES OF AMERICA BOND FIXED 2.875% 15/MAY/2043 USD 100 UNITED STATES OF AMERICA BOND FIXED 3.625% 15/AUG/2043 USD 100		1				
912810-RG-5	UNITED STATES OF AMERICA BOND FIXED 3.375% 15/MAY/2044 USD 100		1				
912810-RJ-9 912810-RK-6	UNITED STATES OF AMERICA BOND FIXED 3% 15/NOV/2044 USD 100 UNITED STATES OF AMERICA BOND FIXED 2.5% 15/FEB/2045 USD 100		1				
912810-RT-7	UNITED STATES OF AMERICA BOND FIXED 2.25% 15/AUG/2046 USD 100		1	l			
912810-RU-4 912810-RX-8	UNITED STATES OF AMERICA BOND FIXED 2.875% 15/NOV/2046 USD 100 UNITED STATES OF AMERICA BOND FIXED 3% 15/MAY/2047 USD 100		1	l	2,503 67,350		
912810-SA-7	UNITED STATES OF AMERICA BOND FIXED 3% 15/FEB/2048 USD 100		1				
912828-2K-5 912828-2P-4	UNITED STATES OF AMERICA NOTES FIXED 1.375% 31/JUL/2019 USD 100 UNITED STATES OF AMERICA NOTES FIXED 1.875% 31/JUL/2022 USD 100		1	L			
912828-2X-7	UNITED STATES OF AMERICA NOTES FIXED 1.875% 31/JOL/2022 USD 100 UNITED STATES OF AMERICA NOTES FIXED 1.375% 30/SEP/2019 USD 100						
912828-2Y-5	UNITED STATES OF AMERICA NOTES FIXED 2.125% 30/SEP/2024 USD 100		1				
912828-3N-8 912828-3R-9	UNITED STATES OF AMERICA NOTES FIXED 1.875% 31/DEC/2019 USD 100 UNITED STATES OF AMERICA NOTES FIXED .5% 15/JAN/2028 USD 100		1				
912828-3\-8	UNITED STATES OF AMERICA NOTES FIXED 2.75% 15/FEB/2028 USD 100		1	l			
912828-3X-6 912828-B2-5	UNITED STATES OF AMERICA NOTES FIXED 2.25% 15/FEB/2021 USD 100 UNITED STATES OF AMERICA NOTES FIXED .625% 15/JAN/2024 USD 100		1				
912828-C5-7	UNITED STATES OF AMERICA NOTES FIXED .023% 13/JAN/2024 USD 100		1				
912828-D7-2	UNITED STATES OF AMERICA NOTES FIXED 2% 31/AUG/2021 USD 100		1				
912828-F6-2 912828-G3-8	UNITED STATES OF AMERICA NOTES FIXED 1.5% 31/OCT/2019 USD 100 UNITED STATES OF AMERICA NOTES FIXED 2.25% 15/NOV/2024 USD 100		1		4,910 6,108	4,910 6,108	
912828-G5-3	UNITED STATES OF AMERICA NOTES FIXED 1.875% 30/NOV/2021 USD 100		1	l			
912828-G6-1 912828-H8-6	UNITED STATES OF AMERICA NOTES FIXED 1.5% 30/NOV/2019 USD 100 UNITED STATES OF AMERICA NOTES FIXED 1.5% 31/JAN/2022 USD 100		1		5,455 		
912828-J2-7	UNITED STATES OF AMERICA NOTES FIXED 2% 15/FEB/2025 USD 100		1	l			
912828-J5-0	UNITED STATES OF AMERICA NOTES FIXED 1.375% 29/FEB/2020 USD 100		1				
912828-J8-4 912828-K3-3	UNITED STATES OF AMERICA NOTES FIXED 1.375% 31/MAR/2020 USD 100 UNITED STATES OF AMERICA NOTES FIXED .125% 15/APR/2020 USD 100				21,772 10,094		
912828-K7-4	UNITED STATES OF AMERICA NOTES FIXED 2% 15/AUG/2025 USD 100		1	l			
912828-M4-9 912828-N3-0	UNITED STATES OF AMERICA NOTES FIXED 1.875% 31/OCT/2022 USD 100 UNITED STATES OF AMERICA NOTES FIXED 2.125% 31/DEC/2022 USD 100		1				
912828-NT-3	UNITED STATES OF AMERICA NOTES FIXED 2.625% 15/AUG/2020 USD 100		1	l			
912828-Q3-7	UNITED STATES OF AMERICA NOTES FIXED 1.25% 31/MAR/2021 USD 100		1				
912828-R7-7 912828-S5-0	UNITED STATES OF AMERICA NOTES FIXED 1.375% 31/MAY/2021 USD 100 UNITED STATES OF AMERICA NOTES FIXED .125% 15/JUL/2026 USD 100		1				
912828-SV-3	UNITED STATES OF AMERICA NOTES FIXED 1.75% 15/MAY/2022 USD 100		1		8,861		
912828-TJ-9 912828-U2-4	UNITED STATES OF AMERICA NOTES FIXED 1.625% 15/AUG/2022 USD 100 UNITED STATES OF AMERICA NOTES FIXED 2% 15/NOV/2026 USD 100		1				
912828-UF-5	UNITED STATES OF AMERICA NOTES FIXED 1.125% 31/DEC/2019 USD 100		1				
912828-UH-1 912828-UL-2	UNITED STATES OF AMERICA NOTES FIXED .125% 15/JAN/2023 USD 100 UNITED STATES OF AMERICA NOTES FIXED 1.375% 31/JAN/2020 USD 100		1		1,802 38,658	1,802 38,658	
912828-V9-8	UNITED STATES OF AMERICA NOTES FIXED 1.373% 31/JAN/2020 03D 100 UNITED STATES OF AMERICA NOTES FIXED 2.25% 15/FEB/2027 USD 100		1				
912828-VB-3	UNITED STATES OF AMERICA NOTES FIXED 1.75% 15/MAY/2023 USD 100		1		6,767	6,767	
912828-VS-6 912828-VV-9	UNITED STATES OF AMERICA NOTES FIXED 2.5% 15/AUG/2023 USD 100 UNITED STATES OF AMERICA NOTES FIXED 2.125% 31/AUG/2020 USD 100		1		4,853 21.891	4,853 	
912828-W7-1	UNITED STATES OF AMERICA NOTES FIXED 2.125% 31/MAR/2024 USD 100		1				
912828-WC-0 912828-WJ-5	UNITED STATES OF AMERICA NOTES FIXED 1.75% 31/OCT/2020 USD 100 UNITED STATES OF AMERICA NOTES FIXED 2.5% 15/MAY/2024 USD 100		1				
912828-X2-1	UNITED STATES OF AMERICA NOTES FIXED 2.5% 15/MPR/2024 000 100		1				
912828-XB-1	UNITED STATES OF AMERICA NOTES FIXED 2.125% 15/MAY/2025 USD 100		1	l	6,735	6,735	10.07
	otal - Bonds - U.S. Governments - Issuer Obligations				1,775,533	1,775,533	XXX
	I - U.S. Government Bonds I - All Other Government Bonds				1,775,533	1,775,533	XXX XXX
	I - U.S. States, Territories and Possessions Bonds				0	0	XXX
	- U.S. Political Subdivisions Bonds				0	0	XXX
	- U.S. Special Revenues Bonds				0	0	XXX
06417G-Q2-7 06417G-Q2-7	BANK OF NOVA SCOTIA HOUSTON		1	l			
20271E-NM-7	COMMONWEALTH BANK AUS, NEW YORK			 			
20271E-NM-7	COMMONWEALTH BANK AUS, NEW YORK		1	l			
	otal - Bonds - Industrial and Miscellaneous (Unaffiliated) - Issuer Oblig	ations			712,402	711,804	XXX
	 Industrial and Miscellaneous (Unaffiliated) Bonds Hybrid Securities 				712,402	711,804 0	XXX XXX
	- Hybrid Securities				0	0	XXX
	otal - SVO Identified Funds				0	0	XXX
	I - Issuer Obligations				2,487,935	2,487,337	XXX
6299999. Tota	- Residential Mortgage-Backed Securities				0	0	XXX
	I - Commercial Mortgage-Backed Securities				0	0	XXX
	Other Loan-Backed and Structured Securities				0	0	XXX
6599999. Tota 6699999. Tota	I - SVO Identified Funds				0 2,487,935	0 2,487,337	XXX XXX
	I - Preferred Stocks				2,487,935	2,487,337	XXX
					0	0	XXX
7599999. Tota	I - Common Stocks				0	0	XXX
	I - Preferred and Common Stocks						
7699999. Tota	Preferred and Common Stocks ML PIERCE FENNER & SMITH INC						
7699999. Tota	I - Preferred and Common Stocks ML PIERCE FENNER & SMITH INC ML PIERCE FENNER & SMITH INC					488,510 1,336,626 108,999	
76999999. Tota 000000-00-0 000000-00-0 000000-00-0 000000	I - Preferred and Common Stocks ML PIERCE FENNER & SMITH INC					1, 336, 626 108, 999 298, 234	
7699999. Tota 000000-00-0 000000-00-0 000000-00-0 000000	I - Preferred and Common Stocks ML PIERCE FENNER & SMITH INC ML PIERCE FENNER & SMITH INC CIC LONDON CIC LONDON UNITED OVERSEAS BANK LTD, NY	 				1, 336, 626 108, 999 298, 234 48, 851	
7699999. Tota 000000-00-0 000000-00-0 000000-00-0 000000	I - Preferred and Common Stocks IML PIERCE FENNER & SMITH INC				488,510 	1, 336, 626 	
7699999. Tota 00000-00-0 00000-00-0 00000-00-0 00000-00-	I - Preferred and Common Stocks IL PIERCE FENNER & SMITH INC CIC LONDON CIC LONDON UNITED OVERSEAS BANK LTD, NY UNITED OVERSEAS BANK LTD, NY UNITED OVERSEAS BANK LTD, NY AUSTRALIA NEW ZEALAND SINGAPORE AUSTRALIA NEW ZEALAND SINGAPORE						
7699999. Tota 00000-00-0 00000-00-0 00000-00-0 00000-00-	Preferred and Common Stocks ML PIERCE FENNER & SMITH INC ML PIERCE FENNER & SMITH INC CIC LONON CIC LONON CIC LONON UNITED OVERSEAS BANK LTD, NY MITED OVERSEAS BANK LTD, NY MITED OVERSEAS BANK LTD, NY MITED AVERSEAS BANK LTD, NY MORGAN STANLEY MORGAN STANLEY				488,510 	1, 336, 626 	
7699999. Tota 000000-00-0 000000-00-0 000000-00-0 000000	I - Preferred and Common Stocks IL PIERCE FENNER & SMITH INC					1, 336, 628 108, 999 298, 234 48, 851 133, 663 97, 702 267, 325 488, 510 1, 336, 626 97, 702	
7699999. Tota 00000-00-0 00000-00-0 00000-00-0 00000-00-	Preferred and Common Stocks IL PIERCE FENRER & SMITH INC. ML PIERCE FENRER & SMITH INC. CIC LONOON CIC LONOON UNITED OVERSEAS BANK LTD, NY					1,336,626 .108,999 .298,234 .48,851 .133,663 .97,702 .267,325 .488,510 .1,336,626	
7699999. Tota 00000-00-0 00000-00-0 00000-00-0 00000-00-	I - Preferred and Common Stocks III. PIERCE FENNER & SMITH INC					1, 336, 628 108, 999 298, 234 48, 851 133, 663 97, 702 267, 325 488, 510 1, 336, 626 , 97, 702 267, 325 , 487, 520 , 47, 960 , 132, 818	
7699999. Tota 000000-00-0 000000-00-0 000000-00-0 000000	I - Preferred and Common Stocks INL PIERCE FENNER & SMITH INC ICI CLONON CIC LONON UNITED OVERSEAS BANK LTD, NY UNITED OVERSEAS BANK LTD, NY UNITED OVERSEAS BANK LTD, NY AUSTRALIA NEW ZEALAND SINGAPORE AUSTRALIA NEW ZEALAND SINGAPORE MORGAN STANLEY MORGAN STANLEY SHINKIN CENTRAL BANK SHINKIN CENTRAL BANK BANK OF CHINA, HONG KONG BRANCH BANK OF CHIN					1, 336, 626 108, 999 298, 234 48, 851 133, 663 97, 702 267, 325 488, 510 1, 336, 626 97, 702 267, 325 47, 960 132, 818 144, 553	
7699999. Tota 000000-00-0 000000-00-0 000000-00-0 000000	Preferred and Common Stocks IL PIERCE FENNER & SMITH INC					1, 336, 628 108, 999 298, 234 48, 851 133, 663 97, 702 267, 325 488, 510 1, 336, 626 1, 336, 626 , 97, 702 267, 325 , 47, 960 , 132, 818	
7699999. Tota 000000-00-0 000000-00-0 000000-00-0 000000	Preferred and Common Stocks IL PIERCE FENRER & SMITH INC ML PIERCE FENRER & SMITH INC CIC LONOON CIC LONOON UNITED OVERSEAS BANK LTD, NY UNITED OVERSEAS BANK LTD, NY AUSTRALIA NEI/ ZEALAND SINGAPORE AUSTRALIA NEI/ ZEALAND SINGAPORE MORGAN STANLEY MORGAN STANLEY MORGAN STANLEY SHINKIN CENTRAL BANK SHINKIN CENTRAL BANK SAHK OF CHINA, HONG KONG BRANCH BARCLAYS NEI/ YORK CIBC NY					1, 336, 626 108, 999 298, 234 48, 851 133, 663 , 97, 702 267, 325 , 488, 510 , 1336, 626 , 97, 702 267, 325 , 47, 960 , 328, 818 , 146, 553 , 400, 988 , 78, 162 , 213, 860	
7699999. Tota 00000-00-0 00000-00-0 00000-00-0 00000-00-	Preferred and Common Stocks IL PIERCE FENRER & SMITH INC ML PIERCE FENRER & SMITH INC CIC LONOON CIC LONDON UNITED OVERSEAS BANK LTD, NY UNITED OVERSEAS BANK LTD, NY AUSTRALIA NEW ZEALAND SINGAPORE MORGAN STANLEY MORGAN STANLEY MORGAN STANLEY SHINKIN CENTRAL BANK SHINKIN CENTRAL BANK SHINKIN CENTRAL BANK BANK OF CHINA, HONG KONG BRANCH BARCLAYS NEW YORK BARCLAYS NEW YORK CIBC NY CIBC NY CIBC NY CIBC NY					1, 336, 626 108, 999 298, 224 	
7699999. Tota 000000-00-0 000000-00-0 000000-00-0 000000-00-0 000000-00-0 000000-00-0 000000-00-0 000000-00-0 000000-00-0 000000-00-0 000000-00-0 000000-00-0 000000-00-0 000000-00-0 000000-00-0 06119R-GP-4 06742T-GD-2 06742T-GD-2 13606B-UA-2 13606E-UA-2 13606E-ER-9 12684B-SH-3	I - Preferred and Common Stocks III - PIERCE FENRER & SMITH INC III - PIERCE FENRER & SMITH INC CIC LONOON CIC LONOON UNITED OVERSEAS BANK LTD, NY UNITED OVERSEAS BANK LTD, NY AUSTRALIA NEW ZEALAND SINGAPORE AUSTRALIA NEW ZEALAND SINGAPORE MORGAN STANLEY MORGAN STANLEY SHINKIN CENTRAL BANK SHINKIN CENTRAL BANK BANK OF CHINA, HONG KONG BRANCH BANK OF CHINA, HONG YOR BANG AN HONG					1, 336, 626 108, 999 298, 234 48, 851 33, 663 97, 702 267, 325 488, 510 1336, 626 97, 702 267, 325 47, 960 32, 818 146, 553 400, 988 78, 162 213, 860 17, 242 320, 790 320, 790 	
7699999. Tota 000000-00-0 000000-00-0 000000-00-0 000000	Preferred and Common Stocks IN PIERCE FENRER & SMITH INC ML PIERCE FENRER & SMITH INC CIC LONOON CIC LONDON CIC LONDON UNITED OVERSEAS BANK LTD, NY UNITED OVERSEAS BANK LTD, NY MUSTRALIA NEW ZEALAND SINGAPORE MORGAN STANLEY MORGAN STANLEY MORGAN STANLEY SHINKIN CENTRAL BANK SHINKIN CENTRAL BANK SHINKIN CENTRAL BANK BANK OF CHINA, HONG KONG BRANCH BARCLAYS NEW YORK CIBC NY CIBC NY CIBC NY CANDDIAN IMPERIAL BK OF COMM OP CANDDIAN IMPERIAL BK OF COMM OP RABOBANK NEW YORK						
7699999. Tota 000000-00-0 000000-00-0 000000-00-0 000000	I - Preferred and Common Stocks III - PIERCE FENRER & SMITH INC III - PIERCE FENRER & SMITH INC CIC LONOON CIC LONOON UNITED OVERSEAS BANK LTD, NY UNITED OVERSEAS BANK LTD, NY AUSTRALIA NEW ZEALAND SINGAPORE AUSTRALIA NEW ZEALAND SINGAPORE MORGAN STANLEY MORGAN STANLEY SHINKIN CENTRAL BANK SHINKIN CENTRAL BANK BANK OF CHINA, HONG KONG BRANCH BANK OF CHINA, HONG YOR BANG AN HONG					1, 336, 626 108, 999 298, 234 48, 851 33, 663 97, 702 267, 325 488, 510 1336, 626 97, 702 267, 325 47, 960 32, 818 146, 553 400, 988 78, 162 213, 860 17, 242 320, 790 320, 790 	

SCHEDULE DL - PART 1

SECURITIES LENDING COLLATERAL ASSETS

Reinvested Collateral Assets Owned Current Statement Date

(Securities lending collateral assets reported in aggregate on Line 10 of the Assets page and not included on Schedules A, B, BA, D, DB and E)

1	es lending collateral assets reported in aggregate on Line 10 2	3	4	5	6	7
			NAIC		De els/A divete d	
CUSIP	Description	Codo	Designation/	Fair Value	Book/Adjusted	Maturity Data
Identification 22549L-JU-0	Description	Code		Fair Value 	Carrying Value 	Maturity Date
3328A-A7-9	CREDIT SUISSE NY					
3328A-A7-9	DZ BANK AG NEW YORK					
4988K-EP-0	ING (US) Funding LLC					
4988K-EP-0	ING (US) Funding LLC					
5379W-DA-1	MUFG Bank Ltd, New York Branch					
5379W-DA-1	MUFG Bank Ltd, New York Branch					
60700A-WX-8 60700A-WX-8	MIZUHO BANK LIMITED NEW YORK					
3873N-RP-8	MIZUHO BANK LIMITED NEW YORK			414,579 146.620		
3873N-RP-8	NATIXIS NY				400,988	
3873N-UN-9	NATIXIS NY					
63873N-UN-9	NATIXIS NY					
65590A-UR-5	NORDEA BK AB NY					
65590A-UR-5	NORDEA BK AB NY					
5602U-J6-6	NORINCHUKIN BANK LONDON					
5602U-J6-6	NORINCHUKIN BANK LONDON					
78012U-BM-6	ROYAL BANK OF CANADA					
78012U-BM-6 78012U-BU-8	ROYAL BANK OF CANADA					
780120-BU-8 780120-BU-8	ROYAL BANK OF CANADA NY					
32124M-LS-7	SHEFFIELD RECEIVABLE CORP.					
32124M-LS-7	SHEFFIELD RECEIVABLE CORP.					
33369Y-D7-8	SOCIETE GENERALE NEW YORK					
33369Y-D7-8	SOCIETE GENERALE NEW YORK					
35325T-ZH-1	STANDARD CHARTERED NY					
35325T-ZH-1	STANDARD CHARTERED NY					
36564F-AN-3 36564F-AN-3	SUMITOMO MITSUI TRUST BANK LTD,NY					
36564F-DB-6	SUMITOWO MITSUT TRUST BANK LID, NT					
36564F-DB-6	SUMITONO MITSUI TRUST BANK LTD, NY				267.325	
36958J-B2-4	SVENSKA HANDELSBANK NY			136.856	136.783	
36958J-B2-4	SVENSKA HANDELSBANK NY					
86958J-QM-4	SVENSKA NY					
86958J-QM-4	SVENSKA NY					
89233H-JJ-4	TOYOTA MOTOR CREDIT CORP					
89233H-JJ-4 90276J-DQ-6	TOYOTA MOTOR CREDIT CORP					
90276J-DQ-6	UNION BANK OF SWITZERLAND CP			146,525 400.911		
912796-NZ-8	UNITED STATES OF AMERICA BILL ZERO CPN 11/OCT/2018 USD 100					
912796-PD-5	UNITED STATES OF AMERICA BILL ZERO CPN 08/NOV/2018 USD 100					
912828-RT-9	UNITED STATES OF AMERICA NOTES FIXED 1.375% 30/NOV/2018 USD 100					
912828-T7-5	UNITED STATES OF AMERICA NOTES VARIABLE 31/0CT/2018 USD 100					
9612C4-YT-2	WESTPAC BKG CORP					
9612C4-YT-2	WESTPAC BKG CORP					
	 Short-Term Invested Assets (Schedule DA type) 			15,677,968	15,670,436	XXX
00000-00-0	NATIXIS FINANCIAL PRODUCTS LLC			63,506	63,506	
00000-00-0	NATIXIS FINANCIAL PRODUCTS LLC					
00000-00-0	CITIGROUP GLOBAL MARKETS LTD					
00000-00-0	CITIGROUP GLOBAL MARKETS LTD					
00000-00-0	SANTANDER UK PLC LDN					
00000-00-0	CITIGROUP GLOBAL MARKETS INC					
00000-00-0	CITIGROUP GLOBAL MARKETS INC					
00000-00-0	LANDESBANK HESSEN THUR LDN					
00000-00-0	LANDESBANK HESSEN THUR LDN					
00000-00-0	SVENSKA NY					
00000-00-0	SVENSKA NY					
00000-00-0	ML PIERCE FENNER & SMITH INC					
00000-00-0	ML PIERCE FENNER & SMITH INC					
00000-00-0	NORDEA BK AB NY					
00000-00-0	DEUTSCHE BANK AG, LONDON BRANCH					
00000-00-0	DEUTSCHE BANK AG, LONDON BRANCH					
00000-00-0	PERSHING LLC				117,242	
00000-00-0	PERSHING LLC					
6955A-BM-9	CHINA CONSTRUCTION BANK CORP NY					
6955A-BM-9	CHINA CONSTRUCTION BANK CORP NY					
)12796-PR-4	UNITED STATES OF AMERICA BILL ZERO CPN 26/JUL/2018 USD 100					
12796-PS-2	UNITED STATES OF AMERICA BILL ZERO CPN 02/AUG/2018 USD 100 UNITED STATES OF AMERICA NOTES VARIABLE 31/JUL/2018 USD 100					
10000 00 /	UNITED STATES UP AMERICA NUTES VARIABLE STATU /2018 USU TOU					
12828-S8-4						V///
	- Cash Equivalents (Schedule E Part 2 type)			6,223,117 24,389,020	6,223,133 24,380,906	XXX XXX

1. 2. 3.

___0

SCHEDULE DL - PART 2

SECURITIES LENDING COLLATERAL ASSETS

Reinvested Collateral Assets Owned Current Statement Date (Securities lending collateral assets included on Schedules A, B, BA, D, DB and E and not reported in aggregate on Line 10 of the Assets page)

1	2	3	4	5	6	7
CUSIP			NAIC Designation/		Book/Adjusted	
		- ·			Doold/ tajusted	
Identification	Description	Code	Market Indicator	Fair Value	Carrying Value	Maturity Date
						••••••
						••••••
						••••••
		·····				
		· · · · ·	· · · · · · · · · · · · · · · · · · ·			
						
				-		
000000 T 1						
99999999 - Total	IS					XXX

Total activity for the year
 Average balance for the year

Fair Value \$ ---Fair Value \$ ---

Book/Adjusted Carrying Value \$ ----Book/Adjusted Carrying Value \$ ----

SCHEDULE E - PART 1 - CASH

		Month	End Depository	Balances				
1	2	3	4	5		lance at End of Eac uring Current Quart		9
		Rate of	Amount of Interest Received During Current	Amount of Interest Accrued at Current	6	7	8	
Depository	Code	Interest	Quarter	Statement Date	First Month	Second Month	Third Month	*
4 New York Plaza, 13th JP Morgan Chase Floor, New York, NY 10004 150 E. 42nd Street, 39th		0.000	0	0	10,573,464	8,921,219		XXX
Wells Fargo (or WA) Floor, New York, NY 10017		0.000	0	0	(15,989,868)	(12,471,810)	(7,291,342)	XXX
0199998. Deposits in depositories that do not exceed the allowable limit in any one depository (See instructions) - Open Depositories	xxx	xxx						xxx
0199999. Totals - Open Depositories	XXX	XXX	0	0	(5,416,404)	(3,550,591)	4,088,066	XXX
0299998. Deposits in depositories that do not exceed the allowable limit in any one depository (See instructions) - Suspended Depositories	xxx	xxx						XXX
0299999. Totals - Suspended Depositories	XXX	XXX	0	0	0	0	0	XXX
0399999. Total Cash on Deposit	XXX	XXX	0	0	(5,416,404)	(3,550,591)	4,088,066	XXX
0499999. Cash in Company's Office	XXX	XXX	XXX	XXX	(•,,,,	(-,,,	.,,	XXX
0599999. Total - Cash	XXX	XXX	0	0	(5,416,404)	(3,550,591)	4,088,066	xxx

SCHEDULE E - PART 2 - CASH EQUIVALENTS

Show Investments Owned End of Current Quarter

1					<u> </u>	7	0	9
1	2	3	4	5	6	1	8 A second of latences	9 Amount Received
CUSIP	Description	Code	Date Acquired	Rate of Interest	Maturity Date	Book/Adjusted Carrying Value	Amount of Interest Due and Accrued	During Year
	U.S. Government Bonds	oouc	Date Required	Rate of Interest	Maturity Date		Duc and Accided	
	All Other Government Bonds					0	0	
	U.S. States, Territories and Possessions Bonds					0	0	0
	U.S. Political Subdivisions Bonds					0	0	0
3199999. Total	U.S. Special Revenues Bonds					0	0	Q
3899999. Total	Industrial and Miscellaneous (Unaffiliated) Bonds					0	0	0
4899999. Total	Hybrid Securities					0	0	0
5599999. Total	- Parent, Subsidiaries and Affiliates Bonds					0	0	0
6099999. Subto	tal - SVO Identified Funds					0	0	C
	- Issuer Obligations					0	0	0
	- Residential Mortgage-Backed Securities					0	0	0
7999999. Total	- Commercial Mortgage-Backed Securities					0	0	0
8099999. Total	- Other Loan-Backed and Structured Securities					0	0	0
	- SVO Identified Funds					0	0	0
8399999. Total						0	0	0
	GOLDMAN SACHS FIN SQ TREASURY			0.000	XXX		0	
8599999. Subto	tal - Exempt Money Market Mutual Funds - as Identified by the SVO					1,071,730	0	2,880
					+			
		·	+		+			+
		.						
		·			+			
		·						
		.			-			
		·			+			
8800000 Total	Cash Equivalents	•] ••••••	+		+	1,071,730		0.000
0033333 - 10tal						1,0/1,/30	0	2,880



SUPPLEMENT FOR THE QUARTER ENDING JUNE 30, 2018 OF THE Amerigroup Tennessee, Inc.

MEDICARE PART D COVERAGE SUPPLEMENT (Not of Daina

NAIC	Group Code 0671	(Net of	Reinsurance)		NAIC Comp	bany Code 12941
		Individual	Coverage	Group C	Coverage	5
		1 Insured	2 Uninsured	3 Insured	4 Uninsured	Total Cash
1.	Premiums Collected					
2.	Earned Premiums		XXX			XXX
3.	Claims Paid					
4.	Claims Incurred					XXX
5.	Reinsurance Coverage and Low Income Cost Sharing - Claims Paid Net of Reimbursements Applied (a)	xxx				
6.	Aggregate Policy Reserves - Change				xxx	xxx
7.	Expenses Paid		XXX			
8.	Expenses Incurred					XXX
9.	Underwriting Gain or Loss					XXX
10.	Cash Flow Result	XXX	XXX	XXX	XXX	

Prior Year Validation Data

		450 470 500		
1.	XXQSU090058 ASSETS, 12, 4 = PY 2017 ANNUAL ASSETS, 12, 3			
2.	XXQSU090059 ASSETS, 28, 4 = PY 2017 ANNUAL ASSETS, 28, 3			
3.	XXQSU090060 ASSETS, 01, 4 = PY 2017 ANNUAL ASSETS, 01, 3			
4.	XXQSN000229 LIAB, 34, 4 = PY 2017 ANNUAL LIAB, 34, 3			
5.	XXQSU090061 CASH, 19.2, 3 = PY 2017 ANNUAL CASH, 19.2, 1			
	XXQSU090068 CASH, 19.1, 1 = PY 2017 ANNUAL ASSETS, 05, 1			
7.	XXQSN000001 GENINTPT1INV, 14.21, 3 = PY 2017 ANNUAL HIST5YR, 26, 1	0		
0		0		
ο.	XXQSN000002 GENINTPT1INV, 14.22, 3 = PY 2017 ANNUAL HIST5YR, 27, 1			
q	XXQSN000004 GENINTPT1INV. 14.24.3 = PY 2017 ANNUAL HIST5YR.			
0.	29, 1	0		
10.	XXQSN000005 GENINTPT1INV. 14.25.3 = PY 2017 ANNUAL HIST5YR.			
	30, 1			
11.	XXQSN000006 GENINTPT1INV, 14.26, 3 = PY 2017 ANNUAL HIST5YR,			
	31, 1			
12.	XXQSN000007 GENINTPT1INV, 14.27, 3 = PY 2017 ANNUAL HIST5YR, 32, 1	٥		
10	32, 1XXQSN000010_GENINTPT1INV, 14.23, 3_= PY 2017 ANNUAL HIST5YR,	0		
13.	28, 1			
14	XXQSU090024 SCAVER, 01, 1 = PY 2017 ANNUAL SCAVER, 09, 2			
15	XXQSU090026 SCBAVER, 01, 1 = PY 2017 ANNUAL SCBAVER, 11, 2			
16	XXQSU090025 SCBVER, 01, 1 = PY 2017 ANNUAL SCBVER, 11, 2			
	XXQSU090062 SCDPT1B, 07, 8 = PY 2017 ANNUAL SCDPT1ASN1			
	Sum(Column 7 Line 10.1 to 10.6)	459 038 226		
18.	XXQSU900005 SCDAVER 01, 1 = PY 2017 Annual SCDAPT1, 9199999, 7			
19.	XXQSU090063 SCDAVER, 02, 2 = PY 2017 ANNUAL SCDAVER, 02, 1	1 144 929 933		
20.	XXQSU090065 SCDAVER, 05, 2 = PY 2017 ANNUAL SCDAVER, 05, 1			
21.	XXQSU090066 SCDAVER, 06, 2 = PY 2017 ANNUAL SCDAVER, 06, 1	1 194 840 849		
	XXQSU900011 SCDVER, 01, 1 = PY 2017 Annual SCDVER, 10, 2			
	XXQSU900012 SCDBPTAVER, 01, 1 = PY 2017 ANNUAL SCDBPTAVER,			
20.	09, 2			
24.	XXQSU900013 SCDBPTBVER, 01, 4 = PY 2017 ANNUAL SCDBPTBVER,			
	06, 4			
25.	XXQSU090067 SCEVER, 01, 1 = PY 2017 ANNUAL SCEVER, 10, 1	5,205,666		
26.	XETMU990010 REVEX1, 06, C3 = PY YTD 2017 QUARTERLY REVEX1,			
	06, 2	0		
27.	XETMU990015 REVEX1, 07, C3 = PY YTD 2017 QUARTERLY REVEX1, 07, 2	٥		
28	XETMU990020 REVEX1, 14, C3 = PY YTD 2017 QUARTERLY REVEX1,	0		
20.	14, 2	16.025		
29.				
	29, 2	0		
30.	XETMU000030 REVEX2 47 C2 = PY YTD 2017 OUARTERLY REVEX2			
	47, 1	0		
31.	XETMU990030 SCAVER, 02.1, 1 = SCAPT2, 0399999, 6 Current Quarter + Prior Quarter + 2nd Prior Quarter		٥	
30	XETMU990035 SCAVER, 02.2, 1 = SCAPT2, 0399999, 9 Current Quarter +		U	
52.	Prior Quarter + 2nd Prior Quarter		0	
33.	XETMU990040 SCAVER 04 1 = SCAPT3 0399999 18 Current Quarter +			
00.	Prior Quarter + 2nd Prior Quarter		0	
34.	XETMU990045 SCBVER, 02.1, 1 = SCBPT2, 3399999, 7 Current Quarter +			
	Prior Quarter + 2nd Prior Quarter		0	
35.	XETMU990050 SCBVER, 02.2, 1 = SCBPT2, 3399999, 8 Current Quarter +		0	
20	Prior Quarter + 2nd Prior Quarter		0	
36.	XETMU990055 SCBVER, 06, 1 = SCBPT3, 0599999, 18 Current Quarter + Prior Quarter + 2nd Prior Quarter		0	
37	XETMU990060 SCBVER. 07. 1 = SCBPT3. 0599999. 15 Current Quarter +			
07.	Prior Quarter + 2nd Prior Quarter		0	
38.	XETMU990065 SCBAVER, 02.1, 1 = SCBAPT2, 4699999, 9 Current Quarter			
	+ Prior Quarter + 2nd Prior Quarter		0	
39.	XETMU990070 SCBAVER, 02.2, 1 = SCBAPT2, 4699999, 10 Current		_	
	Quarter + Prior Quarter + 2nd Prior Quarter		0	
40.	XETMU990075 SCBAVER, 06, 1 = SCBAPT3, 4699999, 19 Current Quarter		٥	
44	+ Prior Quarter + 2nd Prior Quarter		0	
41.	XETMU990080 SCBAVER, 07, 1 = SCBAPT3, 4699999, 16 Current Quarter + Prior Quarter + 2nd Prior Quarter		٥	
42	XETMU990085 SCDVER. 02. 1 = SCDPT3. 9999999. 7 Current Quarter +			
	Prior Quarter + 2nd Prior Quarter			
43.	XETMU990090 SCDVER. 05. 1 = SCDPT4. 9999999. 19 Current Quarter +			
	Prior Quarter + 2nd Prior Quarter		1, 107,991	
44.	XETMU990095 SCDVER, 06, 1 = SCDPT4, 9999999, 7 Current Quarter +		00 000 547	
	Prior Quarter + 2nd Prior Quarter			

QUARTERLY DISKETTE TRANSMITTAL FORM AND CERTIFICATION (HEALTH)

Name of Insurer	AMERIGROUP Tennessee, Inc.		
Date		 FEIN	20-4776597
NAIC Group #	0671	NAIC Company #	12941

THIS FORM IS REQUIRED FOR ALL DISKETTE TRANSMITTALS. PLEASE PROVIDE ANY ADDITIONAL COMMENTS THAT MAY HELP TO IDENTIFY DISKETTE CONTENT.

	QTR. 1	QTR. 2	QTR. 3
1. Is this the first time you've submitted this filing? (Y/N)			
 Is this being re-filed at the request of the NAIC or a state insurance department? (Y/N) 			
 Is this being re-filed due to changes to the data originally filed? (Y/N) (IF "YES", ENCLOSE HARD COPY PAGES FOR THE CHANGES.) 			
4. Other? (Y/N) (If "yes", attach an explanation.)			

B. Additional comments if necessary for clarification:

C. Diskette Contact Person:

Bette Lou Gronset	Bette Lou Gronseth						
Phone: 757-518	3-3638						
Address: 4425 Corporation Lane Virginia Beach VA 23462							
	· · · · · ·						
Software Vendor:	Eagle Technology Management						
Version:	2018						

E. Have material validation failures been addressed in the explanation file?

Yes No

The undersigned hereby certifies, according to the best of his/her knowledge and belief: that the diskettes submitted with this form were prepared in compliance with the NAIC specifications, that the diskettes have been tested against the validations included with these specifications, and that quarterly statement information required to be contained on diskette is identical to the information in the 2018 Quarterly Statement blank filed with the insurer's domiciliary state insurance department. In addition, the diskettes submitted have been scanned through a virus detection software package, and no viruses are present on the diskettes. The virus detection software used was (name)

(version number)

Signed

D.

Type Name and Title:

AMERIGROUP Tennessee, Inc. - Middle Region Report 2A

For the Period Ending 06/30/18

For the Period Ending 06/30/18	Current Period	Year-To-Date Total	Previous Year Total
Member Months	467,939	954,595	1,935,354
Revenues:	450,000,770	040 744 470	000.000.404
TennCare Capitation	158,683,779	319,741,176	620,288,491
Investment Other Revenues	2,113,526 4,211,538	3,795,837 8,409,295	5,934,595 3,438,890
Total Revenues	165,008,843	331,946,308	629,661,976
Estimated Expenses:	100,000,010	001,010,000	020,001,070
Hospital and Medical (w/o Mental Health)			
Capitated Physician Services	-	-	-
Fee-for Service Physician Services	32,167,180	63,265,924	123,776,767
npatient Hospital Services	20,777,204	45,082,860	89,118,456
Dutpatient Hospital Services	6,894,586	14,059,308	29,993,945
Emergency Room Services	6,620,957	13,505,607	29,803,459
Dental Services	-	-	-
/ision Services	339,387	781,039	1,798,635
Pharmacy Services	-	-	-
Home Health Services	2,849,991	6,509,776	14,658,945
Chiropractic Services Radiology Services	- 2,836,859	- 6,141,168	- 14,487,849
aboratory Services	1,926,129	4,122,269	8,503,608
Durable Medical Equipment Services	932,247	2,049,841	3,921,463
ransportation Services	4,040,469	7,577,722	14,278,358
Dutside Referrals	.,010,100		, 0,000
Occupancy, Depreciation and Amortization			
Other Medical and Hospital Services - Write-Ins			
Subtotal Medical and Hospital	79,385,009	163,095,514	330,341,485
Annial Uselik and Cubetenes Abuse Comisse			
Iental Health and Substance Abuse Services npatient Psychiatric Facility Services	2,962,598	6,120,138	10,322,723
npatient Substance Abuse Treatment and Detox	1,401,807	2,190,855	5,698,314
Dutpatient Mental Health Services	5,147,006	10,209,843	13,805,684
Dutpatient Substance Abuse Treatment and Detox	2,152,081	2,347,323	7,678,350
lousing/Residential Treatment	1,558,267	3,112,127	6,040,331
Specialized Crisis Services	776,368	1,581,574	3,248,906
Psychiatric Rehab and Support Services	1,295,112	2,496,189	4,682,264
Case Management	2,225,084	7,244,833	13,489,761
Forensics			-
Other Judicial			-
Pharmacy			
ab Services			-
Transportation			-
Occupancy, Depreciation and Amortization			-
Other Mental Health and Substance Abuse Services			-
PCP and Specialist Services Dther Mental Health Services - Write-Ins			
Subtotal MH&SAS	17,518,323	35,302,882	64,966,333
	,	,,	,,
CHOICES	05 000 040	54 007 007	07.040.000
Nursing Facility Care ICBS Services	25,629,642	51,227,937	97,646,233
Subtotal CHOICES	<u>7,145,157</u> 32,774,798	<u>14,701,710</u> 65,929,646	30,793,536
	- , -,	-,,	
/alue Based Payouts			11,847
/alue Based Recoveries			-
Other Medical Incentive Pool and Withhold Adjustments			-
Subtotal Hospital, Medical, MH&SAS, CHOICES	129,678,130	264,328,042	523,759,434
ESS:			
let Reinsurance Recoveries Incurred			
Copayments			
Subrogation and Coordination of Benefits			
Subtotal Reinsurance, Copay, Subrogation	-	-	
Total Hospital, Medical, MH&SAS	129,678,130	264,328,042	523,759,434
Administration:			
Compensation	5,355,015	10,665,968	21,767,587
Direct and Allocated Admin expenses	(10,905,348)	47,989	40,723,711
Marketing	23,125	47,989	154,446
Interest Expense	-		-

Direct and Allocated Admin expenses	(10,905,348)	47,989	40,723,711
Marketing	23,125	47,989	154,446
Interest Expense	-		-
Premium Tax Expense	9,718,455	19,302,719	37,257,682
Occupancy, Depreciation, and Amortization	145,107	289,228	681,422
Other Administration - Write-Ins	1,312,452	12,085,397	6,794,243
Total Administration Expenses	26,950,430	63,740,915	107,379,091
Total Expenses	156,628,561	328,068,958	631,138,525
Extraordinary Item	-	-	-
Provision for Income Tax	1,705,865	3,160,043	(481,385)
Net Income (Loss)	6,674,417	717,308	(995,165)
Write-Ins for Other Revenues			
HIF Reimbursement	3,326,937	6,615,196	-
ASO for ECF	884,601	1,794,099	3,438,890
Total Other Revenues	4,211,538	8,409,295	3,438,890
Write-Ins for Other Medical and Hospital			
Total Other Medical and Hospital	-	<u> </u>	-
Write-Ins for Other MH & SS			
Total Other MH & SS	-		-
Write-Ins for Other Administration			
ACA Health Insurer Fee	(93,287)	10,718,419	-
Claims Adjustment Expense	1,500	(160,965)	(405,940)
DME/Vision Network Admin Fees	-		293,641
External Labor Services	435,704	974,389	1,692,233
Printing	409,647	511,949	522,182
Implementation Fee	-		-
Mailings	167,133	245,153	366,775
Bad Debt	69,119	457,945	958,276
Telecommunication	80,786	163,198	278,688
Travel	140,684	284,543	613,960
Liquidated Damages	23,501	(1,255,941)	2,173,416
Other Administration < \$175,000 YTD	77,664	146,706	301,012
Total Other Administration	1,312,452	12,085,397	6,794,243

AMERIGROUP Tennessee, Inc. - East Region Report 2A

For the Period Ending 06/30/18

Direct and Allocated Admin expenses

Marketing

or the Period Ending 06/30/18 Member Months	Current Period	Year-To-Date Total	Previous Year Total
Member Months	365,174	742,881	1,550,033
Revenues:			
TennCare Capitation	124,618,088	253,567,803	559,235,052
Investment	1,502,692	2,656,867	4,808,175
Other Revenues	2,870,520	5,709,700	1,242,281
Total Revenues	128,991,300	261,934,370	565,285,508
Estimated Expenses: Hospital and Medical (w/o Mental Health)			
Capitated Physician Services			
Fee-for Service Physician Services	23,251,210	45,865,889	88,700,050
Inpatient Hospital Services	12,840,813	28,423,321	62,439,575
Outpatient Hospital Services	5,037,094	10,095,544	19,358,312
Emergency Room Services	4,792,952	10,209,112	24,417,082
Dental Services	-	-	-
Vision Services	279,869	521,850	967,281
Pharmacy Services			-
Home Health Services	787,664	1,442,064	2,226,075
Chiropractic Services		-	-
Radiology Services	2,494,041	5,188,444	11,920,672
Laboratory Services	1,453,915	2,806,903	5,502,325
Durable Medical Equipment Services	728,107	1,477,195	2,856,326
Transportation Services	1,484,298	4,343,879	11,881,958
Outside Referrals			-
Occupancy, Depreciation and Amortization			-
Other Medical and Hospital Services - Write-Ins			-
Subtotal Medical and Hospital	53,149,963	110,374,201	230,269,656
Mental Health and Substance Abuse Services		= (00.000	
Inpatient Psychiatric Facility Services	2,548,277	5,106,960	9,023,569
Inpatient Substance Abuse Treatment and Detox	2,712,231	3,351,902	5,069,069
Outpatient Mental Health Services	2,399,559	5,732,581	7,431,582
Outpatient Substance Abuse Treatment and Detox Housing/Residential Treatment	2,191,406	2,331,334	4,499,964 1,289,543
Specialized Crisis Services	386,237	710,281	
Psychiatric Rehab and Support Services	396,691 822,923	774,391 1,514,146	1,557,598 3,294,646
Case Management	1,162,247	4,211,204	9,565,815
Forensics	1,102,247	7,211,207	
Other Judicial			
Pharmacy			-
Lab Services			-
Transportation			-
Occupancy, Depreciation and Amortization			-
Other Mental Health and Substance Abuse Services			-
PCP and Specialist Services			-
Other Mental Health Services - Write-Ins			-
Subtotal MH&SAS	12,619,571	23,732,799	41,731,786
0101070			
CHOICES			
Nursing Facility Care	31,987,196	64,485,211	131,833,003
HCBS Services	4,550,414	8,923,953	17,784,230
Subtotal CHOICES	36,537,610	73,409,164	149,617,233
Value Based Payouts			27.005
Value Based Payouts Value Based Recoveries			37,025
Other Medical Incentive Pool and Withhold Adjustments			
Subtotal Hospital, Medical, MH&SAS, CHOICES	102,307,144	207,516,164	421,655,700
LESS:			
Net Reinsurance Recoveries Incurred			-
Copayments			-
Subrogation and Coordination of Benefits			-
Subtotal Reinsurance, Copay, Subrogation	-		-
Total Hospital, Medical, MH&SAS Administration:	102,307,144	207,516,164	421,655,700
Compensation	4,594,144	9,248,413	19,892,290
Direct and Allocated Admin expenses	7 261 784	9,240,413	19,092,290

Interest Expense	-	-	-
Premium Tax Expense	7,627,693	15,264,759	33,592,507
Occupancy, Depreciation, and Amortization	116,381	233,320	825,547
Other Administration - Write-Ins	1,001,592	9,219,662	2,716,001
Total Administration Expenses	20,620,013	48,745,515	86,607,458
Total Expenses	122,927,157	256,261,679	508,263,158
Extraordinary Item	-	-	-
Provision for Income Tax	1,199,988	2,825,673	18,590,418
Net Income (Loss)	4,864,155	2,847,017	38,431,932
Write-Ins for Other Revenues			
HIF Reimbursement	2,510,127	4,991,072	-
ASO for ECF	360,393	718,628	1,242,281
Total Other Revenues	2,870,520	5,709,700	1,242,281
Write-Ins for Other Medical and Hospital			
Total Other Medical and Hospital		<u> </u>	-
Write-Ins for Other MH & SS			
Total Other MH & SS		<u> </u>	-
Write-Ins for Other Administration			
ACA Health Insurer Fee	(65,621)	7,378,670	-
Claims Adjustment Expense	(56,460)	(152,596)	(1,006,120)
DME/Vision Network Admin Fees	-		235,464
External Labor Services	340,247	761,205	1,409,557
Printing	325,448	412,017	415,057
Implementation Fee	-		-
Mailings	130,359	190,982	295,666
Bad Debt	53,617	83,881	180,483
Telecommunication	69,501	138,349	255,379
Travel	129,370	257,348	548,482
Liquidated Damages	-	13,300	118,500
Other Administration < \$175,000 YTD	75,132	136,507	263,533
Total Other Administration	1,001,592	9,219,662	2,716,001

7,261,784

18,418

14,741,847

37,513

29,456,720

124,392

AMERIGROUP Tennessee, Inc. - West Region Report 2A

For the Period Ending 06/30/18

For the Period Ending 06/30/18	Current Period	Year-To-Date Total	Previous Year Total
Member Months	334,237	679,179	1,444,949
Revenues:	405 005 570	014.004.040	100 000 501
TennCare Capitation Investment	105,985,572 1,149,190	214,864,346 2,050,897	462,090,561 3,675,771
Other Revenues	2,490,303	4,934,881	1,154,443
Total Revenues	109,625,065	221,850,124	466,920,775
Estimated Expenses: Hospital and Medical (w/o Mental Health)			
Capitated Physician Services			-
Fee-for Service Physician Services	21,918,860	42,268,776	93,025,708
Inpatient Hospital Services Outpatient Hospital Services	14,364,338 4,314,704	28,406,792 7,936,685	62,545,094 18,269,912
Emergency Room Services	4,752,122	9,503,810	22,829,500
Dental Services	-	-	-
Vision Services Pharmacy Services	256,587	500,415	1,132,911
Home Health Services	1,324,247	2,534,105	5,096,089
Chiropractic Services	-	-	-
Radiology Services	2,024,559	3,932,996	9,234,709
Laboratory Services Durable Medical Equipment Services	1,262,638 537,701	2,378,846 1,081,040	5,228,168 2,168,075
Transportation Services	2,336,347	4,849,713	11,379,687
Outside Referrals			-
Occupancy, Depreciation and Amortization Other Medical and Hospital Services - Write-Ins			-
Subtotal Medical and Hospital	53,092,103	103,393,178	230,909,853
Mantal Haalth and Substance Abuse Comisse			
Mental Health and Substance Abuse Services Inpatient Psychiatric Facility Services	3,170,684	6,064,557	9,418,447
Inpatient Substance Abuse Treatment and Detox	793,093	1,516,139	5,118,780
Outpatient Mental Health Services	3,822,392	5,470,128	4,281,821
Outpatient Substance Abuse Treatment and Detox Housing/Residential Treatment	101,672 789,192	191,947 1,502,958	3,113,324 2,917,291
Specialized Crisis Services	296,499	574,075	1,300,584
Psychiatric Rehab and Support Services	660,547	1,154,952	2,184,334
Case Management Forensics	223,979	1,992,363	6,729,159
Other Judicial			-
Pharmacy			-
Lab Services Transportation			-
Occupancy, Depreciation and Amortization			-
Other Mental Health and Substance Abuse Services			-
PCP and Specialist Services Other Mental Health Services - Write-Ins			-
Subtotal MH&SAS	9,858,058	18,467,119	35,063,740
0101070			
CHOICES Nursing Facility Care	22,000,174	43,589,477	94,726,559
HCBS Services	4,331,295	8,201,322	17,009,280
Subtotal CHOICES	26,331,469	51,790,799	111,735,839
Value Based Payouts			2,319
Value Based Recoveries		-	-
Other Medical Incentive Pool and Withhold Adjustments		-	-
Subtotal Hospital, Medical, MH&SAS, CHOICES	89,281,630	173,651,096	377,711,751
	03,201,030	173,001,030	
LESS:			
Net Reinsurance Recoveries Incurred Copayments		1	
Subrogation and Coordination of Benefits	-	-	-
Subtotal Reinsurance, Copay, Subrogation	-	-	-
Total Hospital, Medical, MH&SAS Administration:	89,281,630	173,651,096	377,711,751
Compensation	3,993,399	8,025,833	16,990,849
Direct and Allocated Admin expenses	6,026,759	12,154,229	24,248,187
Marketing Interest Expense	16,593	34,035	115,383
Premium Tax Expense	6,484,964	12,936,497	27,757,587
Occupancy, Depreciation, and Amortization	103,311	205,322	528,242
Other Administration - Write-Ins Total Administration Expenses	797,343 17,422,370	8,015,835 41,371,752	<u>3,204,737</u> 72,844,985
Total Expenses	106,704,000	215,022,848	450,556,736
Extraordinary Item	-	-	-
Provision for Income Tax Net Income (Loss)	464,995 2,456,070	2,890,457 3,936,819	5,335,001 11,029,038
	2,100,010	0,000,010	11,020,000
Write-Ins for Other Revenues HIF Reimbursement	2,097,147	4,169,913	
ASO for ECF	393,156	764,968	1,154,443
Total Other Revenues	2,490,303	4,934,881	1,154,443
Write Inc. for Other Medical and Uponital			
Write-Ins for Other Medical and Hospital	-	-	-
Total Other Medical and Hospital	-	-	-
Write-Ins for Other MH & SS	-	_	-
Total Other MH & SS	-		·
Write-Ins for Other Administration ACA Health Insurer Fee		0 500 010	
ACA Health Insurer Fee Claims Adjustment Expense	(93,044) (106,441)	6,523,313 (268,957)	- (185,185)
DME/Vision Network Admin Fees	-		298,342
External Labor Services	311,657	697,433	1,235,613
Printing Implementation Fee	297,012	369,445	383,829
Mailings	119,063	174,158	274,163
Bad Debt	41,340	52,770	135,810
Telecommunication Travel	61,450 102,732	124,899 208,687	223,210 458,475
Liquidated Damages	-	11,400	171,186
Other Administration < \$175,000 YTD	63,576	122,688	209,294
Total Other Administration	797,344	8,015,835	3,204,737

EXHIBIT 2 - ACCIDENT AND HEALTH PREMIUMS DUE AND UNPAID

1 Name of Debtor	2 1 - 30 Days	3 31 - 60 Days	4 61 - 90 Days	5 Over 90 Days	6 Nonadmitted	7 Admitted
0199999 Total individuals						
Group Subscribers:						
0299997. Group subscriber subtotal	0	0	0	0	0	0
0299998. Premiums due and unpaid not individually listed						
0299999. Total group	0	0	0	0	0	0
0399999. Premiums due and unpaid from Medicare entities	339,739	(1,399)	3,001	72,881		414,222
0499999. Premiums due and unpaid from Medicaid entities	22,768,286					22,768,286
						,
0599999 Accident and health premiums due and unpaid (Page 2, Line 15)	23,108,025	(1,399)	3,001	72,881	0	23, 182, 508

EXHIBIT 3 - HEALTH CARE RECEIVABLES

1	2	3	4	5	6	7
Name of Debtor	1 - 30 Days	31 - 60 Days	61 - 90 Days	Over 90 Days	Nonadmitted	Admitted
Express Scripts						3,707,961
0199998. Aggregate Pharmaceutical Rebate Receivables Not Individually Listed						
0199999. Total Pharmaceutical Rebate Receivables	17,666	0	3,690,296	35,880	35,880	3,707,961
Claim Overpayment Receivables				1, 183, 344		
0299998. Aggregate Claim Overpayment Receivables Not Individually Listed						
0299999. Total Claim Overpayment Receivables	1,041,160	649,592	591,251	1,183,344	3,465,347	0
Loans and Advances to Providers						
0399998. Aggregate Loans and Advances to Providers Not Individually Listed						
0399999. Total Loans and Advances to Providers	0	0	0	110,147	110,147	0
0499998. Aggregate Capitation Arrangement Receivables Not Individually Listed						
0499999. Total Capitation Arrangement Receivables	0	0	0	0	0	0
0599998. Aggregate Risk Sharing Receivables Not Individually Listed						
0599999. Total Risk Sharing Receivables	0	0	0	0	0	0
Other Receivables						
0699998. Aggregate Other Receivables Not Individually Listed						
0699999. Total Other Receivables	461,910	0	0	558,124	1,020,035	0
0799999 Gross health care receivables	1,520,736	649,592	4,281,547	1,887,495	4,631,409	3,707,961

EXHIBIT 5 - AMOUNTS DUE FROM PARENT, SUBSIDIARIES AND AFFILIATES

1	2	3	4	5	6	Adm	nitted
Name of Affiliate						7	8
	1 - 30 Days	31 - 60 Days	61 -90 Days	Over 90 Days	Nonadmitted	Current	Non-Current
						0	
0199999 Total - Individually listed receivables						0	
0299999 Receivables not individually listed						0	
0399999 Total gross amounts receivable						0	