# **QUARTERLY STATEMENT**

**OF THE** 

UnitedHealthcare Plan of the River Valley, Inc.

**TO THE** 

**Insurance Department** 

**OF THE** 

**STATE OF** 

Tennessee

FOR THE QUARTER ENDED JUNE 30, 2018

HEALTH

2018



# **HEALTH QUARTERLY STATEMENT**

AS OF JUNE 30, 2018 OF THE CONDITION AND AFFAIRS OF THE

# UnitedHealthcare Plan of the River Valley, Inc.

NAI	C Group Code 0707 (Current)	0707 NAIC Company C	ode 95378 Employer's	ID Number	36-3379945
Organized under the Laws of			, State of Domicile or Port of	Entry	IL .
Country of Domicile	200	United States	of America		
Licensed as business type:		Health Maintenand	ce Organization		
Is HMO Federally Qualified?	Yes[ ] No[ X]				
Incorporated/Organized	08/05/1985		Commenced Business _		12/19/1985
Statutory Home Office	1300 River Drive (Street and N		(City o	Moline , IL,	US 61265 ountry and Zip Code)
Main Administrative Office	(Street and I	1300 River Driv	1 11	r Town, State, C	ountry and Zip Code)
Main Administrative Office	M-E II 110 04005	(Street and		200 700	
(City or	Moline , IL, US 61265 Town, State, Country and Zip	Code)	(A	309-736 Area Code) (Tele	ephone Number)
Mail Address	9800 Health Care Lane, MS:			Minnetonka , M	
	(Street and Number or I		2 (2)	r Town, State, C	ountry and Zip Code)
Primary Location of Books and	CONTRACT NO. PETATOR TO SECURE	1300 River Dri (Street and			Wester
(City or	Moline , IL, US 61265 Town, State, Country and Zip	Code)	(A	309-736 Area Code) (Tele	6-4600 ephone Number)
Internet Website Address		UHCRiverV	alley.com		
Statutory Statement Contact	Micah	Forrest Wenck		952	2-979-6175
	micah_1_wenck@uhc.com	(Name)		(Area Code) 952-931	(Telephone Number) -4651
	(E-mail Address)			(FAX Nu	umber)
Secretary	Mark Andre	OFFIC	ERS		
Chief Financial Officer			_	ricomos communes	
Dahad Anderson Broomfie	ld, President, Commercial	OTHE Steven Marc Burstein #		Nido	Brent Cattington Vice Bresident
Joy Olilani Chieko Higa Kimberly Grace Perry,	#, Assistant Secretary	Heather Anastasia Lang Jac Jessica Leigh Zuba #,	obsen, Assistant Secretary		Brent Cottington, Vice President her Payet #, President, Medicaid Division
Kimbeny Grace Peny,	Ciliei Medical Officer	DIRECTORS OF		-	A. 44. (44. (44. (44. (44. (44. (44. (44
William Kenneth James We	Appelgate Ph.D.	Robert Anderse	en Broomfield		James Edward Hecker Cathie Sue Whiteside
Scott Edwa		Keith Christop Yasmine Hem			Caulle Sue vyriteside
State of County of Tonnsor	5	State of County of		State of County	
above, all of the herein descr that this statement, together i liabilities and of the condition and have been completed in law may differ; or, (2) that sta- information, knowledge and it	ibed assets were the absolute with related exhibits, schedule and affairs of the said reporti accordance with the NAIC Ar the rules or regulations require belief, respectively. Furtherm I, that is an exact copy (except	e property of the said reporting es and explanations therein cor ng entity as of the reporting pe inual Statement Instructions and e differences in reporting not re tore, the scope of this attestation of for formatting differences due to for formatting differences due	entity, free and clear from an ntained, annexed or referred riod stated above, and of its id Accounting Practices and lated to accounting practices on by the described officers a e to electronic filing) of the en	ny liens or claims to, is a full and to income and dedu Procedures man and procedures ilso includes the	related corresponding electronic filing
Robert Andersen Br	oomfield	Mark Ar	ndrew Murr		James Wesley Kelly
President, Comm	ercia	Sec	cretary		Chief Financial Officer
Subscribed and sworn to before	ore me this	Subscribed and swom	to before me this		Subscribed and swom to before me this
29 day of JUI	r, 2016	201h day of	July		day of
		Daile	1	jinal filing?	
JEANNIE FIGGE Notary Public - State of My Appointment Expires		STATE TENNESS NOTARY PUBLIC	2. Date file 3. Number	e amendment nudof pages attach	n Expires
		** KNOX COU	MIN'S	lovember 9	, 2019

# **ASSETS**

		OLIO	Current Statement Date	2	4
		1	2	3 Net Admitted Assets	December 31 Prior Year Net
	Dondo	Assets 579,228,947	Nonadmitted Assets	(Cols. 1 - 2) 579,228,947	Admitted Assets
	Bonds	319,220,941	0	5/9,228,94/	
	Stocks: 2.1 Preferred stocks	0	0	0	0
	2.2 Common stocks		0	0	٥٥
	Mortgage loans on real estate:				0
	3.1 First liens	0	0	0	0
	3.2 Other than first liens.		0	0	٥
	Real estate:				
	4.1 Properties occupied by the company (less \$0 encumbrances)	0	0	0	0
	4.2 Properties held for the production of income (less \$			0	
	4.3 Properties held for sale (less \$0				
_	encumbrances)	0	0	0	0
5.	Cash (\$				
	(\$218,491,328 ) and short-term				
	investments (\$30,175,124 )			291,013,325	
	Contract loans (including \$			0	_
	Derivatives				00.070
	Other invested assets			12,723,576	
	Receivables for securities			1,850,000	0
	Securities lending reinvested collateral assets			0	0
	Aggregate write-ins for invested assets			0 884,815,848	0
	Subtotals, cash and invested assets (Lines 1 to 11)	004,010,040	0	004,010,040	
	Title plants less \$	0	0	0	0
	only)			5,464,943	
			0		
	Premiums and considerations:	150 660 650	10 512	152,644,146	207 510 569
	15.1 Uncollected premiums and agents' balances in the course of collection 15.2 Deferred premiums, agents' balances and installments booked but	132,003,038	19,512	132,044,140	207,319,300
	deferred and not yet due (including \$0				
	earned but unbilled premiums)	0	0	0	0
	15.3 Accrued retrospective premiums (\$6,440,838 ) and	0	0	0	0
	contracts subject to redetermination (\$140,036,220 )	1/6 102 305	0	146, 192, 305	150 533 233
16.	Reinsurance:	140, 192,003	0	140, 192,000	
	16.1 Amounts recoverable from reinsurers	0	0	0	0
	16.2 Funds held by or deposited with reinsured companies			0	0
	16.3 Other amounts receivable under reinsurance contracts			0	0
	Amounts receivable relating to uninsured plans			8,005,414	
	Current federal and foreign income tax recoverable and interest thereon			20,177,473	0
	Net deferred tax asset			12,840,309	23,037,327
	Guaranty funds receivable or on deposit			220,283	
	Electronic data processing equipment and software			0	0
	Furniture and equipment, including health care delivery assets				
	(\$	0	0	0	0
22.	Net adjustment in assets and liabilities due to foreign exchange rates			0	0
	Receivables from parent, subsidiaries and affiliates				0
	Health care (\$52, 167,697 ) and other amounts receivable			52, 167, 697	43,637,754
	Aggregate write-ins for other than invested assets			5,015,170	
	Total assets excluding Separate Accounts, Segregated Accounts and Protected Cell Accounts (Lines 12 to 25)			1,287,543,588	1,243,559,279
27.	From Separate Accounts, Segregated Accounts and Protected Cell Accounts	0	0	0	0
28.	Total (Lines 26 and 27)	1,308,925,859		1,287,543,588	1,243,559,279
	DETAILS OF WRITE-INS				
1101.					
1102.					
1103.					
1198.	Summary of remaining write-ins for Line 11 from overflow page	0	0	0	0
1199.	Totals (Lines 1101 through 1103 plus 1198)(Line 11 above)	0		0	0
2501.	Administrative Transitional Payment Receivable	5,000,000	0	5,000,000	3,000,000
	State Taxes Receivable			15,170	0
	Prepaid Commissions				0
	Summary of remaining write-ins for Line 25 from overflow page			0	0
	Totals (Lines 2501 through 2503 plus 2598)(Line 25 above)	5,027,816		5,015,170	3,000,000

# LIABILITIES, CAPITAL AND SURPLUS

	LIABILITIES, CAP		Current Period		Prior Year
		1	2	3	4
		Covered	Uncovered	Total	Total
1.	Claims unpaid (less \$0 reinsurance ceded)	544,395,143	0	544,395,143	486,456,294
2.	Accrued medical incentive pool and bonus amounts	10,738,027	0	10,738,027	5,473,270
3.	Unpaid claims adjustment expenses	7,305,875	0	7,305,875	5,751,315
4.	Aggregate health policy reserves, including the liability of				
	\$48,900,907 for medical loss ratio rebate per the Public				
	Health Service Act	85 385 267	0	85 385 267	144 022 008
5.	Aggregate life policy reserves			0	
	Property/casualty unearned premium reserve		0		
6.			0		
7.	Aggregate health claim reserves	, ,		, ,	
8.	Premiums received in advance		0		
9.	General expenses due or accrued	108,431,356	0	108,431,356	43,822,657
10.1	3 1 3				
	(including \$0 on realized gains (losses))			0	27,006,397
10.2	Net deferred tax liability	0	0	0	0
11.	Ceded reinsurance premiums payable	500,657	0	500,657	480,844
12.	Amounts withheld or retained for the account of others	20,420	0	20,420	28,110
13.	Remittances and items not allocated		0	2,525	5, 140
14.	Borrowed money (including \$0 current) and	·		·	
	interest thereon \$0 (including				
	\$0 current)	0	0	0	0
45			0		
15.	Amounts due to parent, subsidiaries and affiliates				
16.	Derivatives		0		
17.	Payable for securities		0		981,451
18.	Payable for securities lending	0	0	0	0
19.	Funds held under reinsurance treaties (with \$0				
	authorized reinsurers, \$0 unauthorized				
	reinsurers and \$0 certified reinsurers)	0	0	0	0
20.	Reinsurance in unauthorized and certified (\$0 )				
	companies	0	0	0	0
21.	Net adjustments in assets and liabilities due to foreign exchange rates			0	0
22.	Liability for amounts held under uninsured plans			26,021,629	
23.	Aggregate write-ins for other liabilities (including \$	20,021,020		20,021,020	
25.		42 407	0	42 407	42,297
	current)	•	0	· ·	
	Total liabilities (Lines 1 to 23)				797,271,087
25.	Aggregate write-ins for special surplus funds				
26.	Common capital stock				610,000
27.	Preferred capital stock				0
28.	Gross paid in and contributed surplus				44,977,137
29.	Surplus notes	XXX	XXX	0	0
30.	Aggregate write-ins for other than special surplus funds	XXX	XXX	1,500,000	1,500,000
31.	Unassigned funds (surplus)	XXX	XXX	324,682,676	331,550,166
32.	Less treasury stock, at cost:				
	32.10 shares common (value included in Line 26				
	\$0 )	YYY	YYY	0	0
	32.20 shares preferred (value included in Line 27	,,,,,,,,,,,,,,,,,,,,,,,,,,,,,,,,,,,,,,,			
		2007	2007	0	0
	\$				
33.	Total capital and surplus (Lines 25 to 31 minus Line 32)		XXX		
34.	Total liabilities, capital and surplus (Lines 24 and 33)	XXX	XXX	1,287,543,588	1,243,559,279
	DETAILS OF WRITE-INS				
2301.	Accrued Fines and Penalties	35,200	0	35,200	35,000
2302.	Unclaimed Property	7,297	0	7,297	7,297
2303.					
2398.	Summary of remaining write-ins for Line 23 from overflow page				
2399.	Totals (Lines 2301 through 2303 plus 2398)(Line 23 above)	42,497	0	42,497	42,297
	Section 9010 ACA Subsequent Fee Year Assessment				
2501.					
2502.					
2503.					
2598.	Summary of remaining write-ins for Line 25 from overflow page	XXX	XXX		0
2599.	Totals (Lines 2501 through 2503 plus 2598)(Line 25 above)	XXX	XXX	0	67,650,889
3001.	Statutory Fund	XXX	xxx	1,500,000	1,500,000
3002.		XXX	XXX		
3003.					
3098.	Summary of remaining write-ins for Line 30 from overflow page				0
3099.	Totals (Lines 3001 through 3003 plus 3098)(Line 30 above)	XXX	XXX	1,500,000	1,500,000
JUJJ.	Totalo (Lilies 500 Filliough 5005 plus 5030)(Lilie 30 above)	^^^	^^^	1,000,000	1,000,000

# **STATEMENT OF REVENUE AND EXPENSES**

	STATEMENT OF REV	Current To D	ate	Prior Year To Date	Prior Year Ended December 31
		1 Uncovered	2 Total	3 Total	4 Total
1.	Member Months	XXX		4,348,124	8,894,126
2.	Net premium income ( including \$0 non-health				
	premium income)	xxx	2,959,862,814	1,876,338,879	4,088,704,041
3.	Change in unearned premium reserves and reserve for rate credits				
4.	Fee-for-service (net of \$				0
5.	Risk revenue				0
6.	Aggregate write-ins for other health care related revenues				0
7.	Aggregate write-ins for other non-health revenues				0
8.	Total revenues (Lines 2 to 7)	XXX	2,975,978,079	1,887,837,518	4,007,681,621
	Hospital and Medical:		0 450 000 007	1 510 011 001	0 100 000 740
9.	Hospital/medical benefits				
10.	Other professional services				
11.	Outside referrals				0
12.	Emergency room and out-of-area  Prescription drugs				0
13.	Aggregate write-ins for other hospital and medical				0
14. 15.	Incentive pool, withhold adjustments and bonus amounts				3,265,450
16.	Subtotal (Lines 9 to 15)			,	3,380,496,523
10.	Less:		2,701,200,070	1,000,000,000	
17.	Net reinsurance recoveries	0	0	0	0
18.	Total hospital and medical (Lines 16 minus 17)		2,701,203,875		3,380,496,523
19.	Non-health claims (net)	0		0	0,000,400,000
20.	Claims adjustment expenses, including \$				
0.	containment expenses	0	137.159.289	92.306.803	206.405.994
21.	General administrative expenses				333,013,301
22.	Increase in reserves for life and accident and health contracts		, , ,	, , , , ,	
	(including \$0 increase in reserves for life only)	0	(43,862,000)	(38,902,000)	4,960,000
23.	Total underwriting deductions (Lines 18 through 22)		3,061,421,456		
24.	Net underwriting gain or (loss) (Lines 8 minus 23)		(85,443,377)	23,964,378	82,805,803
25.	Net investment income earned	0	7,892,706	5, 191,517	10,433,942
26.	Net realized capital gains (losses) less capital gains tax of				
	\$(25,021)	0	(162,354)	559,300	606,777
27.	Net investment gains (losses) (Lines 25 plus 26)	0	7 ,730 ,352	5,750,817	11,040,719
28.	Net gain or (loss) from agents' or premium balances charged off [(amount				
	recovered \$22,522 )				
	(amount charged off \$(14,352) )]		*		40,469
29.	Aggregate write-ins for other income or expenses	0	(167, 100)	38,651	(60,469)
30.	Net income or (loss) after capital gains tax and before all other federal income taxes (Lines 24 plus 27 plus 28 plus 29)	<b>YYY</b>	(77 871 055)	20 786 435	93,826,522
31.	Federal and foreign income taxes incurred				· · ·
32.	Net income (loss) (Lines 30 minus 31)	XXX	(63,403,502)	36,462,472	66,112,321
JZ.	DETAILS OF WRITE-INS	7000	(00,400,002)	00,402,472	00,112,021
0601.		XXX			
0602.		XXX			
0603.					
0698.	Summary of remaining write-ins for Line 6 from overflow page	XXX		0	Ω
0699.	Totals (Lines 0601 through 0603 plus 0698)(Line 6 above)	XXX	0	0	0
0701.	Totals (Lines 9001 timough 9005 plus 9050)(Line 9 above)		-	-	•
0701.					
0703.		XXX			
0798.	Summary of remaining write-ins for Line 7 from overflow page  Totals (Lines 0701 through 0703 plus 0798)(Line 7 above)		0	0	0
0799.	· / /	XXX		•	
1401.					
1402.					
1403	0				-
1498.	Summary of remaining write-ins for Line 14 from overflow page		0	0	0
1499.	Totals (Lines 1401 through 1403 plus 1498)(Line 14 above)	0	0 (107, 100)	0	0 (22, 422)
2901.	Fines & Penalties - Paid and Accrued	0	(167,100)	38,651	(60,469)
2902.					
2903					
2998.	Summary of remaining write-ins for Line 29 from overflow page				0
2999.	Totals (Lines 2901 through 2903 plus 2998)(Line 29 above)	0	(167, 100)	38,651	(60,469)

**STATEMENT OF REVENUE AND EXPENSES (Continued)** 

	STATEMENT OF REVENUE AND EX	PENSES (C	Jonanaec	
		1 Current Year to Date	2 Prior Year to Date	3 Prior Year Ended December 31
	CAPITAL AND SURPLUS ACCOUNT			
33.	Capital and surplus prior reporting year	446,288,192	434,309,068	434,309,068
34.	Net income or (loss) from Line 32	(63,403,502)	36,462,472	66, 112, 321
35.	Change in valuation basis of aggregate policy and claim reserves	0	0	0
36.	Change in net unrealized capital gains (losses) less capital gains tax of \$1,032	3,881	0	(2,366)
37.	Change in net unrealized foreign exchange capital gain or (loss)	0	0	0
38.	Change in net deferred income tax	(10,195,987)	(20,803,590)	(21,298,819)
39.	Change in nonadmitted assets	(922,771)	14,867,016	17, 167, 988
40	Change in unauthorized and certified reinsurance	0	0	0
41.	Change in treasury stock	0	0	0
42.	Change in surplus notes	0	0	0
43.	Cumulative effect of changes in accounting principles.	0	0	0
44.	Capital Changes:			
	44.1 Paid in	0	0	0
	44.2 Transferred from surplus (Stock Dividend)	0	0	0
	44.3 Transferred to surplus.	0	0	0
45.	Surplus adjustments:			
	45.1 Paid in	0	0	0
	45.2 Transferred to capital (Stock Dividend)	0	0	0
	45.3 Transferred from capital	0	0	0
46.	Dividends to stockholders	0	(50,000,000)	(50,000,000)
47.	Aggregate write-ins for gains or (losses) in surplus	0	0	0
48.	Net change in capital & surplus (Lines 34 to 47)	(74,518,379)	(19,474,102)	11,979,124
49.	Capital and surplus end of reporting period (Line 33 plus 48)	371,769,813	414,834,966	446,288,192
	DETAILS OF WRITE-INS			
4701.				
4702.				
4703.				
4798.	Summary of remaining write-ins for Line 47 from overflow page	0	0	0
4799.	Totals (Lines 4701 through 4703 plus 4798)(Line 47 above)	0	0	0

# **CASH FLOW**

	3,10.1.1.20.11		•	
		1 Current Year	2 Prior Year	3 Prior Year Ended
	Cash from Operations	To Date	To Date	December 31
1.	Premiums collected net of reinsurance	3 101 813 188	1 924 094 014	3 897 799 307
2.		11,884,393		
3.	Miscellaneous income	0	0	0
4.	Total (Lines 1 to 3)	3,113,697,581	1,935,582,432	3,919,075,457
5.	Benefit and loss related payments			
6.	Net transfers to Separate Accounts, Segregated Accounts and Protected Cell Accounts			
7.	Commissions, expenses paid and aggregate write-ins for deductions			
8.	Dividends paid to policyholders			
9.	Federal and foreign income taxes paid (recovered) net of \$0 tax on capital			
	gains (losses)	32,690,397	39,167,000	20,454,293
10.	Total (Lines 5 through 9)	2,998,187,949	1,905,153,389	3,788,491,182
11.	Net cash from operations (Line 4 minus Line 10)	115,509,632	30,429,043	130,584,275
	Not odd i nom operatione (Eme i mindo Eme 10)	110,000,002	00,120,010	100,001,210
	Cash from Investments			
12.	Proceeds from investments sold, matured or repaid:			
12.	12.1 Bonds	110 360 1/1	136 210 400	205 250 586
	12.2 Stocks			
	12.3 Mortgage loans			
	12.4 Real estate			
		0		
	12.6 Net gains or (losses) on cash, cash equivalents and short-term investments		•	
	12.7 Miscellaneous proceeds	0	4,173,349	5,873,349
	12.8 Total investment proceeds (Lines 12.1 to 12.7)			
13.	Cost of investments acquired (long-term only):	110,074,000	140,000,200	
10.	13.1 Bonds	115 908 338	08 801 012	166 980 704
	13.2 Stocks			
		0		
	13.4 Real estate		0	0
	13.5 Other invested assets	0	0	0
	13.6 Miscellaneous applications	2,806,861	0	69,650
	13.7 Total investments acquired (Lines 13.1 to 13.6)	118,715,199	98,891,912	167,050,354
14.	Net increase (or decrease) in contract loans and premium notes	0	0	0
15.	Net cash from investments (Line 12.8 minus Line 13.7 and Line 14)	(8,341,146)	41,503,353	44,073,012
10.	Net cash non investments (Line 12.0 minus Line 10.7 and Line 14)	(0,041,140)	41,000,000	44,070,012
	Cash from Financing and Miscellaneous Sources			
16.	Cash provided (applied):			
10.	,	0	0	0
	16.1 Surplus notes, capital notes			0
			0	0
	16.3 Borrowed funds		0	0
	16.5 Dividends to stockholders		50,000,000	50,000,000
	16.6 Other cash provided (applied)	(9,968,115)	(60,849,673)	(25, 191, 420)
17.	Net cash from financing and miscellaneous sources (Line 16.1 through Line 16.4 minus Line 16.5	(9,300,113)	(00,043,073)	(20, 191,420)
17.	plus Line 16.6)	(9,968,115)	(110,849,673)	(75, 191, 420)
	RECONCILIATION OF CASH, CASH EQUIVALENTS AND SHORT-TERM INVESTMENTS			
18.	Net change in cash, cash equivalents and short-term investments (Line 11, plus Lines 15 and 17)	97,200,371	(38,917,277)	99,465,867
19.	Cash, cash equivalents and short-term investments:			
	19.1 Beginning of year	193,812,954	94,347,087	94,347,087
	19.2 End of period (Line 18 plus Line 19.1)	291,013,325	55,429,809	193,812,954

Note: Supplemental disclosures of cash flow information for non-cash transactions:		

# **EXHIBIT OF PREMIUMS, ENROLLMENT AND UTILIZATION**

	1	Compreh (Hospital &	ensive	4	5	6	7	8	9	10
	Total	2 Individual	3 Group	Medicare Supplement	Vision Only	Dental Only	Federal Employees Health Benefit Plan	Title XVIII Medicare	Title XIX Medicaid	Other
Total Members at end of:										
1. Prior Year	934,758	33,904	29 , 125	0	0	0	2,199	51,581	817,949	
2. First Quarter	947,801	39,661	27,692	0	0	0	1,993	54,792	823,663	
3. Second Quarter	951,915	39,485	28, 162	0	0	0	1,977	57, 124	825 , 167	
4. Third Quarter	0	0	0	0	0	0	0	0	0	
5. Current Year	0	0	0	0	0	0	0	0	0	
6. Current Year Member Months	5,712,993	239,300	167,227	0	0	0	11,957	330,821	4,963,688	
Total Member Ambulatory Encounters for Period:										
7 Physician	5,535,939	122,751	118,653	0	0	0	18,703	799,917	4,475,915	
8. Non-Physician	3,839,457	58,423	6,672	0	0	0	1,306	390,024	3,383,032	
9. Total	9,375,396	181,174	125,325	0	0	0	20,009	1,189,941	7,858,947	
10. Hospital Patient Days Incurred	3,621,131	1,940	1,950	0	0	0	515	100,217	3,516,509	
11. Number of Inpatient Admissions	197,231	322	583	0	0	0	116	13,199	183,011	
12. Health Premiums Written (a)	2,962,836,695	31,376,186	70,783,580	0	0	0	8,692,454	429,018,586	2,422,965,889	
13. Life Premiums Direct	0	0	0	0	0	0	0	0	0	
14. Property/Casualty Premiums Written	0	0	0	0	0	0	0	0	0	
15. Health Premiums Earned	2,978,951,960	31,376,186	70,022,379	0	0	0	8,692,454	445,894,712	2,422,966,229	
16. Property/Casualty Premiums Earned	0	0	0	0	0	0	0	0	0	
17. Amount Paid for Provision of Health Care Services	2,644,809,878	25,472,576	54, 172, 114	0	0	0	7,414,067	345,562,588	2,212,188,533	
18. Amount Incurred for Provision of Health Care Services	2,701,203,875	22,894,423	52,242,178	0	0	0	7,060,408			

# CLAIMS UNPAID AND INCENTIVE POOL, WITHHOLD AND BONUS (Reported and Unreported)

Aging Analysis of Unpaid Claims								
1	2	3	4	5	6	7		
Account	1 - 30 Days	31 - 60 Days	61 - 90 Days	91 - 120 Days	Over 120 Days	Total		
Claims Unpaid (Reported)	•		•					
		<b></b>						
		+						
		+						
		-						
		T						
0299999 Aggregate accounts not individually listed-uncovered	0	0	0	0	0	0		
0399999 Aggregate accounts not individually listed-covered	80,322,112	2,887,443	1,891,539	1,888,427	6,916,373	93,905,894		
0499999 Subtotals	80,322,112		1,891,539			93,905,894		
0599999 Unreported claims and other claim reserves	1. /	, , .	, , , , , , , , , , , , , , , , , , , ,	, ,	, , , , , ,	448,673,890		
0699999 Total amounts withheld						1,815,359		
0799999 Total claims unpaid						544,395,143		
0899999 Accrued medical incentive pool and bonus amounts						10,738,027		

# **UNDERWRITING AND INVESTMENT EXHIBIT**

### ANALYSIS OF CLAIMS UNPAID - PRIOR YEAR - NET OF REINSURANCE

ANALYSIS OF CLAIMS UNPAID - PRIOR YEAR - NET OF REINSURANCE								
	Claims		Liab		5	6		
	Year to			Year to Date End of Current Quarter				
	1	2	3	4				
						Estimated Claim		
	On		On			Reserve and		
	Claims Incurred Prior	On	Claims Unpaid	On	Claims Incurred in	Claim Liability		
	to January 1 of	Claims Incurred	Dec. 31	Claims Incurred	Prior Years	December 31 of		
Line of Business	Current Year	During the Year	of Prior Year	During the Year	(Columns 1 + 3)	Prior Year		
200 5 2 2 2 2 2 2 2 2 2 2 2 2 2 2 2 2 2					(			
Comprehensive (hospital and medical)	8,286,932	71,357,759	18,338	17,054,725	8,305,270	19,306,982		
	0	0	0	0	0	0		
Medicare Supplement	0	0	0	0	0	0		
3. Dental Only	0	0	0	0	0	0		
5. Bollar Gray				·				
4. Vision Only	0	0	0	0	0	0		
	202 203	0 504 700	40.000	1 011 001	044 500	0 000 040		
Federal Employees Health Benefits Plan	892,337	6,521,729	19,229	1,641,391	911,566	2,220,848		
6. Title XVIII - Medicare	22, 145, 121	322.755.266	1,782,777	77,424,718	23,927,898	68,437,159		
6. Title Aviii - Medicare	22, 143, 121	322,733,200	1,762,777		23,927,090			
7 Title XIX - Medicaid	383,161,972	1,825,630,462	22,002,042	428,692,862	405, 164, 014	398,715,786		
		,,,,,,,,,,,,,,,,,,,,,,,,,,,,,,,,,,						
8. Other health	0	0	0	0	0	0		
	444 400 000	0 000 005 040	00,000,000	E04 040 C0C	400 000 740	400 000 775		
9. Health subtotal (Lines 1 to 8)	414,486,362	2,226,265,216	23,822,386	524,813,696	438,308,748	488,680,775		
10. Healthcare receivables (a)	25,880,929	39,078,145	n	7.388.888	25,880,929	63,521,894		
iv. Healthcare receivables (a)	23,000,929	,010,140	U		23,000,323			
11. Other non-health	0	0	0	0	0	0		
12. Medical incentive pools and bonus amounts	1,673,099	2,385,202	3,038,005	7,700,023	4,711,104	5,473,270		
40 - Table (100 - 0.40 - 44 - 40)	200 070 500	0 100 570 070	06 060 004	EOE 104 001	447 400 000	400 600 454		
13. Totals (Lines 9-10+11+12)	390,278,532	2,189,572,273	26,860,391	525, 124, 831	417, 138, 923	430,632,151		

### **NOTES TO FINANCIAL STATEMENTS**

### 1. SUMMARY OF SIGNIFICANT ACCOUNTING POLICIES AND GOING CONCERN

### A. Accounting Practices

The statutory basis financial statements of UnitedHealthcare Plan of the River Valley, Inc. (the "Company") are presented on the basis of accounting practices prescribed and permitted by the Illinois Department of Insurance ("IDOI").

The IDOI recognizes only statutory accounting practices, prescribed and permitted by the State of Illinois, for determining and reporting the financial condition and results of operations of a health maintenance organization, for determining its solvency under Illinois Insurance Law. The state prescribes the use of the National Association of Insurance Commissioners' ("NAIC") Accounting Practices and Procedures manual ("NAIC SAP") in effect for the accounting periods covered in the statutory basis financial statements.

No significant differences exist between the practices prescribed and permitted by the State of Illinois and those prescribed and permitted by the NAIC SAP which materially affect the statutory basis net (loss) income and capital and surplus, as illustrated in the table below:

	SSAP#	F/S Page #	F/S Line #	June 30, 2018	December 31, 2017
Net (Loss) Income		_			
<ul> <li>(1) Company state basis (Page 4, Line 32, Columns 2 &amp; 4)</li> <li>(2) State prescribed practices that are an increase/(decrease) from NAIC SAP: None</li> </ul>	xxx	xxx	XXX	\$ (63,403,502) -	\$ 66,112,321
(3) State permitted practices that are an increase/(decrease) from NAIC SAP: None					
(4) NAIC SAP (1 - 2 - 3 = 4)	XXX	XXX	XXX	\$ (63,403,502)	\$ 66,112,321
Capital and Surplus					
<ul><li>(5) Company state basis (Page 3, Line 33, Columns 3 &amp; 4)</li><li>(6) State prescribed practices that are an increase/(decrease) from NAIC SAP: None</li></ul>	xxx	xxx	XXX	\$ 371,769,813	\$ 446,288,192 -
(7) State permitted practices that are an increase/(decrease) from NAIC SAP: None					
(8) NAIC SAP (5 - 6 - 7 = 8)	XXX	XXX	XXX	\$ 371,769,813	\$ 446,288,192

### B. Use of Estimates in the Preparation of the Statutory Basis Financial Statements

No significant change.

### C. Accounting Policy

(1–5) No significant change.

U.S. government and agency securities and corporate debt securities include loan-backed securities (mortgage-backed securities and asset-backed securities), which are valued using the retrospective adjustment methodology. Prepayment assumptions for the determination of the book/adjusted carrying value, commonly referred to as amortized cost, of loan-backed securities are based on a three-month constant prepayment rate history obtained from external data source vendors. The Company's investment policy limits investments in nonagency residential mortgage-backed securities, including home equity and sub-prime mortgages, to 10% of total cash and invested assets. Total combined investments in mortgage-backed securities and asset-backed securities cannot exceed more than 30% of total cash and invested assets.

(7–13) No significant change.

### D. Going Concern

The Company has the ability and will continue to operate for a period of time sufficient to carry out its commitments, obligations and business objectives.

### 2. ACCOUNTING CHANGES AND CORRECTION OF ERRORS

No significant change.

### 3. BUSINESS COMBINATIONS AND GOODWILL

A-D. No significant change.

### 4. DISCONTINUED OPERATIONS

### A. Discontinued Operation Disposed of or Classified as Held for Sale

(1-4) No significant change.

- B. Change in Plan of Sale of Discontinued Operations Not applicable.
- C. Nature of any Significant Continuing Involvement with Discontinued Operations after Disposal Not applicable.
- D. Equity Interest Retained in the Discontinued Operation after Disposal Not applicable.

#### 5. INVESTMENTS AND OTHER INVESTED ASSETS

### A. Mortgage Loans, including Mezzanine Real Estate Loans

No significant change.

### **B.** Debt Restructuring

No significant change.

### C. Reverse Mortgages

No significant change.

#### D. Loan-Backed Securities

- (1) U.S. government and agency securities and corporate debt securities include loan-backed securities (mortgage-backed securities and asset-backed securities), which are valued using the retrospective adjustment methodology. Prepayment assumptions for the determination of the book/adjusted carrying value, commonly referred to as amortized cost, of loan-backed securities are based on a three-month constant prepayment rate history obtained from external data source vendors.
- (2) The Company did not recognize any other-than-temporary impairments ("OTTIs") on loan-backed securities as of June 30, 2018.
- (3) As of June 30, 2018, the Company did not have any loan-backed securities with OTTIs to report by CUSIP.
- (4) The following table illustrates the fair value, gross unrealized losses, and length of time that the loan-backed securities have been in a continuous unrealized loss position as of June 30, 2018 and December 31, 2017:

	J	une 30, 2018
The aggregate amount of unrealized losses: 1. Less than 12 months 2. 12 Months or longer	\$	621,266 2,157,945
The aggregate related fair value of securities with unrealized losses: 1. Less than 12 months 2. 12 Months or longer		59,194,863 42,185,725
	Dec	ember 31, 2017
The aggregate amount of unrealized losses: 1. Less than 12 months 2. 12 Months or longer	\$	223,559 1,132,560
The aggregate related fair value of securities with unrealized losses: 1. Less than 12 months 2. 12 Months or longer		48,006,391 46,431,767

- (5) The Company believes that it will collect all principal and interest due on all investments that have an amortized cost in excess of fair value. The unrealized losses as of June 30, 2018 were primarily caused by interest rate increases and not by unfavorable changes in the credit ratings associated with these securities.
- E. Dollar Repurchase Agreements and/or Securities Lending Transactions Not applicable.
- F. Repurchase Agreements Transactions Accounted for as Secured Borrowing Not applicable.
- **G.** Reverse Repurchase Agreements Transactions Accounted for as Secured Borrowing Not applicable.
- H. Repurchase Agreements Transactions Accounted for as a Sale Not applicable.
- I. Reverse Repurchase Agreements Transactions Accounted for as a Sale Not applicable.
- J. Real Estate Not applicable.
- K. Low-Income Housing Tax Credits ("LIHTC")
  - (1–7) LIHTC investments of \$12,723,576 and \$13,660,076 as of June 30, 2018 and December 31, 2017, respectively, are included in other invested assets in the statutory basis statements of admitted assets, liabilities, and capital and surplus. The Company also has a corresponding liability of \$24,590 and \$981,451 as of June 30, 2018 and December 31, 2017, respectively, which represents the future capital contributions that will be required as long as the assets are performing based on the agreed upon terms. The number of remaining years of unexpired tax credits is six and the required holding period for the LIHTC investments is eleven. The LIHTC investments are not currently subject to any regulatory reviews. The Company did not recognize any impairment losses, write-downs, or reclassifications during the six months ended June 30, 2018 and the year ended December 31, 2017.

#### L. Restricted Assets

No significant change.

- M. Working Capital Finance Investments Not applicable.
- N. Offsetting and Netting of Assets and Liabilities

The Company does not have any offsetting or netting of assets and liabilities as it relates to derivatives, repurchase and reverse repurchase agreements, and securities borrowing and securities lending activities

### O. Structured Notes

The Company does not have any structured notes.

### P. 5\* Securities

The Company does not have any investments with an NAIC designation of 5\* as of June 30, 2018 and December 31, 2017.

- Q. Short Sales Not applicable.
- R. Prepayment Penalty and Acceleration Fees Not applicable.
- 6. JOINT VENTURES, PARTNERSHIPS, AND LIMITED LIABILITY COMPANIES
  - A-B. No significant change.

### 7. INVESTMENT INCOME

A-B. No significant change.

### 8. DERIVATIVE INSTRUMENTS

**A–H.** No significant change.

### 9. INCOME TAXES

### A. Deferred Tax Asset/Liability

The Company's net deferred tax asset decreased \$10,195,987 from December 31, 2017 to June 30, 2018 as a result of the decrease in premium deficiency reserve (see Note 30), period over

period change in paid in advance premiums, period over period change in nonadmitted assets, and purchase amortization. The change in net deferred income taxes, excluding the impact of the change in premium deficiency reserve and nonadmitted assets, had a corresponding impact on the current federal income tax provision.

- **B–C.** No significant change.
- D. The Tax Cut and Jobs Act ("Tax Reform") enacted by the U.S. federal government in December 2017 changed the existing United States tax law including reducing the U.S. corporate income tax rate to 21% beginning in 2018. The ratio between the provision for federal income taxes incurred and net (loss) income before federal income taxes and net realized capital (losses) gains has changed from the prior year primarily due to the Tax Reform, partially offset by the annual health insurer fee ("HIF") under Section 9010 of the Patient Protection and Affordable Care Act ("ACA"). The HIF is included in the statutory basis statement of operations, but is non-deductible for income tax purposes in 2018. The Company is required to expense 100% of the estimated annual fee on January 1, 2018. The Company's health insurer fee expense is \$63,538,774 in 2018, which will be paid in September 2018. Due to the moratorium in 2017, there was no HIF included in the 2017 statutory basis statements of operations.
- **E-G.** No significant change.

### 10. INFORMATION CONCERNING PARENT, SUBSIDIARIES, AND AFFILIATES

#### A-N. Material Related Party Transactions

No significant change.

### 11. DEBT

**A–B.** The Company had no outstanding debt with third-parties or outstanding Federal Home Loan Bank agreements during 2018 and 2017.

# 12. RETIREMENT PLANS, DEFERRED COMPENSATION, POSTEMPLOYMENT BENEFITS AND COMPENSATED ABSENCES, AND OTHER POSTRETIREMENT BENEFIT PLANS

**A–I.** The Company has no defined benefit plans, defined contribution plans, multiemployer plans, consolidated/holding company plans, postemployment benefits, and compensated absences plans and is not impacted by the Medicare Modernization Act on postretirement benefits, since all personnel are employees of United HealthCare Services, Inc. ("UHS"), which provides services to the Company under the terms of a management agreement (the "Agreement").

# 13. CAPITAL AND SURPLUS, SHAREHOLDERS' DIVIDEND RESTRICTIONS, AND QUASI-REORGANIZATIONS

(1–13) No significant change.

### 14. LIABILITIES, CONTINGENCIES AND ASSESSMENTS

**A–E.** No significant change.

### F. All Other Contingencies

The Company has been, or is currently involved, in various governmental investigations, audits and reviews. These include routine, regular and special investigations, audits and reviews by Centers for Medicare and Medicaid Services ("CMS"), state insurance and health and welfare departments and other governmental authorities. Certain aspects of the Company's businesses have been reviewed or are currently under review, for reasons including compliance with coding and other requirements under the Medicare risk-adjustment model.

On February 14, 2017, the Department of Justice ("DOJ") announced its decision to pursue certain claims within a lawsuit initially asserted against the Company and filed under seal by a whistleblower in 2011. The whistleblower's complaint, which was unsealed on February 15, 2017, alleges that the Company made improper risk adjustment submissions and violated the False Claims Act. On February 12, 2018, the court granted in part and denied in part the Company's motion to dismiss. In May 2018, the DOJ moved to dismiss the Company's counterclaims, which were filed in March 2018, and moved for partial summary judgment. Those motions will be argued in September 2018. The Company cannot reasonably estimate the outcome that may result from this matter given its procedural status.

### Risk Adjustment Data Validation Audit – No significant change.

There are no assets that the Company considers to be impaired at June 30, 2018.

### 15. LEASES

A-B. No significant change.

# 16. INFORMATION ABOUT FINANCIAL INSTRUMENTS WITH OFF-BALANCE-SHEET RISK AND FINANCIAL INSTRUMENTS WITH CONCENTRATIONS OF CREDIT RISK

(1-4) No significant change.

# 17. SALE, TRANSFER, AND SERVICING OF FINANCIAL ASSETS AND EXTINGUISHMENTS OF LIABILITIES

**A–C.** The Company did not have any transfers of receivables, financial assets, or wash sales as of June 30, 2018 or December 31, 2017.

# 18. GAIN OR LOSS TO THE REPORTING ENTITY FROM UNINSURED PLANS AND THE UNINSURED PORTION OF PARTIALLY INSURED PLANS

### A. ASO Plans

Effective July 1, 2017, the Company has an administrative services only ("ASO") contract with the State of Tennessee Bureau of TennCare ("TennCare") program for the Employment and Community First ("ECF") product for which TennCare retains all of the health care service risk, while the Company assumes the administrative risk. The Company has recorded ASO receivables for amounts due from TennCare for administrating the ECF benefit of \$430,000 and \$430,000 as of June 30, 2018 and December 31, 2017, respectively, which is included in amounts receivable relating to uninsured plans in the statutory basis statements of admitted assets, liabilities, and capital and surplus. As of June 30, 2018, the Company has established a liability of \$204,685 for premium taxes payable on the ECF ASO revenue which is included in general expenses due or accrued in the statutory basis statements of admitted assets, liabilities, and capital and surplus.

The net gain from operations of the uninsured portion of ASO uninsured plans and the uninsured portion of partially insured plans are as follows:

		2018			
	ASO Uninsured Plans	Uninsured of Partially			
a. Net reimbursement for administrative expenses (including administrative fees) in excess of actual expenses	\$ 1,668,492	\$ -	\$ 1,668,492		
<ul> <li>Total net other income or expenses (including interest paid to or received from plans)</li> </ul>	-	-	-		
c. Net gain (loss) from operations	1,668,492	-	1,668,492		
d. Total claim payment volume	2,121,543	-	2,121,543		
		2017			
	ASO Uninsured Plans	2017 Uninsured Portion of Partially Insured Plans	Total ASO		
a. Net reimbursement for administrative expenses (including administrative fees) in excess of actual expenses	Uninsured	Uninsured Portion of Partially			
expenses (including administrative	Uninsured Plans	Uninsured Portion of Partially Insured Plans	ASO		
expenses (including administrative fees) in excess of actual expenses  b. Total net other income or expenses (including interest paid to or received	Uninsured Plans	Uninsured Portion of Partially Insured Plans	ASO		

**B.** The Company has no operations from Administrative Services Contracts.

### C. Medicare or Other Similarly Structured Cost Based Reimbursement Contract

The Medicare Part D program is a partially insured plan. The Company recorded a payable in liability for amounts held under uninsured plans in the statutory basis statements of admitted assets, liabilities, and capital and surplus of \$25,465,061 and \$5,628,320 as of June 30, 2018 and December 31, 2017, respectively, for cost reimbursement under the Medicare Part D program for the catastrophic reinsurance and low-income member cost-sharing subsidies. The Company also recorded a receivable in amounts receivable relating to uninsured plans in the statutory basis statements of admitted assets, liabilities, and capital and surplus of \$2,195,674 at December 31, 2017 for the cost reimbursement under the Medicare Part D program for the low-income member cost-sharing subsidies. The Company also recorded a receivable and a payable of \$11,933 and \$32,582, respectively, as of June 30, 2018 and a payable of \$7,369,122 as of December 31, 2017, respectively, for the Medicare Part D Coverage Gap Discount Program in amounts receivable relating to uninsured plans and liability for amounts held under uninsured plans in the statutory basis statements of admitted assets, liabilities, and capital and surplus.

The Company participates in administering the payments for TennCare's pharmaceutical benefit manager. There is no risk to the Company as a result of these transactions. The Company recorded a premium tax receivable from TennCare of \$5,225,014 and \$5,210,393 and a corresponding premium tax payable of \$5,225,014 and \$5,210,393 as of June 30, 2018 and December 31, 2017, respectively, which is included in amounts receivable relating to uninsured plans and general expenses due or accrued, respectively, in the statutory basis statements of admitted assets, liabilities, and capital and surplus.

Effective July 1, 2017, TennCare has elected to administer enhanced rate payments for the Emergency Medical Services ("EMS"), Patient Centered Medical Home ("PCMH"), and Hospital Directed Payments ("HDP") programs through non-risk reconciled payments. EMS and HDP are calculated on a fee-for-service basis by TennCare. For PCMH, the acute benefits are included in TennCare's capitation rate. The state-directed PCMH enhanced payments are reimbursed outside of the monthly capitation rates. The Company subsequently remits payment at agreed upon intervals based on a detailed listing provided by TennCare. There is no risk to the Company as any excess or shortfall is 100% remitted or received back from the state. A receivable of \$2,338,467 and \$8,479,330 and a payable of \$0 and \$2,337,189 as of June 30, 2018 and December 31, 2017, respectively, related to the enhanced rate payments are included in amounts receivable relating to uninsured plans and liability for amounts held under uninsured plans in the statutory basis statements of admitted assets, liabilities, and capital and surplus.

The State of Iowa, Department of Human Services ("IA DHS") has elected to administer enhanced rate payments to the Graduate Medical Education Program and the University of Iowa Health Care Physician Supplemental Program through non-risk reconciled payments. The IA DHS capitation rate is inclusive of the enhanced rate and the Company subsequently remits payment at agreed upon intervals to the Graduated Medical Education Program and the University of Iowa based on a detailed listing provided by the IA DHS. There is no risk to the Company as any excess or shortfall is 100% remitted or received back from the state. A payable of \$523,986 and \$0 as of June 30, 2018 and December 31, 2017, respectively, related to rate enhanced payments is included in liability for amounts held under uninsured plans in the statutory basis statements of admitted assets, liabilities, and capital and surplus.

# 19. DIRECT PREMIUM WRITTEN/PRODUCED BY MANAGING GENERAL AGENTS/THIRD-PARTY ADMINISTRATORS

No significant change.

### 20. FAIR VALUE MEASUREMENT

The NAIC SAP defines fair value, establishes a framework for measuring fair value, and outlines the disclosure requirements related to fair value measurements. The fair value hierarchy is as follows:

Level 1 — Quoted (unadjusted) prices for identical assets in active markets.

Level 2 — Other observable inputs, either directly or indirectly, including:

- Quoted prices for similar assets in active markets;
- Quoted prices for identical or similar assets in nonactive markets (few transactions, limited information, noncurrent prices, high variability over time, etc.);
- Inputs other than quoted prices that are observable for the asset (interest rates, yield curves, volatilities, default rates, etc.);
- Inputs that are derived principally from or corroborated by other observable market data.

Level 3 — Unobservable inputs that cannot be corroborated by observable market data.

The estimated fair values of bonds and short-term investments are based on quoted market prices, where available. The Company obtains one price for each security primarily from a third-party pricing service ("pricing service"), which generally uses quoted prices or other observable inputs for the determination of fair value. The pricing service normally derives the security prices through recently reported trades for identical or similar securities, making adjustments through the reporting date based upon available observable market information. For securities not actively traded, the pricing service may use quoted market prices of comparable instruments or discounted cash flow analyses, incorporating inputs that are currently observable in the markets for similar securities. Inputs that are often used in the valuation methodologies include, but are not limited to, non-binding broker quotes, benchmark yields, credit spreads, default rates and prepayment speeds. As the Company is responsible for the determination of fair value, it performs quarterly analyses on the prices received from the pricing service to determine whether the prices are reasonable estimates of fair value. Specifically, the Company compares the prices received from the pricing service to a secondary pricing source; prices reported by its custodian, its investment consultant and third-party investment advisors. Additionally, the Company compares changes in the reported market values and returns to relevant market indices to test the reasonableness of the reported prices. The Company's internal price verification procedures and review of fair value methodology documentation provided by independent pricing services have not historically resulted in an adjustment in the prices obtained from the pricing service.

In instances in which the inputs used to measure fair value fall into different levels of the fair value hierarchy, the fair value measurement has been determined based on the lowest-level input that is significant to the fair value measurement in its entirety. The Company's assessment of the significance of a particular item to the fair value measurement in its entirety requires judgment, including the consideration of inputs specific to the asset or liability.

### A. Fair Value

### (1) Fair Value Measurements at Reporting Date

The Company does not have any financial assets that are measured and reported at fair value in the statutory basis statements of admitted assets, liabilities, and capital and surplus at June 30, 2018 and December 31, 2017. However, the Company does consider its investments in LIHTC investments as a Level 3 investment even though no market valuation was required as of June 30, 2018 and December 31, 2017. As there is no readily available market, these securities are recorded at book/adjusted carrying value and considered held to maturity as they will not be sold.

(2) The Company does not have any financial assets with a fair value hierarchy of Level 3 that were measured and reported at fair value for the six months ended June 30, 2018 and the year ended December 31, 2017.

The Company does consider its investments in LIHTC investments as a Level 3 investment as there is no readily available market. As a result, these investments are recorded and reported at book/adjusted carrying value of \$12,723,576 and \$13,660,076 as of June 30, 2018 and December 31, 2017, respectively.

- (3) Transfers between fair value hierarchy levels, if any, are recorded as of the beginning of the reporting period in which the transfer occurs. There were no transfers between Levels 1, 2 or 3 of any financial assets or liabilities during the six months ended June 30, 2018 and the year ended December 31, 2017.
- (4) Investments — Fair values of debt securities are based on quoted market prices, where available. The Company obtains one price for each security primarily from a pricing service, which generally uses quoted prices or other observable inputs for the determination of fair value. The pricing service normally derives the security prices through recently reported trades for identical or similar securities, and, if necessary, makes adjustments through the reporting date based upon available observable market information. For securities not actively traded, the pricing service may use quoted market prices of comparable instruments or discounted cash flow analyses, incorporating inputs that are currently observable in the markets for similar securities. Inputs that are often used in the valuation methodologies include, but are not limited to, benchmark yields, credit spreads, default rates, prepayment speeds and non-binding broker quotes. As the Company is responsible for the determination of fair value, it performs quarterly analyses on the prices received from the pricing service to determine whether the prices are reasonable estimates of fair value. Specifically, the Company compares the prices received from the pricing service to prices reported by a secondary pricing source, such as its custodian, its investment consultant and third-party investment advisors. Additionally, the Company compares changes in the reported market values and returns to relevant market indices to test the reasonableness of the reported prices. The Company's internal price verification procedures and reviews of fair value methodology documentation provided by independent pricing services have not historically resulted in adjustment in the prices obtained from the pricing service.

**LIHTC Investments** — The Company does consider its investments in LIHTC investments as a Level 3 investment even though no market valuation adjustment was required as of June 30, 2018 and December 31, 2017. As a result, these investments are excluded from being presented as a level 3 security in the financial hierarchy table. Since there is no readily available market, these securities are recorded and reported at book/adjusted carrying value and considered held to maturity as they will not be sold. Should any contractual breakage occur that jeopardizes the ability to receive the tax credits associated with these securities, impairments will be recognized. As of June 30, 2018, all of these investments are performing in accordance with their original contract terms.

- (5) The Company has no derivative assets and liabilities to disclose.
- **B.** Fair Value Combination Not applicable.

### C. Aggregate Fair Value Hierarchy

The aggregate fair value by hierarchy of all financial instruments as of June 30, 2018 and December 31, 2017, is presented in the table below:

				June 30, 2018			
Types of Financial Investment	Aggregate Fair Value	Admitted Assets	(Level 1)	(Level 2)	(Level 3)	Not Practicable (Carrying Value)	Net Asset Value (NAV) Included In Level 2
U.S. government and agency securities State and agency municipal securities City and county municipal securities Corporate debt securities (includes commercial paper) Other invested assets	\$ 174,699,706 109,498,759 89,962,308 226,144,434 12,723,576	\$ 179,606,208 109,961,073 90,523,979 229,312,811 12,723,576	\$ 115,005,438 - - - 8,975,286	\$ 59,694,268 109,498,759 89,962,308 217,169,148	\$ - - - 12,723,576	\$ - - -	\$ - - - -
Total bonds, short-term investments, and other invested assets	\$ 613,028,783	\$ 622,127,647	\$ 123,980,724	\$ 476,324,483 ecember 31, 2017	\$ 12,723,576	\$ -	\$ -
Types of Financial Investment	Aggregate Fair Value	Admitted Assets	(Level 1)	(Level 2)	(Level 3)	Not Practicable (Carrying Value)	Net Asset Value (NAV) Included In Level 2
U.S. government and agency securities State and agency municipal securities City and county municipal securities Corporate debt securities (includes commercial paper) Other invested assets	\$ 181,703,632 108,563,468 97,870,424 212,699,471 13,660,076	\$ 184,367,289 107,886,220 97,419,799 212,757,139 13,660,076	\$ 118,169,861 - - 3,745,220 -	\$ 63,533,771 108,563,468 97,870,424 208,954,251	\$ - - - 13,660,076	\$ - - - -	\$ - - - -
Total bonds, short-term investments, and other invested assets	\$ 614,497,071	\$ 616,090,523	\$ 121,915,081	\$ 478,921,914	\$ 13,660,076	<u>\$ -</u>	<u> </u>

Included as Level 1 in U.S. government and agency securities in the fair value hierarchy tables above are U.S. Treasury securities of \$115,005,438 and \$118,169,861 as of June 30, 2018 and December 31, 2017, respectively.

Included as Level 2 in corporate debt securities in the fair value hierarchy tables above are commercial paper investments of \$3,350,402 and \$743,711 as of June 30, 2018 and December 31, 2017, respectively. The commercial paper investments reflected in the tables above are included in short-term investments in the statutory basis statements of admitted assets, liabilities, and capital and surplus.

D. Not Practicable to Estimate Fair Value — Not applicable.

### 21. OTHER ITEMS

The Company recorded receivables related to retroactive policies and estimated withholds of \$53,179,727 and \$4,289,563 as of December 31, 2017 for the TennCare Medicaid and CHOICES products, respectively. As of June 30, 2018, the Company has collected \$60,021,071 and \$1,998,362 related to retroactive policies and estimated withholds related to these prior year balances for Medicaid and CHOICES, respectively. Currently, there are no accruals for TennCare retroactive receivables and estimated withholds for Medicaid and CHOICES remaining for the prior year. These amounts are included in uncollected premiums and accrued retrospective premiums and contracts subject to redetermination in the statutory basis financial statements as of June 30, 2018 and December 31, 2017.

The Company has recorded payables for estimated recoupments of \$12,746,205 for TennCare Medicaid and CHOICES, net as of December 31, 2017. As of June 30, 2018, \$8,238,508 has been recouped related to these prior year balances for Medicaid and CHOICES, net. Currently, there is \$5,960,034 estimated recoupments for Medicaid and CHOICES, net, remaining for the prior year. These amounts are included in aggregate health policy reserves in the statutory basis financial statements as of June 30, 2018 and December 31, 2017.

The Company continues to refine the estimated recoupments on the CHOICES product. The impact of further refining the estimates due to updated information and additional history with the CHOICES product could result in adjustments to the amounts previously reported as net premium income. However, the Company is unable to accurately estimate the financial impact of the change at this time and any change would be reflected in operating results in the period in which the change in the estimate is identified.

A-H. No significant change.

#### 22. EVENTS SUBSEQUENT

No significant change.

### 23. REINSURANCE

**A–D.** No significant change.

### 24. RETROSPECTIVELY RATED CONTRACTS AND CONTRACTS SUBJECT TO REDETERMINATION

A-B. No significant change.

**C.** Pursuant to the ACA, the Company's commercial business is subject to retrospectively rated features based on the actual medical loss ratios experienced on the commercial lines of business. The formula is calculated pursuant to the ACA guidance. The total amount of direct premiums written for the commercial lines of business subject to the retrospectively rated features was \$70,783,580 and \$132,895,017, representing 2.4% and 3.2% of total direct premiums written as of June 30, 2018 and December 31, 2017, respectively.

Pursuant to the ACA, the Company's Medicare business, including the Dual Special Needs Plan ("DSNP") and, effective January 1, 2018, Fully Integrated Dual Eligible Special Needs Plan ("FIDE-SNP"), is subject to retrospectively rated features based on the actual medical loss ratios experienced on the Medicare line of business. The formula is calculated pursuant to the ACA guidance. The total amount of direct premiums written for the Medicare line of business subject to the retrospectively rated features was \$429,018,586 and \$786,039,250, representing 14.5% and 19.2% of total direct premiums written as of June 30, 2018 and December 31, 2017, respectively.

The Company has Medicare Part D risk-corridor amounts from CMS which are subject to a retrospectively rated feature related to Part D premiums. The Company has estimated accrued retrospective premiums related to certain Part D premiums based on guidelines determined by CMS. The formula is tiered and based on the bid medical loss ratio. The amount of Medicare Part D direct premiums written subject to the retrospectively rated feature was \$22,276,439 and \$52,135,547 representing, 0.8% and 1.3% of total direct premiums written as of June 30, 2018 and December 31, 2017, respectively.

The Company has Medicare risk-adjustment amounts from CMS which are subject to a redetermination feature, including DSNP and, effective January 1, 2018, FIDE-SNP premiums. The Company has estimated premium adjustments for changes to each member's health scores based on guidelines determined by CMS. The total amount of Medicare direct premiums written for which a portion is subject to the redetermination feature was \$429,018,586 and \$786,039,250 representing, 14.5% and 19.2% of total direct premiums written as of June 30, 2018 and December 31, 2017, respectively.

During 2018 and 2017, the Company contracted with the federal government through the Office of Personnel Management to administer the Federal Employees Health Benefit Program. The Company is subject to rate adjustments through audits by the Office of Personnel Management. The amount of direct premiums written subject to these redetermination features was \$8,692,454 and \$16,235,852, representing 0.3% and 0.4% of total direct premiums written as of June 30, 2018 and December 31, 2017, respectively.

CMS has released the final Medicaid Managed Care Rule which is subject to each State's administration elections. This rule is the first major update to the Medicaid Managed Care regulations in more than a decade. Many items including a minimum loss ratio requirement were implemented for contracts with an effective date starting on or after July 1, 2017 while other elements of the regulation will be implemented over the following decade. Pursuant to the regulations, for contracts effective on or after July 1, 2017 premiums associated with the Company's Medicaid line of business is subject to retrospectively rated features based on the actual medical loss ratios experienced on this product. The calculation is pursuant to the Medicaid Managed Care guidance. The total amount of direct premiums written for the Medicaid line of business for which a portion is subject to the retrospectively rated features was \$2,422,965,889 and \$716,014,891, representing 81.8% and 17.5% of total direct premiums written as of June 30, 2018 and December 31, 2017, respectively.

The Company records risk adjusted rates and withhold adjustments related to TennCare. The amount of direct premiums written related to these redetermination features was \$1,004,597,168 and \$1,933,871,987 representing 33.9% and 47.3% of total direct premiums written as of June 30, 2018 and December 31, 2017, respectively.

The Company records risk adjusted rates and withhold adjustments related to IA DHS. The amount of direct premiums written related to these redetermination features was \$1,418,368,721 and \$1,182,348,507, representing 47.9% and 28.9% of total direct premiums written as of June 30, 2018 and December 31, 2017, respectively.

Effective July 1, 2017, the Company has a contract with the State of Iowa to provide Home Based Habilitation services to eligible members that includes a redetermination feature. The amount of direct premiums written subject to the redetermination feature was \$48,877,337 and \$15,609,251, representing 1.6% and 0.4% of total direct premiums written as of June 30, 2018 and December 31, 2017, respectively.

**D.** The Company is required to maintain specific minimum loss ratios on the comprehensive commercial and Medicare lines of business.

The following table discloses the minimum medical loss ratio rebate liability for the comprehensive commercial and Medicare lines of business which is included in aggregate health policy reserves in the statutory basis statements of admitted assets, liabilities, and capital and surplus for the six months ended June 30, 2018 and the year ended December 31, 2017:

			2	3	4 Other	
	1		Small Group	Large Group	Categories	5
	Indi	vidual	Employer	mployer	with Rebates	Total
Prior reporting year:						
(1) Medical loss ratio rebates incurred	\$	-	\$ 1,608,387	\$ (5,259)	\$ 47,167,209	\$ 48,770,337
(2) Medical loss ratio rebates paid		-	-	107,534	-	107,534
(3) Medical loss rebates unpaid		-	1,608,387	-	57,759,520	59,367,907
(4) Plus reinsurance assumed amounts	Х	XX	XXX	XXX	XXX	-
(5) Less reinsurance ceded amounts	Х	XX	XXX	XXX	XXX	-
(6) Rebates unpaid net of reinsurance	X	XX	XXX	XXX	XXX	59,367,907
Current reporting year-to-date:						
(7) Medical loss ratio rebates incurred	\$	-	\$ (210,090)	\$ -	\$ 6,335,952	6,125,862
(8) Medical loss ratio rebates paid		-	-	-	16,592,862	16,592,862
(9) Medical loss rebates unpaid		-	1,398,297	-	47,502,610	48,900,907
(10) Plus reinsurance assumed amounts	Х	XX	XXX	XXX	XXX	-
(11) Less reinsurance ceded amounts	Х	XX	XXX	XXX	XXX	-
(12) Rebates unpaid net of reinsurance	Х	XX	XXX	XXX	XXX	48,900,907

Pursuant to the Medicaid Managed Care Rule, based on the State's election the Company may be required to maintain specific minimum loss ratios on the Medicaid line of business. The Company has no amounts accrued for Medicaid minimum loss ratio rebates as of June 30, 2018 and December 31, 2017.

### E. Risk-Sharing Provisions of the Affordable Care Act

(1) The Company has accident and health insurance premiums in 2018 and 2017 subject to the risk-sharing provisions of the ACA.

The ACA imposed fees and premium stabilization provisions on health insurance issuers offering comprehensive commercial health insurance. The three premium stabilization programs are commonly referred to as the 3Rs – risk adjustment, reinsurance, and risk corridors.

**Risk Adjustment –** The permanent risk adjustment program, designed to mitigate the potential impact of adverse selection and provide stability for health insurance issuers, applies to all non-grandfathered plans not subject to transitional relief in the individual and small group markets both inside and outside of the insurance exchanges. Premium adjustments pursuant to the risk adjustment program are accounted for as premium subject to redetermination and user fees are accounted for as assessments.

Reinsurance – The transitional reinsurance program was designed to protect issuers in the individual market from an expected increase in large claims due to the elimination of preexisting condition limitations. The transitional reinsurance program was effective from 2014 through 2016 and applied to all issuers of major medical commercial products and third party administrators. Contributions attributable to enrollees in ACA compliant individual plans, including program administrative costs, were accounted for as ceded premium and payments received were accounted for as ceded benefit recoveries. The portion of the individual contributions earmarked for the U.S. Treasury was accounted for as an assessment. Contributions made for enrollees in fully insured plans other than ACA compliant individual plans, including program administrative costs and payments to the U.S. Treasury, were treated as assessments.

**Risk Corridors** – The temporary risk corridors program, designed to provide some aggregate protection against variability for issuers in the individual and small group markets during the period 2014 through 2016, applied to Qualified Health Plans in the individual and small group markets both inside and outside of the insurance exchanges. Premium adjustments pursuant to

the risk corridors program were accounted for as premium adjustments for retrospectively rated contracts.

(2) The following table presents the current year impact of risk-sharing provisions of the ACA on assets, liabilities and operations.

a.	Permanent ACA Risk Adjustment Program	Ju	ne 30, 2018
	<u>Assets</u>		
	Premium adjustments receivable due to ACA Risk Adjustment (including high risk pool payments)	\$	759,902
	<u>Liabilities</u>		
	Risk adjustment user fees payable for ACA Risk Adjustment		14,714
	3. Premium adjustments payable due to ACA Risk Adjustment (including high risk pool premium)		3,193,155
	Operations (Revenue & Expense)		
	Reported as revenue in premium for accident and health contracts (written/collected) due to ACA Risk Adjustment     Reported in expenses as ACA risk adjustment user fees		(415,301)
	(incurred/paid)		6,455
h	Transitional ACA Reinsurance Program		
IJ.	Assets		
	Amounts recoverable for claims paid due to ACA Reinsurance	\$	_
	Amounts recoverable for claims unpaid due to ACA Reinsurance (Contra Liability)	Ψ	-
	Amounts receivable relating to uninsured plans for contributions for ACA Reinsurance		-
	<u>Liabilities</u>		
	Liabilities for contributions payable due to ACA Reinsurance     not reported as ceded premium		-
	Ceded reinsurance premiums payable due to ACA Reinsurance		-
	<ol><li>Liability for amounts held under uninsured plans contributions for ACA Reinsurance</li></ol>		-
	Operations (Revenue & Expense)		
	7. Ceded reinsurance premiums due to ACA Reinsurance		-
	Reinsurance recoveries (income statement) due to ACA     reinsurance payments or expected payments		_
	ACA Reinsurance contributions - not reported as ceded premium		-
c.	Temporary ACA Risk Corridors Program		
	<u>Assets</u>		
	Accrued retrospective premium due to ACA Risk Corridors	\$	-
	<u>Liabilities</u>		
	Reserve for rate credits or policy experience rating refunds     due to ACA Risk Corridors		-
	Operations (Revenue & Expense)		
	<ul><li>3. Effect of ACA Risk Corridors on net premium income (paid/received)</li><li>4. Effect of ACA Risk Corridors on change in reserves for rate credits</li></ul>		-

(3) The following table is a rollforward of prior year ACA risk-sharing provisions for asset and liability balances, along with reasons for adjustments to prior year balances.

					-				Differences			Adjustments				Unsettled Balances as of the Reporting Date					
	•	on Busines	s W	the Prior Year Fitten Before the Prior Year	Cu	ceived or F rrent Year ten Before of the Pr	on Bus Decen	siness nber 31	Acc	rior Year crued Less ayments Col 1-3)	Α	Prior Year ccrued Less Payments (Col 2-4)		Prior Year Valances		Prior Year Balances		Bal Pr	mulative ance from ior Years tol 1-3+7)	Ba	Cumulative alance from Prior Years Col 2-4+8)
	_	1		2	_	3		4	_	5		6	_	7		8		_	9		10
a. Permanent ACA Risk Adjustment	R	eceivable		(Payable)	Re	ceivable	(Pay	able)	Re	eceivable		(Payable)	R	eceivable	(I	Payable)	Ref	R	eceivable		(Payable)
Program																					
Premium adjustments receivable (including)																					
high risk pool premium)	\$	171,430	\$	-	\$	21,889	\$	-	\$	149,541	\$	-	\$	267,327	\$	-	Α	\$	416,868	\$	_
<ol><li>Premium adjustments (payable) (including high</li></ol>																					
risk pool premium)		-		(2,167,493)		-		-		-		(2,167,493)		-		170,646	В		-		(1,996,847)
<ol><li>Subtotal ACA Permanent Risk</li></ol>																					
Adjustment Program		171,430		(2,167,493)		21,889		-		149,541		(2,167,493)		267,327		170,646			416,868		(1,996,847)
<ul> <li>b. Transitional ACA Reinsurance Program</li> </ul>																					
<ol> <li>Amounts recoverable for daims paid</li> </ol>		-		-		-		-		-		-		-		-	<u>C</u>		-		-
2. Amounts recoverable for daims																					
unpaid (contra liability)		-		-		-		-		-		-		-		-	D		-		-
<ol><li>Amounts receivable relating to</li></ol>																					
uninsured plans		-		-		-		-		-		-		-		-	E		-		-
Liabilities for contributions payable																					
due to ACA Reinsurance - not																	_				
reported as ceded premium		-		-		-		-		-		-		-		-	E		-		-
5. Ceded reinsurance premiums payable		-		-		-		-		-		-		-		-	<u>G</u>		-		-
Liability for amounts held under																					
uninsured plans 7. Subtotal ACA Transitional Reinsurance		-		-		-		-		-		-		-		-	Н		-		-
Program c. Temporary ACA Risk Corridors Program		-		-		-		-		-		-		-		-			-		-
Accrued retrospective premium																					
Reserve for rate credits or policy		-		-		-		-		-		_		_		-			-		-
experience rating refunds		_		_		_		_		_		_		_		_	J		_		_
Subtotal ACA Risk Corridors Program		_		_		_		_		_		_		_		_	~		_		_
d. Total for ACA Risk Sharing Provisions	\$	171,430	\$	(2,167,493)	\$	21,889	\$	_	\$	149,541	\$	(2,167,493)	\$	267,327	\$	170,646		\$	416,868	\$	(1,996,847)

A. The risk adjustment receivable as of June 30, 2018 was adjustment teceivable as of December 31, 2017 utilized paid claims through October 31, 2017. The adjustment to the December receivable balance reflects the true up to final results for the 2017 Benefit Year. The risk adjustment receivable as of December 31, 2017 utilized paid claims through October 31, 2017. The adjustment to the December receivable balance reflects the true up to final results for the 2017 Benefit Year.

B. The risk adjustment payable as of June 30, 2018 was adjusted based on the final CMS Summary Report on Permanent Risk Adjustment Transfers for the 2017 Benefit Year. The risk adjustment payable as of December 31, 2017 utilized paid claims through October 31, 2017. The adjustment to the December payable balance reflects the true up to final results for the 2017 Benefit Year.

D. N/A

E. N/A

F. NA

G. N/A

H. N/A I. N/A

(4) The Company does not have any risk corridor receivables or payables to present in the table below.

	Accrue	d Duri	ing the Pric	Received or Pai			or Paid as of Differences				Adj	ustments		Unsettled Balances as of the Reporting Date			
	Year or Before	n Busi e Dece	ness Writte ember 31 of or Year	n B	the Current Year on Business Written Before December 31 of the Prior Year				To Prior To Prior Year Year			Cumulative Balance from Prior Years (Col 1–3+7)	Cumulative Balance from Prior Years (Col 2–4+8)				
	1		2		3	4		5	6		7	8		9	10		
Risk Corridors Program Year:	Receiv	able	(Payable)	) R	Receivable	(Payable)	Red	ceivable	(Payable)	Rec	eivable	(Payable)	Ref	Receivable	(Payable)		
a. 2014																	
Accrued retrospective premium     Reserve for rate credits or policy experience rating refunds	\$	-	\$ -	\$	-	\$ - -	\$	-	\$ - -	\$	-	\$ - -	A B	\$ -	\$ - -		
b. 2015																	
Accrued retrospective premium     Reserve for rate credits or policy		-	-		-	-		-	-		-	-	С	-	-		
experience rating refunds		-	-		-	-		-	-		-	-	D	-	-		
c. 2016																	
Accrued retrospective premium     Reserve for rate credits or policy experience rating refunds		-	-		-	-		-	-		-	-	E F	-	-		
d. Total for Risk Corridors	\$	-	\$ -	\$	-	\$ -	\$	-	\$ -	\$	-	\$ -	_	\$ -	\$ -		

### Explanation of Adjustments

- B. N/A
  C. N/A
  D. N/A
  E. N/A
  F. N/A

(5) The Company does not have any risk corridor receivables to present in the table below.

	1	2	3	4	5	6
Risk Corridors Program Year:	Estimated Amount to be Filed or Final Amount Filed with CMS		Amounts received from CMS	Asset Balance (Gross of Non- admissions) (1-2-3)	Non-admitted Amount	Net Admitted Asset (4-5)
a. 2014	\$ -	\$ -	\$ -	\$ -	\$ -	\$ -
b. 2015	-	-	-	-	-	-
c. 2016		-	-	-	-	
d. Total (a+b+c)	\$ -	\$ -	\$ -	\$ -	\$ -	\$ -

### 25. CHANGE IN INCURRED CLAIMS AND CLAIMS ADJUSTMENT EXPENSES

**A.** Changes in estimates related to the prior year incurred claims are included in total hospital and medical expenses in the current year in the statutory basis statements of operations. The following tables disclose paid claims, incurred claims, and the balance in the claims unpaid, accrued medical incentive pool and bonus amounts, aggregate health claim reserves, and health care receivables (excluding provider loans and advances not yet expensed) at June 30, 2018 and December 31, 2017:

		June 30, 2018	
	Current Year Incurred Claims	Prior Years Incurred Claims	Total
Beginning of year claim reserve Paid claims—net of health care receivables* End of year claim reserve	\$ - 2,228,650,417 532,513,719	\$ (494,154,045) 416,159,461 26,860,391	\$ (494,154,045) 2,644,809,878 559,374,110
Incurred claims excluding the change in health care receivables	2,761,164,136	(51,134,193)	2,710,029,943
Beginning of year health care receivables* End of year health care receivables*	(46,467,032)	63,521,893 (25,880,929)	63,521,893 (72,347,961)
Total incurred claims	\$ 2,714,697,104	\$ (13,493,229)	\$ 2,701,203,875

<sup>\*</sup>Health care receivables excludes provider loans and advances not yet expensed of \$1,146,263 and \$522,450 for 2018 and 2017, respectively.

	December 31, 2017								
	Current Year Incurred Claims	Prior Years Incurred Claims	Total						
Beginning of year claim reserve Paid claims—net of health care receivables* End of year claim reserve	\$ - 2,956,923,999 483,803,046	\$ (354,064,065) 282,119,851 10,350,999	\$ (354,064,065) 3,239,043,850 494,154,045						
Incurred claims excluding the change in health care receivables	3,440,727,045	(61,593,215)	3,379,133,830						
Beginning of year health care receivables* End of year health care receivables*	(52,264,520)	64,884,586 (11,257,373)	64,884,586 (63,521,893)						
Total incurred claims	\$ 3,388,462,525	\$ (7,966,002)	\$ 3,380,496,523						

<sup>\*</sup>Health care receivables excludes provider loans and advances not yet expensed of \$522,450 and \$87,816 for 2017 and 2016, respectively.

The liability for claims unpaid, accrued medical incentive pool and bonus amounts, and aggregate health claim reserves, net of health care receivables (excluding provider loans and advances not yet expensed) as of December 31, 2017 was \$430,632,152. As of June 30, 2018, \$416,159,461 has been paid for incurred claims attributable to insured events of prior years. Reserves remaining for prior years, net of healthcare receivables (excluding provider loans and advances not yet expensed) are now \$979,462, as a result of reestimation of unpaid claims. Therefore, there has been \$13,493,229 favorable prior year development since December 31, 2017 to June 30, 2018. The primary drivers consist of favorable development as a result of a change in the provision for adverse deviations in experience of \$18,892,451, partially offset by unfavorable development of \$3,385,255 in retroactivity for inpatient, outpatient, physician, and pharmacy claims and unfavorable development of \$1,760,093 in provider settlements. At December 31, 2017, the Company recorded \$7,966,002 of favorable development as a result of a change in the provision for adverse deviations in experience of \$15,248,919 and favorable development of \$1,825,694 in risk share activity, partially offset by unfavorable development of \$5,339,053 in retroactivity for inpatient, outpatient, physician, and pharmacy claims, \$1,644,024 in other claim related payments, \$729,393 in provider settlements, and \$662,520 in extended benefits. Original estimates are increased or decreased, as additional information becomes known regarding individual claims, which could have an impact on the accruals for medical loss ratio rebates and retrospectively rated contracts. As a result of the prior year effects, on a regular basis, the Company adjusts revenue and the corresponding liability and/or receivable related to retrospectively rated policies and the impact of the change is included as a component of change in reserve for rate credits in the statutory basis statements of operations.

The Company incurred claims adjustment expenses ("CAE") of \$137,159,289 and \$206,405,994 for the six months ended June 30, 2018 and the year ended December 31, 2017, respectively. These costs are

included in the management service fees paid by the Company to UHS as a part of the Agreement. The following table discloses paid CAE, incurred CAE, and the balance in unpaid CAE for the six months ended June 30, 2018 and the year ended December 31, 2017:

	June 30, 2018	December 31, 2017
Total claims adjustment expenses Less: current year unpaid claims adjustment expenses Add: prior year unpaid claims adjustment expenses	\$ 137,159,289 (7,305,875) 5,751,315	\$ 206,405,994 (5,751,315) 4,881,947
Total claims adjustment expenses paid	\$ 135,604,729	\$ 205,536,626

**B.** The Company did not make any significant changes in methodologies and assumptions used in the calculation of the liability for claims unpaid and unpaid CAE in 2018.

### 26. INTERCOMPANY POOLING ARRANGEMENTS

A-G. No significant change.

#### 27. STRUCTURED SETTLEMENTS

A-B. No significant change.

### 28. HEALTH CARE RECEIVABLES

A. Pharmacy rebates receivable are recorded when reasonably estimated or billed by the affiliated pharmaceutical benefit manager in accordance with pharmaceutical rebate contract provisions. Information used to support rebates billed to the manufacturer is based on utilization information gathered by the pharmaceutical benefit manager and adjusted for significant changes in pharmaceutical contract provisions.

The Company evaluates admissibility of all pharmacy rebates receivable based on the administration of each underlying pharmaceutical benefit management agreement. The Company has non-admitted and excluded all pharmacy rebates receivable that do not meet the admissibility criteria of Statement of Statutory Accounting Principles No. 84, *Certain Health Care Receivables and Receivables under Government Insured Plans* ("SSAP No. 84") from the statutory basis statements of admitted assets, liabilities, and capital and surplus.

For each pharmaceutical management agreement for which a portion of the total pharmacy rebates receivable can be admitted based on the admissibility criteria of SSAP No. 84, the pharmacy rebate transaction history is summarized as follows:

Quarter	Estimated Pharmacy Rebates as Reported on Financial Statements	Pharmacy Rebates as Billed or Otherwise Confirmed	Actual Rebates Received within 90 Days of Billing	Actual Rebates Received within 91 to 180 Days of Billing	Actual Rebates Received More than 180 Days After Billing
6/30/2018	\$ 30,795,896	\$ -	\$ -	\$ -	\$ -
3/31/2018	28,545,912	28,522,028	16,589,865	-	-
12/31/2017	26,884,495	27,176,447	22,194,220	4,501,519	-
9/30/2017	26,124,867	26,071,798	20,962,405	3,613,652	1,224,216
6/30/2017	25,085,770	25,324,912	19,395,515	4,966,952	762,022
3/31/2017	23,357,945	23,436,352	11,839,880	8,671,925	2,729,634
12/31/2016	23,034,509	22,855,012	17,876,710	3,692,915	1,196,445
9/30/2016	22,920,004	22,586,103	17,086,082	4,382,275	1,030,242
6/30/2016	22,719,099	22,190,490	17,797,082	3,711,820	584,551
3/31/2016	20,749,065	20,498,986	15,888,877	4,142,836	416,293
12/31/2015	31,541,036	31,533,321	27,280,096	3,977,261	117,797
9/30/2015	31,024,670	30,794,097	25,980,021	2,117,584	2,653,911

Of the amount reported as health care receivables, \$41,697,238 and \$37,703,028 relates to pharmacy rebates receivable as of June 30, 2018 and December 31, 2017, respectively. This increase is primarily due to increased membership along with the change in generic/name brand mix. The Company also reported \$10,470,459 and \$5,934,726 of claim overpayments due from providers at June 30, 2018 and December 31, 2017, respectively, that were determined to be admissible.

B. No significant change.

### 29. PARTICIPATING POLICIES

No significant change.

### 30. PREMIUM DEFICIENCY RESERVES

The following table summarizes the Company's premium deficiency reserves as of June 30, 2018 and December 31, 2017:

	Jı	une 30, 2018
1. Liability carried for premium deficiency reserves	\$	-
2. Date of the most recent evaluation of this liability		6/30/2018
3. Was anticipated investment income utilized in this calculation?	Yes	X No
	Dec	ember 31, 2017
Liability carried for premium deficiency reserves	\$	43,862,000
2. Date of the most recent evaluation of this liability		12/31/2017
3. Was anticipated investment income utilized in this calculation?	Yes	X No

Premium deficiency reserves are included in aggregate health policy reserves in the statutory basis statements of admitted assets, liabilities and capital and surplus.

### 31. ANTICIPATED SALVAGE AND SUBROGATION

No significant change.

# **GENERAL INTERROGATORIES**

## PART 1 - COMMON INTERROGATORIES

### **GENERAL**

1.1	Did the reporting entity experience any material transactions requiring Domicile, as required by the Model Act?	the filing of Disclosure of Material Transa	actions with the Sta	ate of		Yes [	] No [ X ]
1.2	If yes, has the report been filed with the domiciliary state?					Yes [	] No [ ]
2.1	Has any change been made during the year of this statement in the ch reporting entity?	narter, by-laws, articles of incorporation, c	r deed of settleme	nt of the		Yes [	] No [ X ]
2.2	If yes, date of change:				<u>-</u>		
3.1	Is the reporting entity a member of an Insurance Holding Company Sysis an insurer?					Yes [ X	] No [ ]
3.2	Have there been any substantial changes in the organizational chart si	ince the prior quarter end?				Yes [ X	] No [ ]
3.3	If the response to 3.2 is yes, provide a brief description of those chang April 17, 2018 UnitedHealthcare International IV B.V., a Dutch compar Luxembourg company, to UnitedHealthcare Europe S.á r.I., a Luxeml	ny, transferred its 100% ownership intere	est in Catamaran S	i.á.r.l., a			
	April 18, 2018 UnitedHealthcare Europe S.á r.l., a Luxembourg compa International B.V., a Dutch company, to Catamaran S.á.r.l., a Luxemb		est in OptumHealt	h			
	June 14, 2018 ME AHS UC LLC, a Delaware limited liability company Delaware limited liability company.	, was formed as a wholly owned subsidia	ry of Urgent Care	MSO, LLO	C, a		
	June 18, 2018 Optum UK Solutions Group Limited, a UK company, so Pty Ltd., an Australia company, to an outside third party.	old 100% of its equity interest in Optum F	lealth & Technolog	ју (Austra	alia)		
	June 28-30, 2018 14 mergers into the parent company occurred within Within OptumRx.	n Optum Inc. Eight occurred within NAM	M Holdings and six	< occurred	d		
3.4	Is the reporting entity publicly traded or a member of a publicly traded or	group?				Yes [ X	] No [ ]
3.5	If the response to 3.4 is yes, provide the CIK (Central Index Key) code $$	issued by the SEC for the entity/group.				000	0731766
4.1	Has the reporting entity been a party to a merger or consolidation duri	ing the period covered by this statement?	)			Yes [	] No [ X ]
4.2	If yes, provide the name of the entity, NAIC Company Code, and state ceased to exist as a result of the merger or consolidation.	of domicile (use two letter state abbrevia	ition) for any entity	that has			
	1 Name of Entity	2 NAIC Company Code	3 State of Domicile	•			
5.	If the reporting entity is subject to a management agreement, including in-fact, or similar agreement, have there been any significant changes If yes, attach an explanation.				Yes [	] No [	X ] N/A [
6.1	State as of what date the latest financial examination of the reporting e	entity was made or is being made			<u>-</u>	12/	31/2016
6.2	State the as of date that the latest financial examination report became date should be the date of the examined balance sheet and not the d					12/	31/2016
6.3	State as of what date the latest financial examination report became a the reporting entity. This is the release date or completion date of the date).	examination report and not the date of t	ne examination (ba	alance sh	eet	06/	22/2018
6.4	By what department or departments?						
6.5	Illinois Department of Insurance Have all financial statement adjustments within the latest financial exa statement filed with Departments?	mination report been accounted for in a s	subsequent financi	al	Yes [	] No [	] N/A [ X ]
6.6	Have all of the recommendations within the latest financial examination	n report been complied with?			Yes [	] No [	X ] N/A [
7.1	Has this reporting entity had any Certificates of Authority, licenses or rerevoked by any governmental entity during the reporting period?	egistrations (including corporate registrat	ion, if applicable) s	suspende	d or	Yes [	] No [ X ]
7.2	If yes, give full information:						
8.1	Is the company a subsidiary of a bank holding company regulated by the	he Federal Reserve Board?				Yes [	] No [ X ]
8.2	If response to 8.1 is yes, please identify the name of the bank holding	company.					
8.3	Is the company affiliated with one or more banks, thrifts or securities fin	rms?				Yes [ X	] No [ ]
8.4	If response to 8.3 is yes, please provide below the names and location regulatory services agency [i.e. the Federal Reserve Board (FRB), the Insurance Corporation (FDIC) and the Securities Exchange Commiss	e Office of the Comptroller of the Current	cy (OCC), the Fede	eral Depo			
	1	2	3	4	5	6	7
	Affiliate Name  Optum Bank, Inc	Location (City, State) Salt Lake City, UT	FRBN0	OCC N0	FDIC YES	SEC N0	-

# **GENERAL INTERROGATORIES**

9.11	Are the senior officers (principal executive officer, principal financial officer, principal accounting officer or controller, or persons performing similar functions) of the reporting entity subject to a code of ethics, which includes the following standards?  (a) Honest and ethical conduct, including the ethical handling of actual or apparent conflicts of interest between personal and professional relationships;  (b) Full, fair, accurate, timely and understandable disclosure in the periodic reports required to be filed by the reporting entity;  (c) Compliance with applicable governmental laws, rules and regulations;  (d) The prompt internal reporting of violations to an appropriate person or persons identified in the code; and  (e) Accountability for adherence to the code.  If the response to 9.1 is No, please explain:	Yes [ X ] No [ ]
3.11	il the response to 3.1 is 140, please explain.	
9.2	Has the code of ethics for senior managers been amended?	Yes [ ] No [ X ]
9.21	If the response to 9.2 is Yes, provide information related to amendment(s).	
9.3 9.31	Have any provisions of the code of ethics been waived for any of the specified officers?  If the response to 9.3 is Yes, provide the nature of any waiver(s).	Yes [ ] No [ X ]
	FINANCIAL	
10.1	Does the reporting entity report any amounts due from parent, subsidiaries or affiliates on Page 2 of this statement?	Yes [ ] No [ X ]
10.2	If yes, indicate any amounts receivable from parent included in the Page 2 amount:\$	
11.1 11.2	INVESTMENT  Were any of the stocks, bonds, or other assets of the reporting entity loaned, placed under option agreement, or otherwise made available for use by another person? (Exclude securities under securities lending agreements.)  If yes, give full and complete information relating thereto:	Yes [ ] No [ X ]
12.	Amount of real estate and mortgages held in other invested assets in Schedule BA:	0
13.	Amount of real estate and mortgages held in short-term investments:	
14.1 14.2	Does the reporting entity have any investments in parent, subsidiaries and affiliates?	Yes [ ] No [ X ]
	1 Prior Year-End Book/Adjusted Carrying Value  8	2 Current Quarter Book/Adjusted Carrying Value \$0
	Preferred Stock \$ 0	\$ 0
	Common Stock \$ 0	\$0
	Short-Term Investments	\$0
14.25	Mortgage Loans on Real Estate\$0	\$0
	All Other	\$0
14.27	Total Investment in Parent, Subsidiaries and Affiliates (Subtotal Lines 14.21 to 14.26)	\$0
14.28	Total Investment in Parent included in Lines 14.21 to 14.26 above	\$0
15.1 15.2	Has the reporting entity entered into any hedging transactions reported on Schedule DB?	Yes [ ] No [ X ] Yes [ ] No [ ]

# **GENERAL INTERROGATORIES**

16.	For the reporting entity's secu		=		-		nt date:	¢		
							DL, Parts 1 and 2			
							DE, 1 dito 1 dito 2			
17. 7.1	Excluding items in Schedule E offices, vaults or safety depo custodial agreement with a contract of the safety of	E - Part 3 - Sp sit boxes, wer ualified bank ions, Custodia	ecial Deposits, real estate, re all stocks, bonds and other or trust company in accordal or Safekeeping Agreemer	mortgage er securi ance with	e loans and invities, owned thro n Section 1, III -	estments held poughout the cures General Examal Condition Exa	physically in the reporting entity rent year held pursuant to a hination Considerations, F. aminers Handbook?	's	[ X ] No [	
		1					2			
	Bank of New York Mellon	ne of Custodi		GLoba	al Liquidity So	Custodi ervices 1 Wall	i <mark>an Address</mark> I St, 14th Floor, New York Cit	tv NY		
				10286	3					
	Northern Trust			50 S	. LaSalle, Chi	cago, IL 60675				
7.2	For all agreements that do no location and a complete expl			IC Financ	cial Condition E	xaminers Hand				
	1 Name(s)		2 Location(s)			Complet	3 te Explanation(s)			
			(-)				, , , , , , , , , , , , , , , , , , , ,			
7.3 7.4	Have there been any changes If yes, give full information rela		me changes, in the custodia	an(s) ide	ntified in 17.1 d	uring the currer	nt quarter?	Yes [	[ ] No [	Χ]
	1		2		3		4			
	Old Custodian		New Custodian		Date of Cha	inge	Reason			
	Internally Managed JP Morgan Investment Manage BNY Mellon Asset Management	ment Inc North Americ			U U					
	17.5097 For those firms/individesignated with a "U"						ith the reporting entity (i.e.	Yes	[ X ] No [	]
	17.5098 For firms/individuals total assets under ma	unaffiliated wi anagement ag	th the reporting entity (i.e. d	esignate of the rep	d with a "U") lis	ted in the table	for Question 17.5, does the	Yes	[ ] No [	Х ]
7.6	For those firms or individuals table below.	listed in the ta	able for 17.5 with an affiliatio	on code c	of "A" (affiliated)	or "U" (unaffilia	ated), provide the information fo	or the		
	1		2			3	4		5 Investment Management	ent
	Central Registration Depository Number	N	ame of Firm or Individual		Legal Entity I	dentifier (LEI)	Registered With		Agreeme	
	107038	JP Morgan I	nvestment Management Inc.		549300W78QHV4	XMM6K69	SEC		NO	
	105764	BNY Mellon	Asset Management North Ame	erica	ME7YUCK4NF1W8	VM8SP25	SEC		NO	
8.1 8.2	Have all the filing requirement If no, list exceptions:	s of the Purp	oses and Procedures Manua	al of the	NAIC Investme	nt Analysis Offi	ce been followed?		[ X ] No [	]
19.	<ul><li>b. Issuer or obligor is curr</li><li>c. The insurer has an act</li></ul>	ary to permit ent on all con ual expectatio	a full credit analysis of the s tracted interest and principa n of ultimate payment of all	ecurity d al payme contract	oes not exist. nts. ed interest and	principal.	ated 5*GI security:	Yes	[ ] No [	X 1

# **GENERAL INTERROGATORIES**

## PART 2 - HEALTH

### 1. Operating Percentages:

	1.1 A&H loss percent	 92.1 %
	1.2 A&H cost containment percent	 2.9 %
	1.3 A&H expense percent excluding cost containment expenses	 10.6 %
2.1	Do you act as a custodian for health savings accounts?	 Yes [ ] No [ X ]
2.2	If yes, please provide the amount of custodial funds held as of the reporting date	\$ 0
2.3	Do you act as an administrator for health savings accounts?	 Yes [ ] No [ X ]
2.4	If yes, please provide the balance of the funds administered as of the reporting date	\$ 0
3.	Is the reporting entity licensed or chartered, registered, qualified, eligible or writing business in at least two states?	 Yes [ X ] No [ ]
3.1	If no, does the reporting entity assume reinsurance business that covers risks residing in at least one state other than the state of domicile of the reporting entity?	 Yes [ ] No [ ]

Showing All New Reinsurance Treaties - Current Year to Date
---

		Showing All New Reinsuran	ice Treaties	<ul> <li>Current Yea</li> </ul>	ar to Date		
1	2	Showing All New Reinsuran  3  4	5	6	7	8 Certified	9 Effective Date of
NAIC Company Code	ID Number	Effective Date Name of Reinsurer	Domiciliary Jurisdiction	Type of Reinsurance Ceded	Type of Reinsurer	Reinsurer Rating (1 through 6)	Certified Reinsurer Rating
		240		00000	Type of remove.	( r amough o)	
							I
							 I
							L
							ſ
							I
							 I
							I
							<u> </u>
							٢
							 I
							 I
							·
							L
							ſ
							i
							 I
							<u> </u>
							Γ
							i
							 I
							·
				ļ			
				·			i
				1			I
							L
	<b></b>			·			i
	<del> </del>			· <del> </del>			 I
							L
							,

# SCHEDULE T - PREMIUMS AND OTHER CONSIDERATIONS

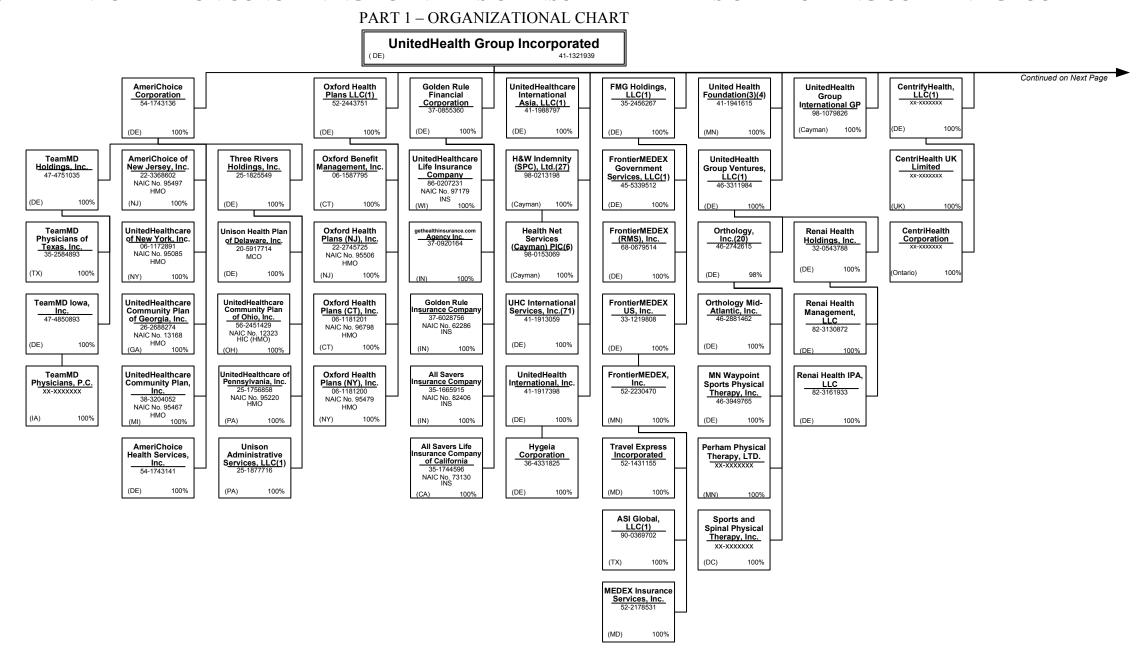
Current Vear to Date	Allocated by States and Territories

			1				Direct Bus	iness Only			
			'	2	3	4	5	6	7	8	9
							Federal				
							Employees	Life and			
			Active	Assident and			Health	Annuity	Dranart /	Total	
			Status	Accident and Health	Medicare	Medicaid	Benefits Program	Premiums & Other	Property/ Casualty	Total Columns 2	Deposit-Type
	States, etc.		(a)	Premiums	Title XVIII	Title XIX	Premiums	Considerations	Premiums	Through 7	Contracts
1.	Alabama	AL	N	0	0	0	0	0	0	0	0
2.	Alaska	AK	N	0	0	0	0	0	0	0	0
3.	Arizona	AZ	N	0	0	0	 0	0	0	0	0
4.	Arkansas	AR	N	0	0		٥	0	0	0	n
	California				n	0	۷		 0		
5.		CA	NN.	0				0			
6.	Colorado	CO	N	0	0	0	0	0	0	0	0
7.	Connecticut	CT	N	0	0	0	0	0	0	0	0
8.	Delaware	DE	N	0	0	0	0	0	0	0	0
9.	District of Columbia .	DC	N	0	0	0	0	0	0	0	0
10.	Florida	FL	NN	0	0	0	0	0	0	0	0
11.	Georgia	GA	N	0	0	0	0	0	0	0	0
12.	Hawaii	HI	N	0	0	0	0	0	0	0	0
13.	Idaho	ID	N	0	0	0	0	0	0	0	n
14.	Illinois	יי	IV	7,870,840	504	0	0	0	0	7,871,344	<u> </u>
		IL	L							' '	
15.	Indiana	IN	N	0	0	0	0	0	0	0	0
16.	lowa	IA	L	83, 167, 169		1,418,368,721	8,692,454	0	0	1,510,220,054	0
17.	Kansas	KS	N	0	0	0	0	0	0	0	0
18.	Kentucky	KY	N	0	0	0	0	0	0	0	0
19.	Louisiana	LA	N	0	0	0	0	0	0	0	0
20.	Maine	ME	N	0	0	0	0	0	0	0	0
21.	Maryland	MD	N	0	0	0	0	0	0	0	0
22.	Massachusetts	MA	NN	n	0	n	٥	0	0	n	n
23.	Michigan			ν	0	0	۸	ν	0 0	ν	^
	=	MI	NN.	0	 0	0	 		 0	U	
24.	Minnesota	MN		† <u>0</u>		<u> </u>	٠	0	0	0	ļ <u>-</u>
25.	Mississippi	MS	N	0	0	0	0	0	0	0	ļ0
26.	Missouri	MO	N	0	0	0	0	0	0	0	0
27.	Montana	MT	N	0	0	0	0	0	0	0	0
28.	Nebraska	NE	N	0	0	0	0	0	0	0	0
29.	Nevada	NV	NN	0	0	0	0	0	0	0	0
30.	New Hampshire	NH	N	0	0	0	0	0	0	0	0
	New Jersey		N	0	0	0	0	0	0	0	0
32.	New Mexico		N	0	0	0	٥	0	0	0	0
33.	New York	NY	N.			0	٥	0	۷		
			N.	u	0					0	
34.	North Carolina	NC	N	0	0	0	0	0	0	0	0
35.	North Dakota	ND	N	0	0	0	0	0	0	0	0
36.	Ohio	OH	N	0	0	0	0	0	0	0	0
37.	Oklahoma	OK	N	0	0	0	0	0	0	0	0
38.	Oregon	OR	N	0	0	0	0	0	0	0	0
39.	Pennsylvania	PA	N	0	0	0	0	0	0	0	0
40.	Rhode Island	RI	N	0	0	0	0	0	0	0	0
41.	South Carolina		N	0	0	0	0	0	0	0	0
42.	South Dakota		NI .	0	0	0	۰	^	0	0	0
43.				928,390		1,004,597,168	0 0	0			
	Tennessee			· .					0	, . , , .	0
44.	Texas	TX	N	0	0	0	0	0	0	0	0
45.	Utah		N	0	0	0	0	0	0	0	0
46.	Vermont	VT	N	0	0	0	0	0	0	0	0
47.	Virginia	VA	L	10, 193, 367	94	0	0	0	0	10, 193, 461	0
48.	Washington	WA	N	0	0	0	0	0	0	0	0
49.	West Virginia	WV	N	0	0	0	0	0	0	0	0
50.	Wisconsin		N	0	0	0	0	0	0	n	0
51.	Wyoming		N		0	0	0	0	0	0	0
	American Samoa		M	0	0	0	0	0	0	0	n
53.	Guam		N.		0	0	0	0	0 0	0	0
			NI NI				۰				
54.	Puerto Rico		N		0	0	0	0	0		0
	U.S. Virgin Islands	VI	N	0	0	0	0	0	0	0	ļ0
56.	Northern Mariana	ME	NI.	_	_	0	^		•	_	_
	Islands		N		0		0	0	0	0	0
	Canada	CAN	N	0	0	0	0	0	0	0	0
58.	Aggregate Other	0.7	V///	0	_	0	0	_	0	0	0
EO	Aliens		XXX	0	400.040.506			0			
59.	Subtotal		XXX	102,159,766	429,U18,586	2,422,965,889	8,692,454	0	0	2,962,836,695	0
60.	Reporting Entity	10									
	Contributions for En		XXX	0	0	0	0	0	0	0	0
61.	Benefit Plans						8,692,454	0			0
01.	Totals (Direct Busine		XXX	102,159,766	428,010,380	2,422,965,889	0,092,454	U	0	2,962,836,695	0
58001.	DETAILS OF WRITE		XXX								
58001.		ĺ	XXX								
58002. 58003.				-						+	
	Summary of remainir		XXX	-						-	
JU330.	write-ins for Line 58 f										
	overflow page		XXX	0	0	0	0	0	0	0	0
	OVERTION DAGE				1						
58999.		hrough									
58999.			XXX	0	0	0	0	0	0	0	0

L - Licensed or Chartered - Licensed Insurance carrier or domiciled RRG....

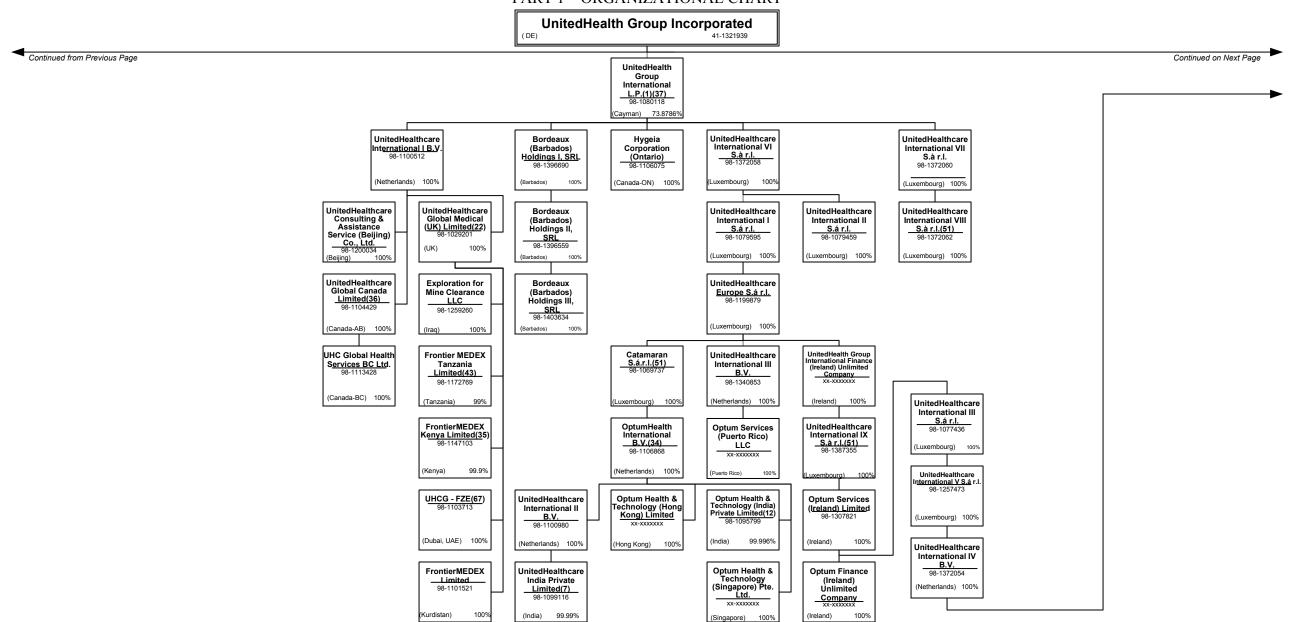
R - Registered - Non-domiciled RRGs.... Q - Qualified - Qualified or accredited reinsurer. ......0

### SCHEDULE Y – INFORMATION CONCERNING ACTIVITIES OF INSURER MEMBERS OF A HOLDING COMPANY GROUP



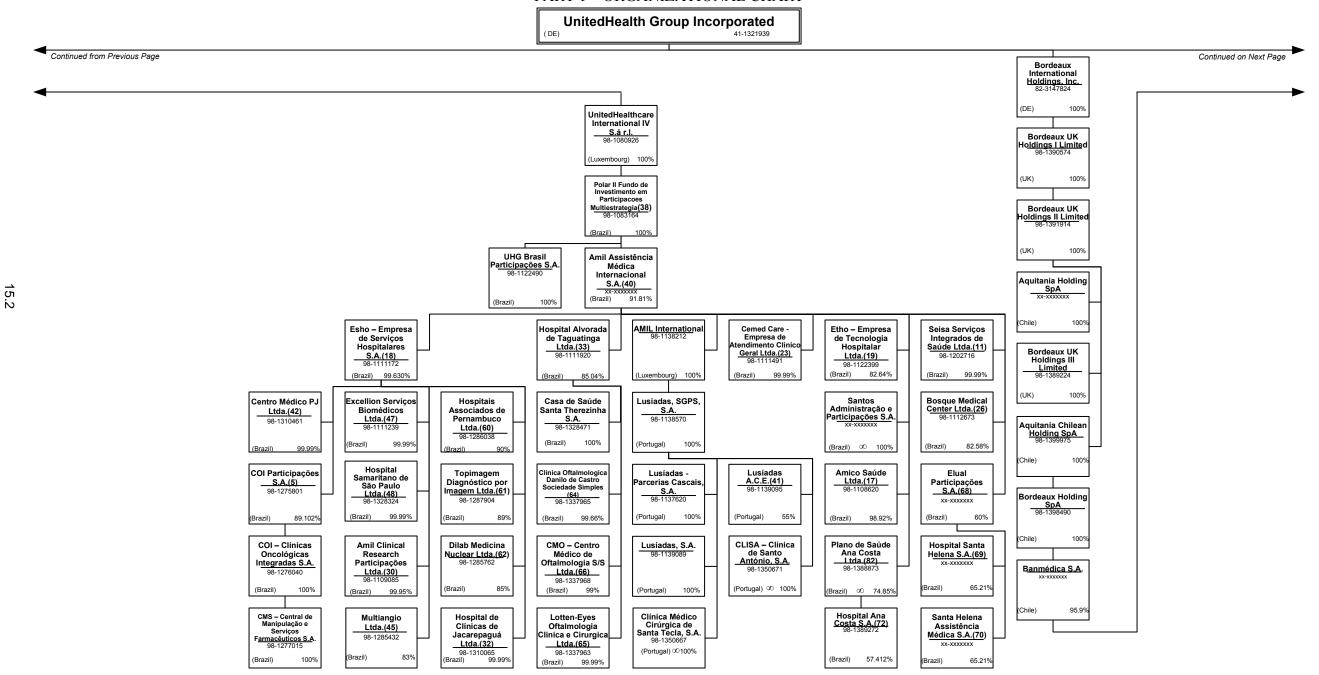
## SCHEDULE Y - INFORMATION CONCERNING ACTIVITIES OF INSURER MEMBERS OF A HOLDING COMPANY GROUP

PART 1 – ORGANIZATIONAL CHART

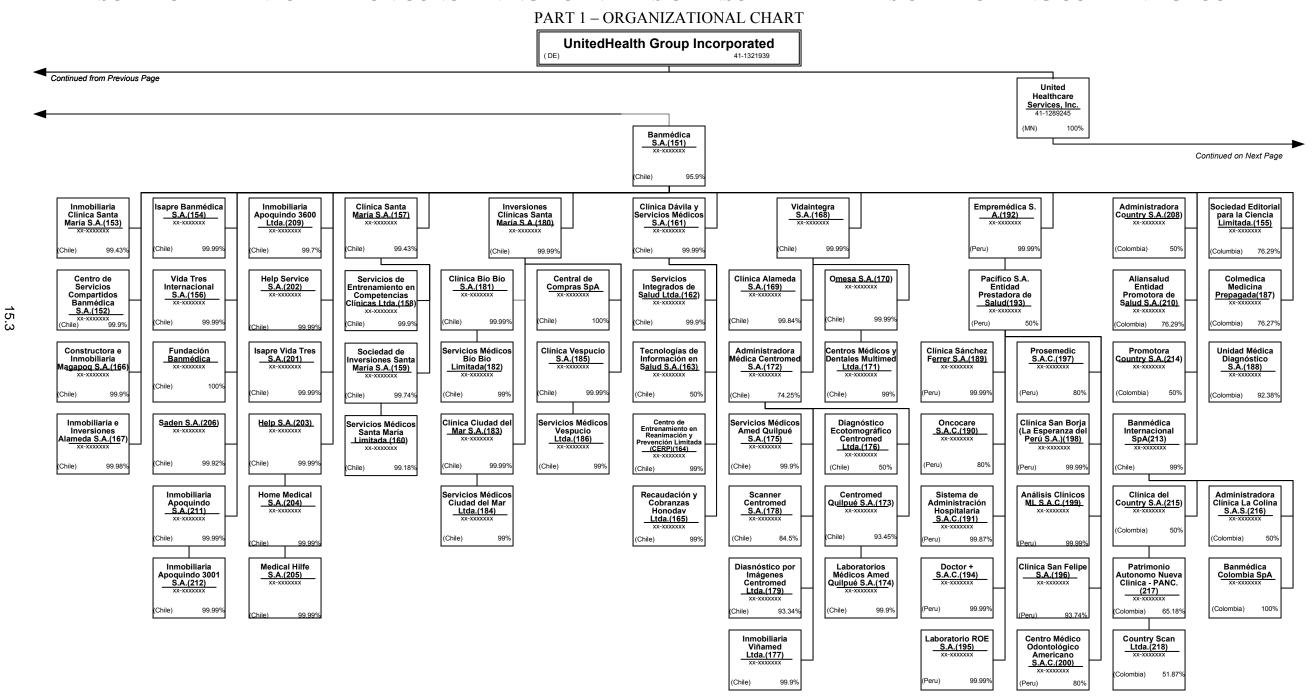


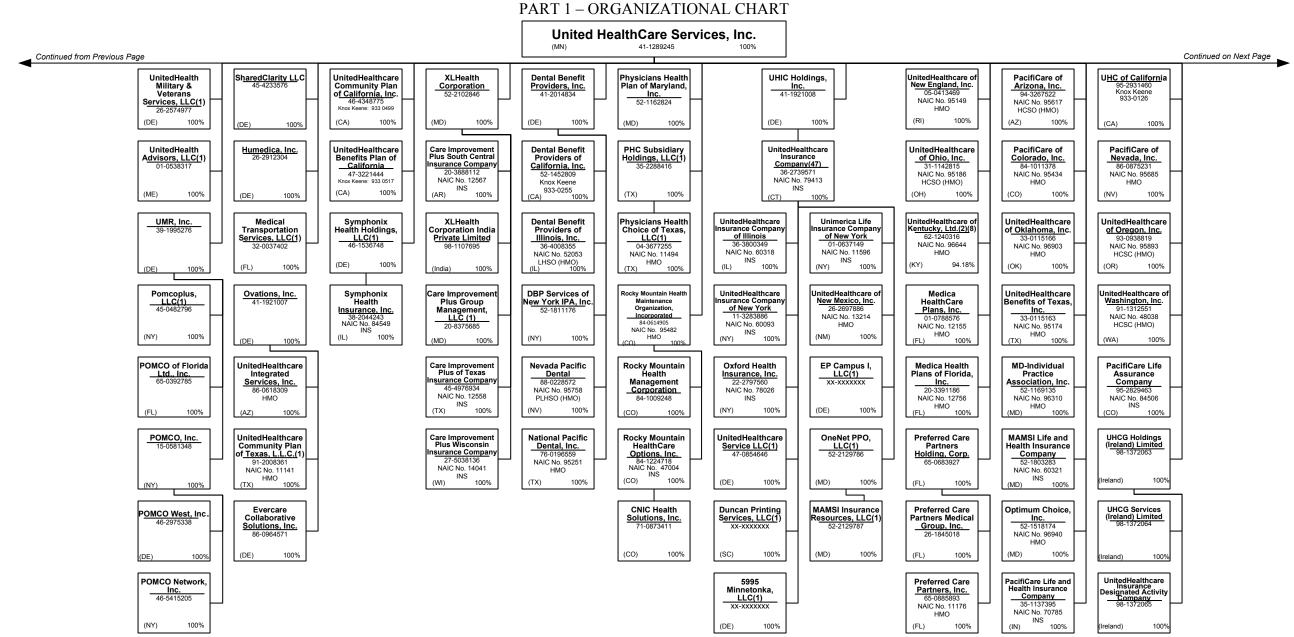
## SCHEDULE Y - INFORMATION CONCERNING ACTIVITIES OF INSURER MEMBERS OF A HOLDING COMPANY GROUP

PART 1 – ORGANIZATIONAL CHART



### SCHEDULE Y – INFORMATION CONCERNING ACTIVITIES OF INSURER MEMBERS OF A HOLDING COMPANY GROUP





NAIC No. 95501

100%

(UT)

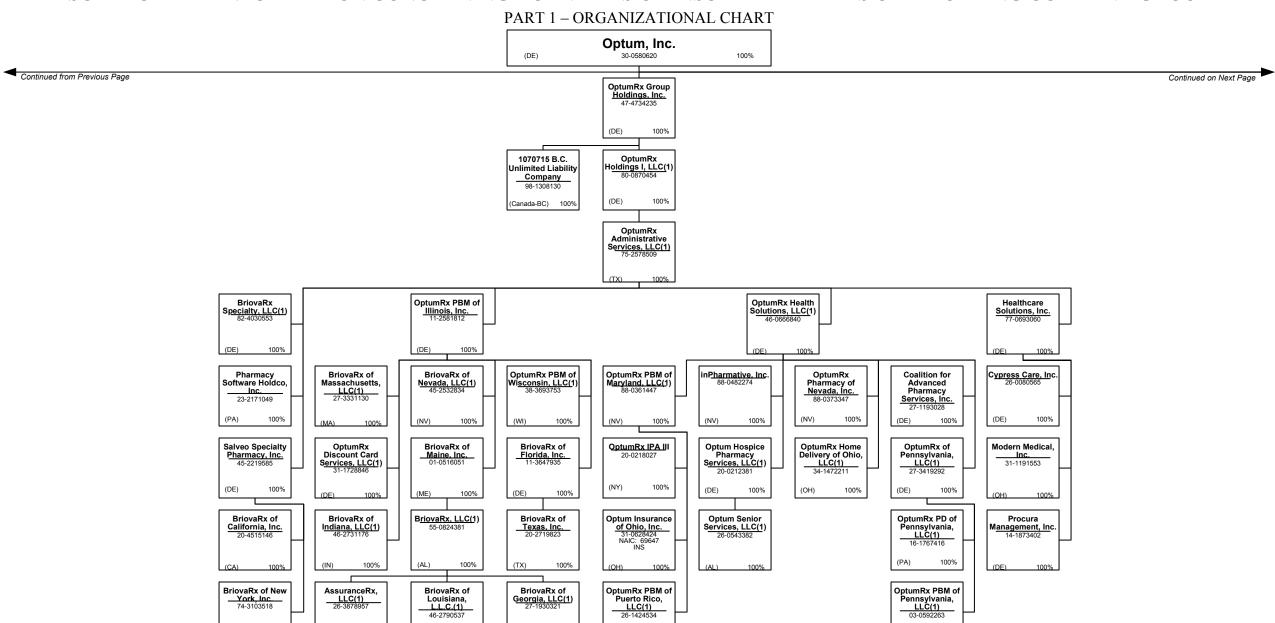
NAIC No. 12231 INS

100%

(IL)

#### PART 1 – ORGANIZATIONAL CHART United HealthCare Services, Inc. 41-1289245 Continued from Previous Page Savvysherpa, <u>LLC(1)</u> 41-1934238 UnitedHealthcare. Specialty Benefits, LLC(1) Optum, Inc. Inc. 41-1922511 (DE) 100% (DE) 100% (DE) 100% (DE) 100% Trio Motion, Savvysherpa Arizona UnitedHealthcare UnitedHealthcare Harken Health UnitedHealthcare UnitedHealthcare March Holdings, Inc. National Continued on Next Page LLC(1) Physicians IPA Administrative of Illinois, Inc. of Georgia, Inc. of Alabama, Inc. of Arkansas, Inc. MedTrans, LLC(1) Insurance Services, LLC(1) Inc. 86-0813232 Company 36-3280214 63-0899562 63-1036819 NAIC No. 95776 NAIC No. 95850 NAIC No. 95784 NAIC No. 95446 NAIC No. 79480 HMO INS (MN) 100% (DE) 100% ∞ 100% (AZ) 100% (GA) 100% (AL) 100% (AR) 100% (NY) 100% (WI) 100% TriMed, LLC(1) UpFront Streamlines UnitedHealthcare UnitedHealthcare UnitedHealthcare of Sierra Health March Vision California Health, LLC(1) North Carolina, Inc Services, Inc. 88-0200415 of Wisconsin, Inc. o<u>f Louisiana, Inc</u> Care, Inc. edTrans Network Agency, LLC(1) MSO LLC(1) NAIC No. 95103 NAIC No. 95710 NAIC No. 95833 HMO HMO HMO (MN) 100% (MN) 100% (NC) 100% (UT) ∞ 100% (WI) (CA) ∞ 100% 100% (LA) 100% (NV) 100% (CA) 100% UnitedHealthcare UnitedHealthcare of Sierra Health and Northern Nevada Fortify Fortify UnitedHealthcare Family Home Ear Metropolitan California the Midlands, Inc. Technologies Life Insurance Medical Technologies Asia, LLC(1)(56) of Florida, Inc. of Texas, Inc. Health Network. Professionals MedTrans Network Hospice, Inc. LLC(1) 27-069541 Company, Inc. International Transportation IPA LLC(1) 61-1732160 Inc. 59-1293865 95-3939697 88-0257036 NAIC No. 95264 NAIC No. 95591 NAIC No. 95765 88-0245121 IPA, LLC(1) Corporation NAIC No. 71420 HMO HMO XX-XXXXXXX INS (MN) 100% (NE) 100% (FL) 100% (TX) 100% (NV) 100% (NV) 100% (NV) 100% (DE) 100% (CA) ∞ 100% (NY) ∞ 100% UnitedHealthcare of the Mid-Atlantic, Inc Savvysherpa Asia Inc.(55) Health Plan of Prime Health, Inc. Family Health UnitedHealthcare Florida MedTrans Virtual Neighborhood Southwest Therapeutics Health Michigan Health Nevada, Inc. Care Services Specialty Benefits Network MSO LLC(1) 36-4778512 Corporation(57) Partnership, Inc. Network Inc. LLC(1) NAIC No. 95025 NAIC No. 96342 НМО NAIC No. 95123 HMO (FL) ∞ 100% (Phillipines) HMO (Phillipines) 67% (MD) 100% 100% (FL) (MI) 100% (NV) 100% (NV) (NV) 100% UnitedHealthcare Spectera, Inc. UnitedHealthcare UnitedHealthcare of Sierra Health-Care Sierra Home Southwest Florida MedTrans the Midwest, Inc. rvices Company Options, Inc. 88-0254322 Network LLC(1) 32-0432993 of Arizona, Inc. Medical Products Medical 43-1361841 of the River Associates, Inc. 86-0507074 Inc. Valley, Inc. 88-0385705 NAIC No. 96385 NAIC No. 96016 88-0201420 HMO HCSO (HMO) (MO) 100% (DE) 100% (FL) ∞ 100% (AZ) (NV) 100% (NV) 100% (NV) 100% 100% UnitedHealthcare UnitedHealthcare UnitedHealthcare Sierra Nevada Spectera of New Behavioral of Mississippi, Inc Plan of the River of Colorado, Inc Administrators, Healthcare York, IPA, Inc. Valley, Inc. Inc. Options, Inc. NAIC No. 95716 36-3379945 NAIC No. 95090 88-0264562 NAIC No. 95378 HMO HMO (CO) (MS) 100% 100% (NY) (NV) 100% (NV) 100% UnitedHealthcare UnitedHealthcare Insurance Company of the River Valley of Utah, Inc.

15.5



(NV)

100%

100%

(LA)

100%

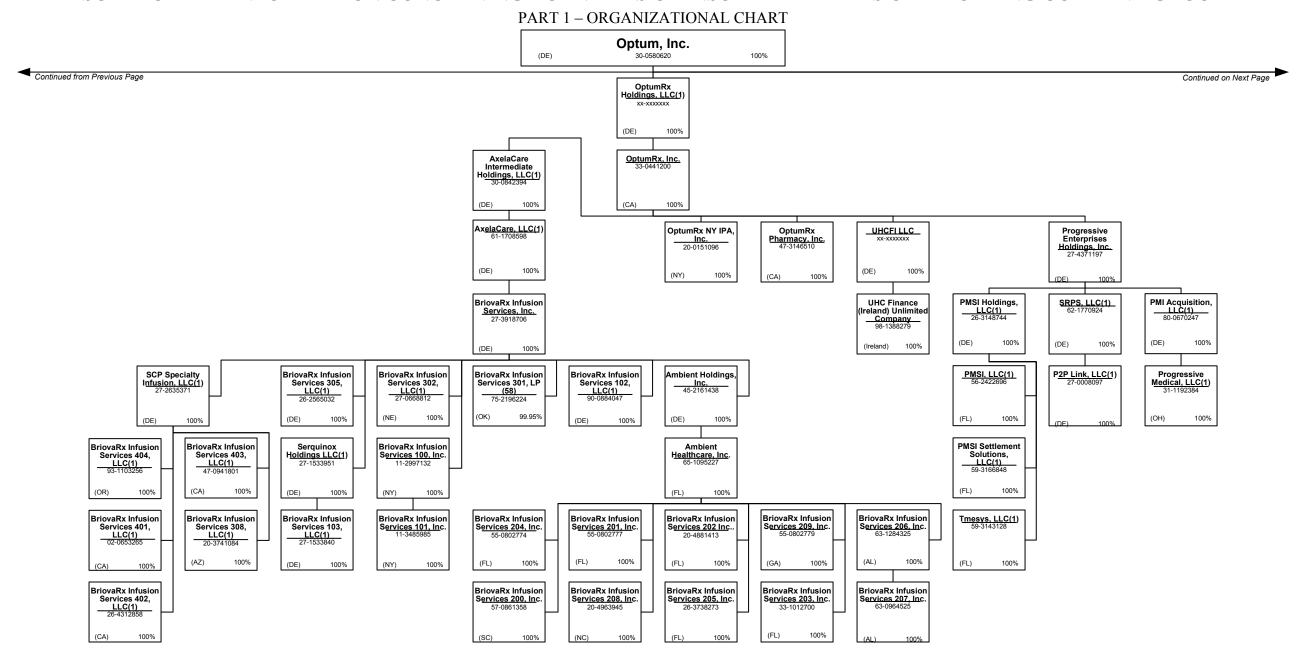
(NY)

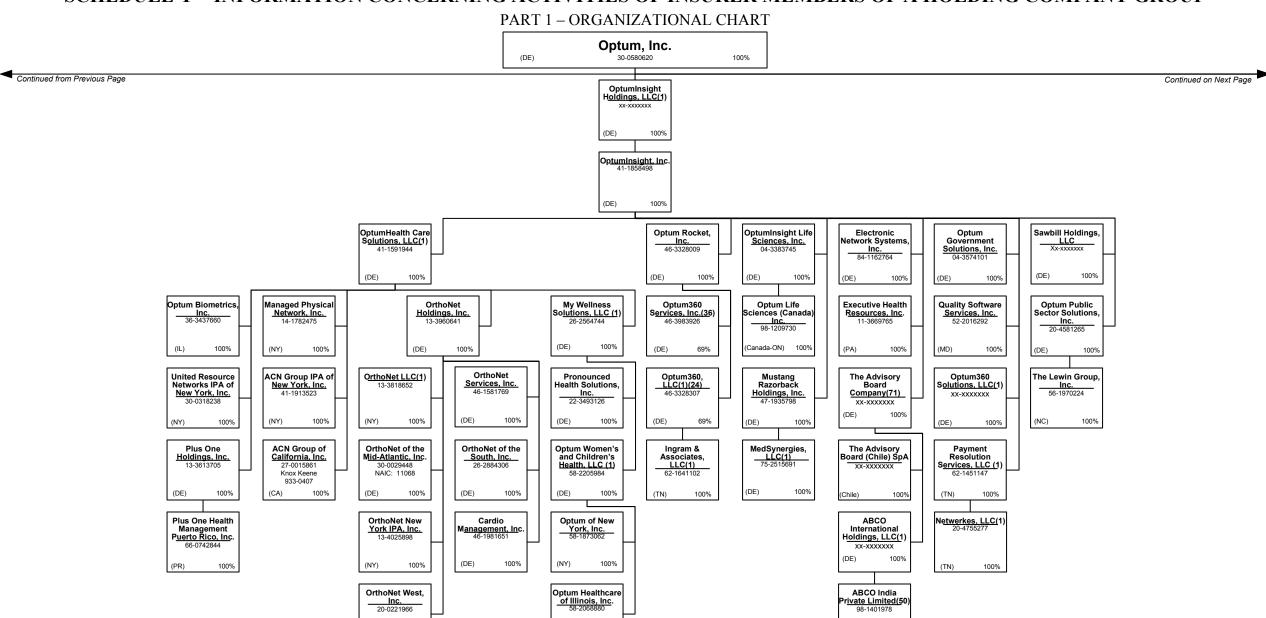
(AL)

100%

100%

(PA)





(GA)

(DE)

100%

100%

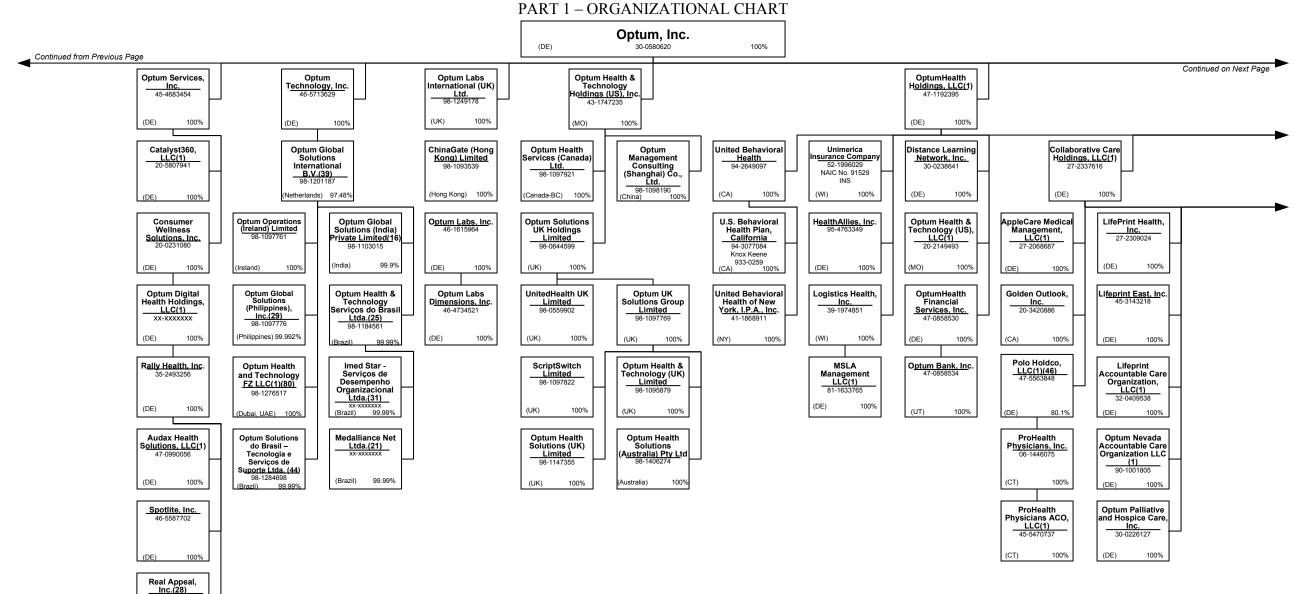
(India)

99%

(DE)

98%

### SCHEDULE Y – INFORMATION CONCERNING ACTIVITIES OF INSURER MEMBERS OF A HOLDING COMPANY GROUP



#### PART 1 – ORGANIZATIONAL CHART Optum, Inc. 30-0580620 100% (DE) Continued on Next Page Continued from Previous Page OptumHealth Holdings, LLC(1) (DE) 100% Collaborative Care Holdings, LLC(1) 27-2337616 (DE) 100% WESTMED Collaborative Reliant MSO, **AHN Target** ollaborative Care **Optum Clinics** Newton Holdings Inspiris, Inc. Practice Partners LLC(1) 45-0636596 Holdings, Inc. (15) Realty, LLC(1) Services, Inc. LLC(1)(9) Holdings, LLC(1) 35-2582899 (DE) 100% (DE) 100% 100% (DE) 100% (DE) 97.2% (DE) 80.1% 100% 80.1% **AHN Central** ProHEALTH INSPIRIS of New American Health Indiana Care Monarch **Optum Clinics** Massachusetts New West **Optum Care** Organization, <u>LLC(1)</u> 45-4132005 Services, LLC(1) Assurance Co., Network of Ohio II Management Medical Physicians, Inc York IPA, Inc. Intermediate Services LLC(1) Services, Inc. Management, Holdings, Inc. XX-XXXXXXX Company Ltd. LLC(1)(53) 31-1424956 45-3142852 38-3969193 47-1049961 100% (TN) 100% 100% (DE) 100% (DE) 80% (DE) 100% (NY) 100% 100% 100% Physician Alliance of the Rockies, **INSPIRIS of New** INSPIRIS of Texas American Health American Health American Health MHC Real Estate ProHEALTH **Urgent Care** York Management Network of Indian Network of Ohio, **Network of Ohio** Holdings, LLC(1) Fitness of Lake Holdings, Inc. Physician LLC(1) Care Organization, <u>LLC(1)</u> 45-4770582 Inc. 13-4138665 Group(13) LLC(1) Care Organization, Success, LLC(1)(54) 31-1424957 \_\_LĽC(1)\_ 45-4132160 (CO) (DE) 100% 100% (CA) 100% 82.62% 100% (NY) 100% (TX) 100% Central Indiana 310 Canyon HealthFirst IPA, American Health AHN Accountable **ProHealth Proton** MedExpress MedExpress Urgent Care MSO, LLC(1) For Health, Inc. Hospice Inspiris Care Organization, Medical, LLC(1) Urgent Care, Inc. Network of Indiana Care Organization, Center Jrgent Care New Holdings, Inc. Inc LLC(1) Management, <u>LLC (1)</u> 32-0455430 II, LLC(1) LLC(1) Hampshire, Inc. 82-0631738 - Ohio XX-XXXXXXX 27-2624551 20-8910978 35-1930805 XX-XXXXXXX XX-XXXXXXX (IN) 100% (CO) 100% (DE) 100% (CA) (OH) 100% 100% 100% 100% 100% (DE) 100% (TN) 100% Day-Op Surgery Consulting Company, LLC (1) Optum Palliative FOR HEALTH OF American Health Network of Indiana Central Ohio Care MedExpress **Highlands Ranch** ME AHS UC LLC MedExpress ARIZONA, INC. and Hospice Care Organization, LLC(1) Urgent Care Alabama, LLC(1) Development, LLC(1) Healthcare, LLC (1)(86) LLC(1) (1) 84-1472832 xx-xxxxxxx of Texas, Inc. 86-0908902 20-8911303 NAIC No. 52623 HMO (DE) 70% (CO) 100% 100% (FL) 100% (AZ) 100% 100% (OH) 100% **DWIC of Tampa** MedExpress **Optum Palliative** Riverside MedExpress Medical **Urgent Care** Urgent Care of and Hospice Care Bav. Inc. Management, Maine, Inc. Boynton Beach, of Pennsylvania, 59-3625966 LLC(1) LLC(1) 20-2545363 Inc. 20-8911466 32-0500242

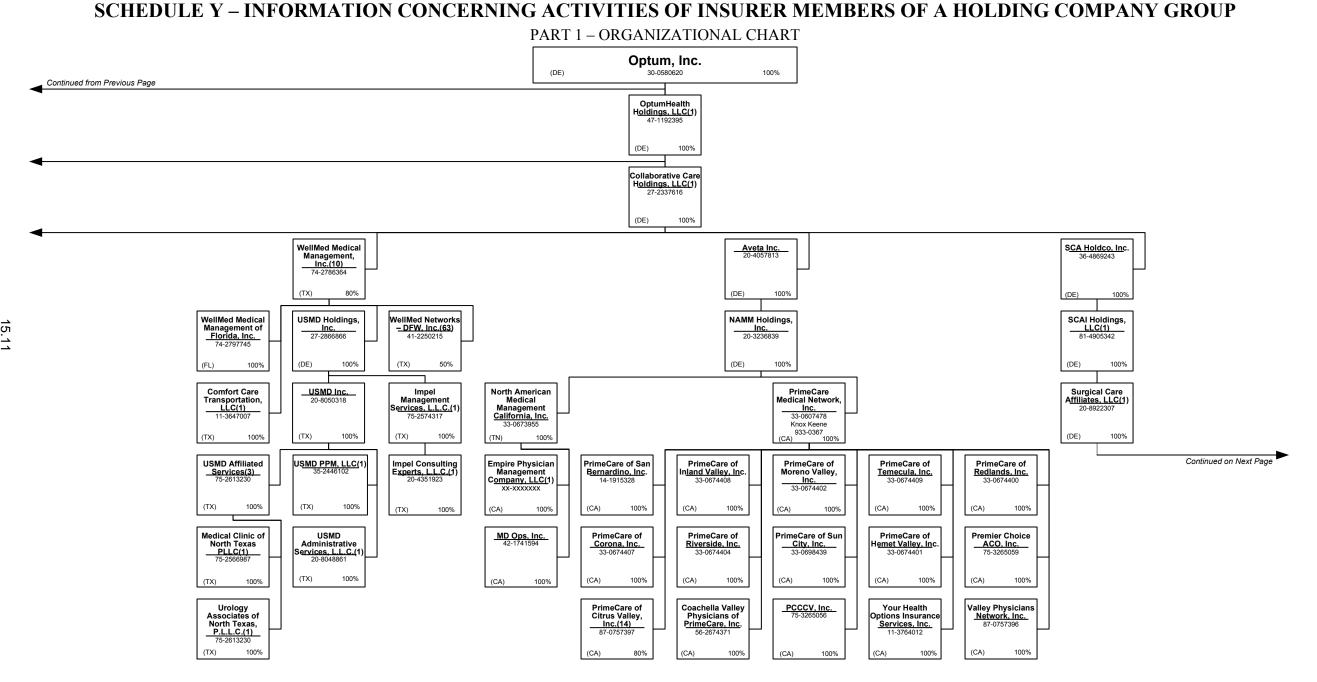
(ME)

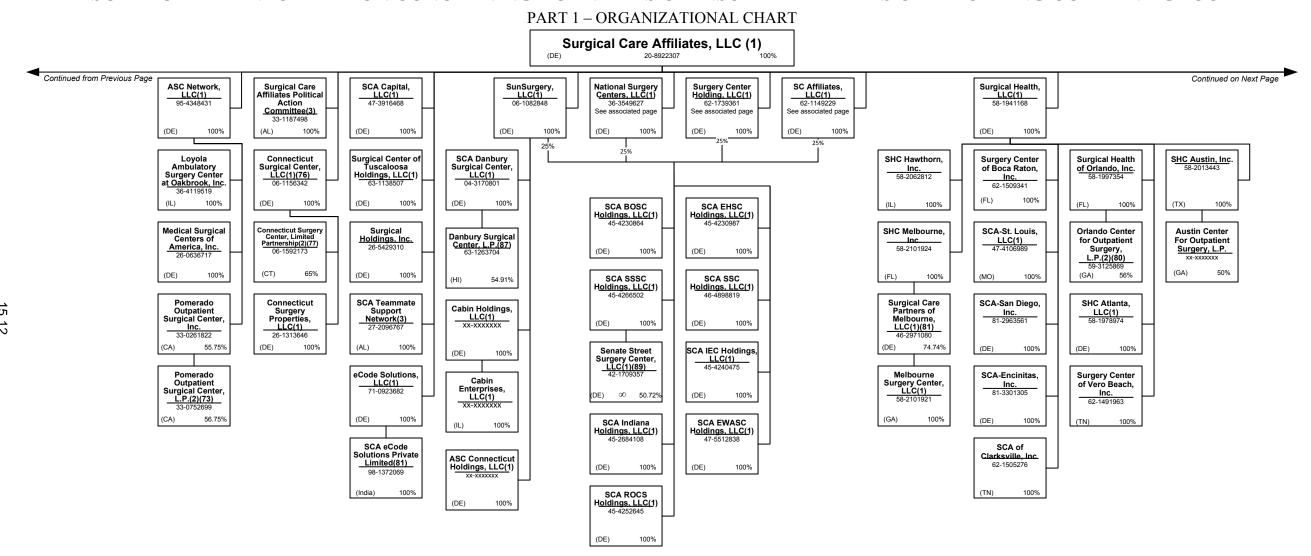
100%

100%

(FL)

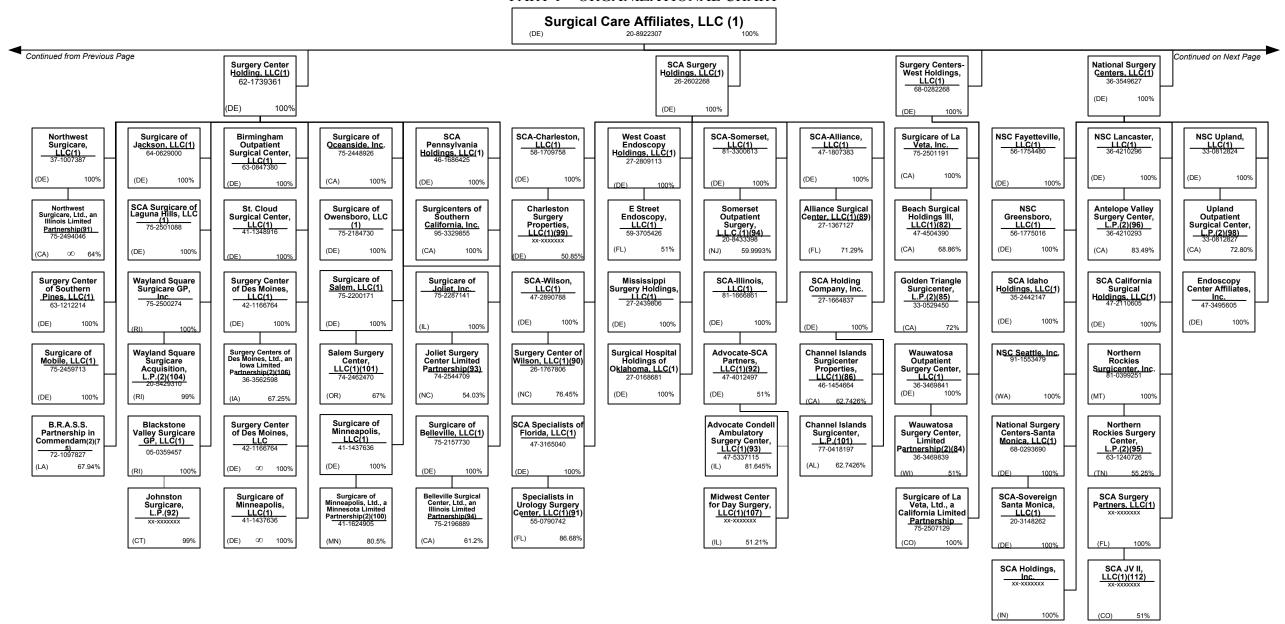
(FL)





15.13

#### PART 1 – ORGANIZATIONAL CHART



PART 1 – ORGANIZATIONAL CHART Surgical Care Affiliates, LLC (1) 20-8922307 Continued on Next Page Continued from Previous Page SC Affiliates. LLC(1) 62-1149229 (DE) 100% Camp Hill-SCA Marin Surgery **SCA Premier** Redlands-SCA SCA-Phoenix, **Surgery Center** Charlotte-SC, SCA-SCA-Santa SCA-Sand Surgery Center of Louisville, Development, <u>LLC(1)</u> 62-1535981 Centers, LLC(1) Holdings, Inc. 26-2601943 Surgery Centers. LLC(1) LLC(1) Davenport. Lake, LLC(1) 47-1685878 Rosa, Inc. LLC(1) 47-2785908 62-1262567 LLC(1) 94-3115627 LLC(1) 72-1386840 63-1184216 47-4028383 (DE) 100% (DE) 100% (DE) 100% (DE) 100% (DE) 100% (FL) 100% (NV) 100% 100% (DE) 100% SCA-South SCA-Main Street Premier Surgery Redlands SCA-Naperville, Surgery Center of Pueblo-SCA SCA-Colorado SCA-Sand Lake SCA-Honolulu, Surgery Center LLC(1) Springs, LLC(1) 93-1047471 Jersey, LLC(1) LLC(1) Center of Ambulatory Mu<u>skogee, LLC(1</u> LLĊ(1) LLC(1) Mecklenburg SurgiCenter, ouisville, L.P.(1) Surgery LLC(1)(116) 81-4292506 81-2850365 62-1506650 Development Center(140) Corp. 62-1184188 (DE) 100% (TN) (CO) 51.18% (DE) 100% (DE) 100% (DE) (DE) 100% 100% 100% 100% 100% Muskogee Surgical Center of The Surgical SCA-Fort SCA Austin SCA-Hamden, SCA-Sparta, SCA-Mobile, Louisville-SC SCA-Mt. Maryland-SCA South Jersey, Holdings, LLC(1) Properties, Inc. Center of LLC(1) 47-2676325 urgical Investors Walton, Inc. LLC(1) LLC(1) Pleasant. Centers, LLC(1) Limited Connecticut, LLC(1)(145) 47-5014406 62-1179538 62-1502719 80-0070617 LLC(1) 52-1401791 Partnership(126) LLC(1) 20-4209261 62-1506655 Xx-xxxxxxx (KY) 100% (DE) 100% (DE) 100% (DE) 100% (NJ) 60.62% (TN) 100% (DE) 100% (DE) 100% 100% SCA Hays Holdings, LLC(1) SCA Stonegate Holdings, LLC(1) SCA-Bakersfield-SC, SCA-ND VBP, Inc. Three Rivers **Surgery Center** SCA Athens, Specialty SCA-Shelby Mt. Pleasant Maryland LLC(1) Surgical Care, L.P.(2)(146) Surgical Hagerstown, of Easton. LLC(1) Development **Surgery Center** Ambulatory L.P.(2)(117) 62-1506649 LLC(1) 72-1349752 47-5537316 Center, Corp. Centers(112) 47-3466283 LLC(1)(114) 62-1179532 52-1456812 20-3412545 (DE) 100% (DE) 100% (DE) 100% (DE) 100% (TN) 100% (TN) (MD) 50% 57.449% 100% 100% (TN) SPINETRACK 20/ SCA Austin Stonegate Surgery SCA-San Luis Parkway The Surgery Athens ASC SCA-Paoli, SCA-Memphis-SC, SCA-Mokena, Montgomery Center, Medical Center **20, Inc.** 81-1387232 Holdings, LLC(1) LLC(1) LLC(1) Surgery Center. Center of Obispo, LLC(1) Winchester. **Surgery Center** Holdings, LLC(1) L.P.(2)(148) LLC(1) 81-1159878 LLC(1)(111) 62-1590322 Easton. LLC(1)(109) Limited 47-5051685 45-4014891 L.P.(2)(110) Partnership(119) 72-1349755 52-1401868 (DE) 100% (DE) 100% (TN) 100% (DE) 100% (DE) 100% (DE) 63.30% (TN) 57% (GA) 58.42% (CA) 77% Arise Healthcare SCA Cedar Park SCA-River SCA-Franklin, **Shelby Surgery** Nashville-SCA **Surgery Center Surgery Center** Paoli Winchester SCA-Mokena SCA-System, LLC(1)(147) Holdings, LLC(1) Valley, LLC(1) LLC(1) 47-3641516 of Louisville, Ambulatory Winchester. Surgery of Athens. Endoscopy, Properties, Inc. Properties, 47-5030792 81-4304317 Centers, Inc. LLC(1) LLC(1) Surgery LLC(1)(115) LLC(1) 81-1320467 LLC(1) 81-1159878 45-0581955 46-5548304 62-1468431 Center(107) 62-1595402 (DE) 100% (DE) 100% (DE) 100% (GA) 100% (IL) 51% (TN) 100% (DE) 100% 100% (TN) 51% 53.4% (DE) (DE) 100% 100% Arise Physician ranklin Surgical Cedar Park River Valley SCA Nashville Louisville S.C., Paoli Surgery Memphis-SP, Southwest Winchester Liberty ASC, LLC(1)(114) Group Surgery Center, LLC(1)(139) Center. Ltd.(2)(108) Anesthesia LLC(1) Surgery Center. ASC. Center. Endoscopy. xx-xxxxxxx LLC(1)(144) LLC(1)(116) 62-1590324 LLC(1)(113) 62-1179566 L.P.(115) Services, LLC(1)(115) 27-2533497 20-3412606 62-1547618

(CO)

62.04%

61.62%

(xx)

(KY)

(TN)

100%

65.4%

100%

LLC(1)

XX-XXXXXXX

100%

(TN)

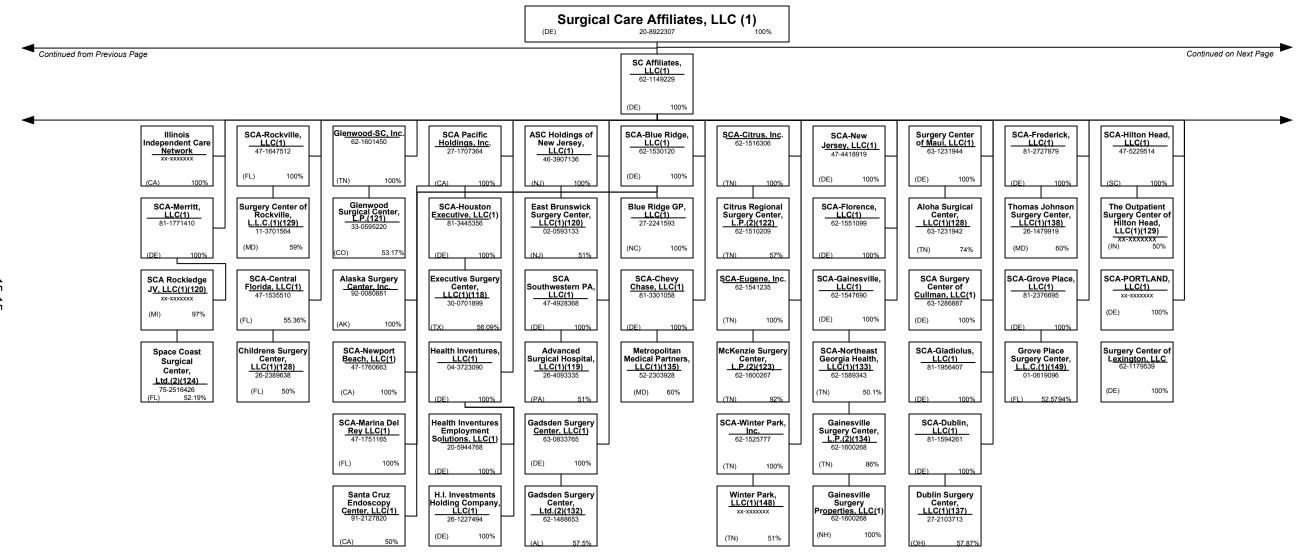
100%

60%

(IL)

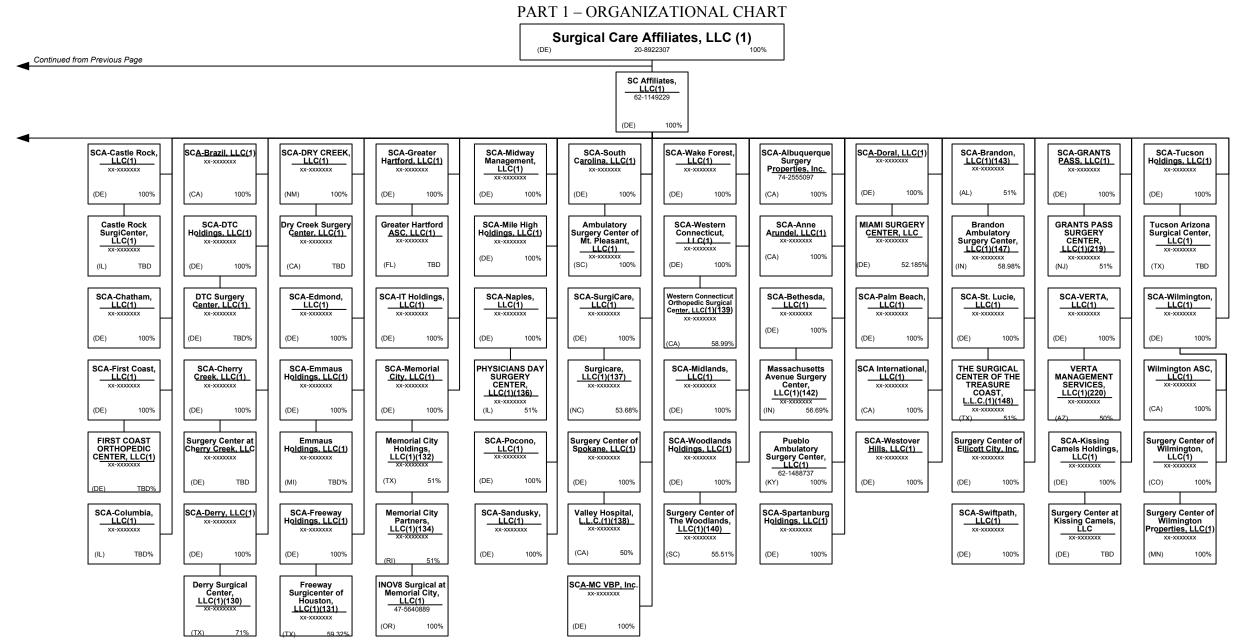
51%

PART 1 – ORGANIZATIONAL CHART



15.16

### SCHEDULE Y – INFORMATION CONCERNING ACTIVITIES OF INSURER MEMBERS OF A HOLDING COMPANY GROUP



#### PART 1 – ORGANIZATIONAL CHART

#### **Notes**

All legal entities on the Organization Chart are Corporations unless otherwise indicated.

- (1) Entity is a Limited Liability Company
- (2) Entity is a Partnership
- (3) Entity is a Non-Profit Corporation
- (4) Control of the Foundation is based on sole membership, not the ownership of voting securities
- (5) COI Participações S.A. is 89.10289% owned by Esho Empresa de Serviços Hospitalares S.A. and 10.8971% owned by COIPAR Participações S.A.
- (6) Health Net Services (Cayman) PIC is a Cayman exempted company registered by way of Continuation in the Cayman Islands.
- (7) UnitedHealthcare India Private Limited is 99.999385% owned by UnitedHealthcare International II B.V. and 0.00065% owned by UnitedHealth International, Inc.UnitedHealthcare International II BV holds 100% of the issued preference shares.
- (8) General partnership interests are held by United HealthCare Services, Inc. (89.77%) and by UnitedHealthcare, Inc. (10.23%). United HealthCare Services, Inc. also holds 100% of the limited partnership interests. When combining general and limited partner interests, United HealthCare Services, Inc. owns 94.18% and UnitedHealthCare. Inc. owns 5.83%.
- (9) Newton Holdings, LLC, is 80.1% owned by Collaborative Care Holdings, LLC and the remaining 19.9% is owned by outside shareholders.
- (10) WellMed Medical Management, Inc. is 80% owned by Collaborative Care Holdings, LLC and 20% owned by WMG Healthcare Partners, L.P.
- (11) Seisa Serviços Integrados de Saúde Ltda is 99.99% owned by Amil Assistência Médica Internacional S.A. and 0.00001% owned by Cemed Care – Empresa de Atendimento Clinico Geral Ltda.
- (12) Optum Health & Technology (India) Private Limited is 99.9995% owned by OptumHealth International B.V. and 0.0005 % owned by United Behavioral Health.
- (13) INSPIRIS of Texas Physician Group is a Texas non-profit (taxable) whose sole member is Inspiris Services Company.
- (14) PrimeCare of Citrus Valley, Inc. is 80% owned by PrimeCare Medical Network, Inc. and 20% owned by Citrus Valley Medical Associates, Inc.
- (15) Optum Clinics Holdings, Inc. is 97.2% owned by Collaborative Care Holdings, LLC and 2.8% is owned by external shareholders.
- (16) Optum Global Solutions (India) Private Limited is 99.999466 % owned by Optum Global Solutions International BV and 0.000534% UnitedHealth International, Inc. as nominee of Optum Global Solutions International BV per India requirement to have two shareholders.
- (17) Amico Saúde Ltda. is 98.927933% owned by Amil Assistência Médica Internacional S.A. and 1.072067% owned by Cemed Care – Empresa de Atendimento Clinico Geral Ltda.
- (18) Esho Empresa de Serviços Hospitalares S.A. is 99.630% owned by Amil Assistência Médica Internacional S.A.and .016254% owned by Treasury Shares and .353520% owned by external shareholders.
- (19) Etho Empresa de Technologia Hospitalar Ltda. 82.642% owned by Amil Assistência Médica Internacional S.A.and 17.358% owned by an external shareholder.
- (20) Orthology, Inc. is 98% owned by UnitedHealth Group Ventures, LLC and 2% owned by external shareholders.
- (21) Medalliance Net Ltda. is owned 99.999985% by Optum Health & Technology Serviços do Brasil Ltda. and 0.000015% by UHG Brasil Participações S.A.
- (22) Branch offices in Iraq and Uganda.
- (23) Cemed Care Empressa de Átendimento Clínico Geral Ltda. Is 99.9999996% owned by Amil Assistência Médica Internacional S.A. and 0.000004% owned by Esho – Empresa de Servicos Hospitalares S.A.

- (24) Optum 360, LLC is 69% owned by Optum Rocket, Inc; the remaining 31% is owned by external holders.
- (25) Optum Health & Technology Serviços do Brasil Ltda. is 99.9964% owned by Optum Global Solutions International B.V. and .0036% owned by OptumInsight, Inc.
- (26) Bosque Medical Center Ltda. is 82.58% owned by Amil Assistência Médica Internacional S.A.and 17.41949% owned by Esho – Empresa de Servicos Hospitalares S.A.
- (27) H&W Indemnity (SPC), Ltd. is an exempted segregated portfolio company organized under the laws of the Cayman Islands and holds a Cayman insurance license.
- (28) Real Appeal, Inc. is 98% owned by Rally Health, and the remaining 2% is owned by external shareholders.
- (29) Optum Global Solutions (Philippines), Inc. is 99.992% owned by Optum Global Solutions International B.V., and the remaining 0.008% is held by individual shareholders.
- (30) Amil Clinical Research Participações Ltda. is 99.95% owned by Esho Empresa de Serviços Hospitalares S.A. and 0.05% owned by Cemed Care – Empresa de Atendimento Clinico Geral Ltda.
- (31) Imed Star Serviços de Desempenho Organizacional Ltda. is 99.99998% owned by Optum Health & Technology Serviços do Brasil Ltda and 0.00002% owned by UHG Brasil Participações S.A.
- (32) Hospital de Clínicas de Jacarepaguá Ltda. is 99.999998% owned by Esho Empresa de Serviços Hospitalares S.A. and 0.000002% is owned by Cemed Care – Empresa de Atendimento Clínico Geral Ltda.
- (33) Hospital Alvorada Taguatinga Ltda. is 85.04% owned by Amil Assistência Médica Internacional S.A, 9.90% by Bosque Medical Center Ltda., and 5.06% is owned by Hospital Samaritano de São Paulo Ltda.
- (34) Registered as foreign shareholder in Brazil. Optum Global Solutions International B.V. is held 97.48% by Optum Technology, Inc. and 2.52% by OptumHealth International B.V.
- (35) FrontierMEDEX Kenya Limited is 99.9% owned by UnitedHealthcare Global Medical (UK) Limited and 0.1% owned by UnitedHealthcare International I B.V.
- (36) UnitedHealthcare Global Canada Limited is registered in Nova Scotia and Newfoundland& Labrador.
- (37) The limited partners of UnitedHealth Group International, L.P. include FMG Holdings, LLC (25.7714%), Hygeia Corporation (DE) (0.3523%) and UnitedHealth Group Incorporated (73.8786%).
- (38) Polar II Fundo de Investimento em Participações is a Brazilian private equity investment fund incorporated in the form of a closed-end condominium.
- (39) Optum Global Solutions International B.V. is 97.48% owned by Optum Technology, Inc. and 2.52% is owned by OptumHealth International B.V.
- (40) Amil Assistência Médica Internacional S.A. is 91.81% owned by Polar II Fundo de Investimento em Participações and the remaining 8.19% is owned by the former controlling shareholders of Amil Assistência Médica Internacional S.A.
- (41) Lusíadas A.C.E. is 55% owned by Lusíadas, SGPS, S.A., 10% owned by Lusíadas – Parcerias Cascais, S.A., 20% owned by Lusiadas, S.A., 5% owned by Clínica Médico Cirúrgica de Santa Tecla, S.A. and 10% owned by CLISA – Clínica de Santo António. S.A.
- (42) Centro Médico PJ Ltda. is 99.99998% owned by Esho Empresa de Serviços Hospitalares S.A. and 0.00002% is owned by Cemed Care – Empresa de Atendimento Clínico Geral Ltda.
- (43) Frontier Medex Tanzania Limited is 99% owned by UnitedHealthcare Global Medical (UK) Limited. The remaining 1% is owned by a former officer of Frontier MEDEX Limited and is being transferred to UnitedHealthcare International I BV.

- (44) Optum Solutions do Brasil Tecnologia e Serviços de Suporte Ltda., is 99.999998% owned by Optum Global Solutions International B.V.and 0.00002% owned by OptumInsight, Inc.
- (45) Multiangio Ltda. is 83% owned by Esho Empresa de Serviços Hospitalares S.A. and the remaining 17% is owned by external shareholders.
- (46) Polo Holdco, LLC is 80.1% owned by Collaborative Care Holdings, LLC and the remaining 19.9% being owned by an outside third party.
- (47) Excellion Serviços Biomédicos Ltda is 99.999997% owned by Esho Empresa de Serviços Hospitalares S.A. and 0.000003% is owned by Cemed Care - Empresa de Atendimento Clínico Geral Ltda.
- (48) Hospital Samaritano de São Paulo Ltda. is 99.9999998% owned by Esho Empresa de Serviços Hospitalares S.A.and the remaining 0.0000002% is owned by Hospital Alvorada Taguatinga Ltda.
- (49) TBD
- (50) ABCO India Private Limited is 99% owned by ABCO International Holdings, LLC and 1% owned by The Advisory Board Company.
- (51) Branch office located in the United States.
- (52) UnitedHealthcare Insurance Company has a representative office in Beijing, China.
- (53) ProHEALTH Medical Management, LLC is 80% owned by Collaborative Care Holdings, LLC and 20% owned by an external shareholder.
- (54) ProHEALTH Fitness of Lake Success, LLC is 82.62% owned by ProHEALTH Medical Management. LLC and 17.38% by an external shareholder.
- (55) Savvysherpa Asia, Inc. is 99% owned by Savvysherpa, LLC and the remaining 1% is owned by a number of individual shareholders.
- (56) Fortify Technologies Asia, LLC is 99% owned by Savvysherpa, LLC and the remaining 1% is owned by a number of individual shareholders.
- (57) Virtual Therapeutics Corporation is 67% owned by Savvysherpa, LLC and the remaining 33.4% is owned by an outside third party.
- (58) BriovaRx Infusion Services 301, LP is 99.95% owned by AxelaCare Holdings, Inc. with the remaining 0.05% interest as a limited partner being held by BriovaRx Infusion Services 305. LLC.
- (59) XLHealth Corporation India Private Limited is owned 99.999% by XL Health Corporation and the remaining 0.001% is held by a former director of the company.
- (60) Hospitais Associados de Pernambuco Ltda. is 90% owned by Esho Empresa de Serviços Hospitalares S.A. and 10% is owned by an external shareholder.
- (61) Topimagem Diagnóstico por Imagem Ltda.is 89% owned by Esho Empresa de Serviços Hospitalares S.A., and the remaining 11% interest is owned by external shareholders.
- (62) Dilab Medicina Nuclear Ltda is 85% owned by Esho Empresa de Serviços Hospitalares S.A. and the remaining 15% is owned by external shareholders.
- (63) WellMed Networks DFW, Inc. is 50% owned by WellMed Networks, Inc. and 50% owned by USMD Inc. WellMed Medical Management, Inc. controls 100% of WellMed Networks DFW.
- (64) Clinica Oftalmologica Danilo de Castro Sociedade Simples is 99.66% owned by Hospital Alvorada de Taguatinga Ltda. and the remaining 0.333333% is owned by Lotten-Eyes Oftalmologia Clinica e Cirurgica Ltda.
- (65) Lotten-Eyes Oftalmologia Clinica e Cirurgica Ltda. is 99.99% owned by Hospital Alvorada de Taguatinga Ltda.and the remaining 0.000012% is owned by Esho – Empresa de Servicos Hospitalares S.A.
- (66) CMO Centro Médico de Oftalmologia S/S Ltda. is 99% owned by Hospital Alvorada de Taguatinga Ltda. and the remaining 1% is owned by Lotten-Eyes Oftalmologia Clinica e Cirurgica Ltda.
- (67) UHCG-FZE is registered in the Dubai Silicon Oasis free zone.
- (68) Elual Participações S.A. is 60% owned by Amil Assistência Médica Internacional S.A. and 40% by Esho – Empresa de Servicos Hospitalares S.A.

#### PART 1 – ORGANIZATIONAL CHART

#### **Notes**

All legal entities on the Organization Chart are Corporations unless otherwise indicated.

- (69) Hospital Santa Helena S.A. is 65.21% owned by Elual Participações S.A. and 33.60% owned by Esho – Empresa de Serviços Hospitalares S.A. and 1.19% is owned by external shareholder
- (70) Santa Helena Assistência Médica S.A. is 65.21% owned by Elual Participações S.A. and the remaining 33.60% is owned by Amil Assistência Médica Internacional S.A. and 1.19% is owned by external shareholder.
- (71) Registered branches in Australia and the UK.
- (72) Hospital Ana Costa S.A. is 57.41% owned by Plano de Saúde Ana Costa Ltda., 13.012% by Hospital Alvorada Taguatinga Ltda. and the remaining 29.576% is owned by external shareholders.
- (73) Pomerado Outpatient Surgical Center, Inc. holds a 50.75% general partnership interest and 6% limited partnership interest in Pomerado Outpatient Surgical Center, L.P.
- (74) TBD
- (75) Surgery Center Holding, LLC holds a 51% general partnership interest and a 23,94% limited partnership interest in B.R.A.S.S. Partnership in Commendam
- (76) The remaining 25% membership interest is owned by Trinity Health-New England, Inc.
- (77) Connecticut Surgical Center, LLC holds a 51% general partnership interest and a 14% limited partnership interest in Connecticut Surgery Center, Limited Partnership.
- (78) TBD
- (79) TBD
- (80) Registered in the Dubai Healthcare City free zone.
- (81) SCA eCode Solutions Private Limited is 99.99% owned by eCode Solutions LLC and 0.01% a director of the company.
- (82) Plano de Saúde Ana Costa Ltda. is 74.85961% owned by Amil Assistência Médica Internacional S.A. and the remaining 25.14039% is owned by Santos Administração e Participações S.A.
- (83) SCA Salt Lake Surgical Center, Inc. holds a 71.25% limited partnership interest and a 20% general partnership interest in Salt Lake Surgical Center, L.P.
- (84) Wauwatosa Outpatient Surgery Center, LLC holds a 51% limited partnership interest in Wauwatosa Surgery Center, Limited Partnership.
- (85) Surgery Centers-West Holdings, LLC holds a 71% limited partnership interest and a 1% general partnership interest in Golden Triangle Surgicenter, L.P.
- (86) ME AHS UC LLC is 70% owned by Urgent Care MSO, LLC and the remaining 30% is owned by an external party.
- (87) TBD
- (88) TBD
- (89) The remaining is owned by individual physicians.
- (90) TBD
- (91) The remaining is owned by individual physicians.
- (92) The remaining 1% is owned by Surgery Center Holding, LLC.
- (93) The remaining is owned by individual physicians.
- (94) The remaining is owned by individual physicians.
- (95) Northern Rockies Surgicenter, Inc. holds a 51% general partnership interest and a 4.25% limited partnership interest in Northern Rockies Surgery Center, L.P.
- (96) NSC Lancaster, LLC holds a 81.24% limited partnership interest and a 1% general partnership interest in Antelope Valley Surgery Center, L.P.
- (97) NSC Sarasota, Inc. holds a 81.1% limited partnership interest and a 1.02% general partnership interest in Sarasota Endoscopy Center, L.P.
- (98) NSC Upland, LLC holds an 80% general partnership interest and a 12.81% limited partnership interest in Upland Outpatient Surgical Center, L.P.

- (99) TBI
- (100) Surgicare of Minneapolis, LLC holds a 50% general partnership interest and a 30.5% limited partnership interest in Surgicare of Minneapolis, Ltd., a MN Limited Partnership
- (101) The remaining 36.26% is owned by individual physicians and 1% is owned by SC Affiliates, LLC
- (102) Waco Outpatient Surgical Center, Inc. holds a 51% general partnership interest and a 48% limited partnership interest in Waco Surgical Center, Ltd.
- (103) TBC
- (104) Wayland Square Surgicare GP, Inc. holds a 40% general partnership interest and a 59% limited partnership interest in Wayland Square Surgicare Acquisition, L.P.
- (105) TBD
- (106) Surgery Center of Des Moines, LLC holds a 51% general partnership interest and a 14.85% limited partnership interest in Surgery Centers of Des Moines, Ltd., an IA Limited Partnership
- (107) The remaining is owned by individual physicians.
- (108) Surgery Center of Louisville, LLC holds a 51% general partnership interest and a 14.4% limited partnership interest in Louisville S.C., Ltd.
- (109) TBI
- (110) Surgery Center of Easton, LLC holds a 57% general partnership interest in The Surgery Center of Easton, L.P.
- (111) TBI
- (112) The remaining is owned by ASC JV Holdings, LLC.
- (113) The remaining 1% membership interest is owned by SCA Affiliates, LLC
- 114) The remaining is owned by individual physicians.
- (115) The remaining is owned by individual physicians.
- (116) The remaining is owned by individual physicians.
- (117) SCA-Mt. Pleasant, LLC holds a 51% general partnership interest and a 44.41% limited partnership interest in Mt. Pleasant Surgery Center, L.P.
- (118) TBD
- (119) The remaining is owned by individual physicians.
- (120) The remaining is owned by individual physicians.
- (121) The remaining is owned by individual physicians.
- (122) SCA-Citrus, Inc. holds a 52% general partnership interest and a 5% limited partnership interest in Citrus Regional Surgery Center, L.P.
- (123) SCA-Eugene, Inc. holds a 51% general partnership interest and a 41% limited partnership interest in McKenzie Surgery Center, L.P.
- (124) SCA-Merritt, LLC holds a 50.08% general partnership interest in Space Coast Surgery Center, Ltd.
- (125) SCA-Florence, LLC holds a 50% general partnership interest in Florence Surgery Center, L.P.
- (126) SCA-South Jersey, LLC holds a 51% general partnership interest and a 19.95% limited partnership interest in Surgical Center of South Jersey, Limited Partnership. SC Affiliates, LLC also holds a 7.08% limited partnership interest in Surgical Center of South Jersey, Limited Partnership.
- (127) SCA-Colorado Springs, LLC holds a 51% general partnership interest and a 44% limited partnership interest in Colorado Springs Surgery Center, Ltd.
- (128) The remaining is owned by individual physicians.
- (129) The remaining is owned by SCA-Hilton Head, LLC.
- (130) TBD
- (132) The remaining 49% is owned by Stefan Kreuzer, M.D.
- (133) Gadsden Surgery Center, LLC holds a 51% general partnership interest and a 6.5% limited partnership interest in Gadsden Surgery Center, Ltd.
- (134) The remaining 30% is owned by INOV8 Surgicial at Memorial City, LLC and 19% is owned by SCA-Memorial City, LLC.

- (135) SCA-Northeast Georgia Health, LLC holds a 51% general partnership interest and a 35% limited partnership interest in Gainesville Surgery Center, L.P.
- (136) The remaining 49% is owned by PDSC Physicians, Inc.
- (137) The remaining is owned by individual physicians.
- (138) TBD
- (139) The remaining is owned by individual physicians
- (140) The remaining is owned by individual physicians.
- (141) SCA Stonegate Holdings, LLC holds a 52% general partnership interest in Stonegate Surgery Center, L.P.
- (142) TBD
- (143) TBD
- (144) Redlands Ambulatory Surgery Center holds a 51% general partnership interest and a 7.22% limited partnership interest in Inland Surgery Center, L.P. SC Affiliates also holds a 13.03% limited partnership interest in Inland Surgery Center, L.P.
- 145) TBD
- (146) Surgery Center of Muskogee owns 14.90%
- (147) The remaining is owned by individual physicians.
- 148) The remaining is owned by individual physicians.
- (149) TBI
- (151) The remaining 4.1% is owned by external shareholders.
- (152) The remaining 0.1% is owned by Inversiones Clínicas Santa María S.A.
- (153) Minority ownership is held by thid party shareholders. Corporate name is Inmobiliaria Santa María S.A.
- (154) The remaining 0.0001% is owned by Clínica Dávila y Servicios Médicos S.A.
- (155) Constructora Inmobiliaria Megapog S.A owns 1 share
- (156) The remaining 0.0001% is owned by Clínica Dávila v Servicios Médicos S.A.
- (157) Minority ownership is held by several third party shareholders.
- (158) In acordance to a capital increase executed on 2018, Clínica Santa María S.A. owns 99,9% of the shares. Minority ownership is held by Sociedad de Inversiones Santa María S.A.
- (159) The remaining 0.2569% is owned by Clínica Dávila y Servicios Médicos S.
- (160) The remaining 0.8238% is owned by Clínica Santa María S.A.
- (161) The remaining 0.009% is owned by Clínica Santa María S.A.
- (162) The remaining 0.10% is owned by Clínica Santa María S.A.
- (163) The remaining 50% is owned by Clínica Santa María S.A.
- (164) The remaining 1% is owned by Servicios Integrados de Salud Ltda.
- (165) The remaining 1% is owned by Servicios Integrados de Salud Ltda.
- (166) The remaining 0.1% is owned by Inmobiliaria Apoquindo 3600 Ltda.
- (167) The remaining 0.02% is owned by Saden S.A.
- (168) The remaining 0.0001% is owned by Saden S.A.
- (169) The remaining 0.159% is owned by Saden S.A.
- (170) The remaining 0.01% is owned by Saden S.A.
- (171) The remaining 0.01% is owned by Clínica Dávila v Servicios Médicos S.A.
- (172) The remaining 25.75% is owned by several third pary shareholders.
- (173) The remaining 6.55% is owned by third pary shareholders.
- (174) The remaining 0.1% is owned by Servicios Amed Quilpué S.A.
- (175) The remaining 0.1% is owned by Laboratorios Médicos Amed Quilpué S.A.
- (176) The remaining 50% is owned by Gorki Osorio Vargas (25%) and Danilo Valderrama Torrealba (25%).
- (177) The remaining 0,1% is owned by Simón Sacks Link.

#### PART 1 – ORGANIZATIONAL CHART

#### **Notes**

All legal entities on the Organization Chart are Corporations unless otherwise indicated.

- (178) The remaining 15.5% is owned by third pary shareholders.
- (179) The remaining 6,66% is owned by Centromed Quilpué S.A.
- (180) The remaining 0.000065% is owned by Clínica Dávila y Servicios Médicos S.A.
- (181) The remaining 0.0001% is owned by Banmédica S.A.
- (182) The remaining 1% is owned by Saden S.A.
- (183) The remaining 0.0001% is owned by Banmédica S.A.
- (184) The remaining 1% is owned by Saden S.A.
- (185) The remaining 0.0001% is owned by Banmédica S.A.
- (186) The remaining 1% is owned by Saden S.A.
- (187) Inmobiliaria Megapoq S.A owns 1 share (0,0000%)
- (188) The remaining 7.62% is owned by Banmédica Colombia S.A. (7.619%), Juan Guillermo Ruiz (0.000142%) and Servicios Legales Corporativos Ltda. (0.000142%).
- (189) No information of the minority shareholder(s) has been provided
- (190) No information of the minority shareholder(s) has been provided
- (191) No information of the minority shareholder(s) has been provided
- (192) No information of the minority shareholder(s) has been provided
- (193) The other shareholder, with the other 50% is El Pacífico-Peruano Suiza Compañía de Seguros y Reaseguros S.A., part of the Credicorp Group
- (194) No information of the minority shareholder(s) has been provided
- (195) No information of the minority shareholder(s) has been provided
- (196) No information of the minority shareholder(s) has been provided
- (197) No information of the minority shareholder(s) has been provided
- (198) No information of the minority shareholder(s) has been provided
- (199) No information of the minority shareholder(s) has been provided
- (200) No information of the minority shareholder(s) has been provided
- (201) The remaining 0.0001% is owned by Clínica Dávila y Servicios Médicos S.A.
- (202) The remaining 0.00004% is owned by Saden S.A.
- (203) The remaining 0.00004% is owned by Saden S.A.
- (204) The remaining 0.0017% is owned by Saden S.A.
- (205) The remaining 0.0001% is owned by Saden S.A.
- (206) The remaining 0.08% is owned by Clínica Dávila y Servicios Médicos S.A.
- (207) TRC
- (208) No information of the other shareholder(s) has been provided
- (209) The remaining 0.3% is owned by Inmobiliaria Apoquindo 3001 S.A.
- (210) Inmobiliaria Megapoq S.A owns 1 share (0,0000%)
- (211) The remaining 0.0001% is owned by Saden S.A.
- (212) The remaining 0.0008% is owned by Vida Tres Internacional S.A.
- (213) The remaining 0.01% is owned by Saden S.A.
- (214) Currently undergoing a liquidation procedure
- (215) No information of the other shareholder(s) has been provided
- (216) No information of the other shareholder(s) has been provided

- (217) Banmédica S.A. owns 9.67% and Promotora del Country S.A. (Colombia) owns 0.23%. This Patrimony has two business units (Conuntry and Hill).
- (218) The remaining 49.2% is owned by third party shareholders.
- (219) The remaining 49% is owned by individual physicians.

### STATEMENT AS OF JUNE 30, 2018 OF THE UnitedHealthcare Plan of the River Valley, Inc.

# **SCHEDULE Y**

				PA		A - DE I AI	L OF INSURANCE	, <b>–</b> [	JOLL	ING COMPANT	SISIEIVI				
1	2	3	4	5	6	7	8	9	10	11	12	13	14	15	16
1	_		-	_	-			-			Type	lf			
											of Control	Control			
											(Ownership,	is		Is an	
						Name of Securities			Relation-		Board,			SCA	
								D:				Owner-			
						Exchange		Domi-	ship		Management,	ship		Filing	
		NAIC				if Publicly Traded	Names of	ciliary	to		Attorney-in-Fact,	Provide		Re-	
Group		Company	ID	Federal		(U.S. or	Parent, Subsidiaries	Loca-	Reporting	Directly Controlled by	Influence,	Percen-	Ultimate Controlling	quired?	
Code	Group Name	Code	Number	RSSD	CIK	International)	Or Affiliates	tion	Entity	(Name of Entity/Person)	Other)	tage	Entity(ies)/Person(s)	(Y/N)	*
		00000	98-1308130		0001363851		1070715 B.C. Unlimited Liability Company	CAN	NI A	OptumRx Group Holdings, Inc.	Ownership	100.000	UnitedHealth Group Incorporated		
		00000	27-2624551				310 Canyon Medical, LLC	CA	NI A	Monarch Management Services, Inc	Ownership	100.000	UnitedHealth Group Incorporated		
		00000	35-2607738				5995 Minnetonka, LLC	DE	NI A	UnitedHealthcare Insurance Company	Ownership	100.000	UnitedHealth Group Incorporated		
		00000	98-1401978				ABCO India Private Limited	IND		ABCO International Holdings, LLC	Ownership	99.000	UnitedHealth Group Incorporated		
		00000	98-1401978				ABCO India Private Limited	IND	NI A	The Advisory Board Company	Ownership	1.000	UnitedHealth Group Incorporated		
		00000	44 4040500				ABCO International Holdings, LLC	DE	NI A	The Advisory Board Company	Ownership	100.000	UnitedHealth Group Incorporated		
		00000	41-1913523				ACN Group IPA of New York, Inc.	NY	NIA	OptumHealth Care Solutions, LLC	Ownership	100.000	UnitedHealth Group Incorporated		
		00000	27-0015861	-			ACN Group of California, Inc.	CA	IA	OptumHealth Care Solutions, LLC	Ownership	100.000	UnitedHealth Group Incorporated		
		00000					Administradora Clínica La Colina S.A.S.		NIA	Banmédica Internacional SpA	Ownership	50.000	UnitedHealth Group Incorporated		1
		00000					Administradora Country S.A	COL CHL	NIA	Banmédica S.A. Vidaintegra S.A.	Ownership	50.000 74.250	UnitedHealth Group Incorporated UnitedHealth Group Incorporated		1
		00000	26-4093335					PA	NIA						2
			20-4090000				Advanced Surgical Hospital, LLC	PA	NI A	SCA Southwestern PA, LLC	. Ownership	51.000	UnitedHealth Group Incorporated		1
		00000	47-5337115				LLC	IL	NIA	Advocate-SCA Partners, LLC	Ownership.	81.645	UnitedHealth Group Incorporated		4
		90000	147-3337113				Advocate Sherman Ambulatory Surgery Center,		NI /	Advocate-30A Fai thers, LLC	Owner Sirip	01.040	Jointeulearth droup moorporated		
		00000					LLC	IL	NIA	Advocate-SCA Partners, LLC	Ownership	100.000	UnitedHealth Group Incorporated		
		00000	47-4012497				Advocate-SCA Partners, LLC	DE	NIA	SCA-III inois. LLC	Ownership	51.000	UnitedHealth Group Incorporated		1
		00000	45-4171713				AHN Accountable Care Organization, LLC	IN	NI A	AHN Target Holdings, LLC	Ownership	100.000	UnitedHealth Group Incorporated		
		00000	35-2109566				AHN Central Services, LLC	IN	NI A	AHN Target Holdings, LLC	Ownership	100.000	UnitedHealth Group Incorporated		
		00000	35-2582899				AHN Target Holdings, LLC	DE	NIA	Collaborative Care Holdings, LLC	Ownership.	80.100	UnitedHealth Group Incorporated		1
		00000	92-0080881				Alaska Surgery Center, Inc.	AK	NIA	SC Affiliates. LLC	Ownership	100.000	UnitedHealth Group Incorporated		
		00000					Aliansalud Entidad Promotora de Salud S.A	COL	NI A	Banmédica S.A.	Ownership	99.000	UnitedHealth Group Incorporated		2
0707 l	JnitedHealth Group Incorporated	82406	35-1665915				All Savers Insurance Company	IN	I A	Golden Rule Financial Corporation	Ownership.	100.000	UnitedHealth Group Incorporated		
							All Savers Life Insurance Company of				,				
0707 l	UnitedHealth Group Incorporated	73130	35-1744596				California	CA	IA	Golden Rule Financial Corporation	Ownership	100.000	UnitedHealth Group Incorporated		
		00000	27-1367127				Alliance Surgical Center, LLC	FL	NI A	SCA-Alliance, LLC	Ownership	64.856	UnitedHealth Group Incorporated		1
		00000	63-1231942				Aloha Surgical Center, LLC	TN	NI A	Surgery Center of Maui, LLC	Ownership	74.000	UnitedHealth Group Incorporated		5
		00000	65-1095227				Ambient Healthcare, Inc.	FL	NI A	Ambient Holdings, Inc.	Ownership	100.000	UnitedHealth Group Incorporated		
		00000	45-2161438				Ambient Holdings, Inc.	DE	NI A	BriovaRx Infusion Services, Inc	Ownership	100.000	UnitedHealth Group Incorporated		
							Ambulatory Surgery Center of Mt. Pleasant,								
		00000					LLC	SC	NI A	SCA-South Carolina, LLC	Ownership	100.000	UnitedHealth Group Incorporated		
							American Health Network of Indiana Care								
		00000	45-4770582				Organization, LLC	IN	NI A	AHN Target Holdings, LLC	Ownership	100.000	UnitedHealth Group Incorporated		
0707	bit and be take One of the take of the tak	00000	35-1930805	-			American Health Network of Indiana II, LLC	IN	NIA	AHN Target Holdings, LLC	Ownership	100.000	UnitedHealth Group Incorporated		
	UnitedHealth Group Incorporated	52623	35-2108729				American Health Network of Indiana, LLC	IN	IA	AHN Target Holdings, LLC	Ownership	100.000	UnitedHealth Group Incorporated		
		00000	45-4132160				American Health Network of Ohio Care	0H	NIA	AUN Target Heldings IIC	Ownership	100.000	United Health Group Image and tod		
		00000	31-1424956				Organization, LLC American Health Network of Ohio II, LLC	0H	NIA	AHN Target Holdings, LLCAHN Target Holdings, LLC	Ownership	100.000	UnitedHealth Group Incorporated UnitedHealth Group Incorporated		
		00000	31-1424956	1			American Health Network of Ohio, LLC	OH	NIA	AHN Target Holdings, LLCAHN Target Holdings, LLC	Ownership	100.000	UnitedHealth Group Incorporated		
		00000	54-1743136		0001122263		AmeriChoice Corporation	DE	NIA	UnitedHealth Group Incorporated	Ownership	100.000	UnitedHealth Group Incorporated		
		00000	54-1743141	1	0001122200		AmeriChoice Health Services, Inc.	DE	NIA	AmeriChoice Corporation	Ownership.	100.000	UnitedHealth Group Incorporated		
0707	UnitedHealth Group Incorporated	95497	22-3368602				AmeriChoice of New Jersey, Inc.	NJ	IA	AmeriChoice Corporation	Ownership	100.000	UnitedHealth Group Incorporated		
101	sintounountil dioup illoorporated		0000002	1			Think to the term of sey, the	10	1/2	Amil Assistência Médica Internacional S.A.	σπιοι σιτιρ		on touroutti di dup inicoi poi ated		
		00000	98-1108620				Amico Saúde Ltda.	BRA	NIA		Ownership	98.928	UnitedHealth Group Incorporated		
				1					I	Cemed Care - Empresa de Atendimento Clínico	0		The state of the s		
		00000	98-1108620	.1	l		Amico Saúde Ltda.	BRA	NI A	Geral Ltda.	Ownership	1.072	UnitedHealth Group Incorporated		
				1						Polar II Fundo de Investimento em					
		00000	l		0001447698		Amil Assistência Médica Internacional S.A	BRA	NI A	Participações Multiestrategia	Ownership	91.810	UnitedHealth Group Incorporated		4
										Esho — Empresa de Serviços Hospitalares	,				
		00000	98-1109085	.			Amil Clinical Research Participações Ltda	BRA	NI A	S.A	Ownership	99.950	UnitedHealth Group Incorporated		
							. ,		1	Cemed Care - Empresa de Atendimento Clínico					
		00000	98-1109085				Amil Clinical Research Participações Ltda	BRA	NI A	Geral Ltda.	Ownership	0.050	UnitedHealth Group Incorporated		
									1	Amil Assistência Médica Internacional S.A.					
		00000	98-1138212				AMIL International	LUX	NI A		Ownership	100.000	UnitedHealth Group Incorporated		

						~ - DL   A	L OF INSURANC	<b>'</b>	IOLD		O I O I E IVI				
1	2	3	4	5	6	7	8	9	10	11	12	13	14	15	16
											Type	lf		1	1
											of Control	Control			
											(Ownership,	is		ls an	1
						Name of Securities			Relation-		Board,	Owner-		SCA	1
						Exchange		Domi-	ship		Management,	ship		Filina	1
		NAIC				if Publicly Traded	Names of	ciliary	to		Attorney-in-Fact,	Provide		Re-	
Group		Company	ID	Federal		(U.S. or	Parent, Subsidiaries	Loca-	Reporting	Directly Controlled by	Influence,	Percen-	Ultimate Controlling	quired?	1
Code	Group Name	Code	Number	RSSD	CIK	International)	Or Affiliates	tion	Entity	(Name of Entity/Person)	Other)	tage	Entity(ies)/Person(s)	(Y/N)	*
Code	Gloup Name	00000	Nullibel	NOOD	CIR	international)	Análisis Clínicos ML S.A.C.	PER	NIA	Pacífico S.A. Entidad Prestadora de Salud	Ownership	99.990	UnitedHealth Group Incorporated	(1/14)	1
		00000	36-4210293				Antelope Valley Surgery Center, L.P.	CA	NIA	NSC Lancaster. LLC	Ownership	81.240	UnitedHealth Group Incorporated		6
		00000	27-2068687				AppleCare Medical Management, LLC	DE	NIA	Collaborative Care Holdings, LLC	Ownership	100.000	UnitedHealth Group Incorporated		ע
		00000	98-1399975				Aguitania Chilean Holding SpA	CHL	NIA	Bordeaux UK Holdings II Limited	Ownership	100.000	UnitedHealth Group Incorporated		
		00000					Aguitania Holding SpA	CHL	NIA	Bordeaux UK Holdings II Limited	Ownership	100,000	UnitedHealth Group Incorporated		
		00000	46-2728964				Arise Healthcare System, LLC	DE	NI A	SCA Austin Medical Center Holdings, LLC	Ownership	52.800	UnitedHealth Group Incorporated		1
		00000	86-0813232				Arizona Physicians IPA, Inc.	AZ	IA	UnitedHealthcare, Inc.	Ownership	100.000	UnitedHealth Group Incorporated		
		00000					ASC Connecticut Holdings, LLC	DE	NI A	Surgical Care Affiliates, LLC	Ownership	100.000	UnitedHealth Group Incorporated		
		00000	46-3907136				ASC Holdings of New Jersey, LLC	NJ	NI A	SC Affiliates, LLC	Ownership	100.000	UnitedHealth Group Incorporated		
		00000	95-4348431				ASC Network, LLC	DE	NI A	Surgical Care Affiliates, LLC	Ownership	100.000	UnitedHealth Group Incorporated		
		00000	90-0369702				ASI Global, LLC	TX	NI A	FrontierMEDEX, Inc.	Ownership	100.000	UnitedHealth Group Incorporated	<sub>1</sub>	
		00000	26-3878957				AssuranceRx, LLC	AL	NI A	BriovaRx, LLC	Ownership	100.000	UnitedHealth Group Incorporated		
		00000	45-4014891		0004500444		Athens ASC Holdings, LLC	GA DE	NI A	SCA Athens, LLC	Ownership	53.000	UnitedHealth Group Incorporated		1
		00000	47-0990056 20-4057813		0001529111		Aveta Inc.	DE	NIA NIA	Rally Health, Inc	Ownership	100.000	UnitedHealth Group Incorporated		
		00000	30-0842394		0001355487		AxelaCare Intermediate Holdings, LLC	DE	NIA	OptumRx. Inc.	Ownership	100.000	UnitedHealth Group Incorporated UnitedHealth Group Incorporated		
			61-1708598				AxelaCare, LLC	DE	NI A	AxelaCare Intermediate Holdings, LLC	Ownership	100.000	UnitedHealth Group Incorporated		
		00000	72-1097827				B.R.A.S.S. Partnership in Commendam	LA	NIA	Surgery Center Holding, LLC	Ownership.	74.940	UnitedHealth Group Incorporated		7
			72 1007027				Bakersfield Physicians Plaza Surgical Center,			ourgory content norumg, EEC	omici dirip		on toursalth aroup moorporated		
		00000	62-1601443				L.P.	TN	NI A	Bakersfield-SC, LLC	Ownership.	96.000	UnitedHealth Group Incorporated		8
		00000	62-1601445				Bakersfield-SC, LLC	DE	NI A	SC Affiliates, LLC	Ownership	100.000	UnitedHealth Group Incorporated		
		00000					Banmédica Colombia SpA	COL	NIA	Banmédica Internacional SpA	Ownership	100.000	UnitedHealth Group Incorporated		
		00000					Banmédica Internacional SpA	CHL	NI A	Banmédica S.A.	Ownership	99.000	UnitedHealth Group Incorporated		
		00000					Banmédica Internacional SpA	CHL	NIA	Saden S.A.	Ownership	1.000	UnitedHealth Group Incorporated		
		00000					Banmédica S.A.	CHL	NI A	Bordeaux Holding SpA	Ownership	98.229	UnitedHealth Group Incorporated		2
		00000	47-4504390				Beach Surgical Holdings III, LLC	CA	NI A	Surgicare of La Veta, Inc.	Ownership	68.860	UnitedHealth Group Incorporated		1
		00000	88-0267857				Behavioral Healthcare Options, Inc.	NV	NI A	Sierra Health Services, Inc	Ownership	100.000	UnitedHealth Group Incorporated		
		00000	75 0400000				Belleville Surgical Center, Ltd., an Illinois	0.4				04 000		1	-
		00000	75–2196889				Limited Partnership	CA	NI A	Surgicare of Belleville, LLC	Ownership	61.202	UnitedHealth Group Incorporated		5
		00000	63-0984076				an Alabama Limited Partnership	CA	NI A	Surgery Center Holding, LLC	Ownership	100.000	UnitedHealth Group Incorporated	i	1
		00000	63-0847380				Birmingham Outpatient Surgical Center, LLC	DE	NIA	Surgery Center Holding, LLC	Ownership	100.000	UnitedHealth Group Incorporated		
			27-2241593				Blue Ridge GP, LLC	NC	NIA	SCA-Blue Ridge, LLC	Ownership	100.000	UnitedHealth Group Incorporated		
		00000	98-1396690				Bordeaux (Barbados) Holdings I, SRL	BRB	NI A	UnitedHealth Group International L.P.	Ownership	100.000	UnitedHealth Group Incorporated		
		00000	98-1396559				Bordeaux (Barbados) Holdings II, SRL	BRB	NI A	Bordeaux (Barbados) Holdings I, SRL	Ownership	100.000	UnitedHealth Group Incorporated		
		00000	98-1403634				Bordeaux (Barbados) Holdings III, SRL	BRB	NI A	Bordeaux (Barbados) Holdings II, SRL	Ownership	100.000	UnitedHealth Group Incorporated	T	
		00000	98-1398490				Bordeaux Holding SpA	CHL	NI A	Aquitania Chilean Holding SpA	Ownership	100.000	UnitedHealth Group Incorporated		
		00000	82-3147824				Bordeaux International Holdings, Inc	DE	NI A	UnitedHealth Group Incorporated	Ownership	100.000	UnitedHealth Group Incorporated		
		00000	98-1390574				Bordeaux UK Holdings I Limited	GBR	NI A	Bordeaux International Holdings, Inc.	Ownership	100.000	UnitedHealth Group Incorporated		
			98-1391914				Bordeaux UK Holdings II Limited	GBR	NI A	Bordeaux UK Holdings I Limited	Ownership	100.000	UnitedHealth Group Incorporated	<sub></sub>	
		00000	98-1389224				Bordeaux UK Holdings III Limited	GBR	NI A	Bordeaux UK Holdings II Limited	Ownership	100.000	UnitedHealth Group Incorporated		
		00000	98-1112673				Bosque Medical Center Ltda.	BRA	NIA	Amil Assistência Médica Internacional S.A.	Ownership.	82.581	UnitedHealth Group Incorporated	1	1
		00000	. 90-1112073				bosque medical center Ltda.	pn#	NIA	Esho — Empresa de Serviços Hospitalares	Owner Sirrp	02.301	on teunearth droup incorporated		
		00000	98-1112673				Bosque Medical Center Ltda.	BRA	NIA	S V	Ownership	17.419	UnitedHealth Group Incorporated	1	1
		00000	1112010				Brandon Ambulatory Surgery Center, LLC	IN	NIA	SCA-Brandon, LLC	Ownership	58.979	UnitedHealth Group Incorporated		5
		00000	11-2997132				BriovaRx Infusion Services 100, Inc.	NY	NIA	BriovaRx Infusion Services, Inc.	Ownership	100.000	UnitedHealth Group Incorporated		
		00000	11-3485985				BriovaRx Infusion Services 101, Inc.	NY	NI A	BriovaRx Infusion Services 100, Inc.	Ownership	100.000	UnitedHealth Group Incorporated		
		00000	90-0884047				BriovaRx Infusion Services 102, LLC	DE	NI A	BriovaRx Infusion Services, Inc.	Ownership	100.000	UnitedHealth Group Incorporated		
		00000	27-1533840				BriovaRx Infusion Services 103, LLC	DE	NI A	Serquinox Holdings LLC	Ownership	100.000	UnitedHealth Group Incorporated		
		00000	57-0861358				BriovaRx Infusion Services 200, Inc.	SC	NI A	Ambient Healthcare, Inc.	Ownership	100.000	UnitedHealth Group Incorporated		
		00000	55-0802777				BriovaRx Infusion Services 201, Inc.	FL	NI A	Ambient Healthcare, Inc.	Ownership	100.000	UnitedHealth Group Incorporated		
			20-4881413				BriovaRx Infusion Services 202, Inc.	FL	NI A	Ambient Healthcare, Inc.	Ownership	100.000	UnitedHealth Group Incorporated		
		00000	33-1012700				BriovaRx Infusion Services 203, Inc	FL	NI A	Ambient Healthcare, Inc.	Ownership	100.000	UnitedHealth Group Incorporated		,

Crosp   Concess   Conces					PA	KI 1	A - DE I AI	L OF INSURANCE		JOLL	ING COMPANT	2121EIVI				
Name of Securities   Performance   Perform	1	2	3	4	5	6	7	8	9	10	11	12	13	14	15	16
Company   Comp												Type	If			
NAC   Corpor   Decision   Name of Section   Na												of Control	Control			
Control   Cont												(Ownership,	is		ls an	
Code   Cross Name   Cross Nam							Name of Securities			Relation-		Board,	Owner-		SCA	
Group Name							Exchange		Domi-	ship		Management,	ship		Filing	
Code   Code   Number   Code			NAIC				if Publicly Traded	Names of	ciliary	to		Attorney-in-Fact,	Provide		Re-	
School Intelligence	Group		Company		Federal		(U.Ś. or	Parent, Subsidiaries	Loca-	Reporting	Directly Controlled by	Influence,	Percen-	Ultimate Controlling	quired?	
	Code	Group Name	Code	Number	RSSD	CIK	International)		tion	Entity	(Name of Entity/Person)	Other)	tage	Entity(ies)/Person(s)	(Y/N)	*
Section   Sect																
Company   Comp																
2000   20-09566																
Section   Sect																
Description   Provided   Provided Inflation Services 30   1   P. S. M. L.   Friends Inflation Services 30   1.0   Description																
Description																
9,000   27-08887														UnitedHealth Group Incorporated		
Stroyle Inflation Services (St. LLC								BriovaRx Infusion Services 302, LLC						UnitedHealth Group Incorporated		1
								BriovaRx Infusion Services 305, LLC	DE					UnitedHealth Group Incorporated		
DOOD   25-45885   Brivage Intains Services 80, LLC   O.   Milk   SS Separate Intains Intelligence   DOOD   Oxfort   DOOD   O																ļ
																·
March   1995																ļ
Description																
1.50000   20-451549						0001507772								UnitedHealth Group Incorporated		·
D0000   11-54/755						0001307772										
Description									DE							
			00000							NI A	OptumRx PBM of Illinois, Inc.	Ownership	100.000			
								BriovaRx of Louisiana, L.L.C.		NI A		Ownership		UnitedHealth Group Incorporated		
Seriowskin of Newskin of New York, Inc.   Milk   Opturik PBI of Illinois, Inc.   Connerthip.   100, 000   Unitedeal th Group Incorporated   100, 000   100, 000   Unitedeal th Group Incorporated   100, 000   100, 000   Unitedeal th Group Incorporated   100, 000   100, 000   Unitedeal th Group Incorporated   100, 000   100, 000   Unitedeal th Group Incorporated   100, 000   100,						0001601630										
																·
D0000												- · · · · · · · · · · · · · · · · · · ·				
																·
Serious   Seri																·
Description						0001601629		Briovanx Specialty, LLC								
Cabin Holdings, LLC				00 002 1001		0001001020										
Description																
Camp Hill SCA Centers, L.C   DE NIA SC Affiliates, L.C   Ownership, 100,000 UnitedHeal th Group Incorporated control Management, Inc.   DE NIA Ortholder Holdings, Inc.   Ownership, 100,000 UnitedHeal th Group Incorporated control Management, Inc.   DE NIA Ortholder Holdings, Inc.   Ownership, 100,000 UnitedHeal th Group Incorporated control Management, Inc.   DE NIA Ortholder Holdings, Inc.   Ownership, 100,000 UnitedHeal th Group Incorporated control Management, Inc.   DE NIA Ortholder Holdings, Inc.   Ownership, 100,000 UnitedHeal th Group Incorporated control Management, Inc.   DE NIA Ortholder Holdings, Inc.   Ownership, 100,000 UnitedHeal th Group Incorporated control Management, Inc.   DE NIA Ortholder Holdings, Inc.   Ownership, 100,000 UnitedHeal th Group Incorporated control Management, Inc.   De NIA Ortholder Holdings, Inc.   Ownership, 100,000 UnitedHeal th Group Incorporated control Management, Inc.   De NIA Ortholder Holdings, Inc.   Ownership, 100,000 UnitedHeal th Group Incorporated control Management, Inc.   De NIA Ortholder Holdings, Inc.   Ownership, 100,000 UnitedHeal th Group Incorporated control Management, Inc.   De NIA Ortholder Holdings, Inc.   Ownership, 100,000 UnitedHeal th Group Incorporated control Management, Inc.   De NIA Ortholder Holdings, Inc.   Development of the NIA Ortholder Holdings, I			00000	61-1732160				California MedTrans Network IPA LLC		NI A	California MedTrans Network MSO LLC	Ownership	100.000	UnitedHealth Group Incorporated		
Care Improvement Plus Group Management, Inc.   Care Improvement Plus Group Management, ILC   Inc. M. A. Likealth Corporation   Comership.   100.000   UnitedHealth Group Incorporated   Care Improvement Plus Wisconsin Insurance   Company   III.   I.A.   XLikealth Corporation   Company   III.   I.A.   XLikealth Corporation   Company   III.   I.A.   XLikealth Group Incorporated   III.   IIII.   III.   I									CA							
Care   Improvement Plus Group   Management   LLC   MD   NIA   XLHealth Corporation   Dunership   100.000   UnitedHealth Group Incorporated   Care   Improvement Plus Group   Management   LLC   MD   NIA   XLHealth Corporation   Dunership   100.000   UnitedHealth Group Incorporated   Care   Improvement Plus South Central Insurance   Company   Least   Least   Corporation   Dunership   100.000   UnitedHealth Group Incorporated   Company   Least																
Care   Improvement Plus of Texas Insurance   Company																·
D707			00000	20-8375685					MD	NI A	XLHealth Corporation	Ownership	100.000	UnitedHealth Group Incorporated		
Care   Improvement Plus South Central Insurance   Company	0707	UnitedHealth Group Incorporated	12550	45 4076024					TV	1.4	VI Health Corporation	Ownership	100 000	United Health Group Incorporated		
	וטוע.	on teunearth Group incorporated	12000	45-49/0954						IA	ALDEATH COPPORATION	owner strip		on teunearth group incorporated		
Description   Care   Improvement Plus Wisconsin Insurance   Company   Care   Improvement Plus Wisconsin Insurance   Company   Casa de Saúde Santa Therezinha S.A.   BRA   NIA   Hospital Alvorada de Taguatinga Ltda.   Ownership.   100.000   UnitedHealth Group Incorporated   Owne	0707	UnitedHealth Group Incorporated	12567	20-3888112					AR	IA	XLHealth Corporation	Ownership	100 000	UnitedHealth Group Incorporated		
Doctor   D									/# C		- Surporation			an toursalth droup morporatou		
Casa de Saúde Santa Therezinha S.A.   BRA   NIA   Hospital Alvorada de Taguatinga Ltda   Ownership   100.000   UnitedHealth Group Incorporated   Ownership   100.000   Ownership	.0707	UnitedHealth Group Incorporated	14041	27-5038136					WI	IA	XLHealth Corporation	Ownership	100.000	UnitedHealth Group Incorporated		
Catamaran S.á.r.l. LUX. NIA. UnitedHealthcare Europe S.á.r.l. Ownership. 100.000 UnitedHealth Group Incorporated Cedar Park Burgery Center, LLC. TX. NIA. SCA Cedar Park Holdings, LLC. Ownership. 55.550 UnitedHealth Group Incorporated Cemed Care - Empresa de Atendimento Clínico Geral Ltda. BRA. NIA. Ownership. 100.000 UnitedHealth Group Incorporated Cemed Care - Empresa de Atendimento Clínico Geral Ltda. BRA. NIA. Ownership. 100.000 UnitedHealth Group Incorporated Cemed Care - Empresa de Atendimento Clínico Geral Ltda. BRA. NIA. S.A. Ownership. 0.000 UnitedHealth Group Incorporated Cemed Care - Empresa de Central de Compras SpA. NIA. S.A. Ownership. 0.000 UnitedHealth Group Incorporated Central Georgia Central Georgia Care Organization, LLC. NIA. NIA. Inversiones Clínicas Santa María S.A. Ownership. 100.000 UnitedHealth Group Incorporated Central Indiana Care Organization, LLC. NIA. ANN Target Holdings, LLC. Ownership. 100.000 UnitedHealth Group Incorporated Central Onlo Care Organization, LLC. ONL NIA. ANN Target Holdings, LLC. Ownership. 100.000 UnitedHealth Group Incorporated Central Onlo Care Organization, LLC. ONL NIA. ANN Target Holdings, LLC. Ownership. 100.000 UnitedHealth Group Incorporated Central Onlo Care Organization, LLC. ONL NIA. ANN Target Holdings, LLC. Ownership. 100.000 UnitedHealth Group Incorporated Central Onlo Care Organization, LLC. ONL NIA. ANN Target Holdings, LLC. Ownership. 100.000 UnitedHealth Group Incorporated Central Onlo Care Organization, LLC. ONL NIA. ANN Target Holdings, LLC. Ownership. 100.000 UnitedHealth Group Incorporated Central Onlo Care Organization, LLC. ONL NIA. ANN Target Holdings, LLC. Ownership. 100.000 UnitedHealth Group Incorporated Central Onlo Care Organization, LLC. ONL NIA. ANN Target Holdings, LLC. Ownership. 100.000 UnitedHealth Group Incorporated Central Onlo Care Organization, LLC. ONL NIA. ANN Target Holdings, LLC. Ownership. 100.000 UnitedHealth Group Incorporated Central Onlo Care Organization, LLC. Ownership. 100.000 UnitedHealth Group Incorporated Ce			00000							NI A		Ownership	100.000	UnitedHealth Group Incorporated		
Cedar Park Surgery Center, LLC TX NIA SCA Cedar Park Holdings, LLC Ownership 55.550 UnitedHealth Group Incorporated Mail Assistência Médica Internacional S.A.  Ownership 55.550 UnitedHealth Group Incorporated Mail Assistência Médica Internacional S.A.  Ownership 55.550 UnitedHealth Group Incorporated Mail Assistência Médica Internacional S.A.  Ownership 56.550 UnitedHealth Group Incorporated Mail Assistência Médica Internacional S.A.  Ownership 57.550 UnitedHealth Group Incorporated Mail Assistência Médica Internacional S.A.  Ownership 57.550 UnitedHealth Group Incorporated Mail Assistência Médica Internacional S.A.  Ownership 57.550 UnitedHealth Group Incorporated Mail Assistência Médica Internacional S.A.  Ownership 57.550 UnitedHealth Group Incorporated Mail Assistência Médica Internacional S.A.  Ownership 57.550 UnitedHealth Group Incorporated Mail Assistência Médica Internacional S.A.  Ownership 57.550 UnitedHealth Group Incorporated Mail Assistência Médica Internacional S.A.  Ownership 57.550 UnitedHealth Group Incorporated Mail Assistência Médica Internacional S.A.  Ownership 57.550 UnitedHealth Group Incorporated Mail Assistência Médica Internacional S.A.  Ownership 57.550 UnitedHealth Group Incorporated Mail Assistência Médica Internacional S.A.  Ownership 57.550 UnitedHealth Group Incorporated Mail Assistência Médica Internacional S.A.  Ownership 57.550 UnitedHealth Group Incorporated Mail Assistência Médica Internacional S.A.  Ownership 57.550 UnitedHealth Group Incorporated Mail Assistência Médica Internacional S.A.  Ownership 57.550 UnitedHealth Group Incorporated Mail Assistência Médica Internacional S.A.  Ownership 57.550 UnitedHealth Group Incorporated Mail Assistência Médica Internacional S.A.  Ownership 57.550 UnitedHealth Group Incorporated Mail Assistência Medica Internacional S.A.  Ownership 57.550 UnitedHealth Group Incorporated Mail Assistência Medica Internacional S.A.  Ownership 57.550 UnitedHealth Group Incorporated Mail Assistência Medica Internacional S.A.  Ownership 57.550 UnitedHea			00000	20-5807941				Catalyst360, LLC		NI A	Optum Services, Inc.	Ownership		UnitedHealth Group Incorporated		
Cemed Care - Empresa de Atendimento Clínico Geral Ltda.  Cemed Care - Empresa de Atendimento Clínico Geral Ltda.  Description of the composition o						0001600973										
			00000	27-2533497					TX	NI A		Ownership	55.550	UnitedHealth Group Incorporated		1
Cemed Care - Empresa de Atendimento Clínico			00000	00 444404					DD4	NI A	Amii Assistência Médica Internacional S.A.	0	400 000	Ille i A call le c l A le Construction		
Geral Ltda. BRA NIA S.A. Ownership. 0.000 UnitedHealth Group Incorporated  0,0000 45-431397 Central Indiana Care Organization, LLC IN NIA AHN Target Holdings, LLC Ownership. 100.000 UnitedHealth Group Incorporated  0,0000 45-4500514 Central Ohio Care Organization, LLC OH NIA AHN Target Holdings, LLC Ownership. 100.000 UnitedHealth Group Incorporated  0,0000 45-5600514 Central Ohio Care Organization, LLC OH NIA AHN Target Holdings, LLC Ownership. 100.000 UnitedHealth Group Incorporated			00000	98-1111491					BHA	NI A	Faha Farrage de Cavilire III- II-I	Uwnership	100.000	UnitedHealth Group Incorporated		·
Central de Compras SpA ON IA. Inversiones Clínicas Santa María S.A. Ownership 100.000 UnitedHealth Group Incorporated 100.000 UnitedHeal			00000	08_1111401					RD1	NIA	ESNO — Empresa de Serviços Hospitalares	Ownership	0.000	UnitedHealth Group Incorporated		
				50-1111491							Inversiones Clínicas Santa Marío S A					·
				45-4131797												1
												- · · · · · · · · · · · · · · · · · · ·				1
			00000	30-1080342				CentrifyHealth, LLC	DE	NIA	UnitedHealth Group Incorporated	Ownership	100.000	UnitedHealth Group Incorporated		
D0000 CentriHealth Corporation CAN NIA CentrifyHealth LLC Ownership100.000 UnitedHealth Group Incorporated				I												

4							L OF INSURANC		10	44		40	1 44	1 45	
1	2	3	4	5	6	/	8	9	10	11	_12	13	14	15	16
											Type	If			
											of Control	Control			
											(Ownership,	is		ls an	
						Name of Securities			Relation-		Board,	Owner-		SCA	
						Exchange		Domi-	ship		Management,	ship		Filing	
		NAIC				if Publicly Traded	Names of	ciliary	to		Attorney-in-Fact,	Provide		Re-	
Group		Company	ID	Federal		(U.Š. or	Parent, Subsidiaries	Loca-	Reporting	Directly Controlled by	Influence,	Percen-	Ultimate Controlling	quired?	
Code	Group Name	Code	Number	RSSD	CIK	International)	Or Affiliates	tion	Entity	(Name of Entity/Person)	Other)	tage	Entity(ies)/Person(s)	(Y/N)	*
		00000				,	CentriHealth UK Limited	GBR	NIA	CentrifyHealth, LLC	Ownership	100.000	UnitedHealth Group Incorporated		
							Centro de Entrenamiento en Reanimación y			, ,					
		00000					Prevención Limitada (CERP)	CHL	NI A	Clínica Dávila y Servicios Médicos S.A	Ownership	99.000	UnitedHealth Group Incorporated		
							Centro de Entrenamiento en Reanimación y								
		00000					Prevención Limitada (CERP)	CHL	NI A	Servicios Integrados de Salud Ltda	Ownership	1.000	UnitedHealth Group Incorporated		
							Centro de Servicios Compartidos Banmédica								
		00000					S.A	CHL	NI A	Banmédica S.A.	Ownership	99.900	UnitedHealth Group Incorporated		
							Centro de Servicios Compartidos Banmédica								
		00000					S.A	CHL	NI A	Clínica Santa María S.A.	Ownership	0.100	UnitedHealth Group Incorporated		<sup>1</sup>
		00000					Centro Médico Odontológico Americano S.A.C	PER	NI A	Pacífico S.A. Entidad Prestadora de Salud	Ownership		UnitedHealth Group Incorporated		1
										Esho — Empresa de Serviços Hospitalares					
		00000	98-1310461				Centro Médico PJ Ltda.	BRA	NI A	S.A	Ownership	100.000	UnitedHealth Group Incorporated		
										Cemed Care - Empresa de Atendimento Clínico	0				
		00000	98-1310461				Centro Médico PJ Ltda.	BRA	NI A	Geral Ltda.	Ownership	0.000	UnitedHealth Group Incorporated		'
		00000					Centromed Quilpué S.A.	CHL	NI A	Administradora Médica Centromed S.A	Ownership	93.450	UnitedHealth Group Incorporated		2
		00000					Centros Médicos y Dentales Multimed Ltda	<u>C</u> HL	NI A	Omesa S.A.	Ownership	99.990	UnitedHealth Group Incorporated		
		00000					Centros Médicos y Dentales Multimed Ltda	CHL	NI A	Clínica Dávila y Servicios Médicos S.A	Ownership	0.010	UnitedHealth Group Incorporated		
		00000	46-1454664				Channel Islands Surgicenter Properties, LLC	CA	NI A	SCA Holding Company, Inc.	Ownership	62.743	UnitedHealth Group Incorporated		1
		00000					Charleston Surgery Properties, LLC	DE	NI A	SCA-Charleston, LLC	Ownership	50.852	UnitedHealth Group Incorporated		5
		00000	62-1262567				Charlotte-SC, LLC	DE	NI A	SC Affiliates, LLC	Ownership	100.000	UnitedHealth Group Incorporated		
		00000	. 26-2389638				Childrens Surgery Center, LLC	FL	NI A	SCA-Central Florida, LLC	Ownership	52.202	UnitedHealth Group Incorporated		1
		00000	98-1093539				ChinaGate (Hong Kong) Limited	HKG	NI A	Optum, Inc.	Ownership	100.000	UnitedHealth Group Incorporated		
		00000	62-1510209				Citrus Regional Surgery Center, L.P.	TN	NI A	SCA-Citrus, Inc.	Ownership	57.000	UnitedHealth Group Incorporated		9
		00000					Clínica Alameda S.A.	CHL	NI A	Vidaintegra S.A.	Ownership	99.841	UnitedHealth Group Incorporated		
		00000					Clínica Alameda S.A.	CHL	NI A	Saden S.A.	Ownership	0.159	UnitedHealth Group Incorporated		-
		00000					Clínica Bío Bío S.A.	CHL	NI A	Inversiones Clínicas Santa María S.A.	Ownership	100.000	UnitedHealth Group Incorporated		
		00000					Clínica Bío Bío S.A.	CHL	NI A	Banmédica S.A.	Ownership	0.000	UnitedHealth Group Incorporated		
		00000					Clínica Ciudad del Mar S.A.	CHL	NI A	Inversiones Clínicas Santa María S.A Banmédica S.A.	Ownership	100.000	UnitedHealth Group Incorporated		
		00000					Clínica Ciudad del Mar S.A.	CHL	NI A	Banmédica S.A.	Ownership	0.000 99.991	UnitedHealth Group Incorporated		
		00000					Clínica Dávila y Servicios Médicos S.A.	CHL	NIA	Clínica Santa María S.A.	Ownership		UnitedHealth Group Incorporated		
		00000					Clínica Dávila y Servicios Médicos S.A Clínica del Country S.A	CHL	NIA	Banmédica Internacional SpA	Ownership	0.009 50.000	UnitedHealth Group Incorporated UnitedHealth Group Incorporated		4
		90000					Clínica Médico Cirúrgica de Santa Tecla, S.A.	UUL	NIA	banimedica internacional SpA	owner snip	50.000	unitednearth Group Incorporated		· · · · · · · · · · · · · · · · · · ·
		00000	98-1350667				Clinica medico Cirurgica de Santa Tecia, S.A.	PRT	NIA	Lusíadas, SGPS, S.A.	Ownership	100.000	UnitedHealth Group Incorporated		
		90000	30-1330007				Clinica Oftalmologica Danilo de Castro	rni	NI A	Lusiauas, surs, s.a.	ownership		officeunearth Group Theorporated		
		00000	98-1337965				Sociedade Simples	BRA	NIA	Hospital Alvorada de Taguatinga Ltda.	Ownership	99.667	UnitedHealth Group Incorporated		
		90000					Clinica Oftalmologica Danilo de Castro		NI /	Lotten-Eyes Oftalmologia Clinica e	Owner strip				
		00000	98-1337965				Sociedade Simples	BRA	NIA	Cirurgica Ltda.	Ownership	0.333	UnitedHealth Group Incorporated		
		00000	. 30-100/300				Clínica San Borja (La Esperanza del Perú		NI /\	Cirurgica Liua.	Owner Sirrp	000.00			
		00000					S.A.)	PER	NIA	Pacífico S.A. Entidad Prestadora de Salud .	Ownership	99.990	UnitedHealth Group Incorporated	1	1
		00000					Clínica San Felipe S.A.	PER	NIA	Pacífico S.A. Entidad Prestadora de Salud .	Ownership.	93.740	UnitedHealth Group Incorporated		1
		00000					Clínica Sánchez Ferrer S.A.	PER	NI A	Pacífico S.A. Entidad Prestadora de Salud	Ownership	99.990	UnitedHealth Group Incorporated		11
		00000	1				Clínica Santa María S.A.	CHL	NIA	Banmédica S.A.	Ownership.	99.433	UnitedHealth Group Incorporated	-	2
		00000	1			***************************************	Clínica Vespucio S.A.	CHL	NIA	Inversiones Clínicas Santa María S.A	Ownership	100.000	UnitedHealth Group Incorporated	-	<i>-</i>
		00000	1				Clínica Vespucio S.A.	CHL	NI A	Banmédica S.A.	Ownership	0.000			1
		00000	98-1350671				CLISA — Clínica de Santo António, S.A.	PRT	NI A	Lusíadas, SGPS, S.A.	Ownership	100.000	UnitedHealth Group Incorporated		
				1			CMO — Centro Médico de Oftalmologia S/S Ltda.			200.000, 000, 0.11.					1
		00000	98-1337968				Santi o modioo do ortaniorogia o/o Etda.	BRA	NI A	Hospital Alvorada de Taguatinga Ltda	Ownership	99.000	UnitedHealth Group Incorporated		
							CMO — Centro Médico de Oftalmologia S/S Ltda.			Lotten-Eyes Oftalmologia Clinica e			- Canada in Group moorporated		
		00000	98-1337968				Table modern do ortalmorogia o/o Etaa.	BRA	NI A	Cirurgica Ltda.	Ownership	1.000	UnitedHealth Group Incorporated		
							CMS — Central de Manipulação e Serviços			COI — Clínicas Oncológicas Integradas S.A.			The same of the sa		
		00000	98-1277015	l			Farmacêuticos S.A.	BRA	NI A		Ownership	100.000	UnitedHealth Group Incorporated		.l'
			71-0873411				CNIC Health Solutions, Inc.	CO	NIA	Rocky Mountain HealthCare Options, Inc.	Ownership	100.000	UnitedHealth Group Incorporated		

The Company   Control			
Name of Securities   Packing Trained   Packing	15	5	16
Name			
Name			
Note	ls an	an	
NALD   Color			
Croup Name	SCA		
Company   Comp	Filing		
Code   Code   Code   Code   Number   Code	Re-		
Company   Comp	quired?	red?	
1.000   16-07471   10   10   10   10   10   10   10	(Y/N)	/N)	*
Call Line for Associate Pleasure Services   Part   Comment   Part   Comment   Comment			
Call Line for Advanced Pharmers Services   Call Communication   Call C			
Proc.   1970			
Comparison   Com			
March   Marc			
1000   50 - 127881			
Collaborative Earls Services, Inc.   Collaborative Earls Ea			
College			
College			
Collaborative Paulity, LLC			
Description			
			2
Description			10
Connecticut Surgery Center. Limited   Parferenting   Connecticut Surgery Center. Limited   Connecticut Surgery Center   Connecticut Surgery			
Description			
Description   Cornection of Springer Properties, LLC   Description   D			11
Constructors   Cons			2
Constructors a Intelligance   Constructors a Intelligance   Constructors a Intelligance   Constructors and Intelligance   Constructors   Co			
Consumer Valentes Solutions, Inc.   Consumer Valentes Solutions, Inc.   Consumer Valentes Solutions, Inc.   Consumer Valentes Solutions, Inc.   Consumer Valentes V		,,,,,,,,,,,,,,,,,,,,,,,,,,,,,,,,,,,,,,,	
Description			2
Description			
December			5
Description			
Dental Benefit Providers   California, Inc.			
Dental Benefit Providers of Illinois, Inc.   I.   A.   Dental Benefit Providers, Inc.   Ownership.   100.000   Unitedhealth Group Incorporat   0.00000   0.00000   0.0000   0.0000   0.00000   0.0000   0.0000   0.0000   0.0000   0.0000   0.0000   0.0000   0.0000   0.0000   0.0000   0.0000000   0.000000   0.000000   0.000000   0.000000   0.000000   0.0000000   0.00000000			
Dental Benefit Providers, Inc.   DE			
Derry Surgical Center, LLC			
Diagnóstico por Inágenes Centromed Ltda.   DAL.   NIA.   Administradora Médica Centromed S.A.   Onnership.   50,000   Unitedhealth Group Incorporat   Diasnóstico por Inágenes Centromed Ltda.   DAL.   NIA.   Administradora Médica Centromed S.A.   Onnership.   33,340   Unitedhealth Group Incorporat   Diasnóstico por Inágenes Centromed Ltda.   DAL.   NIA.   Centromed Quil pub S.A.   Onnership.   33,340   Unitedhealth Group Incorporat   Esho - Empresa de Serviços Hospitalares   Diasnostico por Inágenes Centromed Ltda.   DAL.   NIA.   Sch-Beport Beach, LLC   Onnership.   56,600   Unitedhealth Group Incorporat   Diasnostico Learning Network, Inc.   DE.   NIA.   Ontership.   D. Onnership.   D. Onne			5
Disputation			5
Diasnóstico por Imágenes Centromed Ltda   DHL   NIA   Centromed Qui juús S.A.   Ownership.   B5.000   Unitedheal th Group Incorporat Discourage of Centromed Qui juús S.A.   Ownership.   B5.000   Unitedheal th Group Incorporat Discourage of Centromed Qui juús S.A.   Ownership.   B5.000   Unitedheal th Group Incorporat Discourage of Centromed Qui juús S.A.   Ownership.   B5.000   Unitedheal th Group Incorporat Discourage of Centromed Qui juús S.A.   Discourage of Centromed Qui juús S.A.   Ownership.   B5.000   Unitedheal th Group Incorporat Discourage of Centromed Qui juús S.A.   Discourage of Centromed Qui juús S.A.   Discourage of Centromed Qui juús S.A.   Ownership.   B5.000   Unitedheal th Group Incorporat Discourage of Centromed Qui juús S.A.   Discourage of Centromed Qui juús S.A			
Dilab Medicina Nuclear Ltda.  BRA  NIA  S.A  NIA  S.A-Newport Beach, LLC  Ownership.  Ownership.  Discouragery Center at Newport Beach, LLC  Ownership.  Discouragery Center at Newport Beach, LLC  Ownership.  Discouragery Center, LLC  Ownership.  Discourage Center, LLC  Ownership.  Discouragery Cen			
Diab Medicina Nuclear Ltda			
DISC Surgery Center at Newport Beach, LLC   Distance Learning Network, Inc.   DE   NIA.   OptumHeal th Holdings, LLC   Ownership.   100.000   UnitedHeal th Group Incorporat   Distance Learning Network, Inc.   DE   NIA.   OptumHeal th Holdings, LLC   Ownership.   100.000   UnitedHeal th Group Incorporat   Distance Learning Network, Inc.   DE   NIA.   OptumHeal th Holdings, LLC   Ownership.   100.000   UnitedHeal th Group Incorporat   Distance Learning Network, Inc.   DE   NIA.   ScA-Dth Init.   Distance Learning Network, Inc.   Distance Learning Network Distance Learning Network, Inc.			2
Distance Learning Network, Inc.  Distance Learning Network, Inc.  DE NIA OptumHealth Holdings, LLC Ownership.  Dootor + S.A.C.  DE NIA OptumHealth Holdings, LLC Ownership.  Dootor + S.A.C.  DE NIA Pacifico S.A. Entidad Prestadora de Salud Ownership.  Dootor + S.A.C.  DE NIA SCA-DIC Holdings, LLC  Downership.  Doublin Surgery Center, LLC  Dumcan Printing Services, LLC  Dumc			1
Doctor + S.A.C. PER NIA Pacífico S.A. Entidad Prestadora de Salud Ownership 99.990 UnitedHealth Group Incorporat DTC Surgery Center, LLC DE NIA SCA-DTC Holdings, LLC Ownership 5.0000 UnitedHealth Group Incorporat			
DTC Surgery Center, LLC   DE   NIA   SCA-DTC Holdings, LLC   Ownership   D.000   UnitedHealth Group Incorporat   Dublin Surgery Center, LLC   ONL   NIA   SCA-Dublin LLC   Ownership   Duncan Printing Services, LLC   SC   NIA   UnitedHealth Care Insurance Company   Ownership   Duncan Printing Services, LLC   SC   NIA   UnitedHealth Care Insurance Company   Ownership   Duncan Printing Services, LLC   SC   NIA   UnitedHealth Care Insurance Company   Ownership   Duncan Printing Services, LLC   SC   NIA   UnitedHealth Care Insurance Company   Ownership   Duncan Printing Services, LLC   SC   NIA   UnitedHealth Care Insurance Company   Ownership   Duncan Printing Services, LLC   Duncan Printing Serv			1
Dublin Surgery Center, LLC OH NIA SCA-Dublin, LLČ Ownership, 56.000 UnitedHealth Group Incorporat Duncan Printing Services, LLC SC. NIA UnitedHealthcare Insurance Company Ownership, 100.000 UnitedHealth Group Incorporat Ownership, 59-3625966 DWIC of Tampa Bay, Inc. FL NIA MedExpress Development, LLC Ownership, 100.000 UnitedHealth Group Incorporat DWIC of Tampa Bay, Inc. FL NIA MedExpress Development, LLC Ownership, 100.000 UnitedHealth Group Incorporat Ownership, 100.000 UnitedHealth Group Incorporat DWIC ownership, 100.000 UnitedHealth Group Incorporat DWIC ownership, 100.000 UnitedHealth Group Incorporat Ownership, 100.000 UnitedHealth Group Incorporat DWIC ownership, 100.000 UnitedHealth GWIC o			1
Duncan Printing Services, LLC SC. NIA UnitedHeal thcare Insurance Company Ownership. 100.000 UnitedHeal th Group Incorporat DWIC of Tampa Bay, Inc. FL. NIA MedExpress Development, LLC Ownership. 100.000 UnitedHeal th Group Incorporat DWIC of Tampa Bay, Inc. FL. NIA MedExpress Development, LLC Ownership. 100.000 UnitedHeal th Group Incorporat DWIC of Tampa Bay, Inc. FL. NIA West Coast Endoscopy Holdings, LLC Ownership. 100.000 UnitedHeal th Group Incorporat DWIC of Tampa Bay, Inc. FL. NIA West Coast Endoscopy Holdings, LLC Ownership. 100.000 UnitedHeal th Group Incorporat DWIC of Tampa Bay, Inc. FL. NIA West Coast Endoscopy Holdings, LLC Ownership. 100.000 UnitedHeal th Group Incorporat DWIC of Tampa Bay, Inc. FL. NIA West Coast Endoscopy Holdings, LLC Ownership. 100.000 UnitedHeal th Group Incorporat DWIC ownership. 100.000			1
DWIC of Tampa Bay, Inc. FL NIA MedExpress Development, LLC Ownership. 100.000 UnitedHealth Group Incorporat Description of Tampa Bay, Inc. FL NIA MedExpress Development, LLC Ownership. 100.000 UnitedHealth Group Incorporat Description			
E Street Endoscopy, LLC FL NIA West Coast Endoscopy Holdings, LLC Ownership, 51.000 UnitedHealth Group Incorporat DE NIA Specialty Benefits, LLC Ownership, 100.000 UnitedHealth Group Incorporat Ownership, 100.000 UnitedHealth Group Incorporat DE NIA Specialty Benefits, LLC Ownership, 100.000 UnitedHealth Group Incorporat DE NIA Specialty Benefits, LLC Ownership, 100.000 UnitedHealth Group Incorporat DE NIA Symptocology Incorporat DE NIA Surgical Care Affiliates, LLC Ownership, 100.000 UnitedHealth Group Incorporat DE NIA Surgical Care Affiliates, LLC Ownership, 100.000 UnitedHealth Group Incorporat DE NIA Surgical Care Affiliates, LLC Ownership, 100.000 UnitedHealth Group Incorporat DE NIA Surgical Care Affiliates, LLC Ownership, 100.000 UnitedHealth Group Incorporat DE NIA OptumInsight, Inc. Ownership, 100.000 UnitedHealth Group Incorporat Amil Assistência Médica Internacional S.A.  D0000 98-1339173 Elual Participações S.A. BRA NIA Ownership, 60.000 UnitedHealth Group Incorporat			
Ear Professionals International Corporation DE NIA Specialty Benefits, LLC Ownership 100.000 UnitedHealth Group Incorporat NIA Specialty Benefits, LLC Ownership 51.000 UnitedHealth Group Incorporat DE NIA Surgical Care Affiliates, LLC Ownership 100.000 UnitedHealth Group Incorporat DE NIA Surgical Care Affiliates, LLC Ownership 100.000 UnitedHealth Group Incorporat DE NIA OptumInsight, Inc. Ownership 100.000 UnitedHealth Group Incorporat NIA Surgical Care Affiliates, LLC Ownership 100.000 UnitedHealth Group Incorporat NIA Six			1
East Brunswick Surgery Center, LLC NJ. NIA ASC Holdings of New Jersey, LLC Ownership. 51.000 UnitedHealth Group Incorporat 0,0000 71-0923682 eCode Solutions, LLC DE. NIA Surgical Care Affiliates, LLC Ownership. 100.000 UnitedHealth Group Incorporat NIA Surgical Care Affiliates, LLC Ownership. 100.000 UnitedHealth Group Incorporat NIA Systems, Inc. DE. NIA OptumInsight, Inc. Ownership. 100.000 UnitedHealth Group Incorporat NIA Sistência Médica Internacional S.A.  D0000 98-1339173 Elual Participações S.A. BRA. NIA Ownership. 60.000 UnitedHealth Group Incorporat			
			1
Amil Assistència Médica Internacional S.A.			
ביווח – דוולו בסמ תב מבו זו למס וומאלו ומו מבי			
D0000   SP 1539173   Eluar in tripaques 3 pm.   Ni A. SCA-Emmaus Holdings, LLC   Ownership   D.000   UnitedHealth Group Incorporation   D0000   D00000   D0000   D0000   D0000   D0000   D0000   D00000   D0000   D0000   D0000   D00000   D0000			4

				PA		4 - DE I AI	L OF INSURANCE	, <b>–</b> [	JOLL	ING COMPANT	SISIEW				
1	2	3	4	5	6	7	8	9	10	11	12	13	14	15	16
	_				-			_			Type	If			
											of Control	Control			
											(Ownership,	is		Is an	
						Name of Constition			Dalatian			_			
						Name of Securities		<b>D</b>	Relation-		Board,	Owner-		SCA	
						Exchange		Domi-	ship		Management,	ship		Filing	
		NAIC				if Publicly Traded	Names of	ciliary	to		Attorney-in-Fact,	Provide		Re-	
Group		Company	ID	Federal		(U.S. or	Parent, Subsidiaries	Loca-	Reporting	Directly Controlled by	Influence,	Percen-	Ultimate Controlling	quired?	
Code	Group Name	Code	Number	RSSD	CIK	International)	Or Affiliates	tion	Entity	(Name of Entity/Person)	Other)	tage	Entity(ies)/Person(s)	(Y/N)	*
										North American Medical Management					
		00000					Empire Physician Management Company, LLC	CA	NI A	California, Inc.	Ownership	100.000	. UnitedHealth Group Incorporated		
		00000					Empremédica S. A	PER	NI A	Banmédica S.A.	Ownership	100.000	_UnitedHealth Group Incorporated		1
		00000	47-3495605				Endoscopy Center Affiliates, Inc.	DE	NI A	National Surgery Centers, LLC	Ownership	100.000	. UnitedHealth Group Incorporated		
		00000					EP Campus I, LLC	DE	NI A	UnitedHealthcare Insurance Company	Ownership	100.000	UnitedHealth Group Incorporated		
							Esho — Empresa de Serviços Hospitalares S.A.			Amil Assistência Médica Internacional S.A.					
		00000	98-1111172					BRA	NI A		Ownership	99.630	UnitedHealth Group Incorporated		12
							Etho — Empresa de Tecnologia Hospitalar Ltda.			Amil Assistência Médica Internacional S.A.					
		00000	98-1122399					BRA	NIA		Ownership	90.061	UnitedHealth Group Incorporated	.	2
		00000	86-0964571				Evercare Collaborative Solutions, Inc	DE	NI A	Ovations, Inc.	Ownership	100.000	. UnitedHealth Group Incorporated	.	
										Esho — Empresa de Serviços Hospitalares					
		00000	98-1111239				Excellion Serviços Biomédicos Ltda	BRA	NI A	S.A	Ownership	100.000	UnitedHealth Group Incorporated		
										Cemed Care - Empresa de Atendimento Clínico	)				
		00000	98-1111239				Excellion Serviços Biomédicos Ltda	BRA	NI A	Geral Ltda.	Ownership	0.000	UnitedHealth Group Incorporated		
		00000	11-3669765				Executive Health Resources, Inc.	PA	NI A	OptumInsight, Inc.	Ownership	100.000	UnitedHealth Group Incorporated		
		00000	30-0701899				Executive Surgery Center, LLC	TX	NI A	SCA-Houston Executive, LLC	Ownership	55.000	UnitedHealth Group Incorporated		1
										UnitedHealthcare Global Medical (UK)					
		00000	98-1259260				Exploration for Mine Clearance LLC	IRQ	NI A	Limited	Ownership	100.000	_ UnitedHealth Group Incorporated		
		00000	88-0223385				Family Health Care Services	NV	NI A	Sierra Health Services, Inc	Ownership	100.000	UnitedHealth Group Incorporated		
		00000	88-0257036				Family Home Hospice, Inc.	NV	NIA	Sierra Health Services, Inc.	Ownership	100.000	_ UnitedHealth Group Incorporated		
		00000					FIRST COAST ORTHOPEDIC CENTER, LLC	DE	NI A	SCA-First Coast, LLC	Ownership	0.000	UnitedHealth Group Incorporated		1
		00000	62-1551098				Florence Surgery Center, L.P.	AL	NIA	SCA-Florence, LLC	Ownership	50.000	UnitedHealth Group Incorporated		13
		00000	32-0432993				Florida MedTrans Network LLC	FL	NI A	Florida MedTrans Network MSO LLC	Ownership	100.000	UnitedHealth Group Incorporated		
		00000	36-4778512				Florida MedTrans Network MSO LLC	FL	NIA	National MedTrans, LLC	Ownership	100.000	UnitedHealth Group Incorporated		
		00000	35-2456267				FMG Holdings, LLC	DE	NI A	UnitedHealth Group Incorporated	Ownership	100.000	UnitedHealth Group Incorporated		
		00000	86-0908902				For Health of Arizona, Inc.	AZ	NIA	For Health, Inc.	Ownership	100.000	UnitedHealth Group Incorporated		
		00000	33-0766617				For Health, Inc.	DE	NI A	Inspiris, Inc.	Ownership	100.000	UnitedHealth Group Incorporated		
		00000					Fortify Technologies Asia, LLC	PHL	NIA	Savvysherpa, LLC	Ownership	99.000	UnitedHealth Group Incorporated		
		00000	27-0695411				Fortify Technologies, LLC	MN	NI A	Savvysherpa, LLC	Ownership	100.000	. UnitedHealth Group Incorporated		
		00000	20-3412606				Franklin Surgical Center, LLC	NJ	NI A	SCA-Franklin, LLC	Ownership	55.000	UnitedHealth Group Incorporated		1
		00000					Freeway Surgicenter of Houston, LLC	TX	NI A	SCA-Freeway Holdings, LLC UnitedHealthcare Global Medical (UK)	Ownership	59.322	UnitedHealth Group Incorporated		d
		00000	98-1172769				Frontier Medex Tanzania Limited	TZA	NIA	Limited	Ownership	99.000			
		00000	98-1172769				Frontier Medex Tanzania Limited	TZA	NIA	FrontierMEDEX Limited	Owner Strip				
		00000	68-0679514				Frontier Medex Tanzania Limited	DE	NIA	FMG Holdings, LLC	Ownership	1.000	UnitedHealth Group Incorporated UnitedHealth Group Incorporated	-	·
		00000	45-5339512				FrontierMEDEX Government Services, LLC	DE	NIA	FMG Holdings, LLC	Ownership	100.000	UnitedHealth Group Incorporated	-	
			70-000012				TIOTETOTICE MEDIA GOVERNMENT SELVICES, LLC	UL	NI /	UnitedHealthcare Global Medical (UK)	omici silip			-	
		00000	98-1147103				FrontierMEDEX Kenya Limited	KEN	NIA	Limited	Ownership	99.900	UnitedHealth Group Incorporated		
			98-1147103				FrontierMEDEX Kenya Limited	KEN	NIA	UnitedHealthcare International I B.V	Ownership	0.100	UnitedHealth Group Incorporated		1
										UnitedHealthcare Global Medical (UK)					
		00000	98-1101521				FrontierMEDEX Limited	IRQ	NIA	Limited	Ownership	100.000	UnitedHealth Group Incorporated		
		00000	33-1219808				FrontierMEDEX US. Inc.	DE	NIA	FMG Holdings, LLC	Ownership	100.000	UnitedHealth Group Incorporated		
		00000	52-2230470				FrontierMEDEX. Inc.	MN	NIA	FrontierMEDEX US. Inc.	Ownership	100.000	UnitedHealth Group Incorporated		1
		00000					Fundación Banmédica	CHL	NIA	Banmédica S.A.	Ownership	100.000	UnitedHealth Group Incorporated		
		00000	63-0833765				Gadsden Surgery Center, LLC	DE	NIA	SC Affiliates, LLC	Ownership.	100.000	UnitedHealth Group Incorporated		1
		00000	62-1488653				Gadsden Surgery Center, Ltd.	AL	NIA	Gadsden Surgery Center, LLC	Ownership	51.000	UnitedHealth Group Incorporated		14
		00000	62-1600268				Gainesville Surgery Center, L.P.	TN	NIA	SCA-Northeast Georgia Health, LLC	Ownership	51.000	UnitedHealth Group Incorporated		15
		00000					Gainesville Surgery Properties, LLC	NH	NIA	Gainesville Surgery Center, L.P.	Ownership	100.000	UnitedHealth Group Incorporated		
		00000	37-0920164				gethealthinsurance.com Agency Inc.	IN	NIA	Golden Rule Financial Corporation	Ownership	100.000	UnitedHealth Group Incorporated		
		00000	65-1025514				Gladiolus Surgery Center, LLC	FL	NIA	SCA-Gladiolus, LLC	Ownership	50.000			1
		00000	33-0595220				Glenwood Surgical Center, L.P.	CO	NIA	Glenwood-SC, Inc.	Ownership	52.270	UnitedHealth Group Incorporated		5
		00000	62-1601450				Glenwood-SC, Inc.	TN	NI A	SC Affiliates, LLC	Ownership	100.000	UnitedHealth Group Incorporated		
		00000	20-3420886				Golden Outlook, Inc.	CA	NIA	Collaborative Care Holdings, LLC	Ownership	100.000	UnitedHealth Group Incorporated		
			37-0855360				Golden Rule Financial Corporation	DE	NI A	UnitedHealth Group Incorporated	Ownership	100.000	UnitedHealth Group Incorporated		

						~ - <b>DL</b> IAI	L OF INSURANCE	<i>-</i>	IOLD						
1	2	3	4	5	6	7	8	9	10	11	12	13	14	15	16
	<del>-</del>	-			_			_			Type	If			
											of Control	Control			ı
											(Ownership,	is		ls an	ı
						Name of Securities			Relation-		Board,	Owner-		SCA	i l
						Exchange		Domi-	ship		Management,	ship		Filina	i l
		NAIC				if Publicly Traded	Names of	-	to		Attorney-in-Fact,	Provide		Re-	i l
Croun			ID	Fodoral				ciliary		Directly Controlled by		Percen-	Liltimate Centralling		i l
Group	O No	Company		Federal RSSD	Olle	(U.S. or International)	Parent, Subsidiaries Or Affiliates	Loca-	Reporting	Directly Controlled by	Influence, Other)		Ultimate Controlling	quired?	
Code	Group Name	Code	Number		CIK	international)		tion	Entity	(Name of Entity/Person)	,	tage	Entity(ies)/Person(s)	(Y/N)	
0707	UnitedHealth Group Incorporated	62286	37-6028756 33-0529450	3057283			Golden Rule Insurance Company	IN	IA NIA	Golden Rule Financial Corporation	Ownership	100.000	UnitedHealth Group Incorporated		40
		00000	33-0529450				Golden Triangle Surgicenter, L.P.	CA	NIA	Surgery Centers-West Holdings, LLC SCA-Grants Pass, LLC	Ownership	71.000	UnitedHealth Group Incorporated		16
		00000	01-0619096				GRANTS PASS SURGERY CENTER, LLC	FL	NIA	SCA-Grove Place, LLC	Ownership	52.580	UnitedHealth Group Incorporated UnitedHealth Group Incorporated		5
		00000	98-0213198				H&W Indemnity (SPC), Ltd.	CYM	NIA	UnitedHealth Group Incorporated	Ownership	100.000	UnitedHealth Group Incorporated		
		00000	26-1227494				H.I. Investments Holding Company, LLC	DE	NIA	Health Inventures, LLC	Ownership.	100.000	UnitedHealth Group Incorporated		
0707	UnitedHealth Group Incorporated	79480	35-1279304				Harken Health Insurance Company	WI	IA	UnitedHealthcare, Inc.	Ownership	100.000	UnitedHealth Group Incorporated		
	on touriour thronoup monporatou	00000	20-5944768				Health Inventures Employment Solutions, LLC	DE	NIA	Health Inventures, LLC	Ownership	100.000	UnitedHealth Group Incorporated		i
		00000	04-3723090				Health Inventures, LLC	DE	NIA	SC Affiliates, LLC	Ownership	100.000	UnitedHealth Group Incorporated		
		00000	98-0153069				Health Net Services (Cayman) PIC	CYM	NI A	Oxford Health Plans LLC	Ownership	100.000	UnitedHealth Group Incorporated		
0707	UnitedHealth Group Incorporated	96342	88-0201035				Health Plan of Nevada, Inc.	NV	IA	Sierra Health Services, Inc.	Ownership	100.000	UnitedHealth Group Incorporated		
		00000	95-4763349				HealthAllies, Inc.	DE	NIA	OptumHealth Holdings, LLC	Ownership	100.000	UnitedHealth Group Incorporated		
		00000	77-0693060	.			Healthcare Solutions, Inc.	DE	NI A	OptumRx Administrative Services, LLC	Ownership	100.000	UnitedHealth Group Incorporated		,
		00000					HealthFirst IPA, Inc.	CO	NI A	New West Physicians, Inc.	Ownership	100.000	UnitedHealth Group Incorporated		
		00000					Help S.A	CHL	NI A	Banmédica S.A.	Ownership	100.000	UnitedHealth Group Incorporated		ıl
		00000					Help S.A.	<u>C</u> HL	NI A	Saden S.A.	Ownership	0.000	UnitedHealth Group Incorporated		
		0000Ω					Help Service S.A.	CHL	NI A	Banmédica S.A.	Ownership	100.000	UnitedHealth Group Incorporated		i
		00000					Help Service S.A.	CHL	NI A	Saden S.A.	Ownership	0.000	UnitedHealth Group Incorporated		
		00000	84-1472832				Highlands Ranch Healthcare, LLC	CO	NI A	Urgent Care MSO, LLC	Ownership	100.000	UnitedHealth Group Incorporated		<sub>}</sub>
		00000					Home Medical S.A.	CHL	NIA	Help S.A.	Ownership	99.998	UnitedHealth Group Incorporated		
		00000	00 0040070				Home Medical S.A.	CHL	NI A	Saden S.A.	Ownership	0.002	UnitedHealth Group Incorporated		(
		00000	20-8910978				Hospice Inspiris Holdings, Inc.	TN	NI A	Inspiris, Inc.	Ownership	100.000	UnitedHealth Group Incorporated		
		00000	98-1286038				Hospitais Associados de Pernambuco Ltda	BRA	NIA	Esho — Empresa de Serviços Hospitalares	Ownership.	90.000	UnitedHealth Group Incorporated		١ ،
		00000	90-1200030				nospitais Associados de Pernambuco Lida	DNA	NI A	Amil Assistência Médica Internacional S.A.	Owner Strip	90.000	Onitedhearth Group Incorporated		4
		00000	98-1111920				Hospital Alvorada de Taguatinga Ltda.	BRA	NIA	Amili Assistencia medica internacional 5.4.	Ownership	85.040	UnitedHealth Group Incorporated		i l
			98-1111920				Hospital Alvorada de Taguatinga Etda.	BRA	NIA	Bosque Medical Center Ltda.	Ownership.	9.900	UnitedHealth Group Incorporated		
			98-1111920				Hospital Alvorada de Taguatinga Etda.	BRA	NIA	Hospital Samaritano de São Paulo Ltda.	Ownership	5.060	UnitedHealth Group Incorporated		
			98-1389272				Hospital Ana Costa S.A.	BRA	NIA	Plano de Saúde Ana Costa Ltda.	Ownership	57.412	UnitedHealth Group Incorporated		2
			98-1389272				Hospital Ana Costa S.A.	BRA	NIA	Hospital Alvorada de Taguatinga Ltda.	Ownership	33.369	UnitedHealth Group Incorporated		2
										Esho — Empresa de Serviços Hospitalares					
		00000	98-1310065				Hospital de Clínicas de Jacarepaguá Ltda	BRA	NI A	S.A	Ownership	100.000	UnitedHealth Group Incorporated		il
										Cemed Care - Empresa de Atendimento Clínico	·				ı
		00000	98-1310065				Hospital de Clínicas de Jacarepaguá Ltda	BRA	NI A	Geral Ltda.	Ownership	0.000	UnitedHealth Group Incorporated		ıl
				1						Esho — Empresa de Serviços Hospitalares					, ,
		00000	98-1328324	.			Hospital Samaritano de São Paulo Ltda	BRA	NI A	S.A	Ownership	100.000	UnitedHealth Group Incorporated		<sub>t</sub>
		00000	98-1328324				Hospital Samaritano de São Paulo Ltda	BRA	NI A	Amico Saúde Ltda.	Ownership	0.000	UnitedHealth Group Incorporated		
		00000	98-1332673	-			Hospital Santa Helena S.A.	BRA	NI A	Elual Participações S.A	Ownership	65.210	UnitedHealth Group Incorporated		2
				1						Esho — Empresa de Serviços Hospitalares					, , !
		00000	98-1332673	-	0001441700		Hospital Santa Helena S.A.	BRA	NI A	S.A	Ownership	33.600	UnitedHealth Group Incorporated		2
		00000	26-2912304		0001441730		Humedica, Inc.	DE	NI A	United HealthCare Services, Inc.	Ownership	100.000	UnitedHealth Group Incorporated		·
		00000	36-4331825 98-1106075	-			Hygeia Corporation	DE CAN	NI A NI A	UnitedHealth International, Inc UnitedHealth Group International L.P	Ownership	100.000	UnitedHealth Group Incorporated UnitedHealth Group Incorporated		<sub>[</sub>
		00000	30-11000/5				Hygeia Corporation   Hillinois Independent Care Network   Hillinois Independent Car	CAN	NIA NIA	Surgical Care Affiliates, LLC	Ownership	100.000	UnitedHealth Group Incorporated		
		00000					Imed Star — Serviços de Desempenho	UA	NI A	Optum Health & Technology Serviços do	Owner SITP		on teunearth Group incorporated		·
		00000					Organizacional Ltda.	BRA	NIA	Brasil Ltda.	Ownership	100.000	UnitedHealth Group Incorporated		, !
		00000					Imed Star — Serviços de Desempenho	אווע	INI M	DIASII ELUA	οπιοι σιτρ		om tourearth Group moorporated		
		00000					Organizacional Ltda.	BRA	NIA	UHG Brasil Participações S.A	Ownership	0.000	UnitedHealth Group Incorporated		, 1
			20-4351923				Impel Consulting Experts, L.L.C.	TX	NIA	Impel Management Services, L.L.C.	Ownership	100.000	UnitedHealth Group Incorporated		
		00000	75-2574317	]			Impel Management Services, L.L.C.	TX	NIA	USMD Holdings, Inc.	Ownership	100.000	UnitedHealth Group Incorporated		
		00000	62-1484043				Indian River Surgery Center, Ltd.	FL	NIA	Surgery Center of Vero Beach, Inc.	Ownership	59.000	UnitedHealth Group Incorporated		17
		00000	26-0711388				Indian River Surgery Properties, LLC	FL	NI A	Surgery Center of Vero Beach, Inc.	Ownership	100.000	UnitedHealth Group Incorporated		
			45-4132005				Indiana Care Organization, LLC	IN	NI A	AHN Target Holdings, LLC	Ownership	100.000	UnitedHealth Group Incorporated		
		00000	62-1641102	.			Ingram & Associates, LLC	TN	NI A	Optum360, LLC	Ownership	100.000	UnitedHealth Group Incorporated		

1	2	_	1												
		3	4	5	6	7	8	9	10	11	12	13	14	15	16
		_	-			•					Type	If			'-
											of Control	Control			
											(Ownership,	is		ls an	
						Name of Securities			Relation-		Board,	Owner-		SCA	
						Exchange		Domi-	ship		Management,	ship		Filing	
		NAIC					Names of	-	- 1			Provide		Re-	
0			ın	Ca danal		if Publicly Traded	Names of	ciliary	to	Discosti - Construito di bere	Attorney-in-Fact,		Lillian ata Cantanilia a		
Group	O a Name	Company	ID	Federal	Olle	(U.S. or	Parent, Subsidiaries	Loca-	Reporting	Directly Controlled by	Influence,	Percen-	Ultimate Controlling	quired?	
Code	Group Name	Code	Number	RSSD	CIK	International)	Or Affiliates	tion	Entity	(Name of Entity/Person)	Other)	tage	Entity(ies)/Person(s)	(Y/N)	
		00000	33-0018673				Inland Surgery Center, L.P.	CA	NIA	Redlands Ambulatory Surgery Center	Ownership	51.000	UnitedHealth Group Incorporated		18
		00000					Inmobiliaria Apoquindo 3001 S.A.	CHL	NI A	Inmobiliaria Apoquindo S.A	Ownership	99.999	UnitedHealth Group Incorporated		
		00000					Inmobiliaria Apoquindo 3001 S.A.	CHL	NIA NIA	Vida Tres Internacional S.A.	Ownership	0.001	UnitedHealth Group Incorporated		
		00000					Inmobiliaria Apoquindo 3600 Ltda.	CHL		Banmédica S.A.	Ownership	99.700	UnitedHealth Group Incorporated		
		00000					Inmobiliaria Apoquindo 3600 Ltda.	CHL	NIA	Inmobiliaria Apoquindo 3001 S.A	Ownership	0.300	UnitedHealth Group Incorporated		
		00000					Inmobiliaria Apoquindo S.A.	CHL	NIA	Saden S.A.	Ownership	0.000	UnitedHealth Group Incorporated		
		00000							NIA	Banmédica S.A.	Ownership.	99.433	UnitedHealth Group Incorporated		19
		00000					Inmobiliaria Clínica Santa María S.A Inmobiliaria e Inversiones Alameda S.A.	CHL	NIA	Banmédica S.A.	Ownership	99.433	UnitedHealth Group Incorporated UnitedHealth Group Incorporated		19
		00000	1				Inmobiliaria e Inversiones Alameda S.A		NIA	Saden S.A.	Ownership.	0.020	UnitedHealth Group Incorporated		1
		00000	1				Inmobiliaria Viñamed Ltda.	CHL	NI A	Administradora Médica Centromed S.A.	Ownership	99.900	UnitedHealth Group Incorporated		2
		00000	47-5640889				INOV8 Surgical at Memorial City, LLC	OR	NIA	Memorial City Partners, LLC	Ownership.	100.000	UnitedHealth Group Incorporated		1
		00000	88-0482274				inPharmative. Inc.	NV	NIA	OptumRx Health Solutions, LLC	Ownership	100.000	UnitedHealth Group Incorporated		
		00000	13-4138668				INSPIRIS of New York IPA, Inc.	NY	NIA	Inspiris, Inc.	Ownership	100.000	UnitedHealth Group Incorporated		1
		00000	13-4138665				INSPIRIS of New York Management, Inc.	NY	NIA	Inspiris, Inc.	Ownership	100.000	UnitedHealth Group Incorporated		1
		00000	26-2885572				INSPIRIS of Texas Physician Group	TX	NIA	Optum Care Services Company	Ownership.	100.000	UnitedHealth Group Incorporated		1
		00000	33-0766366				Inspiris. Inc.	DE	NI A	Collaborative Care Holdings, LLC	Ownership	_100.000	UnitedHealth Group Incorporated		1
		00000					Inversiones Clínicas Santa María S.A.	CHL	NI A	Banmédica S.A.	Ownership	100.000	UnitedHealth Group Incorporated		
		00000					Inversiones Clínicas Santa María S.A.	CHL	NI A	Clínica Dávila y Servicios Médicos S.A	Ownership	0.000	UnitedHealth Group Incorporated		
		00000					Isapre Banmédica S.A.	CHL	NI A	Banmédica S.A.	Ownership	100.000	UnitedHealth Group Incorporated		
		00000					Isapre Banmédica S.A.	CHL	NI A	Clínica Dávila y Servicios Médicos S.A	Ownership	0.000	UnitedHealth Group Incorporated		
		00000					Isapre Vida Tres S.A.	CHL	NI A	Banmédica S.A.	Ownership	100.000	UnitedHealth Group Incorporated		
		00000					Isapre Vida Tres S.A	CHL	NI A	Clínica Dávila y Servicios Médicos S.A	Ownership	0.000	UnitedHealth Group Incorporated		
		00000	74-2544709				Joliet Surgery Center Limited Partnership	NC	NI A	Surgicare of Joliet, Inc.	Ownership	54.031	UnitedHealth Group Incorporated		5
		00000					Laboratorio ROE S.A.	PER	NI A	Pacífico S.A. Entidad Prestadora de Salud.	Ownership	99.990	UnitedHealth Group Incorporated		1
		00000					Laboratorios Médicos Amed Quilpué S.A	CHL	NI A	Centromed Quilpué S.A.	Ownership	99.900	UnitedHealth Group Incorporated		1
		00000					Liberty Anesthesia Services, LLC	MI	NI A	Winchester Endoscopy, LLC	Ownership	100.000	UnitedHealth Group Incorporated		
							Lifeprint Accountable Care Organization, LLC								
		00000	32-0409538					DE	NI A	Collaborative Care Holdings, LLC	Ownership	100.000	UnitedHealth Group Incorporated		
		00000	45-3143218				Lifeprint East, Inc.	DE	NI A	Collaborative Care Holdings, LLC	Ownership	100.000	UnitedHealth Group Incorporated		
			27-2309024				LifePrint Health, Inc.	DE	NI A	Collaborative Care Holdings, LLC	Ownership	100.000	UnitedHealth Group Incorporated		
		00000	39-1974851				Logistics Health, Inc.	WI	NI A	OptumHealth Holdings, LLC	Ownership	100.000	UnitedHealth Group Incorporated		
		00000	00 4007000				Lotten-Eyes Oftalmologia Clinica e Cirurgica	DDA	NIA			400.000			
		00000	98-1337963				Ltda.	BRA	NI A	Hospital Alvorada de Taguatinga Ltda.	Ownership	100.000	UnitedHealth Group Incorporated		
		00000	98-1337963				Lotten-Eyes Oftalmologia Clinica e Cirurgica Ltda.	BRA	NIA	Esho — Empresa de Serviços Hospitalares	Ownership	0.000	UnitedHealth Group Incorporated		1
			62-1179566				Louisville S.C., Ltd.	KY		Surgery Center of Louisville, LLC	Ownership.	51.000			20
			62-1179538				Louisville-SC Properties, Inc.	KY	NIA	SC Affiliates. LLC	Ownership	100.000	UnitedHealth Group Incorporated UnitedHealth Group Incorporated		20
		00000	02-11/9000				Loyola Ambulatory Surgery Center at Oakbrook,		N1 A	OU ATTITIATES, LLU	Owner 2011 P	100.000	on techearth group incorporated		1
		00000	36-4119519				Inc	IL	NIA	ASC Network, LLC	Ownership	100.000	UnitedHealth Group Incorporated		1
			98-1137620				Lusíadas - Parcerias Cascais, S.A.	PRT	NI A	Lusíadas. SGPS. S.A.	Ownership	100.000	UnitedHealth Group Incorporated		1
			98-1139095				Lusíadas A.C.E.	PRT	NIA	Lusíadas, SGPS, S.A.	Ownership	55.000	UnitedHealth Group Incorporated		1
			98-1139095				Lusíadas A.C.E.	PRT	NIA	Lusíadas, S.A.	Ownership.	20.000	UnitedHealth Group Incorporated		1
			98-1139095				Lusíadas A.C.E.	PRT	NIA	CLISA — Clínica de Santo António, S.A	Ownership	10.000	UnitedHealth Group Incorporated		1
			98-1139095				Lusíadas A.C.E.	PRT	NIA	Lusíadas - Parcerias Cascais, S.A.	Ownership	10.000	UnitedHealth Group Incorporated		1
										Clínica Médico Cirúrgica de Santa Tecla.					1
		00000	98-1139095				Lusí adas A.C.E.	PRT	NIA	S.A.	Ownership	5.000	UnitedHealth Group Incorporated		
		00000	98-1139089				Lusíadas, S.A.	PRT	NI A	Lusíadas, SGPS, S.A.	Ownership	100.000	UnitedHealth Group Incorporated		
		00000	98-1138570				Lusíadas, SGPS, S.A.	PRT	NIA	Amil International	Ownership	100.000	UnitedHealth Group Incorporated		
		00000	52-2129787				MAMSI Insurance Resources, LLC	MD	NI A	OneNet PPO, LLC	Ownership	100.000	UnitedHealth Group Incorporated		
0707 Ui	nitedHealth Group Incorporated	60321	52-1803283				MAMSI Life and Health Insurance Company	MD	IA	United HealthCare Services, Inc.	Ownership.	100.000	UnitedHealth Group Incorporated		
		0000Q	14-1782475				Managed Physical Network, Inc.	NY	NI A	OptumHealth Care Solutions, LLC	Ownership	100.000	UnitedHealth Group Incorporated		
		00000	20-2880404				March Holdings, Inc.	CA	NIA	Specialty Benefits, LLC	Ownership	100.000	UnitedHealth Group Incorporated		
		00000	20-3042852				March Vision Care, Inc.	CA	NIA	March Holdings, Inc.	Ownership	100.000	UnitedHealth Group Incorporated		<u> </u>

Name of Securities   Name of					PA		A - DE I AI	L OF INSURANCE		JOLL	ING COMPANT	9191EIVI				
Name of Securities   Exchange   Period   Control (Control (Contr	1	2	3	4	5	6	7	8	9	10	11	12	13	14	15	16
Control   Cont												Type	If			
Name												of Control	Control			
No.												(Ownership,	is		ls an	
Column   C							Name of Securities			Relation-		Board,	Owner-		SCA	
Compan   Name							Exchange		Domi-	ship		Management,	ship		Filing	
Coole   Munther   Coole   Mu			NAIC				if Publicly Traded	Names of	ciliary	to		Attorney-in-Fact,	Provide		Re-	
War   Second   War   W	Group		Company	ID	Federal		(U.S. or	Parent, Subsidiaries	Loca-	Reporting	Directly Controlled by	Influence,	Percen-	Ultimate Controlling	quired?	
1970   1970	Code	Group Name			RSSD	CIK	International)								(Y/N)	*
Section   Sect																
Miles				52-1456812					MD							1
March 1997   Principal   September   Company   Company				52-1401791					. DE							
March   Supplementary   Supp									LLCYM							5
20   10   10   10   10   10   10   10				62-1600267												21
Display   Disp			90000	102 1000207				motorizio dal goly deliteli, E.I.	110			omici sirip		on tearcartin droup meorporated		£1
Districted the Group Incorporated   98(8)   \$5 + 189(5)   \$   \$   \$   \$   \$   \$   \$   \$   \$			00000	42-1741594				MD Ops, Inc.	CA	NI A		Ownership.	100.000	UnitedHealth Group Incorporated		
Main   Interest   1 fab.   SRI, M. M.   M. Strail   Interest   1 fab.   SRI, M. M.   M. M.   M. Strail   Interest   1 fab.   SRI, M. M.   M. M	0707l	UnitedHealth Group Incorporated						MD-Individual Practice Association, Inc	MD					UnitedHealth Group Incorporated		
Mail   Income Not Using   Section			00000					ME AHS UC LLC	DE	NI A		Ownership	70.000	UnitedHealth Group Incorporated		2
Mail   Section   Mail   Section   Mail   Section   Mail   Section   Mail   Section   Mail				00 100					DE:				40	L		
MEZE Horsense Services, Inc.   JU.   N.   Front HeilEES, Inc.   Oncertain,   100.000   List Edward in Engine Development of the Services   List   Control   L																
Modipress Devilopment, LLD										1						·····
Modificate Surgerif Care Alabama, LU																
Mediprose Upper Care Name, Inc.   Mediprose Upper Care of Boyton Stack), LLD   May a Department Care of State of St																
MeEpres light far lev heighting, inc.   Methods the force of Seyroll Basis, inc.   Methods the force prospected of 1978																
Medigeness Urgan Care, Inc Ohio										NI A		Ownership	100.000			
Medical the frough incorporated   1275   275								MedExpress Urgent Care of Boynton Beach, LLC								
United the firm of proper tend   1275   20.399186				20-2545363												
United by 1																
Modical Hilf 6 S.A	10/1	Unitedmeaith Group Incorporated														
Medical Hilf S.A.				70 2000007						**********		- · · · · · · · · · · · · · · · · · · ·				
Description																
Description			00000	26-0636717				Medical Surgical Centers of America, Inc		NI A	ASC Network, LLC	Ownership	100.000			
Melbourne Surgery Center, LLC   GA   NIA   Surgical Care Partners of Melbourne, LLC   Ownership.   100,000   United that from Uncorporated   100,000   United that the forum Incorporated   100,000   United that t										NIA						
Memorial City Holdings, LLC						0001012564			DE							
Memorial City Partners, LLC				58-2101921												
																2
Memphis-SC, LLC											IMOV8 Surgical at Memorial City IIC					
Description																
				62-1590322				Memphis-SC, LLC	TN							
Metropolitan Medical Transportation IPA, LLC   NY   NIA   National MedTans, LLC   Ownership.   100.000   UnitedHealth Group Incorporated   NIAMI SURGERY CENTER, LLC   CA   NIA   Monarch Management Services, Inc.   Ownership.   100.000   UnitedHealth Group Incorporated   NIAMI SURGERY CENTER, LLC   DE   NIA   SCA-Doral, LLC   Ownership.   52.185   UnitedHealth Group Incorporated   NIAMI SURGERY CENTER, LLC   DE   NIA   Advocate-SCA Partners, LLC   Ownership.   55.1266   UnitedHealth Group Incorporated   NIAMI SURGERY CENTER, LLC   DE   NIA   Advocate-SCA Partners, LLC   Ownership.   55.1266   UnitedHealth Group Incorporated   NIAMI SURGERY CENTER, LLC   DE   NIA   Advocate-SCA Partners, LLC   Ownership.   55.1266   UnitedHealth Group Incorporated   NIAMI Surgicial Center Limited   NIAMI Surgicial Center Center   NIAMI Surgicial C				62-1590324				Memphis-SP, LLC	TN		Shelby Surgery Properties, Inc.			UnitedHealth Group Incorporated		
Description			00000	52-2303928					MD	NI A	SCA-Chevy Chase, LLC	Ownership	59.350	UnitedHealth Group Incorporated		1
MHC Real Estate Holdings, LLC								Metropolitan Medical Transportation IPA, LLC				l	400 00-	l		
MIAMI SURGERY CENTER, LLC								MIO D1 F-A-A- H-13:								
Midwest Center for Day Surgery, LLC IL NIA Advocate—SCA Partners, LLC Ownership 51.206 UnitedHealth Group Incorporated Mississippi Surgery Holdings, LLC DE NIA SCA Surgery Holdings, LLC Ownership 100.000 UnitedHealth Group Incorporated Mississippi Surgery Holdings, LLC DE NIA SCA Surgery Holdings, LLC Ownership 100.000 UnitedHealth Group Incorporated Mississippi Surgery Holdings, LLC Ownership 59.000 UnitedHealth Group Incorporated Ownership 100.000 UnitedHealth Group Incorporated Ownership				21-2252446												1
Mississippi Surgery Holdings, LLC   DE   NIA   SCA Surgery Holdings, LLC   Ownership   100.000   UnitedHealth Group Incorporated   Mississippi Surgery Holdings, LLC   Ownership   100.000   UnitedHealth Group Incorporated   Mississippi Surgery Holdings, LLC   Ownership   59.000   UnitedHealth Group Incorporated   Ownership   100.000   Ownershi																
Mississippi Surgical Center Limited   Mississippi Surgical Center Limited   Mississippi Surgery Holdings, LLC   Ownership				27-2439806				Mississippi Surgery Holdings, LLC			SCA Surgery Holdings, LLC					
Description											J. J. J. H. T. H. J.			The state of the s		
Modern Medical, Inc. OH NIA Healthcare Solutions, Inc. Ownership 100.000 UnitedHealth Group Incorporated 100.000 UnitedHealth								Partnership								22
									DE							ļ
Montgomery Surgery Center Limited Partnership																ļ
			00000	45-3142852						NI A	Collaborative Care Holdings, LLC	Ownership	100.000	UnitedHealth Group Incorporated		
			00000	EO 1401000				monigomery Surgery Center Limited Partnership		NI A	Maryland Ambulatory Contaca	Ownership	77 000	United Health Group Incom-		5
				22-1401808 81-1633765				MSLA Management LLC	.  UA							c
																23
											Esho — Empresa de Serviços Hospitalares			The state of the s		
			00000	98-1285432				Multiangio Ltda	BRA	NI A	S.A	Ownership	83.000	UnitedHealth Group Incorporated		2

				PA		A - DE I A	IL OF INSURANC	∕⊏ ſ	JOLL	ING COMPANT	SISIEIVI				
1	2	3	4	5	6	7	8	9	10	11	12	13	14	15	16
1	_		-	_		-					Type	If			
											of Control	Control			
											(Ownership,	is		Is an	
						Name of Securities			Relation-		Board,	Owner-		SCA	
						Exchange		Domi-	ship		Management,	ship		Filina	
		NAIC					Names of	-	- 1					5	
0		NAIC	ID			if Publicly Traded	Names of	ciliary	to	Discretic Constrained by	Attorney-in-Fact,	Provide	Lilting at a Countraliin a	Re-	
Group	O No	Company		Federal RSSD	Olle	(U.S. or	Parent, Subsidiaries Or Affiliates	Loca-	Reporting	Directly Controlled by	Influence,	Percen-	Ultimate Controlling	quired?	
Code	Group Name	Code	Number	RSSD	CIK	International)		tion	Entity	(Name of Entity/Person)	Other)	tage	Entity(ies)/Person(s)	(Y/N)	
		00000	20-4209261				Muskogee Surgical Investors, LLC	DE	NI A	Surgery Center of Muskogee, LLC	Ownership	51.000	UnitedHealth Group Incorporated		1
		00000	47-1935798				Mustang Razorback Holdings, Inc.	DE	NI A	OptumInsight, Inc.	Ownership	100.000	UnitedHealth Group Incorporated		
		00000	26-2564744 20-3236839				My Wellness Solutions, LLC	DE	NIA NIA	OptumHealth Care Solutions, LLC	Ownership	100.000	UnitedHealth Group Incorporated		
		00000	62-1468431				NAMM Holdings, Inc	DE	NIA	SC Affiliates, LLC	Ownership	100.000	UnitedHealth Group Incorporated		
		00000	47-2336925				National MedTrans, LLC	NY	NIA	Specialty Benefits, LLC	Ownership	100.000	UnitedHealth Group Incorporated UnitedHealth Group Incorporated		
0707	UnitedHealth Group Incorporated	95251	76-0196559				National Pacific Dental, Inc.	TX	IA	Dental Benefit Providers, Inc.	Ownership	100.000	UnitedHealth Group Incorporated		
10101	On teurearth droup incorporated	00000	36-3549627				National Surgery Centers, LLC	DE	NIA	Surgical Care Affiliates, LLC	Ownership.	100.000	UnitedHealth Group Incorporated		
		00000	68-0293690				National Surgery Centers-Santa Monica, LLC	DE	NIA	National Surgery Centers, LLC	Ownership	100.000	UnitedHealth Group Incorporated		
0707	UnitedHealth Group Incorporated	95123	65-0996107	1			Neighborhood Health Partnership, Inc.	FL	IA	UnitedHealthcare, Inc.	Ownership.	100.000	UnitedHealth Group Incorporated		
	on to a loar tir droup moor por a tou	00000	20-4755277				Netwerkes, LLC	TN	NIA	Payment Resolution Services, LLC	Ownership	100.000	UnitedHealth Group Incorporated		
0707	UnitedHealth Group Incorporated	95758	88-0228572	]			Nevada Pacific Dental	NV	IA	Dental Benefit Providers, Inc.	Ownership	100.000	UnitedHealth Group Incorporated		
		00000	84-1250135		1		New West Physicians, Inc.	CO	NI A.	Newton Holdings, LLC	Ownership	100.000	UnitedHealth Group Incorporated		
		00000	]				Newton Holdings, LLC	DE	NI A	Collaborative Care Holdings, LLC	Ownership.		UnitedHealth Group Incorporated		2
							North American Medical Management California,			g.,					
		00000	33-0673955				Inc.	TN	NI A	NAMM Holdings, Inc.	Ownership.	100.000	UnitedHealth Group Incorporated		
		00000	88-0245121				Northern Nevada Health Network, Inc.	NV	NI A	Sierra Health Services, Inc.	Ownership	100.000	UnitedHealth Group Incorporated		
		00000	63-1240726				Northern Rockies Surgery Center, L.P.	TN	NI A	Northern Rockies Surgicenter, Inc	Ownership	51.000	UnitedHealth Group Incorporated		24
		00000	81-0399251				Northern Rockies Surgicenter, Inc.	MT	NI A	National Surgery Centers, LLC	Ownership	100.000	UnitedHealth Group Incorporated		
		00000	37-1007387				Northwest Surgicare, LLC	DE	NI A	Surgery Center Holding, LLC	Ownership	100.000	UnitedHealth Group Incorporated		
		00000	75-2494046				Northwest Surgicare, Ltd	CA	NI A	Northwest Surgicare, LLC	Ownership	64.000	UnitedHealth Group Incorporated		5
		00000	. 56-1754480				NSC Fayetteville, LLC	DE	NI A	National Surgery Centers, LLC	Ownership	100.000	UnitedHealth Group Incorporated		
		00000	. 56-1775016	-			NSC Greensboro, LLC	DE	NI A	National Surgery Centers, LLC	Ownership	100.000	UnitedHealth Group Incorporated		
		00000	36-4210296				NSC Lancaster, LLC	DE	NI A	National Surgery Centers, LLC	Ownership	100.000	UnitedHealth Group Incorporated		
		00000	91-1553479				NSC Seattle, Inc.	WA	NI A	National Surgery Centers, LLC	Ownership	100.000	UnitedHealth Group Incorporated		
			33-0812824				NSC Upland, LLC	DE	NI A	National Surgery Centers, LLC	Ownership	100.000	UnitedHealth Group Incorporated		
		00000	46-5025690				NYSCA, LLC	NY	NI A	Surgical Care Affiliates, LLC	Ownership	100.000	UnitedHealth Group Incorporated		
		00000					Omesa S.A.	CHL	NI A	Vidaintegra S.A.	Ownership	99.990	UnitedHealth Group Incorporated		
		00000					Omesa S.A. Oncocare S.A.C.	CHL	NI A	Saden S.A.	Ownership	0.010	UnitedHealth Group Incorporated		
		00000	FO 0400700					PER	NIA	Pacífico S.A. Entidad Prestadora de Salud	Ownership	80.000	UnitedHealth Group Incorporated		1
0707	UnitedHealth Group Incorporated	00000 96940	52-2129786				OneNet PPO, LLC Optimum Choice, Inc.	MD	NI A	UnitedHealthcare Insurance Company United HealthCare Services, Inc.	Ownership	100.000	UnitedHealth Group Incorporated		
0707	Onitedhearth Group Incorporated	96940	52-1518174 47-0858534	3202702			Optum Bank. Inc.	UT	NIA	OptumHealth Financial Services, Inc.	Ownership	100.000	UnitedHealth Group Incorporated UnitedHealth Group Incorporated		
		00000	36-3437660	. 3202702			Optum Biometrics, Inc.	IL	NI A	OptumHealth Care Solutions, LLC	Ownership	100.000	UnitedHealth Group Incorporated		
		00000	26-0683057				Optum Brometrics, Inc.	TN	NIA	Inspiris. Inc.	Ownership	100.000	UnitedHealth Group Incorporated		
		00000	37-1782217		0001641013		Optum Clinics Holdings, Inc.	DE	NIA	Collaborative Care Holdings, LLC	Ownership	97.200	UnitedHealth Group Incorporated		2
		00000	38-3969193		10001041010		Optum Clinics Intermediate Holdings, Inc	DE	NIA	Optum Clinics Holdings, Inc.	Ownership	100.000	UnitedHealth Group Incorporated		
		00000					Optum Digital Health Holdings, LLC	DE	NI A	Consumer Wellness Solutions, Inc.	Ownership	100.000	UnitedHealth Group Incorporated		
		00000	98-1325466				Optum Finance (Ireland) Unlimited Company	IRL	NIA	Optum Services (Ireland) Limited	Ownership	100.000	UnitedHealth Group Incorporated		
							Optum Global Solutions (India) Private			Transfer of the same of the sa					
		00000	98-1103015				Limited	IND	NI A	Optum Global Solutions International B.V.	Ownership.	99.900	UnitedHealth Group Incorporated		
							Optum Global Solutions (India) Private								
		00000	98-1103015				Limited	IND	NI A	UnitedHealth International, Inc.	Ownership	0.100	UnitedHealth Group Incorporated		
		00000	98-1097776				Optum Global Solutions (Philippines), Inc	PHL	NI A	Optum Global Solutions International B.V.	Ownership	99.992	UnitedHealth Group Incorporated		3
		00000	98-1201187				Optum Global Solutions International B.V.	NLD	NI A	Optum Technology, Inc.	Ownership	100.000	UnitedHealth Group Incorporated		
		00000	04-3574101	.			Optum Government Solutions, Inc.	DE	NI A	OptumInsight, Inc.	Ownership	100.000	UnitedHealth Group Incorporated		
							Optum Health & Technology (Hong Kong) Limited	I							
		00000	l					HKG	NI A	OptumHealth International B.V.	Ownership	100.000	UnitedHealth Group Incorporated		
							Optum Health & Technology (India) Private		1						
		00000	98-1095799				Limited	IND	NI A	OptumHealth International B.V	Ownership	99.996	UnitedHealth Group Incorporated		
							Optum Health & Technology (India) Private		1						
		00000	98-1095799		· · · · · · · · · · · · · · · · · · ·		Limited	IND	NI A	United Behavioral Health	Ownership	0.004	UnitedHealth Group Incorporated		
					I		Optum Health & Technology (Singapore) Pte.		1						
		00000	98-1097886				Ltd.	SGP	NI A	OptumHealth International B.V	Ownership	100.000	UnitedHealth Group Incorporated		

				PA	KI 17	4 - DE I AI	L OF INSURANCE	, E I	JOLL	ING COMPANT	2121EM				
1	2	3	4	5	6	7	8	9	10	11	12	13	14	15	16
											Type	If			
											of Control	Control			
											(Ownership,	is		ls an	
						Name of Securities			Relation-		Board,	Owner-		SCA	
						Exchange		Domi-	ship		Management,	ship		Filina	
		NAIC				if Publicly Traded	Names of	ciliary	to		Attorney-in-Fact,	Provide		Re-	
Group		Company	ID	Federal		(U.S. or	Parent, Subsidiaries	Loca-	Reporting	Directly Controlled by	Influence.	Percen-	Ultimate Controlling	quired?	
Code	Group Name	Code	Number	RSSD	CIK	International)	Or Affiliates	tion	Entity	(Name of Entity/Person)	Other)	tage	Entity(ies)/Person(s)	(Y/N)	*
0000	Group Harrio	00000	98-1095879	TROOD	Oliv	international)	Optum Health & Technology (UK) Limited	GBR	NIA	Optum UK Solutions Group Limited	Ownership	100.000	UnitedHealth Group Incorporated	(1/14)	+
		00000	20-2149493				Optum Health & Technology (US), LLC	MO	NI A	OptumHealth Holdings, LLC	Ownership	100.000	UnitedHealth Group Incorporated		
							Optum Health & Technology Holdings (US), Inc.			, and the second					
		00000	43-1747235					MO	NI A	Optum, Inc	Ownership	100.000	UnitedHealth Group Incorporated		
							Optum Health & Technology Serviços do Brasil						i i		
		00000	98–1184561				Ltda.	BRA	NI A	Optum Global Solutions International B.V	Ownership	99.996	UnitedHealth Group Incorporated		
							Optum Health & Technology Serviços do Brasil								
		00000	98–1184561				Ltda.	BRA	NI A	OptumInsight, Inc.	Ownership	0.004	UnitedHealth Group Incorporated		
		00000	98-1276517				Optum Health and Technology FZ-LLC	ARE	NI A	Optum Global Solutions International B.V.	Ownership	100.000	UnitedHealth Group Incorporated		-
		00000	98-1097921				Ortim Health Canvines (Canada) Ltd	CAN	NIA	Optum Health & Technology Holdings (US),	Ownership	100.000	Illuitadida ith Cuara Incorpanata		
		00000	98-109/921				Optum Health Services (Canada) Ltd Optum Health Solutions (Australia) Pty Ltd	AUS	NIA	Optum UK Solutions Group Limited	Ownership	100.000	UnitedHealth Group Incorporated UnitedHealth Group Incorporated		
		00000	98-1406274				Optum Health Solutions (Australia) Pty Ltd	AUS	NIA	Optum UK Solutions Group Limited	Ownership	100.000	UnitedHealth Group Incorporated		4
		00000	58-2068880		0001460656		Optum Healthcare of Illinois, Inc.	GA	NIA	Optum Women's and Children's Health, LLC	Ownership.	100.000	UnitedHealth Group Incorporated		
		00000	20-0212381		0001400000		Optum Hospice Pharmacy Services, LLC	DE	NIA	OptumRx Health Solutions, LLC	Ownership	100.000	UnitedHealth Group Incorporated		
0707	UnitedHealth Group Incorporated	69647	31-0628424				Optum Insurance of Ohio, Inc.	OH	IA	OptumRx PBM of Maryland, LLC	Ownership	100.000	UnitedHealth Group Incorporated		
		00000	46-4734521				Optum Labs Dimensions, Inc.	DE	NI A	Optum Labs. Inc.	Ownership	100.000	UnitedHealth Group Incorporated		
		00000	98-1249178				Optum Labs International (UK) Ltd.	GBR	NI A	Optum, Inc.	Ownership	100.000	UnitedHealth Group Incorporated		
		00000	46-1615964	.			Optum Labs, Inc.	DE	NI A	Optum, Inc.	Ownership	100.000	UnitedHealth Group Incorporated		
		00000	98-1209730				Optum Life Sciences (Canada) Inc.	CAN	NI A	OptumInsight Life Sciences, Inc.	Ownership	100.000	UnitedHealth Group Incorporated		
							Optum Management Consulting (Shanghai) Co.,			Optum Health & Technology Holdings (US),					
		00000	98–1098190				Ltd	CHN	NI A	Inc	Ownership	100.000	UnitedHealth Group Incorporated		
		00000	00 4004005				Optum Nevada Accountable Care Organization	DE				100 000			
		00000	90-1001805		0004450000		LLC	DE	NIA	Collaborative Care Holdings, LLC	Ownership	100.000	UnitedHealth Group Incorporated		
		00000	58-1873062 98-1097761		0001156286		Optum of New York, Inc	NY	NI A NI A	Optum Women's and Children's Health, LLC Optum Global Solutions International B.V.	Ownership	100.000	UnitedHealth Group Incorporated UnitedHealth Group Incorporated		
		00000	30-103//01				Optum Palliative and Hospice Care of	INL	NI A	optum Grobal Solutions international B.V.	owner strip	100.000	on teunearth droup incorporated		
		00000	20-8911466				Pennsylvania, Inc.	TN	NIA	Hospice Inspiris Holdings, Inc.	Ownership	100.000	UnitedHealth Group Incorporated		
			20 0011100				Optum Palliative and Hospice Care of Texas,			l l l l l l l l l l l l l l l l l l l	отполот р		om tou our th' droup most por utou		1
		00000	20-8911303				Inc.	TN	NI A	Hospice Inspiris Holdings, Inc.	Ownership	100.000	UnitedHealth Group Incorporated		
		00000	30-0226127				Optum Palliative and Hospice Care, Inc	DE	NI A	Collaborative Care Holdings, LLC	Ownership	100.000	UnitedHealth Group Incorporated		
		00000	20-4581265				Optum Public Sector Solutions, Inc.	DE	NI A	OptumInsight, Inc.	Ownership	100.000	UnitedHealth Group Incorporated		
		00000	46-3328009				Optum Rocket, Inc.	DE	NI A	OptumInsight, Inc.	Ownership	100.000	UnitedHealth Group Incorporated		
		00000	26-0543382				Optum Senior Services, LLC	AL	NI A	Optum Hospice Pharmacy Services, LLC	Ownership	100.000	UnitedHealth Group Incorporated		
		00000	00 4007001					LDI		UnitedHealthcare International IX S.à r.I.		400.000			
		00000	98-1307821	-			Optum Services (Ireland) Limited	IRL	NIA	Ibitadiaalthaana lateti1 III 5 V	Ownership	100.000	UnitedHealth Group Incorporated		
		00000	66-0870003 45-4683454				Optum Services (Puerto Rico) LLC Optum Services, Inc	PR	NI A NI A	UnitedHealthcare International III B.V	Ownership	100.000	UnitedHealth Group Incorporated UnitedHealth Group Incorporated		
		00000	40-4000404				Optum Solutions do Brasil — Tecnologia e	uc	NI A	Optum, IIIC.	Owner Strip		om teunearth droup incorporated		
		00000	98-1284698				Serviços de Suporte Ltda.	BRA	NIA	Optum Global Solutions International B.V.	Ownership	100.000	UnitedHealth Group Incorporated		
				1			Optum Solutions do Brasil — Tecnologia e			Tr G.		.50.000	The state of the s		
		00000	98-1284698				Serviços de Suporte Ltda.	BRA	NI A	OptumHealth International B.V.	Ownership	0.000	UnitedHealth Group Incorporated		
							, .			Optum Health & Technology Holdings (US),					
		00000	98-0644599	.			Optum Solutions UK Holdings Limited	GBR	NI A	Inc.	Ownership	100.000	UnitedHealth Group Incorporated		
		00000	46-5713629				Optum Technology, Inc.	DE	NI A	Optum, Inc.	Ownership	100.000	UnitedHealth Group Incorporated		
		00000	98-1097769	-			Optum UK Solutions Group Limited	GBR	NI A	Optum Solutions UK Holdings Limited	Ownership	100.000	UnitedHealth Group Incorporated		
		00000	. 58-2205984		0001460641		Optum Women's and Children's Health, LLC	DE	NI A	My Wellness Solutions, LLC	Ownership	100.000	UnitedHealth Group Incorporated		
		00000	30-0580620	3119994			Optum, Inc	DE	NI A NI A	United HealthCare Services, Inc.	Ownership	100.000 69.000	UnitedHealth Group Incorporated		
		00000	46-3983926 82-3446942				Optum360 Solutions, LLC	DE	NIA	OptumInsight, Inc.	Ownership		UnitedHealth Group Incorporated UnitedHealth Group Incorporated		2
		00000	46-3328307				Optum360. LLC	DE	NIA	Optum Rocket Inc.	Ownership	75.000	UnitedHealth Group Incorporated		2
		00000	41-1591944				OptumHealth Care Solutions, LLC	DE	NIA	OptumInsight, Inc.	Ownership		UnitedHealth Group Incorporated		
		00000	47-0858530				OptumHealth Financial Services, Inc.	DE	NIA	OptumHealth Holdings. LLC	Ownership.	100.000	UnitedHealth Group Incorporated		,,,,,,,,,,,,,,,,,,,,,,,,,,,,,,,,,,,,,,,
		00000	47-1192395				OptumHealth Holdings, LLC	DE	NI A	Optum, Inc.	Ownership	100.000	UnitedHealth Group Incorporated		
							1 -1			1 -1 ,				/	

Part					PAR	<b>SI 1</b>	4 - DE I AI	L OF INSURAN	CE I	JULL	ING CUMPAN I	O TO I E IVI				
Part	1	2	3	4	5	6	7	8	9	10	11	12	13	14	15	16
Name of Securities   Paper												Type	If			
Name													Control			
NAC   Comp.   NAC   Comp.   Name												(Ownership.			ls an	
Comp							Name of Securities			Relation-		` '	_			
Code									Domi-							
Code			NAIC					Names of	_	- 1			- 1			
Code   Group Name	Group			ID	Federal						Directly Controlled by			Liltimate Controlling		,
Compared		Group Namo				CIK										*
Company   Comp	Code	Group Name			ROOD	Oil	international)					/			(1/14)	
Company   Comp		-		30-1100000												
1-85000				04-3383745					DE							
Common   C					00	001600762				NI A		Ownership				
1.000   40-0000000   40-0000000000			00000	31-1728846				OptumRx Discount Card Services, LLC	DE	NI A	OptumRx PBM of Illinois, Inc.	Ownership	100.000	UnitedHealth Group Incorporated		
Description			00000					OptumRx Group Holdings, Inc.		NI A	Optum, Inc.	Ownership	100.000	UnitedHealth Group Incorporated		
Cytable Notices   Cytable Notices   Cytable Notices   Cytable Note   Notices   Cytable Note   Note   Cytable Note												Ownership				
				80-0870454	00	001600637										
Company   Comp								OptumRx Holdings, LLC							-	
Description					-										-	
Companies   Comp					-										-	
March   Marc						20100700										
March   Marc																
Description		-														
Description of Processing   Compared to   Description						001001041			NV							
															-	
Dec.   Miles   Dec.   Dec.   Miles   Dec.   Dec.   Miles   Dec.																
			00000						DE	NI A		Ownership	100.000			
												Ownership		UnitedHealth Group Incorporated		
Decoration   Dec			00000					Orlando Center for Outpatient Surgery, L.P.		NI A	Surgical Health of Orlando, Inc	Ownership	66.166	UnitedHealth Group Incorporated		1
																25
13-4025889   Ortholet New York IPA, Inc.   M.   M.   Ortholet Information   100.000   Unit-defealt this Group incorporated   Ortholet of the South, Inc.   SE   I.A.   Ortholet Holdings, Inc.   Ownership   100.000   Unit-defealt this Group incorporated   Ownership   100.000					00	001342696										
Description																
0,0000   28-2884306   0'thWelt of the Sult, Inc.   DE   NIA   0'thWelt Holdings, Inc.   0,00000   0,0000   0,0000   0,0000   0,0000   0,0000   0,0000   0,00000   0,0000   0,0000   0,0000   0,0000   0,0000   0,0000   0,00000   0,0000   0,0000   0,0000   0,0000   0,0000   0,0000   0,00000   0,0000   0,0000   0,0000   0,0000   0,0000   0,0000   0,00000   0,0000   0,0000   0,0000   0,0000   0,0000   0,0000   0,00000   0,00000   0,00000   0,00000   0,00000   0,00000   0,000000   0,000000   0,00000000																
0,0000																
Ortholet lest, Inc.   Output ent Surgery Center of Hill on Head, LLC   Output ent Su																
Dutpatient Surgery Center of Hilton Head, LLC   Dunership   SC   NIA   SCA-Hilton Head, LLC   Dunership   SC   NIA   United Health Group Incorporated   SCA-Hilton Head, LLC   Dunership   SCA-Hi																
0,0000		-	00000	. 20-022 1900			***************************************			NI /	of thonet horarigs, the.	owner sirrp	100.000	Jointed learth droup montporated		
Discrete			00000					output out got y control of initial hour, L		NIA	SCA-Hilton Head, LLC	Ownership	50,000	UnitedHealth Group Incorporated		1
Discrete				41-1921007				Ovations, Inc.	DE_							
D707										NI A		Ownership.				
D707	0707	UnitedHealth Group Incorporated			.				NY	IA		Ownership	100.000		.	
Dote								Oxford Health Plans (CT), Inc.								
Dote		UnitedHealth Group Incorporated								IA					.	
P2P Link, LLC   Pacificare Life and Health Insurance Company   DE   NIA   SPPS, LLC   Ownership   100.000   UnitedHealth Group Incorporated   December 2   DE   NIA   SPPS, LLC   Ownership   100.000   UnitedHealth Group Incorporated   December 2   DE   NIA   SPPS, LLC   Ownership   December 2	0707	UnitedHealth Group Incorporated														
DittedHealth Group Incorporated DivitedHealth Group Incorporated Dincorporated DivitedHealth Group Incorporated DivitedHealth Group			00000	52-2443751	.						UnitedHealth Group Incorporated				-	
0.0707   UnitedHealth Group Incorporated   0.0707   UnitedHealth G			00000	27-0008097						NI A	SHPS, LLC	Uwnership	100.000	UnitedHealth Group Incorporated	-	
Description of the description	0707	Halikadha lah Ossa I	70705	05 4407005				PacifiCare Life and Health Insurance Compar		1.4	Ibitand Ibritations On 1	0	100 000	Helder Heelde Occur.		
0707   UnitedHealth Group Incorporated   95617   94-3267522   0001225819   PacifiCare of Arizona, Inc.   AZ   IA   United HealthCare Services, Inc.   0wnership   100.000   UnitedHealth Group Incorporated   95434   84-1011378   0001225822   PacifiCare of Colorado, Inc.								PacifiCara Life Assurance Communication		IA					-	
00707   UnitedHealth Group Incorporated   95434   84-1011378   0001225822   PacifiCare of Colorado, Inc.   CO.   IA   United Health Group Incorporated   95685   86-0875231   0001225835   PacifiCare of Nevada, Inc.   NW.   IA   United Health Group Incorporated   95685   86-0875231   0001225835   PacifiCare of Nevada, Inc.   NW.   IA   United Health Group Incorporated   PacifiCor S.A. Entidad Prestadora de Salud   PER   NIA   Empremédica S.A.   Ownership.   50.000   UnitedHealth Group Incorporated   2   PacifiCor S.A. Entidad Prestadora de Salud   PER   NIA   Empremédica S.A.   Ownership.   50.000   UnitedHealth Group Incorporated   2   PacifiCor S.A. Entidad Prestadora de Salud   PER   NIA   Empremédica S.A.   Ownership.   51.000   UnitedHealth Group Incorporated   1   1   1   1   1   1   1   1   1						101225210			UU	I /\					-	
00000   00000   000000   000000   000000															-	
Description										IA	United HealthCare Services Inc				-	1
00000   62-1595402   Paoli Ambulatory Surgery Center   PA   NIA   SCA-Paoli, LLC   Ownership   51.000   UnitedHealth Group Incorporated   1		pinourth aroup moorporated					***************************************			NIA						22
Description of the surgery of the su				62-1595402												1
															.	5
					.			Parkway Surgery Center, LLC		NI A	SCA-Hagerstown, LLC	Ownership	63.077			1
			00000	63-1271644	.			Pasteur Plaza Surgery Center GP, Inc	DE	NI A	ASC Network, LLC	Ownership	100.000	UnitedHealth Group Incorporated		

							L OF INSURANC								
1	2	3	4	5	6	7	8	9	10	11	12	13	14	15	16
											Type	lf			
											of Control	Control			
											(Ownership,	is		ls an	
						Name of Securities			Relation-		Board,	Owner-		SCA	
						Exchange		Domi-	ship		Management,	ship		Filing	
		NAIG					N								
_		NAIC				if Publicly Traded	Names of	ciliary	to	B: # 0 . #	Attorney-in-Fact,	Provide		Re-	
Group		Company	ID	Federal		(U.S. or	Parent, Subsidiaries	Loca-	Reporting	Directly Controlled by	Influence,	Percen-	Ultimate Controlling	quired?	/   ·
Code	Group Name	Code	Number	RSSD	CIK	International)	Or Affiliates	tion	Entity	(Name of Entity/Person)	Other)	tage	Entity(ies)/Person(s)	(Y/N)	*
		00000					Patrimonio Autónomo Nueva Clinica - PANC	COL	NIA	Clínica del Country S.A.	Ownership	65.210	UnitedHealth Group Incorporated		2
		00000					Patrimonio Autónomo Nueva Clinica - PANC	L00	NI A	Banmédica Internacional SpA	Ownership	9.590	.UnitedHealth Group Incorporated		2
		00000	62-1451147				Payment Resolution Services, LLC	TN	NIA	OptumInsight, Inc.	Ownership	100.000	UnitedHealth Group Incorporated		
		00000	75-3265056				PCCCV, Inc.	CA	NI A	PrimeCare Medical Network, Inc	Ownership	100.000	. UnitedHealth Group Incorporated		
		00000					Perham Physical Therapy, LTD.	MN	NIA	Orthology, Inc.	Ownership	100.000	UnitedHealth Group Incorporated		
		00000	23-2171049				Pharmacy Software Holdco, Inc.	PA	NI A	OptumRx Administrative Services, LLC	Ownership	100.000	. UnitedHealth Group Incorporated		
		00000	35-2288416				PHC Subsidiary Holdings, LLC	TX	NIA	United HealthCare Services, Inc	Ownership		UnitedHealth Group Incorporated		
		00000	81-2902954				Physician Alliance of the Rockies, LLC	CO	NI A	New West Physicians, Inc.	Ownership	100.000	UnitedHealth Group Incorporated		
		00000					PHYSICIANS DAY SURGERY CENTER, LLC	IL	NI A	SCA-Naples, LLC	Ownership	51.000	UnitedHealth Group Incorporated		2
0707 Unite	edHealth Group Incorporated	11494	04-3677255				Physicians Health Choice of Texas, LLC	TX	IA	PHC Subsidiary Holdings, LLC	Ownership	100.000	UnitedHealth Group Incorporated		
		00000	52-1162824				Physicians Health Plan of Maryland, Inc	MD	NI A	United HealthCare Services, Inc.	Ownership	100.000	UnitedHealth Group Incorporated		
										Bakersfield Physicians Plaza Surgical			1		
		00000	45-4916946				Physicians Plaza Holdings, LLC	DE	NI A	Center, L.P.	Ownership	100.000	UnitedHealth Group Incorporated		
							<b>y</b> .			Amil Assistência Médica Internacional S.A.			1		
		00000	98-1388873				Plano de Saúde Ana Costa Ltda.	BRA	NI A		Ownership		UnitedHealth Group Incorporated		
		00000	98-1388873				Plano de Saúde Ana Costa Ltda.	BRA	NI A	Santos Administração e Participações S.A	Ownership	25.140	UnitedHealth Group Incorporated		
							Plus One Health Management Puerto Rico, Inc.								
		00000	66-0742844					PR	NI A	Plus One Holdings, Inc.	Ownership	100.000	UnitedHealth Group Incorporated		
		00000	13-3613705				Plus One Holdings, Inc.	DE	NIA	OptumHealth Care Solutions, LLC	Ownership	_100.000	UnitedHealth Group Incorporated		
		00000	80-0670247				PMI Acquisition, LLC	DE	NI A	Progressive Enterprises Holdings, Inc	Ownership	100.000	UnitedHealth Group Incorporated		
		00000	26-3148744				PMSI Holdings, LLC	DE	NIA	Progressive Enterprises Holdings, Inc.	Ownership		UnitedHealth Group Incorporated		
		00000	59-3166848				PMSI Settlement Solutions, LLC	FL	NIA	PMSI Holdings, LLC	Ownership		UnitedHealth Group Incorporated		
		00000	56-2422696				PMSI. LLC	FL	NIA	PMSI Holdings, LLC	Ownership	100.000	UnitedHealth Group Incorporated		
							Polar II Fundo de Investimento em			UnitedHealthcare International IV S.á r.I.	owner our p		on tourcartin aroup moorporatou		
		00000	98-1083164				Participações Multiestrategia	BRA	NIA		Ownership	100.000	UnitedHealth Group Incorporated		
		00000	47-5563848				Polo Holdco, LLC	DE	NI A	Collaborative Care Holdings, LLC	Ownership	80.100	UnitedHealth Group Incorporated		2
		00000	46-5415205				POMCO Network, Inc.	NY	NIA	POMCO. Inc.	Ownership	100.000	UnitedHealth Group Incorporated		
		00000	65-0392785				POMCO of Florida Ltd., Inc.	FL	NI A	UMR. Inc.	Ownership	100.000	UnitedHealth Group Incorporated		
		00000	46-2975338				POMCO West. Inc.	DE	NIA	POMCO. Inc.	Ownership.		UnitedHealth Group Incorporated		
		00000	15-0581348				POMCO, Inc.	NY	NIA	UMR. Inc.	Ownership	100.000	UnitedHealth Group Incorporated		
		00000	45-0482796				Pomcoplus, LLC	NY	NIA	UMR, Inc.	Ownership		UnitedHealth Group Incorporated		
		00000	33-0261822				Pomerado Outpatient Surgical Center, Inc	CA	NIA	ASC Network, LLC	Ownership		UnitedHealth Group Incorporated		
		00000	33-0752699				Pomerado Outpatient Surgical Center, Inc	CA	NIA	Pomerado Outpatient Surgical Center, Inc.	Ownership	50.750	UnitedHealth Group Incorporated		26
		00000	65-0683927				Preferred Care Partners Holding, Corp	FL	NIA	United HealthCare Services, Inc.	Ownership	100.000	UnitedHealth Group Incorporated		20
		00000	26-1845018				Preferred Care Partners Medical Group, Inc.	FL	NIA	Preferred Care Partners Holding, Corp.	Ownership.	100.000	UnitedHealth Group Incorporated		
0707 Unite	adlantth Graup Incorporated	11176	65-0885893						IA			100.000			
	edHealth Group Incorporated	00000	75-3265059				Preferred Care Partners, Inc	FL CA	NIA	Preferred Care Partners Holding, Corp PrimeCare Medical Network, Inc	Ownership	100.000	UnitedHealth Group Incorporated UnitedHealth Group Incorporated		
								NV	NIA						
		00000	88-0253112 33-0607478				Prime Health, IncPrimeCare Medical Network. Inc.	NV	IA	Sierra Health Services, Inc.	Ownership		UnitedHealth Group Incorporated	[	
													UnitedHealth Group Incorporated		
		00000	87-0757397				PrimeCare of Citrus Valley, Inc.	CA	NI A	PrimeCare Medical Network, Inc.	Ownership	80.000	UnitedHealth Group Incorporated	[	2
		00000	33-0674407				PrimeCare of Corona, Inc.		NI A	PrimeCare Medical Network, Inc.	Ownership	100.000	UnitedHealth Group Incorporated		
		00000	33-0674401				PrimeCare of Hemet Valley, Inc.	CA	NI A	PrimeCare Medical Network, Inc.	Ownership	100.000	UnitedHealth Group Incorporated	[	
		00000	33-0674408				PrimeCare of Inland Valley, Inc.	CA	NI A	PrimeCare Medical Network, Inc.	Ownership	100.000	UnitedHealth Group Incorporated		
		00000	33-0674402				PrimeCare of Moreno Valley, Inc.	CA	NI A	PrimeCare Medical Network, Inc.	Ownership	100.000	UnitedHealth Group Incorporated		
		00000	33-0674400				PrimeCare of Redlands, Inc.	CA	NI A	PrimeCare Medical Network, Inc.	Ownership	100.000	UnitedHealth Group Incorporated		
		00000	33-0674404				PrimeCare of Riverside, Inc.	CA	NI A	PrimeCare Medical Network, Inc.	Ownership		UnitedHealth Group Incorporated		
		00000	14-1915328				PrimeCare of San Bernardino, Inc.	CA	NI A	PrimeCare Medical Network, Inc.	Ownership		UnitedHealth Group Incorporated		
		00000	33-0698439				PrimeCare of Sun City, Inc.	CA	NI A	PrimeCare Medical Network, Inc.	Ownership		UnitedHealth Group Incorporated		
		00000	33-0674409				PrimeCare of Temecula, Inc.	CA	NI A	PrimeCare Medical Network, Inc.	Ownership	100.000	. UnitedHealth Group Incorporated		
		00000	14-1873402				Procura Management, Inc.	DE	NI A	Healthcare Solutions, Inc.	Ownership	100.000	UnitedHealth Group Incorporated		
		00000	27-4371197				Progressive Enterprises Holdings, Inc	DE	NIA	OptumRx, Inc.	Ownership	100.000	UnitedHealth Group Incorporated		
		00000	31-1192384				Progressive Medical, LLC	H	NI A	PMI Acquisition, LLC	Ownership	100.000	. UnitedHealth Group Incorporated		
		00000	32-0229091	l			ProHEALTH Fitness of Lake Success. LLC	NY	NIA	ProHEALTH Medical Management, LLC	Ownership	82.620	UnitedHealth Group Incorporated	1	2
			47-1049961				ProHEALTH Medical Management, LLC	DE	NIA	Collaborative Care Holdings, LLC	Ownership		UnitedHealth Group Incorporated		

				r A		A - DE I AI	L OF INSURANC	, L I	IOLL	ING COMPANT	SISIEIVI				
1	2	3	4	5	6	7	8	9	10	11	12	13	14	15	16
											Type	If			
											of Control	Control			
											(Ownership,	is		Is an	1
						Name of Securities			Relation-		Board,	Owner-		SCA	
						Exchange		Domi-	ship		Management,	ship		Filing	1
		NAIC				if Publicly Traded	Names of	ciliary	to		Attorney-in-Fact,	Provide		Re-	
Group		Company	ID	Federal		(U.S. or	Parent. Subsidiaries	Loca-	Reporting	Directly Controlled by	Influence.	Percen-	Ultimate Controlling	auired?	,
Code	Group Name	Code	Number	RSSD	CIK	International)	Or Affiliates	tion	Entity	(Name of Entity/Person)	Other)	tage	Entity(ies)/Person(s)	(Y/N)	*
		00000	45-5470737				ProHealth Physicians ACO, LLC	CT	NIA	ProHealth Physicians, Inc.	Ownership	100.000	UnitedHealth Group Incorporated		
		00000	06-1446075				ProHealth Physicians, Inc.	CT	NI A	Polo Holdco, LLC	Ownership	100.000	UnitedHealth Group Incorporated		
		00000	32-0455430				ProHealth Proton Center Management, LLC	DE	NI A	ProHEALTH Medical Management, LLC	Ownership	100.000	UnitedHealth Group Incorporated		
		00000					Promotora Country S.A.	COL	NI A	Banmédica S.A.	Ownership	50.000	UnitedHealth Group Incorporated		27
		00000	22-3493126				Pronounced Health Solutions, Inc.	DE	NI A	My Wellness Solutions, LLC	Ownership	100.000	UnitedHealth Group Incorporated		
		00000					Prosemedic S.A.C.	PER	NI A	Pacífico S.A. Entidad Prestadora de Salud .	Ownership		UnitedHealth Group Incorporated		1
		00000	62-1488737				Pueblo Ambulatory Surgery Center, LLC	KY	NIA	SC Affiliates, LLC	Ownership	100.000	UnitedHealth Group Incorporated		
		00000	93-1068319 52-2016292				Pueblo-SCA Surgery Center, LLC	DE	NIA NIA	SC Affiliates, LLC	Ownership	100.000	UnitedHealth Group Incorporated UnitedHealth Group Incorporated		
		00000	35-2493256				Rally Health, Inc.	ND	NIA	Optum Digital Health Holdings, LLC	Ownership	100.000	UnitedHealth Group Incorporated		†'
		00000	80-0947972				Real Appeal, Inc.	DE	NIA	Rally Health. Inc.	Ownership	100.000	UnitedHealth Group Incorporated		
		00000					Recaudación y Cobranzas Honodav Ltda.	CHL	NIA	Clínica Dávila y Servicios Médicos S.A	Ownership.		.UnitedHealth Group Incorporated		1
		00000	]				Recaudación y Cobranzas Honodav Etda:	CHL	NIA	Servicios Integrados de Salud Ltda.	Ownership.	1.000	UnitedHealth Group Incorporated		
		00000	94-3115625				Redlands Ambulatory Surgery Center	CA	NIA	Redlands-SCA Surgery Centers, Inc.	Ownership	54.000	.UnitedHealth Group Incorporated		1
		00000	94-3115627				Redlands-SCA Surgery Centers, Inc.	CA	NI A	SC Affiliates, LLC	Ownership	100.000	UnitedHealth Group Incorporated		
		00000	82-3745100				Reliant MSO, LLC	DE	NI A	Collaborative Care Holdings, LLC	Ownership	100.000	UnitedHealth Group Incorporated		
		00000	32-0543788				Renai Health Holdings, Inc.	DE	NI A	UnitedHealth Group Ventures, LLC	Ownership	100.000	UnitedHealth Group Incorporated		
		00000	82-3161933				Renai Health IPA, LLC	DE	NI A	Renai Health Holdings, Inc.	Ownership	100.000	UnitedHealth Group Incorporated		
		00000	82–3130872				Renai Health Management, LLC	DE	NI A	Renai Health Holdings, Inc.	Ownership	100.000	UnitedHealth Group Incorporated		
		00000	46-0758315				River Valley ASC, LLC	CO	NI A	SCA-River Valley, LLC	Ownership	62.040	.UnitedHealth Group Incorporated		5
		00000	32-0500242				Riverside Medical Management, LLC	DE	NI A	ProHEALTH Medical Management, LLC	Ownership	100.000	UnitedHealth Group Incorporated		
0707		05400	84-0614905				Rocky Mountain Health Maintenance	00	1.4	Ibited Health Come Commisses Inc.	Ownership	100.000	Haidadha Idh Oann Iarra andad		1
101ע	UnitedHealth Group Incorporated	95482	84-06 14905				Organization, Incorporated Rocky Mountain Health Management Corporation	CO	IA	United HealthCare Services, Inc Rocky Mountain Health Maintenance	Uwnersnip	100.000	UnitedHealth Group Incorporated		
		00000	84-1009248				hocky wountain hearth management corporation	CO	NIA	Organization, Incorporated	Ownership	100.000	UnitedHealth Group Incorporated		1
		0000	04-1003240					00		Rocky Mountain Health Maintenance	owner strip		Jointeulearth Group Incorporated		
0707	UnitedHealth Group Incorporated	47004	84-1224718				Rocky Mountain HealthCare Options, Inc	CO	IA.	Organization, Incorporated	Ownership	100.000	UnitedHealth Group Incorporated		1
		00000					Saden S.A.	CHL	NIA	Banmédica S.A.	Ownership	99.920	UnitedHealth Group Incorporated		
		00000					Saden S.A.	CHL	NI A	Clínica Dávila y Servicios Médicos S.A	Ownership	0.080	.UnitedHealth Group Incorporated		
		00000	74-2462470				Salem Surgery Center, LLC	OR	NI A	Surgicare of Salem, LLC	Ownership	51.000	UnitedHealth Group Incorporated		1
		00000	45-2219585		0001522802		Salveo Specialty Pharmacy, Inc.	DE	NI A	OptumRx Administrative Services, LLC	Ownership	100.000	UnitedHealth Group Incorporated		
		00000	27-3787593				Sand Lake SurgiCenter, LLC	CO	NI A	SCA-Sand Lake, LLC	Ownership	51.182	_UnitedHealth Group Incorporated		5
		00000					Santa Helena Assistência Médica S.A	BRA	NI A	Elual Participações S.A.	Ownership	65.210	.UnitedHealth Group Incorporated		2
								20.4		Amil Assistência Médica Internacional S.A.					
		00000					Santa Helena Assistência Médica S.A	BRA	NIA	Amil Assistência Médica Internacional S.A.	Ownership	33.600	UnitedHealth Group Incorporated		2
		00000					Santos Administração o Portigiações C. A	BRA	NIA	Amili Assistencia medica internacional S.A.	Ownership.	_100.000	UnitedHealth Group Incorporated		1
		00000	27-4028885				Santos Administração e Participações S.A Savvysherpa Administrative Services, LLC	BHA	NIA	Savvvsherpa, LLC	Ownership	100.000	UnitedHealth Group Incorporated		
		00000					Savvysherpa Asia, Inc.	PHL	NIA	Savvysherpa, LLC	Ownership	99.000			1
		00000	41-1934238				Savvysherpa, LLC	DE	NIA	United HealthCare Services, Inc.	Ownership	100.000	UnitedHealth Group Incorporated		1
		00000					Sawbill Holdings, LLC	DE	NI A	OptumInsight, Inc.	Ownership.	100.000	UnitedHealth Group Incorporated		
		00000	62-1149229				SC Affiliates, LLC	DE	NIA	Surgical Care Affiliates, LLC	Ownership	100.000	UnitedHealth Group Incorporated		
		00000	47-5537316				SCA Athens, LLC	DE	NI A	SC Affiliates, LLC	Ownership	100.000	UnitedHealth Group Incorporated		
		00000	47-5014406				SCA Austin Holdings, LLC	DE	NI A	SC Affiliates, LLC	Ownership	100.000	UnitedHealth Group Incorporated		
		00000	47–5051685				SCA Austin Medical Center Holdings, LLC	DE	NI A	SCA Austin Holdings, LLC	Ownership	100.000	UnitedHealth Group Incorporated		
		00000	45-4230864				SCA BOSC Holdings, LLC	DE	NI A	National Surgery Centers, LLC	Ownership	25.000	UnitedHealth Group Incorporated		
		00000	45-4230864				SCA BOSC Holdings, LLC	DE	NI A	SC Affiliates, LLC	Ownership	25.000	UnitedHealth Group Incorporated		
		00000	45-4230864				SCA BOSC Holdings, LLC	DE	NIA	SunSurgery, LLC	Ownership	25.000	UnitedHealth Group Incorporated		
		00000	45-4230864				SCA BOSC Holdings, LLC	DE	NIA	Surgery Center Holding, LLC	Ownership	25.000	UnitedHealth Group Incorporated		+
		00000	47-2110605 47-3916468				SCA California Surgical Holdings, LLC SCA Capital, LLC	DE	NIA NIA	National Surgery Centers, LLC Surgical Care Affiliates, LLC	Ownership	100.000	UnitedHealth Group Incorporated UnitedHealth Group Incorporated		
		00000	47-5030792				SCA Cedar Park Holdings, LLC	DE	NIA	SCA Austin Holdings, LLC	Ownership	100.000	UnitedHealth Group Incorporated		
		00000	04-3170801				SCA Danbury Surgical Center, LLC	DE	NI A	SunSurgery, LLC	Ownership	100.000	UnitedHealth Group Incorporated		
		00000	62-1535981				SCA Development, LLC	DE	NIA	SC Affiliates, LLC	Ownership	100.000	UnitedHealth Group Incorporated		1
							Toon porotopillott, LLO	UL	+INI //	OO MITTIALOS, LLO	Omnor on p.		- John tourioustin usuap mousposateu		

							L OF INSURANC									
1	2	3	4	5	6	7	8	9	10	11	_12	13		14	15	16
											Туре	If				
											of Control	Control				
											(Ownership,	is			Is an	1
						Name of Securities			Relation-		Board,	Owner-			SCA	1
						Exchange		Domi-	ship		Management,	ship			Filina	
		NAIC				if Publicly Traded	Names of	ciliary	to		Attorney-in-Fact,	Provide			Re-	1
Craun			ID	Fadaral		(U.S. or				Directly Controlled by		Percen-	I IIIii.oo	ata Cantrallina		,
Group	O No	Company		Federal	0114		Parent, Subsidiaries	Loca-	Reporting	Directly Controlled by	Influence,			nate Controlling	quired?	. !
Code	Group Name	Code	Number	RSSD	CIK	International)	Or Affiliates	tion	Entity	(Name of Entity/Person)	Other)	tage		y(ies)/Person(s)	(Y/N)	_ ^
		00000	98-1372069				SCA eCode Solutions Private Limited	IND	NI A	eCode Solutions, LLC	Ownership	100.000		Group Incorporated		
		00000	45-4230987				SCA EHSC Holdings, LLC	DE	NI A	National Surgery Centers, LLC	Ownership	25.000		Group Incorporated		
		00000	45-4230987				SCA EHSC Holdings, LLC	DE	NI A	SC Affiliates, LLC	Ownership	25.000		Group Incorporated		. !
		00000	45-4230987				SCA EHSC Holdings, LLC	DE	NI A	SunSurgery, LLC	Ownership	25.000		Group Incorporated		. !
		00000	45-4230987				SCA EHSC Holdings, LLC	DE	NI A	Surgery Center Holding, LLC	Ownership	25.000		Group Incorporated		.
		00000	47–5512838				SCA EWASC Holdings, LLC	DE	NI A	National Surgery Centers, LLC	Ownership	25.000		Group Incorporated		
		00000	47-5512838				SCA EWASC Holdings, LLC	DE	NI A	SC Affiliates, LLC	Ownership	25.000		Group Incorporated		
		00000	47–5512838				SCA EWASC Holdings, LLC	DE	NI A	SunSurgery, LLC	Ownership	25.000		Group Incorporated		
		00000	47-5512838				SCA EWASC Holdings, LLC	DE	NI A	Surgery Center Holding, LLC	Ownership	25.000		Group Incorporated	.	
		00000	47–5064834				SCA Hays Holdings, LLC	DE	NI A	SCA Austin Holdings, LLC	Ownership	100.000		Group Incorporated		ļ!
		00000	36-4869243				SCA HoldCo, Inc.	DE	NI A	Collaborative Care Holdings, LLC	Ownership	100.000		Group Incorporated		<sup>1</sup>
		00000	27-1664837				SCA Holding Company, Inc.	DE	NI A	SCA Surgery Holdings, LLC	Ownership	100.000		Group Incorporated		!
		00000					SCA Holdings, Inc.	IN	NI A	National Surgery Centers, LLC	Ownership	100.000		Group Incorporated	.	<sup>!</sup>
		00000	35-2442147				SCA Idaho Holdings, LLC	DE	NI A	National Surgery Centers, LLC	Ownership	100.000		Group Incorporated		!
		00000	45-4240475				SCA IEC Holdings, LLC	DE	NI A	National Surgery Centers, LLC	Ownership	25.000		Group Incorporated		. !
		00000	45-4240475				SCA IEC Holdings, LLC	DE	NI A	SC Affiliates, LLC	Ownership	25.000	UnitedHealth	Group Incorporated		.
		00000	45-4240475				SCA IEC Holdings, LLC	DE	NI A	SunSurgery, LLC	Ownership	25.000	UnitedHealth	Group Incorporated	.	.l!
		00000	45-4240475				SCA IEC Holdings, LLC	DE	NI A	Surgery Center Holding, LLC	Ownership	25.000	UnitedHealth	Group Incorporated		. '
		00000	45-2684108				SCA Indiana Holdings, LLC	DE	NI A	National Surgery Centers, LLC	Ownership	25.000	UnitedHealth	Group Incorporated	.	. '
		00000	45-2684108				SCA Indiana Holdings, LLC	DE	NI A	SC Affiliates, LLC	Ownership	25.000	UnitedHealth	Group Incorporated		.
		00000	45-2684108				SCA Indiana Holdings, LLC	DE	NI A	SunSurgery, LLC	Ownership	25.000	UnitedHealth	Group Incorporated	.	!
		00000	45-2684108				SCA Indiana Holdings, LLC	DE	NI A	Surgery Center Holding, LLC	Ownership	25.000	UnitedHealth	Group Incorporated		
		00000					SCA International, LLC	CA	NI A	SC Affiliates, LLC	Ownership	100.000	UnitedHealth	Group Incorporated		. !
		00000					SCA JV II, LLC	CO	NIA	SCA Surgery Partners, LLC	Ownership	51.000	UnitedHealth	Group Incorporated		2
		00000					SCA Nashville ASC, LLC	TN	NI A	Nashville-SCA Surgery Centers, Inc.	Ownership	99.000	UnitedHealth	Group Incorporated		. !
		00000				l	SCA Nashville ASC, LLC	TN	NIA	SC Affiliates, LLC	Ownership	1.000	UnitedHealth	Group Incorporated		. '
		00000	62-1505276				SCA of Clarksville, Inc.	TN	NI A	Surgical Health, LLC	Ownership	100.000		Group Incorporated		. !
		00000	27-1707364				SCA Pacific Holdings, Inc.	CA	NIA	SC Affiliates, LLC	Ownership	100.000		Group Incorporated		
		00000	46-1686425			l	SCA Pennsylvania Holdings, LLC	DE	NI A	Surgery Center Holding, LLC	Ownership	100.000		Group Incorporated		<u> </u>
							SCA Premier Surgery Center of Louisville, LLC	;		J.,	, , , , , , , , , , , , , , , , , , , ,					
		00000	72-1386840				,	DE	NI A	SC Affiliates, LLC	Ownership	100.000	UnitedHealth	Group Incorporated		1
		00000					SCA Rockledge JV, LLC	CA	NIA	SCA-Merritt. LLC	Ownership	97.003		Group Incorporated		5
		00000	45-4252645				SCA ROCS Holdings, LLC	DE	NI A	National Surgery Centers, LLC	Ownership.	25.000		Group Incorporated		
		00000	45-4252645				SCA ROCS Holdings, LLC	DE	NIA	SC Affiliates, LLC	Ownership	25.000		Group Incorporated		
		00000	45-4252645				SCA ROCS Holdings, LLC	DE	NI A	SunSurgery, LLC	Ownership.	25.000		Group Incorporated		
		00000	45-4252645				SCA ROCS Holdings, LLC	DE	NI A	Surgery Center Holding, LLC	Ownership	25.000		Group Incorporated		
		00000	47-4928368				SCA Southwestern PA, LLC	DE	NI A	SC Affiliates, LLC	Ownership.	100.000		Group Incorporated		1
		00000	47-3165040				SCA Specialists of Florida, LLC	DE	NIA	SCA Surgery Holdings, LLC	Ownership.	100.000		Group Incorporated		
		00000	46-4898819	l	l		SCA SSC Holdings, LLC	DE	NI A	National Surgery Centers, LLC	Ownership.	25.000		Group Incorporated		1
		00000	46-4898819				SCA SSC Holdings, LLC	DE	NIA	SC Affiliates, LLC	Ownership.	25.000		Group Incorporated		
		00000	46-4898819				SCA SSC Holdings, LLC	DE	NI A	SunSurgery, LLC	Ownership.	25.000		Group Incorporated		[
		00000	46-4898819				SCA SSC Holdings, LLC	DE	NIA	Surgery Center Holding, LLC	Ownership	25.000		Group Incorporated		
		00000	45-4266502				SCA SSSC Holdings, LLC	DE	NIA	National Surgery Centers, LLC	Ownership.	25.000		Group Incorporated		
		00000	45-4266502				SCA SSSC Holdings, LLC	DE	NIA	SC Affiliates, LLC	Ownership	25.000		Group Incorporated		
		00000	45-4266502				SCA SSSC Holdings, LLC	DE	NIA	SunSurgery, LLC	Ownership.	25.000		Group Incorporated		
		00000	45-4266502				SCA SSSC Holdings, LLC	DE	NIA	Surgery Center Holding, LLC	Ownership	25.000		Group Incorporated		
		00000	47-5038680				SCA Stonegate Holdings, LLC	DE	NIA	SCA Austin Holdings, LLC	Ownership.	100.000		Group Incorporated		
		00000	63-1286887				SCA Surgery Center of Cullman, LLC	DE	NIA	SC Affiliates. LLC	Ownership	100.000		Group Incorporated		
		00000	26-2602268				SCA Surgery Holdings, LLC	DE	NIA	Surgical Care Affiliates, LLC	Ownership	100.000		Group Incorporated		
		00000	20-2002200				SCA Surgery Partners, LLC	FL	NIA	National Surgery Centers, LLC	Ownership	100.000		Group Incorporated		
		00000	75-2501088				SCA Surgicare of Laguna Hills, LLC	DE	NIA	Surgery Center Holding, LLC	Ownership	100.000		Group Incorporated		
		00000	27-2096767				SCA Teammate Support Network	AL	NIA	Surgical Care Affiliates, LLC	Ownership	100.000	UnitedHealth	Group Incorporated Group Incorporated		
		00000	74-2555097					AL	NIA	SC Affiliates, LLC	Ownership	100.000		Group Incorporated Group Incorporated		
		00000	47-1807383				SCA-Alliance LLC	DE			Ownership					
		00000	47-180/383				SCA-Alliance, LLC	UE	NI A	SCA Surgery Holdings, LLC	Uwnersnip	100.000	unitedHealth	Group Incorporated		

1	2	3	4	5	6	7	R	a	10	11	12	13	14	15	16
'	2	3	4	3	U	<b>'</b>	0	9	10	11		If	14	13	10
											Type				
											of Control	Control			
											(Ownership,	is		ls an	
						Name of Securities			Relation-		Board,	Owner-		SCA	
						Exchange		Domi-	ship		Management,	ship		Filina	
		NAIC				if Publicly Traded	Names of	ciliary	to		Attorney-in-Fact,	Provide		Re-	
0.11			15							Discoult Construit all			LING and a Constanting		.
Group		Company	ID	Federal		(U.S. or	Parent, Subsidiaries	Loca-	Reporting	Directly Controlled by	Influence,	Percen-	Ultimate Controlling	quired?	
Code	Group Name	Code	Number	RSSD	CIK	International)	Or Affiliates	tion	Entity	(Name of Entity/Person)	Other)	tage	Entity(ies)/Person(s)	(Y/N)	*
		00000					SCA-Anne Arundel, LLC	CA	NI A	SC Affiliates, LLC	Ownership	100.000	UnitedHealth Group Incorporated		
		00000					SCA-Bethesda, LLC	TN	NI A	SC Affiliates, LLC	Ownership	100.000	UnitedHealth Group Incorporated		['
		00000	62-1530120				SCA-Blue Ridge, LLC	DE	NIA	SC Affiliates, LLC	Ownership	100.000	UnitedHealth Group Incorporated		
		00000					SCA-Brandon, LLC	AL	NIA	SC Affiliates, LLC	Ownership.	51.000	UnitedHealth Group Incorporated		]
		00000					SCA-Brandon, LLC	AL	NIA	Brandon Ambulatory Surgery Center, LLC	Ownership	49.000	UnitedHealth Group Incorporated		1
		00000					SCA-Brazil. LLC	CA	NIA	SC Affiliates. LLC	Ownership.	_100.000	UnitedHealth Group Incorporated		1
		00000					SCA-Castle Rock, LLC	DE	NI A	SC Affiliates, LLC	Ownership	100.000	UnitedHealth Group Incorporated		
		00000	47-1535510				SCA-Central Florida, LLC	FL	NIA	SC Affiliates, LLC	Ownership.	_100.000	UnitedHealth Group Incorporated		
		00000	58-1709758				SCA-Charleston, LLC	DE	NIA	SCA Surgery Holdings, LLC	Ownership	100.000	UnitedHealth Group Incorporated		
		00000	1109130				SCA-Chatham, LLC	DE	NIA	SC Affiliates. LLC	Ownership	100.000	UnitedHealth Group Incorporated		
							COA Charry Creek III C								
		00000	04 000 1050				SCA-Cherry Creek, LLC	DE	NIA	SC Affiliates, LLC	Ownership	100.000	UnitedHealth Group Incorporated		
		00000	81–3301058				SCA-Chevy Chase, LLC	DE	NI A	SC Affiliates, LLC	Ownership	100.000	UnitedHealth Group Incorporated		
			62-1516306				SCA-Citrus, Inc.	TN	NI A	SC Affiliates, LLC	Ownership	100.000	UnitedHealth Group Incorporated		
		00000	93-1047471				SCA-Colorado Springs, LLC	DE	NI A	SC Affiliates, LLC	Ownership	100.000	UnitedHealth Group Incorporated		
		00000					SCA-Columbia, LLC	L	NI A	SC Affiliates, LLC	Ownership	0.000	UnitedHealth Group Incorporated		1
		00000	47-4028383				SCA-Davenport, LLC	DE	NI A	SC Affiliates, LLC	Ownership	100.000	UnitedHealth Group Incorporated		
							SCA-Derry, LLC	DE	NI A	SC Affiliates, LLC	Ownership	100.000	UnitedHealth Group Incorporated		
		00000					SCA-Doral, LLC	DE	NI A	SC Affiliates, LLC	Ownership	100.000	UnitedHealth Group Incorporated		
		00000	l				SCA-DRY CREEK, LLC	NM	NI A	SC Affiliates, LLC	Ownership	100.000	UnitedHealth Group Incorporated		
		00000					SCA-DTC Holdings, LLC	DE	NI A	SC Affiliates, LLC	Ownership.	100.000	UnitedHealth Group Incorporated		
		00000	81-1594261				SCA-Dublin, LLC	DE	NI A	SC Affiliates, LLC	Ownership	_100.000	UnitedHealth Group Incorporated		1
		00000					SCA-Edmond, LLC	DE	NI A	SC Affiliates, LLC	Ownership	100.000	UnitedHealth Group Incorporated		
		00000					SCA-Emmaus Holdings, LLC	DE	NIA	SC Affiliates, LLC	Ownership.	_100.000	UnitedHealth Group Incorporated		
		00000	81-3301305				SCA-Encinitas. Inc.	DE	NIA	Surgical Health, LLC	Ownership.	100.000	UnitedHealth Group Incorporated		
		00000	62-1541235				SCA-Eugene, Inc.	TN	NIA	SC Affiliates, LLC	Ownership	100.000	UnitedHealth Group Incorporated		
		00000	02-1041200				SCA-First Coast. LLC	DE	NIA	SC Affiliates, LLC	Ownership	100.000	UnitedHealth Group Incorporated		
															'
		00000	62-1551099				SCA-Florence, LLC	DE	NI A	SC Affiliates, LLC	Ownership		UnitedHealth Group Incorporated		·
			93-1067967				SCA-Fort Collins, Inc.		NI A	SC Affiliates, LLC	Ownership	100.000	UnitedHealth Group Incorporated		
		00000	62-1502719				SCA-Fort Walton, Inc.	TN	NI A	SC Affiliates, LLC	Ownership	100.000	UnitedHealth Group Incorporated		
		00000	47-3641516				SCA-Franklin, LLC	DE	NIA	SC Affiliates, LLC	Ownership	100.000	UnitedHealth Group Incorporated		
		00000	81-2727879				SCA-Frederick, LLC	DE	NI A	SC Affiliates, LLC	Ownership	100.000	UnitedHealth Group Incorporated		
		00000					SCA-Freeway Holdings, LLC	DE	NIA	SC Affiliates, LLC	Ownership	100.000	UnitedHealth Group Incorporated		
		00000	62-1547690				SCA-Gainesville, LLC	DE	NI A	SC Affiliates, LLC	Ownership	100.000	UnitedHealth Group Incorporated		
		00000	81-1956407				SCA-Gladiolus, LLC	DE	NI A	SC Affiliates, LLC	Ownership	100.000	UnitedHealth Group Incorporated		
		00000					SCA-GRANTS PASS, LLC	DE	NI A	SC Affiliates, LLC	Ownership	100.000	UnitedHealth Group Incorporated		
		00000	ļl				SCA-Greater Hartford, LLC	DE	NI A	SunSurgery, LLC	Ownership	100.000	UnitedHealth Group Incorporated		
		00000	81-2376695				SCA-Grove Place, LLC	DE	NI A	SC Affiliates, LLC	Ownership	100.000	UnitedHealth Group Incorporated		
		00000	47-3466283				SCA-Hagerstown, LLC	DE	NI A	SC Affiliates, LLC	Ownership	100.000	UnitedHealth Group Incorporated		
		00000	81-4605501				SCA-Hamden, LLC	DE	NI A	SC Affiliates, LLC	Ownership.	100.000	UnitedHealth Group Incorporated		
		00000	47-5229514				SCA-Hilton Head. LLC	SC	NIA	SC Affiliates, LLC	Ownership	_100.000	UnitedHealth Group Incorporated		
		00000	62-1506650				SCA-Honolulu, LLC	DE	NIA	SC Affiliates, LLC	Ownership.		UnitedHealth Group Incorporated		T
		00000	81-3445356				SCA-Houston Executive, LLC	DE	NIA	SCA Pacific Holdings. Inc.	Ownership	100.000	UnitedHealth Group Incorporated		
		00000	81-4905342				SCAI Holdings, LLC	DE	NI A	SCA HoldCo, Inc.	Ownership.	100.000	UnitedHealth Group Incorporated		
		00000	81-1666861				SCA-Illinois. LLC	DE	NIA	SCA Surgery Holdings, LLC	Ownership	100.000	UnitedHealth Group Incorporated	[	1
		00000	0 1-1000001				SCA-ITTHOUS, LLC	DE	NIA	SC Affiliates, LLC	Ownership	100.000	UnitedHealth Group Incorporated	[	-
						***************************************		DE	NIA	SC Affiliates, LLC		100.000			
		00000	04 4000000				SCA-Kissing Camels Holdings, LLC				Ownership		UnitedHealth Group Incorporated		
		00000	81-4292506				SCA-Main Street, LLC	DE	NIA	SC Affiliates, LLC	Ownership	100.000	UnitedHealth Group Incorporated		
		00000	47-1751165				SCA-Marina del Rey, LLC	FL	NI A	SC Affiliates, LLC	Ownership	100.000	UnitedHealth Group Incorporated		
		00000					SCA-MC VBP, Inc.	DE	NIA	SC Affiliates, LLC	Ownership	100.000	UnitedHealth Group Incorporated		
		00000	62-1184188				SCA-Mecklenburg Development Corp	NC	NI A	SC Affiliates, LLC	Ownership		UnitedHealth Group Incorporated		
		00000					SCA-Memorial City, LLC	DE	NI A	SC Affiliates, LLC	Ownership	100.000	UnitedHealth Group Incorporated		
		00000	81-1771410				SCA-Merritt, LLC	DE	NI A	SC Affiliates, LLC	Ownership	100.000	UnitedHealth Group Incorporated		
		00000	1				SCA-Midlands, LLC	DE	NI A	SC Affiliates, LLC	Ownership	100.000	UnitedHealth Group Incorporated		
1		00000				1	SCA-Midway Management, LLC	DE	NIA	SC Affiliates, LLC	Ownership.	_100.000	UnitedHealth Group Incorporated	1	
		.,					,,							1	

				PA		A - DE I AI	L OF INSURANCE		JOLL	ING COMPANI	O I O I E IVI				
1	2	3	4	5	6	7	8	9	10	11	12	13	14	15	16
											Type	If			
											of Control	Control			
											(Ownership,	is		ls an	
						Name of Securities			Relation-		Board,	Owner-		SCA	
						Exchange		Domi-	ship		Management,	ship		Filing	
		NAIC				if Publicly Traded	Names of	ciliary	to		Attorney-in-Fact,	Provide		Re-	
Group		Company	ID	Federal		(U.S. or	Parent, Subsidiaries	Loca-	Reporting	Directly Controlled by	Influence,	Percen-	Ultimate Controlling	auired?	
Code	Group Name	Code	Number	RSSD	CIK	International)	Or Affiliates	tion	Entity	(Name of Entity/Person)	Other)	tage	Entity(ies)/Person(s)	(Y/N)	*
		00000					SCA-Mile High Holdings, LLC	DE	NIA	SC Affiliates, LLC	Ownership	100.000	UnitedHealth Group Incorporated		
		00000	80-0070617				SCA-Mobile, LLC	DE	NI A	SC Affiliates, LLC	Ownership	100.000	UnitedHealth Group Incorporated		
		00000	81-1320467				SCA-Mokena Properties, LLC	DE	NI A	SCA-Mokena, LLC	Ownership	100.000	UnitedHealth Group Incorporated		
		00000	81-1065674				SCA-Mokena, LLC	DE	NI A	SC Affiliates, LLC	Ownership	100.000	. UnitedHealth Group Incorporated		
		00000	62-1506655				SCA-Mt. Pleasant, LLC	DE	NI A	SC Affiliates, LLC	Ownership	100.000	UnitedHealth Group Incorporated		
		00000	81-2850365				SCA-Naperville, LLC	DE	NI A	SC Affiliates, LLC	Ownership	100.000	UnitedHealth Group Incorporated		
		00000	04 4047000				SCA-Naples, LLC	DE	NIA	SC Affiliates, LLC	Ownership	100.000	UnitedHealth Group Incorporated		
		00000	81-1347328 47-4418919				SCA-ND VBP, Inc	DE	NIA NIA	SC Affiliates, LLCSC Affiliates, LLC	Ownership	100.000	UnitedHealth Group Incorporated UnitedHealth Group Incorporated		
		00000	47-44 189 19				SCA-Newport Beach, LLC		NIA	SC Affiliates, LLC	Ownership	100.000	UnitedHealth Group Incorporated UnitedHealth Group Incorporated		
		00000	1-1/00003				Scanner Centromed S.A.	CHL	NIA	Administradora Médica Centromed S.A.	Ownership	84.500	UnitedHealth Group Incorporated		2
		00000	62-1589343				SCA-Northeast Georgia Health, LLC	TN	NIA	SCA-Gainesville, LLC	Ownership	51.000	UnitedHealth Group Incorporated		1
		00000	1000070				SCA-Palm Beach, LLC	DE	NIA	SC Affiliates, LLC	Ownership	100.000	UnitedHealth Group Incorporated		
		00000	62-1538850				SCA-Paoli, LLC	DE	NIA	SC Affiliates, LLC	Ownership	100.000	UnitedHealth Group Incorporated		
		00000	47-2785908				SCA-Phoenix. LLC	DE	NI A	SC Affiliates, LLC	Ownership	100.000	UnitedHealth Group Incorporated		
		00000					SCA-Pocono, LLC	DE	NI A	SC Affiliates, LLC	Ownership.	100.000	UnitedHealth Group Incorporated		
		00000					SCA-PORTLAND, LLC	DE	NI A	SC Affiliates, LLC	Ownership	100.000	UnitedHealth Group Incorporated		
		00000	81-4304317				SCA-River Valley, LLC	DE	NI A	SC Affiliates, LLC	Ownership	100.000	UnitedHealth Group Incorporated		
		00000	47-1647512				SCA-Rockville, LLC	FL	NI A	SC Affiliates, LLC	Ownership	100.000	UnitedHealth Group Incorporated		
		00000	81-2963561				SCA-San Diego, Inc.	DE	NI A	Surgical Health, LLC	Ownership	100.000	UnitedHealth Group Incorporated		
		00000	94-3138088				SCA-San Luis Obispo, LLC	. DE	NI A	SC Affiliates, LLC	Ownership	100.000	UnitedHealth Group Incorporated		
		00000	47-1685878				SCA-Sand Lake, LLC	FL	NI A	SC Affiliates, LLC	Ownership	100.000	UnitedHealth Group Incorporated		
		00000	88-0185362				SCA-Sandusky, LLCSCA-Santa Rosa, Inc.	DE	NI A NI A	SC Affiliates, LLCSC Affiliates, LLC	Ownership	100.000	UnitedHealth Group Incorporated		
		00000	62-1179532			***************************************	SCA-Shelby Development Corp.	.  NV	NIA	SC Affiliates, LLC	Ownership	100.000	UnitedHealth Group Incorporated UnitedHealth Group Incorporated		
		00000	81-3300613				SCA-Somerset LLC	DE	NIA	SCA Surgery Holdings, LLC	Ownership.	100.000	UnitedHealth Group Incorporated		
		00000	. 0 1-00000 10				SCA-South Carolina, LLC	DE	NIA	SC Affiliates, LLC	Ownership	100.000	UnitedHealth Group Incorporated		
		00000	22-3117714				SCA-South Jersey, LLC	DE	NIA	SC Affiliates, LLC	Ownership	100.000	UnitedHealth Group Incorporated		
							00.000, 220			National Surgery Centers-Santa Monica, LLC			om tourburth droup moorporatou		
		00000	20-3148262				SCA-Sovereign Santa Monica, LLC	DE	NIA	That our got y contors canta montou, 220	Ownership	100,000	UnitedHealth Group Incorporated		
		00000	47-2676325				SCA-Sparta, LLC	DE	NI A	SC Affiliates, LLC	Ownership	100.000	UnitedHealth Group Incorporated		
		00000					SCA-Spartanburg Holdings, LLC	DE	NI A	SC Affiliates, LLC	Ownership	100.000	UnitedHealth Group Incorporated		
		00000	47-4106989				SCA-St. Louis, LLC	MO	NI A	Surgical Health, LLC	Ownership	100.000	UnitedHealth Group Incorporated		
		00000					SCA-St. Lucie, LLC	DE	NI A	SC Affiliates, LLC	Ownership	100.000	UnitedHealth Group Incorporated		
		00000					SCA-SurgiCare, LLC	IL	NI A	SC Affiliates, LLC	Ownership	100.000	UnitedHealth Group Incorporated		
		00000					SCA-Swiftpath, LLC	DE	NIA	SC Affiliates, LLC	Ownership	100.000	UnitedHealth Group Incorporated	ļ	
		00000					SCA-VERTA, LLC	DE	NIA	SC Affiliates, LLC	Ownership	100.000	UnitedHealth Group Incorporated		
		00000					SCA-Wake Forest, LLCSCA-Western Connecticut, LLC	DE	NIA NIA	SC Affiliates, LLCSC Affiliates, LLC	Ownership	100.000	UnitedHealth Group Incorporated	ļ	
		00000					SCA-Western Connecticut, LLC	DE	NIA	SC Affiliates, LLCSC Affiliates, LLC	Ownership	100.000	UnitedHealth Group Incorporated UnitedHealth Group Incorporated		
		00000					SCA-Westover Hills, LLC	DE	NIA	SC Affiliates, LLC	Ownership	100.000	UnitedHealth Group Incorporated		1
		00000	47-2890788				SCA-Wilson, LLC	DE	NIA	SCA Surgery Holdings, LLC	Ownership	100.000	UnitedHealth Group Incorporated		
		00000	81-1159878				SCA-Winchester, LLC	DE	NIA	SC Affiliates. LLC	Ownership	100.000	UnitedHealth Group Incorporated		1
		00000	62-1525777				SCA-Winter Park, Inc.	TN	NI A	SC Affiliates, LLC	Ownership	100.000	UnitedHealth Group Incorporated		
		00000					SCA-Woodlands Holdings, LLC	DE	NI A	SC Affiliates, LLC	Ownership	100.000	UnitedHealth Group Incorporated		
		00000	27-2635371				SCP Specialty Infusion, LLC	DE	NI A	BriovaRx Infusion Services, Inc	Ownership	100.000	UnitedHealth Group Incorporated		
		00000	98-1097822				ScriptSwitch Limited	GBR	NIA	Optum UK Solutions Group Limited	Ownership	100.000	UnitedHealth Group Incorporated		
									1	Amil Assistência Médica Internacional S.A.					
		00000	98-1202716				Seisa Serviços Integrados de Saúde Ltda	BRA	NI A		Ownership	100.000	UnitedHealth Group Incorporated		
										Cemed Care - Empresa de Atendimento Clínic			l		
		00000	98-1202716				Seisa Serviços Integrados de Saúde Ltda	BRA	NIA	Geral Ltda.	Ownership	0.000	UnitedHealth Group Incorporated		
		00000	27-1533951		0001487203		Serquinox Holdings LLC	DE	NI A	BriovaRx Infusion Services, Inc	Ownership	100.000	UnitedHealth Group Incorporated		
		00000					Servicios de Entrenamiento en Competencias	CHL	NIA	Olímica Canta María C A	O-manah i -	00,000	United to the Cross-Incompany		
		00000					Clínicas Ltda.	HL	NI A	Clínica Santa María S.A.	Ownership	99.900	UnitedHealth Group Incorporated		

1					ГА		A - DE I AI	L OF INSURANC	<b>,</b> C (	TOLL	ING COMPANT	SISIEIVI				
Contract   Contract	1	2	3	4	5	6	7	8	9	10	11	12	13	14	15	16
Composition												Type	If			] ,
Part												of Control	Control			] ,
Part												(Ownership,	is		ls an	] ,
Part							Name of Securities			Relation-		Board.	Owner-		SCA	] ,
Part									Domi-							] ,
Court   Cour			NAIC					Names of	-	- 1						] ,
Code   Goog Name	Group			ID	Federal						Directly Controlled by			Ultimate Controlling		] ,
Service of Extraorment on Compositions   1.00   1		Group Name				CIK	International)									*
Company					1		,				(**************************************		18.90		()	$\vdash$
Secretar Description   1970			00000						CHL	NI A	Sociedad de Inversiones Santa María S.A	Ownership	0.100	UnitedHealth Group Incorporated		JJ
Compared   Compared										NI A	Clínica Dávila y Servicios Médicos S.A	Ownership				
																-
Section   1900																
Service Micros Serv				+												·
Service Mides				ł												·
Service Micros Metros Refers Paris In Intella   Co.   M.   M.   Colins Temperal S.   Genethin   D.   S.   M.   M.   Colins Temperal S.   Committing   S.   Committed   S																
Services Edition Support Life.   Old   Nat   Clinic Proposition   Services Personal Proposition   Clinic Proposition   Services Personal Proposition   Services Edition Support   Clinic Proposition   Services   Services				1												
Service Metion Services (1				1												
Second Color   100   1				I	1											<u> </u>
Company   Comp				45-4233576												
										NI A	Surgical Health, LLC	Ownership	100.000			
Sel Distourne, Inc.   FL   Nik   Surgical Peach Inc.   FL   Nik   Surgical Peach Inc.   100 00   Out-offeed in from propryated   1,000   Out-offeed in from propryat			00000	58-2013443				SHC Austin, Inc.	TX	NI A		Ownership	100.000			
Shelpy surpose Properties, Inc.   Th.   Shi A   Shiff listes, LLC   Concreting   100,000   Unitedeal to Group Incorporated   100,000   Unitedeal to Grou			00000					SHC Hawthorn, Inc.		NI A		Ownership	100.000	UnitedHealth Group Incorporated		
Sirra Meth Stroug Incorporated   7420   \$4.073880   Sirra Meth Services, Inc.   Sirra Meth Services, Inc.   Sirra Meth Method Strough Inc.   N.																
			00000	. 62-1223273					TN	NI A	SC Affiliates, LLC	Ownership	100.000	UnitedHealth Group Incorporated		
March   Miles   Mile			74400	04 0704000									400.000			
Sirrar Health Cure Options, Inc.   M.   NiA   Sirrar Health Services, Inc.   Oncertain	0707	UnitedHealth Group Incorporated				0000754000										
						0000754009										·
Sierra Nevada Administrators Inc.   Sierra Nevada Administrators Inc.   Sierra Nevada Administratoris No.   Sierra Nevada Administratoris Nevada Administratoris Nevada Nevada Administratoris Nevada Ne																
Sistema de Administración Rospital ria S.A.   PSI   NA   Psi firo S.A. Entidad Prestadora de Sauto   Dineráhip.   99.870   Unitedeal th Group Incorporated   1.00000   1.00000   1.00000   1.00000   1.000000   1.000000   1.000000   1.0000000   1.0000000000																
Description											orona nearth convictor, me.	omici dirip		on tourcartin droup moorporated		
0,0000   Sociedad (el Inversiones Santa María S.A.   OH.   NIA   Clínica Surta María S.A.   Onership.   99,743   Unitedeal th Group Incorporated			00000					Crottoma de riaministration risopritara. la cristo.	PER	NIA	Pacífico S.A. Entidad Prestadora de Salud	Ownership	99.870	UnitedHealth Group Incorporated		1 1
Societal Editorial para la Ciercia Limitada.   OL NIA Bamédica S.A.   Ownership.   76,290   Unitedeal th Group Incorporated			00000					Sociedad de Inversiones Santa María S.A	CHL	NI A	Clínica Santa María S.A.	Ownership	99.743			
Description			00000					Sociedad de Inversiones Santa María S.A	CHL	NI A	Clínica Dávila y Servicios Médicos S.A	Ownership	0.257	UnitedHealth Group Incorporated		.
								Sociedad Editorial para la Ciencia Limitada.								
Description			00000						COL	NI A	Banmédica S.A.	Ownership	76.290	UnitedHealth Group Incorporated		.
Description   Some set Outpat ient Surgery   L. C.   N.   N.   N.   S.   Some set (utpat ient Surgery   L. C.   N.   N.   N.   S.   Some set (utpat ient Surgery   Southeast Helicial Associates, Inc.   N.   N.   N.   N.   N.   N.   N.								Sociedad Editorial para la Ciencia Limitada.	001				00.740			] ,
Southest Michigan Health Nervices   No.   No.   No.   No.   Serra Health Services   Inc.   Onership.   100.000   UnitedHealth Group Incorporated   No.   UnitedHealth Group Incorporated   No.   No.				00 0400000				0			Constructora e Inmobiliaria Magapoq S.A					·····
Southwest Winglam Heal th Network Inc.   MI   NIA   Unitedefeal theore, Inc.   Ownership.   100,000   Unitedeal th Group Incorporated   1   Nouthwest Winglam Heal th Network Inc.   Nouthwest Winglam																·
Southwest Surgical Center of Bakersfield,   Southwest Surgical Center of Bakersfield,   Southwest Surgical Center of Bakersfield,   Bakersfield Physicians Plaza Surgical   Southwest Surgical Center, LP.   Ownership.   99,000   UnitedHealth Group Incorporated   28					1											
Southwest Surgical Center of Bakersfield,   Bakersfield (Physicians Plaza Surgical   Center, LP.   Ownership.   99,000   Unitedhealth Group Incorporated   28																1
L.P.   CA. NIA   Center, L.P.   Ownership.   99.000   UnitedHealth Group Incorporated   28				1000000	1									Sin tou out in droup mon portitou		
Space Coast Surgical Center, Ltd.	<u> </u>		00000						CA	NI A		Ownership	99.000	UnitedHealth Group Incorporated		28
Description   Specialists in Urology Surgery Center, LLC   FL   NIA   SCA Specialists of Florida, LLC   Ownership   B0,000   Unitedheal th Group Incorporated   1   Specialists of Florida, LLC   Ownership   B0,000   Unitedheal th Group Incorporated   1   United Health Group Incorporated   United Health Group Incorpo			00000	75-2516426				Space Coast Surgical Center, Ltd	FL	NIA	SCA-Merritt, LLC	Ownership	50.080			
Specialty Surgical Center, LLC   NJ   NIA   SCA-Sparta, LLC   Ownership.   57.449   UnitedHealth Group Incorporated   1				55-0790742				Specialists in Urology Surgery Center, LLC	FL					UnitedHealth Group Incorporated		
Spectera of New York, IPA, Inc. NY NIA Spectera, Inc. Ownership. 100.000 UnitedHealth Group Incorporated   Streamlines Health, LLC Ownership. 100.000 UnitedHealth Group Incorporated   Stonegate Surgery Center, L.P. TX. NIA Scandard Holdings, LLC Ownership. 100.000 UnitedHealth Group Incorporated   Stonegate Surgery Center, L.P. TX. NIA Savvysherpa, LLC Ownership. 100.000 UnitedHealth Group Incorporated   Stonegate Surgery Center, L.P. NIA Savvysherpa, LLC Ownership. 100.000 UnitedHealth Group Incorporated   Stonegate Surgery Center, L.P. NIA Savvysherpa, LLC Ownership. 100.000 UnitedHealth Group Incorporated   Stonegate Surgery Center, L.P. NIA Savvysherpa, LLC Ownership. 100.000 UnitedHealth Group Incorporated   Stonegate Surgery Center, L.P. NIA Savvysherpa, LLC Ownership. 100.000 UnitedHealth Group Incorporated   Stonegate Surgery Center, L.P. NIA Savvysherpa, LLC Ownership. 100.000 UnitedHealth Group Incorporated   Stonegate Surgery Center, L.P. NIA Savvysherpa, LLC Ownership. 100.000 UnitedHealth Group I																ļl
Specteral Inc.   Specteral Inc.   Specialty Benefits, LLC   Ownership.   100.000   UnitedHealth Group Incorporated   SPINETRACK 20/20 Inc.   CA. NIA SCA-NO VBP, Inc.   Ownership.   100.000   UnitedHealth Group Incorporated   Sports and Spinal Physical Therapy, Inc.   Ownership.   100.000   UnitedHealth Group Incorporated   Sports and Spinal Physical Therapy, Inc.   Ownership.   100.000   UnitedHealth Group Incorporated   Sports and Spinal Physical Therapy, Inc.   Ownership.   100.000   UnitedHealth Group Incorporated   Sports and Spinal Physical Therapy, Inc.   Ownership.   100.000   UnitedHealth Group Incorporated   Sports and Spinal Physical Therapy, Inc.   Ownership.   100.000   UnitedHealth Group Incorporated   SPPS, LLC   DE NIA Phils Holdings, LLC   Ownership.   100.000   UnitedHealth Group Incorporated   SPPS, LLC   DE NIA Surgery Center Holding, LLC   Ownership.   100.000   UnitedHealth Group Incorporated   Stonegate Surgery Center, L.P.   TX. NIA SCA Stonegate Holdings, LLC   Ownership.   100.000   UnitedHealth Group Incorporated   30   Ownership.   100.000   UnitedHealth Group Incorporated   Stonegate Surgery Center, L.P.   TX. NIA Scavysherpa, LLC   Ownership.   100.000   UnitedHealth Group Incorporated   30   Ownership.   100.000   UnitedHealth Group Incorporated   100.000   100.000   UnitedHealth Group Incorporated   100.000   100.000   100.000   100.000   100.000   100.000   100.000   100.000   100.000   100.000   100.000   100.000																1
SPINETRACK 20/20 Inc.   SPINETRACK 20/20 Inc.   CA   NIA   SCA-ND VBP, Inc.   Ownership.   100.000   UnitedHeal th Group Incorporated   Sports and Spinal Physical Therapy, Inc.   DC.   NIA   Orthology, Inc.   Ownership.   100.000   UnitedHeal th Group Incorporated   Sports and Spinal Physical Therapy, Inc.   DC.   NIA   Rally Health, Inc.   Ownership.   100.000   UnitedHeal th Group Incorporated   Sports and Spinal Physical Therapy, Inc.   DC.   NIA   Rally Health, Inc.   Ownership.   100.000   UnitedHeal th Group Incorporated   Sports and Spinal Physical Center, LLC   DE.   NIA   Surgery Center Holding, LLC   Ownership.   100.000   UnitedHeal th Group Incorporated   Stonegate Surgery Center, L.P.   TX.   NIA   SX Stonegate Holding, LLC   Ownership.   100.000   UnitedHeal th Group Incorporated   Stonegate Surgery Center, L.P.   TX.   NIA   SX Stonegate Holdings, LLC   Ownership.   25. 440   UnitedHeal th Group Incorporated   30   Ownership.   25. 440   UnitedHeal th Group Incorporated   25. 440   United														UnitedHealth Group Incorporated		·
Sports and Spinal Physical Therapy, Inc.   DC.   NIA   Orthology, Inc.   Ownership.   100.000   UnitedHealth Group Incorporated   Spotlite, Inc.   DE.   NIA   Rally Health, Inc.   Ownership.   100.000   UnitedHealth Group Incorporated   SPRS, LLC   DE.   NIA   PMSI Holdings, LLC   Ownership.   100.000   UnitedHealth Group Incorporated   SPRS, LLC   DE.   NIA   PMSI Holdings, LLC   Ownership.   100.000   UnitedHealth Group Incorporated   St. Cloud Surgical Center, LLC   DE.   NIA   SVERgry Center Holdings, LLC   Ownership.   100.000   UnitedHealth Group Incorporated   St. Cloud Surgical Center, L.P.   TX.   NIA   SVERgry Center Holdings, LLC   Ownership.   100.000   UnitedHealth Group Incorporated   30   Ownership.   100.000   UnitedHealth Group Incorporated   100.000   UnitedHeal					-											<del>  </del>
DE NIA Rally Health, Inc.				81-138/232												·
SRPS, LLC   DE   NIA   PMSI Holdings, LLC   Ownership   100.000   UnitedHeal th Group Incorporated   St. Cloud Surgical Center, LLC   DE   NIA   Surgery Center Holding, LLC   Ownership   100.000   UnitedHeal th Group Incorporated   Stonegate Surgery Center, L.P.   TX   NIA   Surgery Center Holdings, LLC   Ownership   52.440   UnitedHeal th Group Incorporated   30   Ownership   52.440   Ownership   52.440   UnitedHeal th Group Incorporated   30   Ownership   52.440   Ownership   Ownership   52.440   Ownership   Ownersh				46_5587702												t
St. Cloud Surgical Center, LLCDENIA Surgery Center Holding, LLCOwnership																
Stonegate Surgery Center, L.PTXNIA. SCA Stonegate Holdings, LLCOwnership					-											1
00000 27-2944223 Streamlines Health, LLC																30
DE NIA Surgical Care Affiliates, LLC Ownership														UnitedHealth Group Incorporated		
										NI A		Ownership		UnitedHealth Group Incorporated		

					171 1.	A - DE I AI	L OF INSURANC	JLI	IOLL	IIIO COMI AIII	SISILIVI				
1	2	3	4	5	6	7	8	9	10	11	12	13	14	15	16
											Type	If			
											of Control	Control			
											(Ownership,	is		Is an	
						Name of Securities			Relation-		Board,	Owner-		SCA	
								D:							
						Exchange		Domi-	ship		Management,	ship		Filing	
_		NAIC				if Publicly Traded	Names of	ciliary	to		Attorney-in-Fact,	Provide		Re-	_
Group		Company	ID	Federal		(U.S. or	Parent, Subsidiaries	Loca-	Reporting	Directly Controlled by	Influence,	Percen-	Ultimate Controlling	quired?	
Code	Group Name	Code	Number	RSSD	CIK	International)	Or Affiliates	tion	Entity	(Name of Entity/Person)	Other)	tage	Entity(ies)/Person(s)	(Y/N)	*
		00000	62-1739361				Surgery Center Holding, LLC	DE	NI A	Surgical Care Affiliates, LLC	Ownership	100.000	UnitedHealth Group Incorporated		
		00000	45-0581955				Surgery Center of Athens, LLC	GA	NI A	Athens ASC Holdings, LLC	Ownership	100.000	UnitedHealth Group Incorporated		
		00000	62-1509341				Surgery Center of Boca Raton, Inc.	FL	NI A	Surgical Health, LLC	Ownership	100.000	UnitedHealth Group Incorporated		
		00000	62-1506370				Surgery Center of Clarksville, L.P	TN	NI A	SCA of Clarksville, Inc	Ownership	51.000	UnitedHealth Group Incorporated		31
		00000	63-1214140				Surgery Center of Colorado Springs, LLC	. DE	NI A	SC Affiliates, LLC	Ownership	100.000	UnitedHealth Group Incorporated		
		00000	72-1349752				Surgery Center of Easton, LLC	DE	NI A	SC Affiliates, LLC	Ownership	100.000	UnitedHealth Group Incorporated		
		00000					Surgery Center of Ellicott City, Inc	DE	NI A	SC Affiliates, LLC	Ownership	100.000	UnitedHealth Group Incorporated		
		00000	. 62-1179537				Surgery Center of Louisville, LLC	DE	NI A	SC Affiliates, LLC	Ownership	100.000	UnitedHealth Group Incorporated		
		00000	63-1231944				Surgery Center of Maui, LLC	. DE	NI A	SC Affiliates, LLC	Ownership	100.000	UnitedHealth Group Incorporated		
		00000	. 63-1194204				Surgery Center of Muskogee, LLC	DE	NI A	SC Affiliates, LLC	Ownership	100.000	UnitedHealth Group Incorporated		
		00000	. 11–3701564	.			Surgery Center of Rockville, L.L.C.	MD	NI A	SCA-Rockville, LLC	Ownership	59.000	UnitedHealth Group Incorporated		1
		00000	. 63-1212214				Surgery Center of Southern Pines, LLC	DE	NI A	Surgery Center Holding, LLC	Ownership	100.000	UnitedHealth Group Incorporated		
		00000					Surgery Center of Spokane, LLC	CA	NI A	SC Affiliates, LLC	Ownership	100.000	UnitedHealth Group Incorporated		
		00000	. 63-1184216				Surgery Center of Summerlin, LLC	. DE	NI A	SC Affiliates, LLC	Ownership	100.000	UnitedHealth Group Incorporated		
		00000					Surgery Center of The Woodlands, LLC	SC	NI A	SCA-Woodlands Holdings, LLC	Ownership	55.510	UnitedHealth Group Incorporated		5
		00000	. 62-1491963				Surgery Center of Vero Beach, Inc.	TN	NI A	Surgical Health, LLC	Ownership	100.000	UnitedHealth Group Incorporated		
							Surgery Center of Wilmington Properties, LLC								
		00000						MN	NI A	Surgery Center of Wilmington, LLC	Ownership	100.000	UnitedHealth Group Incorporated		
		00000					Surgery Center of Wilmington, LLC	CO	NI A	SCA-Wilmington, LLC	Ownership	100.000	UnitedHealth Group Incorporated		
		00000	. 26-1767806				Surgery Center of Wilson, LLC	NC	NI A	SCA-Wilson, LLC	Ownership	76.450	UnitedHealth Group Incorporated		1
										Surgery Centers of Des Moines, Ltd., an					
		00000	. 36-3562598				Surgery Centers of Des Moines, Ltd	IA	NI A	Iowa Limited Partnership	Ownership	51.000	UnitedHealth Group Incorporated		32
							Surgery Centers of Des Moines, Ltd., an Iowa								
		00000	. 42-1166764				Limited Partnership	DE	NI A	Surgery Center Holding, LLC	Ownership	100.000	UnitedHealth Group Incorporated		
		00000	. 68-0282268				Surgery Centers-West Holdings, LLC	DE	NI A	Surgical Care Affiliates, LLC	Ownership	100.000	UnitedHealth Group Incorporated		
							Surgical Care Affiliates Political Action								
		00000	33–1187498				Committee	AL	NI A	Surgical Care Affiliates, LLC	Ownership	100.000	UnitedHealth Group Incorporated		
		00000	20-8922307				Surgical Care Affiliates, LLC	DE	NI A	SCAI Holdings, LLC	Ownership	100.000	UnitedHealth Group Incorporated		
		00000	. 46-2971080				Surgical Care Partners of Melbourne, LLC	DE	NI A	SHC Melbourne, Inc.	Ownership	68.327	UnitedHealth Group Incorporated		1
							Surgical Center of South Jersey, Limited								
		00000	. 22-2709324				Partnership	NJ	NI A	SCA-South Jersey, LLC	Ownership	51.000	UnitedHealth Group Incorporated		33
		00000	63-1138507				Surgical Center of Tuscaloosa Holdings, LLC	AL	NI A	Surgical Care Affiliates, LLC	Ownership	100.000	UnitedHealth Group Incorporated	-	
		00000	58-1997354				Surgical Health of Orlando, Inc.	FL	NI A	Surgical Health, LLC	Ownership	100.000	UnitedHealth Group Incorporated		
		00000	. 58-1941168				Surgical Health, LLC	. DE	NI A	Surgical Care Affiliates, LLC	Ownership	100.000	UnitedHealth Group Incorporated	-	
		00000	. 26-5429310				Surgical Holdings, Inc.	DE	NI A	Surgical Care Affiliates, LLC	Ownership	100.000	UnitedHealth Group Incorporated		
ļ		00000	27-0168681	-		-	Surgical Hospital Holdings of Oklahoma, LLC	DE	NI A	SCA Surgery Holdings, LLC	Ownership	100.000	UnitedHealth Group Incorporated	-	
		00000	70 4504000				Oursiant the side of Oblehama I. S. O.	OV	NI A	Surgical Hospital Holdings of Oklahoma, LL(	0	FC 000	Heidenberich Conn. Inc	1	1
		00000	73-1521890	-			Surgical Hospital of Oklahoma, L.L.C.	OK	NI A	Current Center Heldin: 110	Ownership	56.000	UnitedHealth Group Incorporated	-	
		00000	. 75–2157730 64–0629000	-			Surgicare of Belleville, LLC	DE	NI A	Surgery Center Holding, LLC	Ownership	100.000	UnitedHealth Group Incorporated	-	
		00000		-			Surgicare of Jackson, LLC		NI A	Surgery Center Holding, LLC	Ownership	100.000	UnitedHealth Group Incorporated	-	
		00000	. 75–2287141 75–2501191				Surgicare of Joliet, Inc.	IL CA	NI A NI A	Surgery Center Holding, LLC Surgery Centers-West Holdings, LLC	Ownership	100.000	UnitedHealth Group Incorporated UnitedHealth Group Incorporated	-	
		00000	/5-2501191						NI A	Surgery Centers-West Holdings, LLC	Uwnersnip		Unitedmeaith Group Incorporated		
		00000	75-2507129				Surgicare of La Veta, Ltd., a California		NI A	Commence Combane Work Heldings 110	0	100 000			
								DE	NI A	Surgery Centers-West Holdings, LLC	Ownership	100.000	UnitedHealth Group Incorporated		
		00000	. 41–1437636				Surgicare of Minneapolis, LLC	.  ut	NI A	Surgery Center Holding, LLC	Ownership		UnitedHealth Group Incorporated	-	
		00000	41-1437636				Limited Partnership	MN	NI A	Surgicare of Minneapolis, LLC	Ownership.	50.000	UnitedHealth Group Incorporated	1	34
		00000	75-2459713				Surgicare of Mobile, LLC	MN DE				100.000		-	04
		00000	75-2459713	-			Surgicare of Mobile, LLC	UE  CA	NI A NI A	Surgery Center Holding, LLC Surgery Center Holding, LLC	Ownership	100.000	UnitedHealth Group Incorporated UnitedHealth Group Incorporated	-	·
		00000	75-2448926 75-2184730				Surgicare of Oceanside, Inc.	DE	NIA	Surgery Center Holding, LLC	Ownership	100.000		-	
		00000	75-2200171	-			Surgicare of Owensboro, LLC	DE	NIA	Surgery Center Holding, LLC	Ownership	100.000	UnitedHealth Group Incorporated	-	
		00000					Surgicare of Safem, LLC	NC	NIA	SCA-Surgicare, LLC	Ownership	53.684	UnitedHealth Group Incorporated	-	5
		00000	95-3329855				Surgicenters of Southern California, Inc	CA	NIA	Surgery Center Holding, LLC	Ownership	100.000	UnitedHealth Group Incorporated	-	
		00000	46-1536748				Symphonix Health Holdings, LLC	CA	NIA	United HealthCare Services, Inc.	Ownership	100.000	UnitedHealth Group Incorporated	-	
		00000	70-1000/40	-		-	Toymphorita hearth horuffigs, LLC	.  VE		Join tou lical tiloale oci VICES, TIIC.	Tomici sitib			-	<u>/- </u>

				PA	ARI IA	A - DE I AI	L OF INSURANC	, <b>–</b> [	JOLL	ING COMPANT	SISIEIVI				
1	2	3	4	5	6	7	8	9	10	11	12	13	14	15	16
		-									Type	If		-	
											of Control	Control			] ,
											(Ownership,	is		ls an	] ,
						Name of Constition			Dalatian			-			] !
						Name of Securities		<b>D</b>	Relation-		Board,	Owner-		SCA	] ,
						Exchange		Domi-	ship		Management,	ship		Filing	] ,
		NAIC				if Publicly Traded	Names of	ciliary	to		Attorney-in-Fact,	Provide		Re-	] ,
Group		Company	ID	Federal		(U.S. or	Parent, Subsidiaries	Loca-	Reporting	Directly Controlled by	Influence,	Percen-	Ultimate Controlling	quired?	] ,
Code	Group Name	Code	Number	RSSD	CIK	International)	Or Affiliates	tion	Entity	(Name of Entity/Person)	Other)	tage	Entity(ies)/Person(s)	(Y/N)	*
0707	UnitedHealth Group Incorporated	84549	38-2044243				Symphonix Health Insurance, Inc.	IL	IA	Symphonix Health Holdings, LLC	Ownership	100.000	UnitedHealth Group Incorporated		
		00000	47-4751035				TeamMD Holdings, Inc.	DE	NI A	AmeriChoice Corporation	Ownership	100.000	UnitedHealth Group Incorporated		
		00000	47-4850893				TeamMD lowa, Inc.	DE	NI A	TeamMD Holdings, Inc.	Ownership	100.000	UnitedHealth Group Incorporated		
		00000	35–2584893				TeamMD Physicians of Texas, Inc.	TX	NI A	TeamMD Holdings, Inc.	Ownership	100.000	UnitedHealth Group Incorporated		
		00000	30-0445773				TeamMD Physicians, P.C.	IA	NI A	TeamMD Iowa, Inc.	Ownership	100.000	UnitedHealth Group Incorporated		
		00000					Tecnologías de Información en Salud S.A	CHL	NI A	Clínica Dávila y Servicios Médicos S.A	Ownership	50.000	UnitedHealth Group Incorporated		
		00000					Tecnologías de Información en Salud S.A	CHL	NI A	Clínica Santa María S.A.	Ownership	50.000	UnitedHealth Group Incorporated		
		00000					The Advisory Board (Chile) SpA	CHL	NI A	The Advisory Board Company	Ownership	100.000	UnitedHealth Group Incorporated		
		00000	52-1468699	-			The Advisory Board Company	DE	NI A	OptumInsight, Inc.	Ownership	100.000	UnitedHealth Group Incorporated		l
		0000Q	56-1970224		0001284028		The Lewin Group, Inc.	NC	NI A	Optum Public Sector Solutions, Inc	Ownership	100.000	UnitedHealth Group Incorporated		l
				1			The Outpatient Surgery Center of Hilton Head,				L		l		1 _ !
		00000					LLC	IN	NI A	SCA-Hilton Head, LLC	Ownership	50.000	UnitedHealth Group Incorporated		5
		00000	72-1349755	-			The Surgery Center of Easton, L.P.	TN	NI A	Surgery Center of Easton, LLC	Ownership	57.000	UnitedHealth Group Incorporated		35
							THE SURGICAL CENTER OF THE TREASURE COAST,								_ !
		00000					L.L.C.	TX	NI A	SCA-St. Lucie, LLC	Ownership	51.000	UnitedHealth Group Incorporated		5
		00000	26-1479919				Thomas Johnson Surgery Center, LLC	MD	NI A	SCA-Frederick, LLC	Ownership	60.000	UnitedHealth Group Incorporated		1
		00000	77-0367271				Thousand Oaks Endoscopy Center, LLC	CA	NI A	Endoscopy Center Affiliates, Inc.	Ownership	56.400	UnitedHealth Group Incorporated		1
		00000	. 25-1825549				Three Rivers Holdings, Inc.	DE	NI A	AmeriChoice Corporation	Ownership	100.000	UnitedHealth Group Incorporated		
		00000	63-1194203				Three Rivers Surgical Care, L.P.	TN	NI A	Muskogee Surgical Investors, LLC	Ownership	51.000	UnitedHealth Group Incorporated		36
		00000	. 59-3143128				Tmesys, LLC	FL	NI A	PMSI Holdings, LLC	Ownership	100.000	UnitedHealth Group Incorporated		
			00 1007001					201		Esho — Empresa de Serviços Hospitalares					_
		00000	. 98-1287904				Topimagem Diagnóstico por Imagem Ltda.	BRA	NI A	S.A	Ownership	89.000	UnitedHealth Group Incorporated		2
		00000	52-1431155 47-5088596				Travel Express Incorporated	MD UT	NI A NI A	FrontierMEDEX, Inc.	Ownership	100.000	UnitedHealth Group Incorporated		
		00000					TriMed, LLC			National MedTrans, LLC	Ownership	100.000	UnitedHealth Group Incorporated		·
		00000	46-5530255 94-3077084				Trio Motion, LLCU.S. Behavioral Health Plan, California	DE	NI A I A	Savvysherpa, LLC United Behavioral Health	Ownership	100.000	UnitedHealth Group Incorporated		
		00000	98-1388279				UHC Finance (Ireland) Unlimited Company	IRL	NIA	UHCFI LLC	Ownership	100.000	UnitedHealth Group Incorporated UnitedHealth Group Incorporated		
		00000	98-1113428				UHC Global Health Services BC Ltd	CAN	NIA	UnitedHealthcare Global Canada Limited	Ownership	100.000	UnitedHealth Group Incorporated		
		00000	41-1913059				UHC International Services, Inc.	DE	NIA	UnitedHealth Group Incorporated	Ownership	100.000	UnitedHealth Group Incorporated		
		00000	95-2931460		0001225831		UHC of California	CA	IA	United HealthCare Services, Inc.	Ownership	100.000	UnitedHealth Group Incorporated		
		00000	82-3143073		0001223031		UHCFI LLC	DE	NI A	OptumRx, Inc.	Ownership.	100.000	UnitedHealth Group Incorporated		
		00000	02-3143073				OIGHT EEC	UL		UnitedHealthcare Global Medical (UK)	owner sirrp		On tealearth aroup monporated		
		00000	98-1103713				UHCG - FZE	ARE	NIA	Limited	Ownership	100.000	UnitedHealth Group Incorporated		] ,
		00000	98-1372063				UHCG Holdings (Ireland) Limited	IRL	NIA	United HealthCare Services, Inc.	Ownership	100.000	UnitedHealth Group Incorporated		
			98-1372064	1			UHCG Services (Ireland) Limited	IRL	NIA	UHCG Holdings (Ireland) Limited	Ownership.	100.000	UnitedHealth Group Incorporated		
							The state of the s			Polar II Fundo de Investimento em					
l		00000	98-1122490	.]			UHG Brasil Participações S.A	BRA	NI A	Participações Multiestrategia	Ownership	100.000	UnitedHealth Group Incorporated	l	1
		00000	41-1921008	]			UHIC Holdings, Inc.	DE	NI A.	United HealthCare Services, Inc.	Ownership	100.000	UnitedHealth Group Incorporated		
		00000	39-1995276				UMR, Inc.	DE	NI A	United HealthCare Services, Inc.	Ownership	100.000	UnitedHealth Group Incorporated		
		00000					Unidad Médica Diagnóstico S.A.	COL	NI A	Colmedica Medicina Prepagada	Ownership	91.961	UnitedHealth Group Incorporated		2
		00000					Unidad Médica Diagnóstico S.A.	COL	NI A	Banmédica Colombia SpA	Ownership	7.619	UnitedHealth Group Incorporated		2
0707	UnitedHealth Group Incorporated	91529	52-1996029	.			Unimerica Insurance Company	W1	IA	OptumHealth Holdings, LLC	Ownership	100.000	UnitedHealth Group Incorporated		
							Unimerica Life Insurance Company of New York								
0707	UnitedHealth Group Incorporated	11596	01-0637149	.				NY	IA	UnitedHealthcare Insurance Company	Ownership	100.000	UnitedHealth Group Incorporated		ļl
		00000	25-1877716				Unison Administrative Services, LLC	PA	NI A	Three Rivers Holdings, Inc.	Ownership	100.000	UnitedHealth Group Incorporated		
		00000	20-5917714	.			Unison Health Plan of Delaware, Inc	DE	IA	Three Rivers Holdings, Inc.	Ownership	100.000	UnitedHealth Group Incorporated		
		00000	94-2649097				United Behavioral Health	CA	NI A	OptumHealth Holdings, LLC	Ownership	100.000	UnitedHealth Group Incorporated		
		1					United Behavioral Health of New York, I.P.A.,								
		00000	41-1868911				Inc	NY	NI A	United Behavioral Health	Ownership	100.000	UnitedHealth Group Incorporated		
		00000	41-1941615				United Health Foundation	MN	NI A	UnitedHealth Group Incorporated	Ownership	100.000	UnitedHealth Group Incorporated		
		00000	41-1289245	3410132	0001310133		United HealthCare Services, Inc.	MN	UIP	UnitedHealth Group Incorporated	Ownership	100.000	UnitedHealth Group Incorporated		
							United Resource Networks IPA of New York,						[		
		00000	. 30-0318238	-			Inc.	NY	NI A	OptumHealth Care Solutions, LLC	Ownership		UnitedHealth Group Incorporated		·}
		00000	01-0538317	.			UnitedHealth Advisors, LLC	ME	NI A	United HealthCare Services, Inc	Ownership	100.000	UnitedHealth Group Incorporated		

# **SCHEDULE Y**

## PART 1A - DETAIL OF INSURANCE HOLDING COMPANY SYSTEM

	14 15			11	10	9	8	7	6	5	4	3	2	1
Name of Securities   Packs		If	Typo										2	
Code														
Name of Securities   Securiti		Control												
NAIC   Company   Code   Code   Company   Code	ls an													
NAIC   Code   Group Name					D. L. C.			Name of Oak attack						
Crop   Code   Companie   Code   Code   Number   Federal   Cus   Federal   Cu	SCA													
Code   Company   Code   Company   Code   C	Filing	ship			ship									
Code   Croup Name   Code   Number   RSSD   Cik   International   Dr Affiliates   United to the Company   Cik   C	Re-	Provide	Attorney-in-Fact,		to	ciliary	Names of	if Publicly Traded				NAIC		
Code   Croup Name   Code   Number   RSSD   CIK   International)   Or Affiliates   United State   Code   C	Ultimate Controlling guired?	Percen-	Influence,	Directly Controlled by	Reporting	Loca-	Parent, Subsidiaries	(U.S. or		Federal	ID	Company		Group
0,0000	Entity(ies)/Person(s) (Y/N)	tage	Other)				Or Affiliates	International)	CIK	RSSD	Number			
United by 1	=::::5(:::5):::::(:) (:::1)		2	(**************************************				,						
	···							The Total October Exemange						
	UnitedHealth Group Incorporated	100 000	Ownership	UnitedHealthcare Furone S á r I	NΙΔ	IRI					98-1422474	00000		
	UnitedHealth Group Incorporated													
	UnitedHealth Group Incorporated													
	UnitedHealth Group Incorporated													
District Seal Military & Veterans Services,   CE   NIA   United HealthCare Services, Inc.   Omership.   100.000	UnitedHealth Group Incorporated													
LC	on tourcartin droup moorporated		Owner Sirrp.	on tealearth aroup meorporatea							. 41 1317030	00000		
	UnitedHealth Group Incorporated	100 000	Ownership	United HealthCare Services Inc	NΙΔ	DE					26-2574077	00000		
	UnitedHealth Group Incorporated													
United   U	UnitedHealth Group Incorporated								0001225840				UnitedHealth Group Incorporated	0707
Description			omior strip	on tou nour thours out vices, inc.	٠١٨	۱۸			3001220040			۱۱۹ مر	John tourieur tir droup Theorperateu	1010
UnitedHeal thear comunity Plan of California, Inc.	UnitedHealth Group Incorporated	100 000	O-marahi-	United HealthCore Corvinse Inc	1.4	C4	Officeurea i theare benefits Fian of Carrollia				47 2001444	00000		
CA   A   United Heal th Group Incorporated   .13168   26-2688274	on teunearth droup incorporated		Owner Sirrp	Junted hearthoare services, inc.	IA	UA	UnitedHealtheara Community Plan of				47-3221444	00000		
Dit defeal th Group Incorporated   13188   28-2888274	UnitedHealth Group Incorporated	100 000	O-marahi-	United HealthCore Corvinse Inc	1.4	C4					46 4040775	00000		
Directed	Unitednearth Group incorporated	100.000	Owner Strip	United Hearthcare Services, Inc.	IA	UA					. 40-4346773	00000		
Description	I le : A a di la a l'Alta Constantino	100 000	0	A	1.4	0.4	,				00 0000074	10100	Heideller Ide Const. Incommend	0707
Direction   Line   Li	UnitedHealth Group Incorporated	100.000	Ownersnip	Americhoice Corporation	IA	UA					20-2088274	13 108	UnitedHeaith Group Incorporated	101ע
District		400.000		T. D	1.4	011	UnitedHearthcare Community Plan of Unio, Inc				50 0454400	40000		0707
Description	UnitedHealth Group Incorporated	100.000	Uwnership	Inree Rivers Holdings, Inc.	IA	UH	II-:4III14b O:4 DI f T				56-2451429	12323	UnitedHealth Group Incorporated	10/0/
Description		400.000		0.4	1.4	<b>T</b> 1/					04 0000004	4444		0707
Unitedheal thace Consulting & Assistance   Service (Beijing) Co., Ltd.   Unitedheal thace International I B.V.   Ownership.   100.000	UnitedHealth Group Incorporated				IA									
Service (Beijing) Co., Ltd.   Ltd.   LinitedHealthcare International   B.V.   Ownership.   100,000	UnitedHealth Group Incorporated	100.000	Uwnership	Americhoice Corporation	IA	MI					38-3204052	95467	UnitedHealth Group Incorporated	0/0/
Description		400.000		W 14 W 14 W 14 W 14 B V		OLBI					00 4000004	00000		
Description	UnitedHealth Group Incorporated													
UnitedHealthcare Global Medical (UK) Limited  98-1029201	UnitedHealth Group Incorporated													
00000   98-1029201   00000   99-1099116   00000   99-1099116   00000   99-1099116   00000   99-1099116   00000   99-1099116   00000   99-1099116   00000   99-1099116   00000   99-1099116   00000   99-1099116   00000   00000   99-1099116   00000   00000   99-1099116   00000   00000   00000   000000   000000	UnitedHealth Group Incorporated	100.000	Ownership	UnitedHealthcare International I B.V	NIA	CAN					98-1104429	00000		
UnitedHealth Group Incorporated   1231   20-1902768   UnitedHealth Group Incorporated   12231   20-1902768   UnitedHealth Group Incorporated   12231   20-1902768   UnitedHealth Group Incorporated   12231   20-1902768   Ownership   O							UnitedHealthcare Global Medical (UK) Limited							
UnitedHealth Group Incorporated 79413 36-2739571 UnitedHealth Group Incorporated 79413 36-2739571 UnitedHealth Group Incorporated 60318 36-3800349 UnitedHealth Group Incorporated 60318 36-3800349 UnitedHealth Group Incorporated 60093 11-3283886 UnitedHealth Group Incorporated 60093 11-3283886 UnitedHealth Group Incorporated 60093 12231 20-1902768 UnitedHealth Group Incorporated 60093 12231 20-1902768 UnitedHealth Group Incorporated 60000 98-372065 UnitedHealth Group Incorporated 60000 98-372065 UnitedHealth Group Incorporated 60000 98-372065 UnitedHealth Group Incorporated 60000 98-608309 UnitedHealth Group Incorporated 60000 98-0618309 UnitedHealth Group Incorporated 60000 Incorporated 60000 98-0618309 UnitedHealth Group Incorporated 60000 Inc	UnitedHealth Group Incorporated													
0707 UnitedHealth Group Incorporated	UnitedHealth Group Incorporated													
UnitedHealth Group Incorporated 60318 36-3800349 UnitedHealth Group Incorporated 60318 36-3800349 UnitedHealthcare Insurance Company of IIL IA. UnitedHealthcare Insurance Company Ownership. 100.000 UnitedHealth Group Incorporated 60093 11-3283886 Vork NY. IA. UnitedHealthcare Insurance Company of New UnitedHealthcare Insurance Company of the River Valley IIL IA. River Valley, Inc. Ownership. 100.000 UnitedHealthcare Insurance Company of the River Valley IIL IA. River Valley, Inc. Ownership. 100.000 UnitedHealthcare Insurance Designated Activity Company IRL NIA. UHGG Holdings (Ireland) Limited Ownership. 100.000 UnitedHealthcare Insurance	UnitedHealth Group Incorporated													
0707 UnitedHealth Group Incorporated 60318 36-3800349 III inois UnitedHealth Group Incorporated 60093 11-3283886 UnitedHealth Group Incorporated 12231 20-1902768 UnitedHealth Group	UnitedHealth Group Incorporated	100.000	Ownership	UHIC Holdings, Inc.	IA	CT					. 36–2739571	79413	UnitedHealth Group Incorporated	0707
UnitedHealth Group Incorporated 60093 11-3283886 UnitedHealthcare Insurance Company of New York NY IA. UnitedHealthcare Insurance Company of the UnitedHealthcare Insurance Company of the River Valley Inc. Ownership. 100.000 UnitedHealthcare Insurance Designated Activity Company NY IA. UnitedHealthcare Insurance Company of the River Valley Inc. Ownership. 100.000 Ownership. 100.000 UnitedHealthcare Insurance Designated Activity Company Inc. Ownership. 100.000 Ownership. 100.000 UnitedHealthcare Insurance Designated Insurance Desi														
	UnitedHealth Group Incorporated	100.000	Ownership	UnitedHealthcare Insurance Company	IA	IL					. 36–3800349	60318	UnitedHealth Group Incorporated	0707
UnitedHealth Group Incorporated 12231 20-1902768 UnitedHealth Group Incorporated 12231 20-1902768 UnitedHealthcare Insurance Company of the River Valley IL IA River Valley, Inc. Ownership 100.000 UnitedHealthcare Insurance Designated Activity Company IRL NIA UHCG Holdings (Ireland) Limited Ownership 100.000 UnitedHealthcare Integrated Services, Inc. AZ IA Ovations, Inc. Ownership 100.000														l
Description	UnitedHealth Group Incorporated	100.000	Ownership		IA	NY					11-3283886	60093	UnitedHealth Group Incorporated	0707
UnitedHealthcare Insurance Designated Activity CompanyIRLNIAUHCG Holdings (Ireland) Limited														l
	UnitedHealth Group Incorporated	100.000	Ownership	River Valley, Inc.	IA	IL					20-1902768	12231	UnitedHealth Group Incorporated	0707
UnitedHealthcare Integrated Services, Inc														
	UnitedHealth Group Incorporated													
UnitedHealthcare International Asia, LLCNIAUnitedHealth Group Incorporated	UnitedHealth Group Incorporated									.				
	UnitedHealth Group Incorporated													
UnitedHealthcare International I B.V. NID. NIA. UnitedHealth Group International L.P. Ownership. 100.000 UnitedHealthcare International I B.V. NID. NIA. UnitedHealth Group International L.P. Ownership.	UnitedHealth Group Incorporated	100.000	Ownership		NI A	NLD	UnitedHealthcare International   B.V			.	98-1100512	00000		
UnitedHealthcare International VI S.à r.I.				UnitedHealthcare International VI S.à r.I.										
	UnitedHealth Group Incorporated													
	UnitedHealth Group Incorporated	100.000	Ownership		NIA	NLD	UnitedHealthcare International II B.V				98-1100980	00000		
UnitedHealthcare International VI S.à r.I.				UnitedHealthcare International VI S.à r.I.										
	UnitedHealth Group Incorporated		Ownership											
	UnitedHealth Group Incorporated	100.000	Ownership	UnitedHealthcare Europe S.á r.I.	NI A		UnitedHealthcare International III B.V			.		00000		
	UnitedHealth Group Incorporated	100.000	Ownership	Optum Services (Ireland) Limited	NI A		UnitedHealthcare International III S.á r.I.					00000		
UnitedHealthcare International IV B.V. NLD UnitedHealthcare International V S.á r.I. Ownership 100.000	UnitedHealth Group Incorporated	100.000	Ownership	UnitedHealthcare International V S.á r.l	NI A	NLD				.		00000		
UnitedHealthcare International IV S.á r.l. LUX NIA UnitedHealthcare International IV B.V. Ownership 100.000	UnitedHealth Group Incorporated	100.000	Ownership	UnitedHealthcare International IV B.V	NIA	LUX	UnitedHealthcare International IV S.á r.l				98-1080926	00000		
UnitedHealth Group International Finance														
	UnitedHealth Group Incorporated	100.000	Ownership	(Ireland) Unlimited Company	NIA	LUX	UnitedHealthcare International IX S.à r.I				98-1387355	00000		

# SCHEDULE Y

## PART 1A - DETAIL OF INSURANCE HOLDING COMPANY SYSTEM

				PA	KI 1/	4 - DE I AI	L OF INSURANC	, <b>C</b> I	10LD	ING COMPANT	2121EM				
1	2	3	4	5	6	7	8	9	10	11	12	13	14	15	16
											Type	lf			
											of Control	Control			
											(Ownership,	is		Is an	
						Name of Securities			Relation-		Board,	Owner-		SCA	
						Exchange		Domi-	ship		Management,	ship		Filing	
		NAIC				if Publicly Traded	Names of	ciliary	to		Attorney-in-Fact,	Provide		Re-	
Group		Company	ID	Federal		(U.Ś. or	Parent, Subsidiaries	Loca-	Reporting	Directly Controlled by	Influence,	Percen-	Ultimate Controlling	quired?	
Code	Group Name	Code	Number	RSSD	CIK	International)	Or Affiliates	tion	Entity	(Name of Entity/Person)	Other)	tage	Entity(ies)/Person(s)	(Y/N)	*
	•								_	UnitedHealthcare International III S.á r.I					,
		00000	98-1257473				UnitedHealthcare International V S.á r.l	LUX	NI A		Ownership	100.000	UnitedHealth Group Incorporated		
		00000	98-1372058				UnitedHealthcare International VI S.à r.l	LUX	NI A	UnitedHealth Group International L.P.	Ownership	100.000	UnitedHealth Group Incorporated		ļ'
		00000	. 98–1372060				UnitedHealthcare International VII S.à r.l.	LUX	NI A	UnitedHealth Group International L.P.	Ownership	100.000	UnitedHealth Group Incorporated		
		00000	98-1372062				UnitedHealthcare International VIII S.à r.I.	LUX	NI A	UnitedHealthcare International VII S.à r.I	Ownership	100.000	UnitedHealth Group Incorporated		
0707	UnitedHealth Group Incorporated	97179	86-0207231				UnitedHealthcare Life Insurance Company	WI	1A	Golden Rule Financial Corporation	Owner Ship	100.000	UnitedHealth Group Incorporated		
	UnitedHealth Group Incorporated	95784	63-0899562				UnitedHealthcare of Alabama, Inc.	AL	IA	UnitedHealthcare, Inc.	Ownership	100.000	UnitedHealth Group Incorporated		
	UnitedHealth Group Incorporated	96016	86-0507074				UnitedHealthcare of Arizona, Inc.	AZ	IA	UnitedHealthcare, Inc.	Ownership	100.000	UnitedHealth Group Incorporated		
	UnitedHealth Group Incorporated	95446	63-1036819				UnitedHealthcare of Arkansas, Inc.	AR	IA	UnitedHealthcare, Inc.	Ownership	100.000	UnitedHealth Group Incorporated		
	UnitedHealth Group Incorporated	95090	84-1004639				UnitedHealthcare of Colorado, Inc.	CO	IA	UnitedHealthcare, Inc.	Ownership	100.000	UnitedHealth Group Incorporated		<sup>'</sup>
	UnitedHealth Group Incorporated	95264	59-1293865				UnitedHealthcare of Florida, Inc	FL	IA	UnitedHealthcare, Inc.	Ownership	100.000	UnitedHealth Group Incorporated		
	UnitedHealth Group Incorporated	95850	58-1653544				UnitedHealthcare of Georgia, Inc.	GA	IA	UnitedHealthcare, Inc.	Ownership	100.000	UnitedHealth Group Incorporated		ļ'
	UnitedHealth Group Incorporated	95776	36-3280214				UnitedHealthcare of Illinois, Inc.	IL	IA	UnitedHealthcare, Inc.	Ownership	100.000	UnitedHealth Group Incorporated		
	UnitedHealth Group Incorporated	96644 96644	62-1240316				UnitedHealthcare of Kentucky, Ltd UnitedHealthcare of Kentucky, Ltd	KY	IAIA	United HealthCare Services, Inc.	Ownership	94.180 5.820	UnitedHealth Group Incorporated		37
	UnitedHealth Group Incorporated UnitedHealth Group Incorporated	95833	72-1074008				UnitedHealthcare of Louisiana, Inc	k۲	IA	UnitedHealthcare, Inc UnitedHealthcare, Inc	Ownership		UnitedHealth Group Incorporated UnitedHealth Group Incorporated		3/
	UnitedHealth Group Incorporated	95716	63-1036817				UnitedHealthcare of Mississippi, Inc.	MS	IA	UnitedHealthcare, Inc.	Ownership	100.000	UnitedHealth Group Incorporated		
	UnitedHealth Group Incorporated	95149	05-0413469				UnitedHealthcare of New England, Inc.	RI	IA	United HealthCare Services, Inc.	Ownership	100.000	UnitedHealth Group Incorporated		
	UnitedHealth Group Incorporated	13214	26-2697886				UnitedHealthcare of New Mexico, Inc.	NM	IA	UnitedHealthcare Insurance Company	Ownership	100.000	UnitedHealth Group Incorporated		
	UnitedHealth Group Incorporated	95085	06-1172891				UnitedHealthcare of New York, Inc.	NY	IA	AmeriChoice Corporation	Ownership	100.000	UnitedHealth Group Incorporated		
0707	UnitedHealth Group Incorporated	95103	56-1461010				UnitedHealthcare of North Carolina, Inc	NC	IA	UnitedHealthcare, Inc.	Ownership	100.000	UnitedHealth Group Incorporated		
	UnitedHealth Group Incorporated	95186	31-1142815				UnitedHealthcare of Ohio, Inc	H	IA	United HealthCare Services, Inc	Ownership	100.000	UnitedHealth Group Incorporated		
	UnitedHealth Group Incorporated	96903	33-0115166				UnitedHealthcare of Oklahoma, Inc.	0K	IA	United HealthCare Services, Inc	Ownership	100.000	UnitedHealth Group Incorporated		
	UnitedHealth Group Incorporated	95893	93-0938819		0001225824		UnitedHealthcare of Oregon, Inc.	0R	IA	United HealthCare Services, Inc.	Ownership	100.000	UnitedHealth Group Incorporated		
	UnitedHealth Group Incorporated	95220	25-1756858				UnitedHealthcare of Pennsylvania, Inc.	PA	IA	Three Rivers Holdings, Inc.	Ownership	100.000	UnitedHealth Group Incorporated		
	UnitedHealth Group Incorporated UnitedHealth Group Incorporated	95765 95025	95–3939697 52–1130183				UnitedHealthcare of Texas, Inc UnitedHealthcare of the Mid-Atlantic, Inc	TX	IA	UnitedHealthcare, Inc UnitedHealthcare. Inc.	Ownership	100.000	UnitedHealth Group Incorporated UnitedHealth Group Incorporated		
	UnitedHealth Group Incorporated	95591	47-0676824				UnitedHealthcare of the Midlands, Inc.	NE	IA	UnitedHealthcare, Inc.	Ownership	100.000	UnitedHealth Group Incorporated		
	UnitedHealth Group Incorporated	96385	43-1361841				UnitedHealthcare of the Midwest. Inc.	MO	IA	UnitedHealthcare, Inc.	Ownership	100.000	UnitedHealth Group Incorporated		
	UnitedHealth Group Incorporated	95501	41-1488563				UnitedHealthcare of Utah, Inc.	UT	IA	UnitedHealthcare, Inc.	Ownership	100.000	UnitedHealth Group Incorporated		
0707	UnitedHealth Group Incorporated	48038	91-1312551		0001225843		UnitedHealthcare of Washington, Inc.	WA	IA	United HealthCare Services, Inc.	Ownership	100.000	UnitedHealth Group Incorporated		ļ'
9707	UnitedHealth Group Incorporated	95710	39-1555888				UnitedHealthcare of Wisconsin, Inc	WI	IA	UnitedHealthcare, Inc	Ownership	100.000	UnitedHealth Group Incorporated		
							UnitedHealthcare Plan of the River Valley,			UnitedHealthcare Services Company of the					
9707	UnitedHealth Group Incorporated	95378	36-3379945				Inc.	IL	RE	River Valley, Inc.	Ownership	100.000	UnitedHealth Group Incorporated		
		00000	47-0854646				UnitedHealthcare Service LLC UnitedHealthcare Services Company of the	DE	NI A	UnitedHealthcare Insurance Company	Ownership	100.000	UnitedHealth Group Incorporated		
		00000	36-3355110				River Valley, Inc.	DE	UDP	UnitedHealthcare. Inc.	Ownership	100.000	UnitedHealth Group Incorporated		'
		00000	01-0518346				UnitedHealthcare Specialty Benefits, LLC	ME	NIA	Specialty Benefits, LLC	Ownership	100.000	UnitedHealth Group Incorporated		
		00000	41-1922511				UnitedHealthcare, Inc.	DE	UIP	United HealthCare Services, Inc.	Ownership	100.000	UnitedHealth Group Incorporated		
		00000	26-4219191				UpFront Insurance, Agency, LLC	MN	NI A	Savvysherpa, LLC	Ownership.	100.000	UnitedHealth Group Incorporated		
		00000	33-0812827				Upland Outpatient Surgical Center, L.P	CA	NI A	NSC Upland, LLC	Ownership	80.000	UnitedHealth Group Incorporated		38
		00000	26-0382877		0001453198		Urgent Care Holdings, Inc.	DE	NI A	Optum Clinics Intermediate Holdings, Inc	Ownership	100.000	UnitedHealth Group Incorporated		
		00000	. 26-3667220				Urgent Care MSO, LLC	DE	NI A	Urgent Care Holdings, Inc.	Ownership	100.000	UnitedHealth Group Incorporated		·
		00000	75-2613230				Urology Associates of North Texas, P.L.L.C.	TX	NI A	USMD Affiliated Services	Ownership	100.000	UnitedHealth Group Incorporated		
		00000	20-8048861 27-2956222				USMD Administrative Services, L.L.C	TX	NI A NI A	USMD IncUSMD Inc.	Ownership	100.000	UnitedHealth Group Incorporated		
		00000	27-2936222		0001507881		USMD Holdings, Inc.	DE	NIA	WellMed Medical Management, Inc.	Ownership	100.000	UnitedHealth Group Incorporated UnitedHealth Group Incorporated		
		00000	20-8050318		0001307661		USMD Inc.	TX	NIA	USMD Holdings. Inc.	Ownership	100.000	UnitedHealth Group Incorporated		
		00000	35-2446102				USMD PPM, LLC	TX	NI A	USMD Inc.	Ownership	100.000	UnitedHealth Group Incorporated		
		00000					Valley Hospital, L.L.C.	WA	NI A	Surgery Center of Spokane, LLC	Ownership	50.000	UnitedHealth Group Incorporated		1
		00000	87-0757396				Valley Physicians Network, Inc.	CA	NI A	PrimeCare Medical Network, Inc.	Ownership	100.000	UnitedHealth Group Incorporated		
		00000					VERTA MANAGEMENT SERVICES, LLC	DE	NI A	SCA-VERTA, LLC	Ownership	50.000	UnitedHealth Group Incorporated		1
		00000	1		l		Vida Tres Internacional S.A	CHL	NI A	Banmédica S.A.	Ownership	100.000	UnitedHealth Group Incorporated	1	.1

# **SCHEDULE Y**

# PART 1A - DETAIL OF INSURANCE HOLDING COMPANY SYSTEM

1	2	3	4	5	6	7	8	9	10	11	12	13	14	15	16
											Type	If			
											of Control	Control			
											(Ownership,	is		Is an	1
						Name of Securities			Relation-		Board.	Owner-		SCA	
						Exchange		Domi-	ship		Management,	ship		Filing	1
		NAIC				if Publicly Traded	Names of	ciliary	to		Attorney-in-Fact,	Provide		Re-	
Group		Company	ID	Federal		(U.S. or	Parent. Subsidiaries	Loca-	Reporting	Directly Controlled by	Influence.	Percen-	Ultimate Controlling	quired?	,
Code	Croup Nama	Code	Number	RSSD	CIK	International)	Or Affiliates	tion	Entity	(Name of Entity/Person)	Other)		Entity(ies)/Person(s)	(Y/N)	*
Code	Group Name		Number	KSSD	CIK	international)						tage	( - /	( f / N)	+
		00000					Vida Tres Internacional S.A.	CHL	NI A	Saden S.A.	Ownership	0.000	UnitedHealth Group Incorporated		
		00000					Vidaintegra S.A.	CHL		Banmédica S.A.	Ownership	100.000	UnitedHealth Group Incorporated		
		00000					Vidaintegra S.A.	CHL	NI A	Saden S.A.	Ownership	0.000	UnitedHealth Group Incorporated		
		00000					Virtual Therapeutics Corporation	DE		Savvysherpa, LLC	Ownership	66.600	UnitedHealth Group Incorporated		2
		00000	36-3469841				Wauwatosa Outpatient Surgery Center, LLC	DE	NI A	Surgery Centers-West Holdings, LLC	Ownership	100.000	UnitedHealth Group Incorporated		
							Wauwatosa Surgery Center, Limited Partnership			l <sub>w</sub>		F4 000			
			36-3469839					WI	NI A	Wauwatosa Outpatient Surgery Center, LLC	Ownership		UnitedHealth Group Incorporated		39
			20-5429310				Wayland Square Surgicare Acquisition, L.P	RI	NI A	Wayland Square Surgicare GP, Inc.	Ownership	59.000	UnitedHealth Group Incorporated		40
		00000	75-2500274				Wayland Square Surgicare GP, Inc.	RI		Surgery Center Holding, LLC	Ownership	100.000	UnitedHealth Group Incorporated		
		00000	74-2797745				WellMed Medical Management of Florida, Inc	FL	NI A	WellMed Medical Management, Inc.	Ownership		UnitedHealth Group Incorporated		
		00000	74-2786364				WellMed Medical Management, Inc.	TX		Collaborative Care Holdings, LLC	Ownership		UnitedHealth Group Incorporated		2
		00000	41-2250215				WellMed Networks - DFW, Inc	TX	NI A	WellMed Medical Management, Inc.	Ownership	50.000	UnitedHealth Group Incorporated		2
		00000	27-2809113				West Coast Endoscopy Holdings, LLC	DE	NI A	SCA Surgery Holdings, LLC	Ownership	100.000	UnitedHealth Group Incorporated		
							Western Connecticut Orthopedic Surgical								
		00000					Center, LLC	CA	NI A	SCA-Western Connecticut, LLC	Ownership		UnitedHealth Group Incorporated		5
		00000	45-0636596				WESTMED Practice Partners LLC	DE	NI A	Collaborative Care Holdings, LLC	Ownership	100.000	UnitedHealth Group Incorporated		
		00000					Wilmington ASC, LLC	CA	NI A	SCA-Wilmington, LLC	Ownership		UnitedHealth Group Incorporated		
			46-5548304				Winchester Endoscopy, LLC	IL	NI A	SCA-Winchester, LLC	Ownership		.UnitedHealth Group Incorporated		1
			62-1587564				Winter Park, LLC	TN	NI A	SCA-Winter Park, Inc.	Ownership	51.000	UnitedHealth Group Incorporated		1
			52-2102846		0001314524		XLHealth Corporation	MD	NI A	United HealthCare Services, Inc	Ownership	100.000	UnitedHealth Group Incorporated		
		00000	98-1107695				XLHealth Corporation India Private Limited	IND	NI A	XLHealth Corporation	Ownership	100.000	UnitedHealth Group Incorporated		
							Your Health Options Insurance Services, Inc.								
		00000	11-3764012					CA	NI A	PrimeCare Medical Network, Inc	Ownership	100.000	UnitedHealth Group Incorporated		
															1

Asterisk	Explanation Explanation
1	TBD - Minority or additional shareholder information will be disclosed in a future reporting period.
2	The remaining percentage is owned by either: 1) non-affiliated entity(ies), 2) external shareholders, or 3) outside investors.
3	The remaining percentage is owned by Company Officers and/or Directors.
4	The remaining percentage is owned by the former controlling shareholders.
5	The remaining percentage is owned by individual physicians.
6	MSC Lancaster, LLC holds a 81.24% limited partnership interest and a 1% general partnership interest in Antelope Valley Surgery Center, L.P.
7	Surgery Center Holding, LLC holds a 51% general partnership interest and a 23.94% limited partnership interest in B.R.A.S.S. Partnership in Commendam
8	Bakersfield-SC, LLC holds a 25% general partnership interest and a 71% limited partnership interest in Bakersfield Physicians Plaza Surgical Center, L.P.
9	SCA-Citrus, Inc. holds a 52% general partnership interest and a 5% limited partnership interest in Citrus Regional Surgery Center, L.P.
10	SCA-Colorado Springs, LLC holds a 51% general partnership interest and a 44% limited partnership interest in Colorado Springs Surgery Center, Ltd.
11	Connecticut Surgical Center, LLC holds a 51% general partnership interest and a 14% limited partnership interest in Connecticut Surgery Center, Limited Partnership.
12	The remaining 0.353520% owned by external shareholders and 0.016254% owned by Treasury Shares.
13	SCA-Florence, LLC holds a 50% general partnership interest in Florence Surgery Center, L.P.
14	Gadsden Surgery Center, LLC holds a 51% general partnership interest and a 6.5% limited partnership interest in Gadsden Surgery Center, Ltd.
15	SCA-Northeast Georgia Health, LLC holds a 51% general partnership interest and a 35% limited partnership interest in Gainesville Surgery Center, L.P.
16	Surgery Centers-West Holdings, LLC holds a 71% limited partnership interest and a 1% general partnership interest in Golden Triangle Surgicenter, L.P.
1/	Surgery Center of Vero Beach, Inc. holds a 40% general partnership interest and a 59% limited partnership interest in Indian River Surgery Center, Ltd.
18	Redlands Ambulatory Surgery Center holds a 51% general partnership interest and a 7.22% limited partnership interest in Inland Surgery Center, L.P. SC Affiliates also holds a 13.03% limited partnership interest in Inland Surgery Center, L.P.
19	Minority ownership is held by third party shareholders. Corporate name is Inmobiliaria Santa María S.A.
20	Surgery Center of Louisville, LLC holds a 51% general partnership interest and a 14.4% limited partnership interest in Louisville S.C., Ltd.
21	SCA-Eugene, Inc. holds a 51% general partnership interest and a 41% limited partnership interest in McKenzie Surgery Center, L.P.
22	
23	SCA-Mt. Pleasant, LLC holds a 51% general partnership interest and a 44.41% limited partnership interest in Mt. Pleasant Surgery Center, L.P.

Northern Rockies Surgicenter, Inc. holds a 51% general partnership interest and a 4.25% limited partnership interest in Northern Rockies Surgery Center, L.P.  The remaining 2% is owned by external shareholders. Corporate secretarial services for this entity are the responsibility of the portfolio company.  Pomerado Outpatient Surgical Center, Inc. holds a 50.75% general partnership interest and 6% limited partnership interest in Pomerado Outpatient Surgical Center, L.P.  Currently undergoing a liquidation procedure.  Bakersfield Physicians Plaza Surgical Center, L.P. holds a 99% general partnership interest and Physicians Plaza Holdings, LLC holds a 1% limited partnership interest in Southwest Surgical Center of Bakersfield, L.P.  SCA-Herritt, LLC holds a 50.06% general partnership interest in Space Coast Surgery Center, L.P.  SCA-Herritt, LLC holds a 50.08% general partnership interest in Stonegate Surgery Center, L.P.  SCA Stonegate Holdings, LLC holds a 50% general partnership interest and a 49% limited partnership interest in Surgery Center of Clarksville, L.P.  SCA of Clarksville, Inc. holds a 51% general partnership interest and a 49% limited partnership interest in Surgery Center of Des Moines, LLC holds a 51% general partnership interest and a 14.85% limited partnership interest of Des Moines, Ltd., an IA Limited Partnership  Surgery Center of Des Moines, LLC holds a 51% general partnership interest and a 19.95% limited partnership interest in Surgical Center of South Jersey, Limited Partnership.  Surgery Center of Easton, LLC holds a 50% general partnership interest and a 30.5% limited partnership interest in Surgicare of Minneapolis, LLC holds a 50% general partnership interest and a 17.5% limited partnership interest of Minneapolis, LLC holds a 50% general partnership interest in The Surgery Center of Easton, L.P.  Surgery Center of Easton, LLC holds a 57% general partnership interest and a 17.5% limited partnership interest of Minneapolis, LLC holds a 50% general partnership interest and a 17.5% lim	
Pomerado Outpatient Surgical Center, Inc. holds a 50.75% general partnership interest and 6% limited partnership interest in Pomerado Outpatient Surgical Center, L.P.  Ourrently undergoing a liquidation procedure.  Bakersfield Physicians Plaza Surgical Center, L.P. holds a 99% general partnership interest and Physicians Plaza Holdings, LLC holds a 1% limited partnership interest in Southwest Surgical Center of Bakersfield, L.P.  SCA-Merritt, LLC holds a 50.08% general partnership interest in Space Coast Surgery Center, L.P.  SCA Stonegate Holdings, LLC holds a 52% general partnership interest in Surgery Center, L.P.  SCA Stonegate Holdings, LLC holds a 51% general partnership interest and a 49% limited partnership interest in Surgery Center of Clarksville, L.P.  Surgery Center of Des Moines, LLC holds a 51% general partnership interest and a 14.85% limited partnership interest in Surgery Centers of Des Moines, LtC, an IA Limited Partnership  SCA-South Jersey, LLC holds a 51% general partnership interest and a 19.95% limited partnership interest in Surgical Center of South Jersey, Limited Partnership.  SCA-South Jersey, LLC holds a 51% general partnership interest and a 30.5% limited partnership interest in Surgical Center of South Jersey, Limited Partnership.  Surgicare of Minneapolis, LLC holds a 50% general partnership interest in The Surgery Center of Easton, LLC holds a 51% general partnership interest in The Surgery Center of Easton, LP.  Surgery Center of Easton, LLC holds a 51% general partnership interest and a 17.5% limited partnership interest in Three Rivers Surgical Center, L.P.  The general partnership interest and a 17.81 limited partnership interest in Upland Outpatient Surgical Center, L.P.  NSC Upland, LLC holds an 80% general partnership interest and a 10.281% limited partnership interest in Upland Outpatient Surgical Center, L.P.	
Currently undergoing a liquidation procedure.  Bakersfield Physicians Plaza Surgical Center, L.P. holds a 99% general partnership interest and Physicians Plaza Holdings, LLC holds a 1% limited partnership interest in Southwest Surgical Center of Bakersfield, L.P.  SCA-Merritt, LLC holds a 50.08% general partnership interest in Stonegate Surgery Center, L.P.  SCA Stonegate Holdings, LLC holds a 52% general partnership interest and a 49% limited partnership interest in Surgery Center of Clarksville, L.P.  SCA of Clarksville, Inc. holds a 51% general partnership interest and a 49% limited partnership interest in Surgery Center of Des Moines, Ltd., an IA Limited Partnership  SCA-South Jersey, LLC holds a 51% general partnership interest and a 14.85% limited partnership interest in Surgical Center of South Jersey, Limited Partnership  SCA-South Jersey, LLC holds a 51% general partnership interest and a 30.5% limited partnership interest in Surgical Center of South Jersey, Limited Partnership  SUrgicare of Minneapolis, LLC holds a 50% general partnership interest and a 30.5% limited partnership interest in Surgicare of Minneapolis, Ltd., a MN Limited Partnership  Surgery Center of Easton, LLC holds a 57% general partnership interest in The Surgery Center of Easton, L.P.  Muskogee Surgical Investors, LLC holds a 57% general partnership interest and a 17.5% limited partnership interest in Three Rivers Surgical Center, L.P.  The general partnership interest of 89.77% is held by United Healthcare, Porciose, Inc. (UHC). UHS also holds 100% of the limited partnership interests. When combining general and limited partner interests, UHS owns 94.18% and UHC or 180.00% of the limited partnership interest.	
Bakersfield Physicians Plaza Surgical Center, L.P. holds a 99% general partnership interest and Physicians Plaza Holdings, LLC holds a 1% limited partnership interest in Southwest Surgical Center of Bakersfield, L.P.  SCA—Herritt, LLC holds a 50.00% general partnership interest in Space Coast Surgery Center, L.P.  SCA Stonegate Holdings, LLC holds a 52% general partnership interest in Stonegate Surgery Center of L.P.  SCA of Clarksville, Inc. holds a 51% general partnership interest and a 49% limited partnership interest in Surgery Center of Des Moines, LLC holds a 51% general partnership interest and a 48% limited partnership interest in Surgery Center of Des Moines, LLC holds a 51% general partnership interest and a 14.85% limited partnership interest in Surgery Center of Des Moines, LLC holds a 51% general partnership interest and a 19.95% limited partnership interest in Surgical Center of South Jersey, Limited Partnership.  SCA—South Jersey, LLC holds a 51% general partnership interest and a 19.95% limited partnership interest in Surgical Center of South Jersey, Limited Partnership.  Surgicare of Minneapolis, LLC holds a 50% general partnership interest and a 30.5% limited partnership interest in Surgicare of Minneapolis, Ltd., a MN Limited Partnership.  Surgery Center of Easton, LLC holds a 57% general partnership interest in Three Surgery Center of Easton, LP.  Muskogee Surgical Investors, LLC holds a 57% general partnership interest and a 17.5% limited partnership interest in Three Rivers Surgical Care, L.P.  The general partnership interest of 89.77% is held by United HealthCare Services, Inc. (UHC). UHS also holds 100% of the limited partnership interests. When combining general and limited partner interests, UHS owns 94.18% and UHC on NSC Upland, LLC holds an 80% general partnership interest and a 12.81% limited partnership interest in Upland Outpatient Surgical Center, L.P.	
SCA-Merritt, LLC holds a 50.08% general partnership interest in Space Coast Surgery Center, Ltd.  SCA Stonegate Holdings, LLC holds a 52% general partnership interest in Stonegate Surgery Center, L.P.  SCA of Clarksville, Inc. holds a 51% general partnership interest and a 49% limited partnership interest in Surgery Center of Des Moines, Ltd., an IA Limited Partnership  SCA-South Jersey, LLC holds a 51% general partnership interest and a 14.85% limited partnership interest in Surgery Center of Des Moines, Ltd., an IA Limited Partnership  SCA-South Jersey, LLC holds a 51% general partnership interest and a 19.95% limited partnership interest in Surgical Center of South Jersey, Limited Partnership.  SCA-South Jersey, LLC holds a 51% general partnership interest and a 19.95% limited partnership interest in Surgical Center of South Jersey, Limited Partnership.  Surgicare of Minneapolis, LLC holds a 50% general partnership interest and a 30.5% limited partnership interest in Surgicare of Minneapolis, LLC holds a 57% general partnership interest in The Surgery Center of Easton, L.P.  Muskogee Surgical Investors, LLC holds a 51% general partnership interest and a 17.5% limited partnership interest in Three Rivers Surgical Care, L.P.  The general partnership interest of 89.77% is held by United HealthCare Services, Inc. (UHS) and 10.23% is held by UnitedHealthCare, Inc. (UHC). UHS also holds 100% of the limited partnership interests. When combining general and limited partner interests, UHS owns 94.18% and UHC on NSC Upland, LLC holds an 80% general partnership interest and a 12.81% limited partnership interest in Upland Outpatient Surgical Center, L.P.	
SCA Stonegate Holdings, LLC holds a 52% general partnership interest in Stonegate Surgery Center, L.P.  SCA of Clarksville, Inc. holds a 51% general partnership interest and a 49% limited partnership interest in Surgery Center of Clarksville, L.P.  Surgery Center of Des Moines, LLC holds a 51% general partnership interest and a 14.85% limited partnership interest in Surgery Centers of Des Moines, Ltd., an IA Limited Partnership  SCA-South Jersey, LLC holds a 51% general partnership interest and a 19.95% limited partnership interest in Surgical Center of South Jersey, Limited Partnership.  SCA-South Jersey, LLC holds a 51% general partnership interest and a 30.5% limited partnership interest in Surgicare of Minneapolis, LLC holds a 50% general partnership interest and a 30.5% limited partnership interest in Surgicare of Minneapolis, Ltd., a MN Limited Partnership  Surgery Center of Easton, LLC holds a 57% general partnership interest in The Surgery Center of Easton, L.P.  Muskogee Surgical Investors, LLC holds a 51% general partnership interest and a 17.5% limited partnership interest in Three Rivers Surgical Care, L.P.  The general partnership interest of 89.77% is held by United HealthCare Services, Inc. (UHS) and 10.23% is held by UnitedHealthCare Services, Inc. (UHC). UHS also holds 100% of the limited partnership interests. When combining general and limited partner interests, UHS owns 94.18% and UHC of 38.  NSC Upland, LLC holds an 80% general partnership interest and a 12.81% limited partnership interest in Upland Outpatient Surgical Center, L.P.	
SCA of Clarksville, Inc. holds a 51% general partnership interest and a 49% limited partnership interest in Surgery Center of Clarksville, L.P.  Surgery Center of Des Moines, LLC holds a 51% general partnership interest and a 14.85% limited partnership interest in Surgery Centers of Des Moines, Ltd., an IA Limited Partnership.  SCA-South Jersey, LLC holds a 51% general partnership interest and a 19.95% limited partnership interest in Surgical Center of South Jersey, Limited Partnership. SC Affiliates, LLC also holds a 0.73% limited partnership interest in Surgical Center of South Jersey, Limited Partnership.  Surgicare of Minneapolis, LLC holds a 50% general partnership interest and a 30.5% limited partnership interest in Surgicare of Minneapolis, Ltd., a MN Limited Partnership.  Surgery Center of Easton, LLC holds a 50% general partnership interest in The Surgery Center of Easton, L.P.  Muskogee Surgical Investors, LLC holds a 51% general partnership interest and a 17.5% limited partnership interest in Three Rivers Surgical Care, L.P.  The general partnership interest of 89.77% is held by United HealthCare Services, Inc. (UHS) and 10.23% is held by UnitedHealthCare, Inc. (UHC). UHS also holds 100% of the limited partnership interests. When combining general and limited partner interests, UHS owns 94.18% and UHC on NSC Upland, LLC holds an 80% general partnership interest and a 12.81% limited partnership interest in Upland Outpatient Surgical Center, L.P.	
Surgery Center of Des Moines, LLC holds a 51% general partnership interest and a 14.85% limited partnership interest in Surgery Centers of Des Moines, Ltd., an IA Limited Partnership.  SCA-South Jersey, LLC holds a 51% general partnership interest and a 19.95% limited partnership interest in Surgical Center of South Jersey, Limited Partnership. SC Affiliates, LLC also holds a 0.73% limited partnership interest in Surgical Center of South Jersey, Limited Partnership.  Surgicare of Minneapolis, LLC holds a 50% general partnership interest and a 30.5% limited partnership interest in Surgicare of Minneapolis, Ltd., a MN Limited Partnership.  Surgery Center of Easton, LLC holds a 57% general partnership interest in These Surgery Center of Easton, L.P.  Muskogee Surgical Investors, LLC holds a 51% general partnership interest and a 17.5% limited partnership interest in Three Rivers Surgical Care, L.P.  The general partnership interest of 89.77% is held by United HealthCare Services, Inc. (UHS) and 10.23% is held by UnitedHealthCare, Inc. (UHC). UHS also holds 100% of the limited partnership interests. When combining general and limited partner interests, UHS owns 94.18% and UHC or NSC Upland, LLC holds an 80% general partnership interest and a 12.81% limited partnership interest in Upland Outpatient Surgical Center, L.P.	
SCA-South Jersey, LLC holds a 51% general partnership interest and a 19.95% limited partnership interest in Surgical Center of South Jersey, Limited Partnership. SC Affiliates, LLC also holds a 0.73% limited partnership interest in Surgical Center of South Jersey, Limited Partnership.  Surgicare of Minneapolis, LLC holds a 50% general partnership interest and a 30.5% limited partnership interest in Surgicare of Minneapolis, Ltd., a MN Limited Partnership.  Surgery Center of Easton, LLC holds a 57% general partnership interest in The Surgery Center of Easton, L.P.  Muskogee Surgical Investors, LLC holds a 51% general partnership interest and a 17.5% limited partnership interest in Three Rivers Surgical Care, L.P.  The general partnership interest of 89.77% is held by United HealthCare Services, Inc. (UHS) and 10.23% is held by UnitedHealthCare, Inc. (UHC). UHS also holds 100% of the limited partnership interests. When combining general and limited partner interests, UHS owns 94.18% and UHC on NSC Upland, LLC holds an 80% general partnership interest and a 12.81% limited partnership interest in Upland Outpatient Surgical Center, L.P.	
Surgicare of Minneapolis, LLC holds a 50% general partnership interest and a 30.5% limited partnership interest in Surgicare of Minneapolis, Ltd., a MN Limited Partnership	
Surgery Center of Easton, LLC holds a 57% general partnership interest in The Surgery Center of Easton, L.P.  Muskogee Surgical Investors, LLC holds a 51% general partnership interest and a 17.5% limited partnership interest in Three Rivers Surgical Care, L.P.  The general partnership interest of 89.77% is held by United HealthCare Services, Inc. (UHS) and 10.23% is held by UnitedHealthCare, Inc. (UHC). UHS also holds 100% of the limited partnership interests. When combining general and limited partner interests, UHS owns 94.18% and UHC on the limited partnership interest and a 12.81% limited partnership interest and a 12.81% limited partnership interest in Upland Outpatient Surgical Center, L.P.	ship.
Muskogee Surgical Investors, LLC holds a 51% general partnership interest and a 17.5% limited partnership interest in Three Rivers Surgical Care, L.P.  The general partnership interest of 89.77% is held by United HealthCare Services, Inc. (UHS) and 10.23% is held by UnitedHealthCare, Inc. (UHC). UHS also holds 100% of the limited partnership interests. When combining general and limited partner interests, UHS owns 94.18% and UHC o  NSC Upland, LLC holds an 80% general partnership interest and a 12.81% limited partnership interest in Upland Outpatient Surgical Center, L.P.	
37	
38NSC Upland, LLC holds an 80% general partnership interest and a 12.81% limited partnership interest in Upland Outpatient Surgical Center, L.P.	
	owns 5.83%
100 Western Outstand Communic Control III Chalde a Eff Limited control in Western Limited Destaurable	
39 Wauwatosa Outpatient Surgery Center, LLC holds a 51% limited partnership interest in Wauwatosa Surgery Center, Limited Partnership	
40 Wayland Square Surgicare GP, Inc. holds a 40% general partnership interest and a 59% limited partnership interest in Wayland Square Surgicare Acquisition, L.P.	

## SUPPLEMENTAL EXHIBITS AND SCHEDULES INTERROGATORIES

The following supplemental reports are required to be filed as part of your statement filing. However, in the event that your company does not transact the type of business for which the special report must be filed, your response of NO to the specific interrogatory will be accepted in lieu of filing a "NONE" report and a bar code will be printed below. If the supplement is required of your company but is not being filed for whatever reason enter SEE EXPLANATION and provide an explanation following the interrogatory questions.

		Response
1.	Will the Medicare Part D Coverage Supplement be filed with the state of domicile and the NAIC with this statement?	NO
	Explanation:	
1.	The Company does not offer stand-alone Medicare Part D product.	
1.	Bar Code:  Medicare Part D Coverage Supplement [Document Identifier 365]	

# **OVERFLOW PAGE FOR WRITE-INS**

Addition	al Write-ins for Assets Line 25				
			Current Statement Date	)	4
		1	2	3	
				Net Admitted Assets	Prior Year Net
		Assets	Nonadmitted Assets	(Cols. 1 - 2)	Admitted Assets
2504.	Miscellaneous Receivables	3,721	3,721	0	0
2505.	Service Fee Billing	1,861	1,861	0	0
2597.	Summary of remaining write-ins for Line 25 from overflow page	5,582	5,582	0	0

## **SCHEDULE A - VERIFICATION**

Real Estate

		1	2
			Prior Year Ended
		Year to Date	December 31
1.	Book/adjusted carrying value, December 31 of prior year		
2.	Cost of acquired:		
	2.1 Actual cost at time of acquisition		
	2.2 Additional investment made after acquisition		
3.	Current year change in encumbrances		
4.	Total gain (loss) on disposals		
5.	Deduct amounts received on disposals		
6.	Total foreign exchange change in book/adjusted rying		
7.	Deduct current year's other than temporary impailment recognized		
8.	Deduct current year's depreciation		
9.	Book/adjusted carrying value at the end of current period (Lines 1+2+3+4-5+6-7-8)		
10.	Deduct total nonadmitted amounts		
11.	Statement value at end of current period (Line 9 minus Line 10)		

## **SCHEDULE B - VERIFICATION**

Mortgage Loans

	Mortgage Loans	ı	1
		1	2
			Prior Year Ended
		Year to Date	December 31
1.	Book value/recorded investment excluding accrued interest, December 31 of prior year		
2.	Cost of acquired:		
	2.1 Actual cost at time of acquisition		
	2.2 Additional investment made after acquisition		
3.	Capitalized deferred interest and other		
4.	Accrual of discount		
5.	Unrealized valuation increase (decrease)		
6.	Total gain (loss) on disposals		
7.	Deduct amounts received on disposals		
8.	Deduct amortization of premium and mortgage in lest plantage and mitmed sees		
9.	Total foreign exchange change in book value/receded investment exchange accrued interest		
10.	Deduct current year's other than temporary impairment recognized		
11.	Book value/recorded investment excluding accrued interest at end of current period (Lines 1+2+3+4+5+6-7-8+9-10)		
12.	Total valuation allowance		
13.	Subtotal (Line 11 plus Line 12)		
14.	Deduct total nonadmitted amounts		
15.	Statement value at end of current period (Line 13 minus Line 14)		

## **SCHEDULE BA - VERIFICATION**

Other Long-Term Invested Assets

	Other Long-Term Invested Assets		
		1	2
			Prior Year Ended
		Year to Date	December 31
1.	Book/adjusted carrying value, December 31 of prior year	13,660,076	15,752,782
2.	Cost of acquired:		
	2.1 Actual cost at time of acquisition	0	0
	2.2 Additional investment made after acquisition	0	0
3.	Capitalized deferred interest and other	0	0
4.	Capitalized deferred interest and other  Accrual of discount	0	0
5.	Unrealized valuation increase (decrease)	0	0
6.	Total gain (loss) on disposals	0	0
7.	Deduct amounts received on disposals	0	2,424
8.	Deduct amortization of premium and depreciation	936,500	2,090,282
9.	Total foreign exchange change in book/adjusted carrying value	0	0
10.	Deduct current year's other than temporary impairment recognized	0	0
11.	Book/adjusted carrying value at end of current period (Lines 1+2+3+4+5+6-7-8+9-10)	12,723,576	13,660,076
12.	Deduct total nonadmitted amounts	0	0
13.	Statement value at end of current period (Line 11 minus Line 12)	12,723,576	13,660,076

## **SCHEDULE D - VERIFICATION**

Bonds and Stocks

		1	2
			Prior Year Ended
		Year to Date	December 31
1.	Book/adjusted carrying value of bonds and stocks, December 31 of prior year	577, 108, 274	622,912,802
2.	Cost of bonds and stocks acquired	115,908,338	166,980,704
3.	Accrual of discount	181,250	131,312
4.	Unrealized valuation increase (decrease)	0	0
5.	Total gain (loss) on disposals	(137,536)	963,977
6.	Deduct consideration for bonds and stocks disposed of	110,369,141	205,250,586
7.	Deduct amortization of premium	3,412,399	8,629,935
8.	Total foreign exchange change in book/adjusted carrying value		
9.	Deduct current year's other than temporary impairment recognized	49,839	0
10.	Total investment income recognized as a result of prepayment penalties and/or acceleration fees	0	0
11.	Book/adjusted carrying value at end of current period (Lines 1+2+3+4+5-6-7+8-9+10)	579,228,947	577, 108, 274
12.	Deduct total nonadmitted amounts	0	0
13.	Statement value at end of current period (Line 11 minus Line 12)	579,228,947	577, 108, 274

## **SCHEDULE D - PART 1B**

Showing the Acquisitions, Dispositions and Non-Trading Activity

During the Current Quarter for all Bonds and Preferred Stock by NAIC Designation.

Barring	the Current Quarter 10		erred Stock by NAIC		F			0
	1 Book/Adjusted	2	3	4	5 Book/Adjusted	6 Book/Adjusted	/ Book/Adjusted	8 Book/Adjusted
	Carrying Value	Acquisitions	Dispositions	Non-Trading Activity	Carrying Value	Carrying Value	Carrying Value	Carrying Value
	Beginning	During	During	During	End of	End of	End of	December 31
NAIC Designation	of Current Quarter	Current Quarter	Current Quarter	Current Quarter	First Quarter	Second Quarter	Third Quarter	Prior Year
BONDS								
1. NAIC 1 (a)	530,289,770	1,659,225,451	1,647,811,067	(1,668,156)	530,289,770	540,035,998	0	543,055,202
2. NAIC 2 (a)		10,463,139	9,478,203	145,889	68,237,248	69,368,073	0	64,873,695
3. NAIC 3 (a)	0	0	0	0	0	0	0	0
4. NAIC 4 (a)	0	0	0	0	0	0	0	0
5. NAIC 5 (a)	0	0	0	0	0	0	0	0
6. NAIC 6 (a)	0	0	0	0	0	0	0	0
7. Total Bonds	598,527,018	1,669,688,590	1,657,289,270	(1,522,267)	598,527,018	609,404,071	0	607,928,897
PREFERRED STOCK								
8. NAIC 1	0	0	0	0	0	0	0	
9. NAIC 2	0	0	0	0	0	0	0	
10. NAIC 3	0	0	0	0	0	0	0	c
11. NAIC 4	0	0	0	0	0	0	0	0
12. NAIC 5	0	0	0	0	0	0	0	
13. NAIC 6	0	0	0	0	0	0	0	(
14. Total Preferred Stock	0	0	0	0	0	0	0	(
15. Total Bonds and Preferred Stock	598,527,018	1,669,688,590	1,657,289,270	(1,522,267)	598,527,018	609,404,071	0	607,928,897

(a) Book/Adjusted Carrying Value column for the end of the current reporting period includes the following amount of short-term and cash equivalent bonds by NAIC designation:

NAIC 1 \$ \_\_\_\_\_\_\_ 0 ; NAIC 2 \$ \_\_\_\_\_\_ 0 ; NAIC 3 \$ \_\_\_\_\_\_ 0 NAIC 4 \$ \_\_\_\_\_\_ 0 ; NAIC 5 \$ \_\_\_\_\_\_ 0 ; NAIC 6 \$ \_\_\_\_\_\_ 0

## **SCHEDULE DA - PART 1**

Short-Term Investments

	1 Book/Adjusted Carrying Value	2 Par Value	3 Actual Cost	4 Interest Collected Year-to-Date	5 Paid for Accrued Interest Year-to-Date
9199999 Totals	30, 175, 124	XXX	30,189,380	73,450	34,142

## **SCHEDULE DA - VERIFICATION**

Short-Term Investments

		1	2
		Year To Date	Prior Year Ended December 31
1.	Book/adjusted carrying value, December 31 of prior year	25,322,173	72,588,794
2.	Cost of short-term investments acquired	3,234,208,673	7,340,713,104
3.	Accrual of discount	55,696	39,765
4.	Unrealized valuation increase (decrease)	0	0
5.	Total gain (loss) on disposals	0	0
6.	Deduct consideration received on disposals	3,229,335,373	7,387,919,970
7.	Deduct amortization of premium	76,045	99,520
8.	Total foreign exchange change in book/adjusted carrying value	0	0
9.	Deduct current year's other than temporary impairment recognized	0	0
10.	Book/adjusted carrying value at end of current period (Lines 1+2+3+4+5-6-7+8-9)	30 , 175 , 124	25,322,173
11.	Deduct total nonadmitted amounts	0	0
12.	Statement value at end of current period (Line 10 minus Line 11)	30, 175, 124	25,322,173

# Schedule DB - Part A - Verification - Options, Caps, Floors, Collars, Swaps and Forwards NONE

Schedule DB - Part B - Verification - Futures Contracts

## NONE

Schedule DB - Part C - Section 1 - Replication (Synthetic Asset) Transactions (RSATs) Open **NONE** 

Schedule DB-Part C-Section 2-Reconciliation of Replication (Synthetic Asset) Transactions Open **NONE** 

Schedule DB - Verification - Book/Adjusted Carrying Value, Fair Value and Potential Exposure of Derivatives

NONE

# **SCHEDULE E - PART 2 - VERIFICATION**

(Cash Equivalents)

	(Odon Equivalents)	1	2
		Year To Date	Prior Year Ended December 31
1.	Book/adjusted carrying value, December 31 of prior year	136,578,552	7,924,332
2.	Cost of cash equivalents acquired	2,651,947,344	137,781,407
3.	Accrual of discount	2,186	1,320
4.	Unrealized valuation increase (decrease)	4,912	(2,995)
5.	Total gain (loss) on disposals	0	0
6.	Deduct consideration received on disposals	2,570,040,504	9,125,000
7.	Deduct amortization of premium	1, 162	512
8.	Total foreign exchange change in book/adjusted carrying value	0	0
9.	Deduct current year's other than temporary impairment recognized	0	0
10.	Book/adjusted carrying value at end of current period (Lines 1+2+3+4+5-6-7+8-9)	218,491,328	136,578,552
11.	Deduct total nonadmitted amounts	0	0
12.	Statement value at end of current period (Line 10 minus Line 11)	218,491,328	136,578,552

# Schedule A - Part 2 - Real Estate Acquired and Additions Made **NONE**

Schedule A - Part 3 - Real Estate Disposed NONE

Schedule B - Part 2 - Mortgage Loans Acquired and Additions Made NONE

Schedule B - Part 3 - Mortgage Loans Disposed, Transferred or Repaid

NONE

## **SCHEDULE BA - PART 2**

Charries Other Lang Tame Invested	A A COLUDED AND ADDITIONS MADE During the Comment Occurs	
Snowing Other Long-Term invested	Assets ACQUIRED AND ADDITIONS MADE During the Current Quarter	

1	2	Location		5	6	7	8	9	10	11	12	13
·	<del>-</del>	3	4	-	-						Commitment	
		-				Date	Type	Actual Cost	Additional		for	
CUSIP				Name of Vendor	NAIC	Originally	and	at Time of	Investment Made	Amount of	Additional	Percentage of
Identification	Name or Description	City	State	or General Partner	Designation	Acquired	Strategy	Acquisition	After Acquisition	Encumbrances	Investment	Ownership
							<del></del>					
							tt					
							1					
					-		ļ					
							<b></b>					
					-		<del> </del>		-			
							tt					
					-		ļ					
							<del> </del>		-			-
I							tt					-
							İ					
4699999 - Totals												XXX

## **SCHEDULE BA - PART 3**

Showing Other Long-Term Invested Assets DISPOSED, Transferred or Repaid During the Current Quarter

1	2	Location		5	6	7	8		Change i	in Book/Adji	usted Carry	ing Value	-	15	16	17	18	19	20
		3	4	1		1		9	10	11	12	13	14						1
							Book/			Current				Book/					1
							Adjusted			Year's		Total	Total	Adjusted					1
							Carrying		Current	Other		Change in	Foreign	Carrying					1
							Value		Year's	Than	Capital-		Exchange	Value		Foreign			1
							Less	Unrealized	(Depre-	Temporary	ized	Adjusted	Change in	Less		Exchange			1
							Encum-	Valuation	ciation) or	Impair-	Deferred	Carrying	Book/	Encum-		Gain	Realized	Total	i
					Date		brances,	Increase	(Amorti-	ment	Interest	Value	Adjusted	brances		(Loss)	Gain	Gain	Invest-
CUSIP				Name of Purchaser or	Originally	Disposal	Prior	(De-	zation)/	Recog-	and	(9+10-	Carrying	on	Consid-	on	(Loss) on	(Loss) on	ment
Identification	Name or Description	City	State	Nature of Disposal	Acquired	Date	Year	crease)	Accretion	nized	Other	Ì1+12)	Value	Disposal	eration	Disposal	Disposal	Disposal	Income
	US Bancorp Guar Fed LIHTC Fd 2012-5 Prv P	***************************************	MO	Paydown	07/02/2012		178,913	0	(178,913)	0	0	(178,913)	0	178,913	0	0	0	0	0
	aranteed Federal Low Income Housin	g Tax Credit - Unaffiliated					178,913	0	(178,913)	0	0	(178,913)	0	178,913	0	0	0	0	0
	Enterprise N Guar Fed LIHTC PrvPlc CS			Paydown	08/27/2013		289,337	0	(289,337)	0	0	(289,337)	0	289,337	0	0	0	0	0
	n-Guaranteed Federal Low Income H	ousing Tax Credit - Unaffil	liated				289,337	0	(289,337)	0	0	(289, 337)	0	289,337	0	0	0	0	0
4499999. Tota	al - Unaffiliated						468,250	0	(468,250)	0	0	(468,250)	0	468,250	0	0	0	0	0
4599999. Tota	al - Affiliated						0	0	0	0	0	0	0	0	0	0	0	0	0
						<del> </del>	+												
						<b>†</b>													
						ļ	<b></b>												ļ
					- }	ļ	<b></b>	ļ		ļ			ļ						ļ
						<b></b>													
4000000 T	L-1-						400	-	/ 400 5==:	-	-	/ 400 . 5	-	400.0==		-	-	-	-
4699999 - To	tais						468,250	0	(468,250)	0	0	(468,250)	0	468,250	0	0	0	0	0

## **SCHEDULE D - PART 3**

Show All Long-Term Bonds and Stock Acquired During the Current Quarter

				Long-Term Bonds and Stock Acquired During the Current Quarte					
1	2	3	4	5	6	7	8	9	10
									NAIC Desig-
									nation or
					Number of			Paid for Accrued	Market
CUSIP			Date		Shares of			Interest and	Indicator
Identification	Description	Foreign	Acquired	Name of Vendor	Stock	Actual Cost	Par Value	Dividends	(a)
	US Treasury Note 2.750% 02/15/28	. c.o.g	04/30/2018	Various	0.00	9,543,713	9,730,000	53.576	1
	US Treasury Note 0.875% 06/15/19	-	05/02/2018	Merrill Lynch		492.070	500,000	1,671	1
	US Treasury Note 1.250% 05/31/19		05/01/2018	Deutsche Bank		1.581.938	1,600,000	8,407	1
	otal - Bonds - U.S. Governments	-			***************************************	11.617.721	11.830.000	63.654	XXX
	FNMA Pool MA3332 MBS	1	04/05/2018	Goldman Sachs	T	2,392,872	2,393,152	1,163	
		.	04/03/2010	OUTUMAIT SACIIS					
	otal - Bonds - U.S. Special Revenues					2,392,872	2,393,152	1,163	XXX
	AIG GLOBAL FUNDI Corp Note Non Call Prv Plc 1.950% 10/18/19		05/21/2018	US Bank			340,000	645	1FE
	AIG GLOBAL FUNDI Corp Note Non Call Prv Pic 2.795% 06/25/21		06/20/2018	Deutsche Bank		196,000	196,000	0	1FE
	ALEXANDRIA REAL Corp Note Call MW 4.000% 01/15/24		06/12/2018	JP Morgan Chase		999,330	1,000,000	0	2FE
	ALLY MASTER OWNE AMOT 2018-2 A ABS 3.290% 05/15/23		05/22/2018	CitiGroup		2,469,977	2,470,000		1FE
02665W-BE-0	AMERICAN HONDA F Corp Note MW 1.200% 07/12/19		05/15/2018	Market Axess		643,564	655,000	2,729	
	BMW US CAP LLC Corp Note Non Call Prv Plc 2.749% 04/12/21	-	04/05/2018	CitiGroup	<b></b>	376,000	376,000	0	1FE
	BANK OF AMER CRP Corp Note Call 3.499% 05/17/22	.	05/14/2018	Merrill Lynch		1,465,000	1,465,000	0	1FE
	CITIGROUP INC Corp Note Call 4.075% 04/23/29	-    -	04/16/2018	CitiGroup	·	1,215,000	1,215,000	0	2FE
	CITIZENS BANK NA Corp Note Non Call 2.889% 05/26/20	-	05/02/2018	CitiGroup	·	502,776	500,000	2,339	
	CONSOLIDATED EDI Corp Note Non Call 2.735% 06/25/21	-	06/21/2018	CitiGroup	·	426,000	426,000		1FE
	CONSUMERS ENERGY Corp Note MW 6.700% 09/15/19	-	06/12/2018	Wachovia Bank		837,016	800,000	13,251	1FE
	DAIMLER FINANCE Corp Note MW Prv Pic 1.500% 07/05/19	-	05/02/2018	Barclays Group Inc.	·	275,710	280,000	1,388	1FE
	DAIMLER FINANCE Corp Note Non Call Prv Plc 2.753% 05/04/20	-	04/30/2018	RBS Securities	- }	150,000 368.196	150,000		1FE
	DUKE REALTY Corp Note CALL 3.250% 06/30/26		04/17/2018	Deutsche Bank		1.214.867	1,276,000		
291011-AY-0	EMERSON ELECTRIC Corp Note MW 4.875% 10/15/19		04/1//2018	Morgan Stanley		180.715	176,000	1,263	
	ENERGY TRANSFER Corp Note Call MW 4.800% 09/15/23		06/05/2018	Mizuho Investor Sec Co		484.641	485.000		2FE
	GM Financial Aut GMALT 2018-2 A3 ABS 3.060% 06/21/21		06/19/2018	Barclays Group Inc.		1.324.924	1.325.000		1FE
	GENERAL DYNAMICS Corp Note Non Call 2.645% 05/11/20	-	05/08/2018	Merrill Lynch		1,324,924	1,323,000		1FE
	GEN MOTORS FIN Corp Note MW 3.500% 07/10/19	-	06/01/2018	RBC Capital Markets		146.888	146,000	2.058	2FE
	GOLDMAN SACHS GP Corp Note Non Call 3.080% 02/23/23		06/04/2018	Goldman Sachs		1.198.632	1,200,000	1,437	1FE
	Honda Auto Recei HAROT 2018-2 A3 ABS 3.010% 05/18/22	-	05/22/2018	Barclays Group Inc.		2.484.946	2.485.000	1,457	1FE
	KEY BANK NA Corp Note Non Call Prv Plc 1.600% 08/22/19		06/06/2018	Keybanc Capital Markets		492.520		2.356	1FE
	KRAFT HEINZ FOOD Corp Note Call MW 4.000% 06/15/23		06/04/2018	Barclays Group Inc.		1, 172, 685	1.175.000		2FE
	MID-AMER APT LP Corp Note Call MW 4.200% 06/15/28		05/07/2018	Wachovia Bank		954,269	960,000		2FE
	NISSAN MOTOR ACC Corp Note MW Prv Plc 1.550% 09/13/19	-	06/12/2018	CitiGroup		313.454	319,000	1.241	1FE
	ORACLE CORP Corp Note 5.000% 07/08/19	-	06/14/2018	Market Axess		768.098	750,000	16.667	1FE
	PROTECTIVE LIFE Corp Note Non Call Prv Pic 1.555% 09/13/19		06/12/2018	RBS Securities		684.780	696.000	2.706	
	PROTECTIVE LIFE Corp Note Non Call Prv Plc 2.856% 06/28/21		06/21/2018	Barclays Group Inc.		350.000	350.000		1FE
	CHARLES SCHWAB Corp Note Call 2.651% 05/21/21	-	05/17/2018	Credit Suisse		660,000		0	1FE
	SUNOCO LOGISTICS Corp Note Call MW 4.250% 04/01/24		06/12/2018	Goldman Sachs		959.728	970,000	8,360	
	USAA CAP CORP Corp Note MW Prv Plc 3.000% 07/01/20		06/26/2018	Deutsche Bank		351.542	352.000	0	1FE.
	UNION BANK NA Corp Note Call 2.250% 05/06/19		04/11/2018	Stifel Nicolaus & Co.		994,640	1,000,000	9,813	1FE
	VERIZON COMM INC Corp Note MW Prv Plc 4.329% 09/21/28	_	06/21/2018	Taxable Exchange		508.114		0	2FE
931142-EH-2	WALMART INC Corp Note Non Call 2.565% 06/23/21	.	06/20/2018	CitiGroup		492,000		0	1FE
	WELLTOWER INC Corp Note Call MW 4.250% 04/15/28	.   [	04/03/2018	Merrill Lynch		789,676		0	2FE
67077M-AD-0	NUTRIEN LTD Corp Note Call MW 3.000% 04/01/25	. A[	04/10/2018	Tax Free Exchange		1,011,596	1,065,000	799	2FE
05964H-AG-0	BANCO SANTANDER Corp Note Non Call 3.848% 04/12/23	D	04/09/2018	CitiGroup	L	1,000,000	1,000,000	0	1FE
	SANTANDER UK PLC Corp Note Non Call 2.941% 06/01/21	. D	05/23/2018	CitiGroup		1,505,000	1,505,000	0	1FE
	otal - Bonds - Industrial and Miscellaneous (Unaffiliated)					30,470,459	30,592,114	80.248	XXX
	- Bonds - Part 3					44,481,052	44,815,266	145.065	XXX
						, , , .	, .,	-, -, -	
	- Bonds - Part 5					XXX	XXX	XXX	XXX
8399999. Total						44,481,052	44,815,266	145,065	XXX
8999997. Total	- Preferred Stocks - Part 3					0	XXX	0	XXX
8999998, Total	- Preferred Stocks - Part 5					XXX	XXX	XXX	XXX
	- Preferred Stocks					0	XXX	0	XXX
						-			
	- Common Stocks - Part 3					0	XXX	0	XXX
	- Common Stocks - Part 5		<u></u>			XXX	XXX	XXX	XXX
9799999. Total	- Common Stocks					0	XXX	0	XXX
	- Preferred and Common Stocks					0	XXX	0	XXX
9999999 - Tota						44.481.052	XXX	145.065	XXX
	non atoms bearing the NAIC market indicator "II" provide: the number of a			Λ		44,461,002	^^^	140,000	

# **SCHEDULE D - PART 4**

					Show All Lo	ng-Term Bo	onds and Stoc	k Sold, Red	deemed or 0	Otherwise I	Disposed of	of During t	he Current	Quarter							
1	2	3	4	5	6	7	8	9	10	Ch	nange In Bo	ok/Adjusted	Carrying Va	lue	16	17	18	19	20	21	22
										11	12	13	14	15							
												1	Total	_Total							NAIC
												Current	Change in	Foreign	Daal./				David		Desig-
									Drier Veer		0	Year's	Book/	Exchange	Book/	Foreign			Bond	Ctatad	nation
									Prior Year Book/	Lingadiand	Current	Other Than	,	Change in	Adjusted Carrying	Foreign Exchange	Realized		Interest/ Stock	Stated Con-	or Market
CUSIP					Number of				Adjusted	Unrealized Valuation	Year's (Amor-	Temporary Impairment	Carrying Value	Book /Adjusted	Value at	Gain	Gain	Total Gain	Dividends	tractual	In-
Ident-		For-	Disposal	Name	Shares of	Consid-		Actual	Carrying	Increase/	tization)/	Recog-	(11 + 12 -	Carrying	Disposal	(Loss) on	(Loss) on	(Loss) on	Received	Maturity	dicator
ification	Description	eian		of Purchaser	Stock	eration	Par Value	Cost	Value	(Decrease)	Accretion	nized	13)	Value	Date	Disposal	Disposal	Disposal	DuringYear	Date	(a)
36220N-VU-8	GNMA Pool 283327 MBS 9.000% 12/15/19		06/01/2018 .	Paydown		53	53	53	53	0	0	0	0		53	0	0	0	2	12/15/2019	1
912828-Q9-4	US Treasury Note 0.750% 04/30/18		04/30/2018 _	Maturity		2,000,000	2,000,000	1, 995, 156	1,999,178	0	822	0	822	0	2,000,000	0	0	0	7,500	04/30/2018	1
0599999.	Subtotal - Bonds - U.S. Governments			1		2,000,053	2,000,053	1,995,209	1,999,231	0	822	0	822	0	2,000,053	0	0	0	7,502	XXX	XXX
13063B-5F-5	CALIFORNIA ST GO Cont Call 5.000% 10/01/25		04/16/2018	Call 100.0000		1.000.000	1,000,000	1, 142, 420	1.007.442	0	(7,442)	0	(7,442)	0	1,000,000	0	0	0	27,083	10/01/2025	1FE
	Subtotal - Bonds - U.S. States, Territo	ries a				1.000.000	1,000,000	1,142,420	1.007.442	0	(7,442)	0	(7,442)		1.000.000	0	0	0	27.083	XXX	XXX
3128PC-2X-9	FHLMC Pool J01690 MBS 5.500% 04/01/21		06/01/2018	Paydown		1,939	1,939	1,938	1,936	0	3	0	3	0	1,939	0	0		45	04/01/2021	1
3128PE-4K-1	FHLMC Pool J03526 MBS 6.000% 10/01/21	.	06/01/2018 .	Paydown		3,908	3,908	3,973	3,928	0	(20)	0	(20)		3,908	0	0		98	10/01/2021	1
3128PE-4P-0 3128PL-PR-7	FHLMC Pool J03530 MBS 6.000% 10/01/21 FHLMC Pool J08532 MBS 5.500% 08/01/23	·	06/01/2018 . 06/01/2018 .	Paydown Paydown		1,543 31,307	1,543 31,307	1,564 31,660	1,549 31,489	0	(6)	0 n	(6) (182)		1,543 31,307	0	0	0 n	39 716	10/01/2021 08/01/2023	1
3128PU-WF-5	FHLMC Pool J15146 MBS 4.500% 04/01/26		06/01/2018	Paydown		1,762	1,762	1,873	1,469 الا	0	(79)	0	(79)		1,762	0	0	0	33	04/01/2026	1
3128PV-A4-2	FHLMC Pool J15427 MBS 4.500% 05/01/26		06/01/2018 .	Paydown		3,629	3,629	3,859	3,796	0	(167)	0	(167)	0	3,629	0	0	0	68	05/01/2026	1
3128PV-F3-9	FHLMC Pool J15586 MBS 4.500% 06/01/26		06/01/2018 .	Paydown		5,794	5,794	6, 160	6,060	0	(266)	0	(266)	0	5,794	0	0	0	109	06/01/2026	1
312906-FZ-8	FHLMC FHR 1105 CIs EZ RMBS 7.950% 07/01/21		06/01/2018	Paydown		0		0	0	0	0	0	0	0	0	0	0	0	0	07/01/2021	1
312926-2P-2	FHLMC Pool A80782 MBS 6.000% 08/01/38		06/01/2018 .	Paydown		506	506	515	514	0	(9)	0	(9)	0	506	0	0	0	13	08/01/2038	1
31292L-YA-7	FHLMC Pool C04305 MBS 3.000% 11/01/42		06/01/2018 .	Paydown		10, 194	10 , 194	10,630	10,600	0	(406)	0	(406)	0	10 , 194	0	0	0	125	11/01/2042	1
312972-LE-0 3132GF-JS-7	FHLMC Pool B19325 MBS 5.000% 05/01/20 FHLMC Pool Q02073 MBS 4.500% 07/01/41		06/01/2018 .	Paydown Paydown Paydown		2,687 100.076	2,687 100.076	2,633	2,665	0	22	0	22	0	2,687 100.076	0	0	0	56 1.878	05/01/2020 07/01/2041	1
3132GV-JF-0	FHLMC Pool Q09862 MBS 3.500% 08/01/42		06/01/2018 .	Paydown		34,948	34,948		37,183	0	(0, 130)	0	(2,235)		34.948	0	0	0	560	08/01/2041	1
3132HQ-DB-5	FHLMC Pool Q13698 MBS 3.000% 12/01/42		06/01/2018 .	Paydown		8,854	8,854	9,271	9,244	0	(390)	0	(390)	0	8,854	0	0	0	111	12/01/2042	1
3132HQ-M4-1	FHLMC Pool Q13979 MBS 3.000% 12/01/42		06/01/2018 _	Paydown		5, 141	5, 141	5,382	5,365	0	(224)	0	(224)		5, 141	0	0	0	64	12/01/2042	1
3132JA-PW-9 3132MA-VC-2	FHLMC Pool Q19036 MBS 3.500% 06/01/43 FHLMC Pool Q29911 MBS 3.500% 11/01/44		06/01/2018 .	Paydown		12,027	12,027	12,466 34,818	12,451		(425)	0	(425)	0	12,027	0	0	0	163 465	06/01/2043 11/01/2044	1
3132QL-BR-3	FHLMC Pool Q30047 MBS 3.500% 11/01/44		06/01/2018 .	Paydown		4,647	4,647	4,811	4,806	0	( 159)	0	(159)	0	4,647	0	0	0	69	11/01/2044	1
3132QM-6F-3	FHLMC Pool Q31769 MBS 4.000% 03/01/45		06/01/2018 .	Paydown		53,223	53,223	56,574	56,477	0	(3, 254)	0	(3,254)	0	53,223	0	0	0	887	03/01/2045	1
31320N-XX-2 3136AN-GF-8	FHLMC Pool Q32493 MBS		06/01/2018 .	Paydown		38,616 24.813	38,616 24,813	41,018 25,833	40,963 25,462	u	(2,347)	0	(2,347)	0	38,616 24,813	0	0	o	531 314	04/01/2045 04/25/2045	1
3137BP-VM-8	FHLMC FHMS K152 A1 CMBS 2.830% 05/25/30		06/01/2018 .	Paydown			6,455	6,583	6,559	0	(104)	0	(104)		6,455	0	0	0	76	05/25/2030	1
31385X-EW-3	FNMA Pool 555549 MBS 5.000% 06/01/18		06/01/2018 _	Paydown		3,755	3,755	3,891	3,758	0	(3)	0	(3)		3,755	0	0	0	66	06/01/2018	1
3138A2-BQ-1 3138AP-DP-0	FNMA Pool AH0946 MBS		06/01/2018 . 06/01/2018 .	Paydown Paydown Paydown		6,119 918,502	6,119 918,502	6,431 991,264	6,411 986,228	0	(293)	0	(293)		6,119 918,502	0	0	0	100 15,446	12/01/2040 05/01/2042	
3138AT-CX-6	FNMA Pool AJ1885 MBS		06/01/2018 .	Paydown		1,707	1,707	1,807	1,799	0	(93)	0	(93)		1,707	0	0	0	25	03/01/2042	1
3138AW-EN-9	FNMA Pool AJ4640 MBS 4.000% 10/01/41		06/01/2018 _	Paydown		1,997	1,997	2, 108	2, 101	0	(104)	0	(104)	0	1,997	0	0	0	33	10/01/2041	1
3138E9-YH-7 3138EE-7J-2	FNMA Pool AK5211 MBS 3.000% 04/01/27 FNMA Pool AK9896 MBS 3.500% 07/01/42		06/01/2018 . 06/01/2018 .	Paydown			44,143 30,659	46,426 32,715	45,807 32,566	0	(1,663)	0	(1,663)	0	44,143 30,659	0	0	0	549 374	04/01/2027 07/01/2042	
3138EN-LE-7	FNMA Pool AL5724 MBS 4.500% 07/01/42		06/01/2018 .	Paydown Paydown Paydown		35,886	35,886	32,713		0	(3,073)	0	(1,900)		35,886	0	0	0	666	10/01/2044	1
3138EQ-K8-4	FNMA Pool AL7518 MBS 3.500% 10/01/45		06/01/2018	Paydown		27 , 278	27,278	29, 102	29,070	0	(1,792)	0	(1,792)	0	27,278	0	0	0	405	10/01/2045	1
3138ER-FX-3	FNMA Pool AL9181 MBS 3.000% 10/01/46		06/01/2018 _	Paydown		50,749	50,749	52,581	52,540	0	(1,790)	0	(1,790)		50,749	0	0	0	655	10/01/2046	1
3138M4-E3-2 3138M4-TC-6	FNMA Pool AP1053 MBS 3.500% 07/01/42 FNMA Pool AP1446 MBS 3.500% 08/01/42		06/01/2018 .	Paydown Paydown Paydown		17,406	17,406 30,163	18,576			(1,085)	0	(1,085)	0	17,406 30,163	0	0		287 365	07/01/2042 08/01/2042	11
3138M7-6J-9	FNMA Pool AP4472 MBS 3.500% 08/01/42		06/01/2018	Paydown		763	763	814	811	0	(47)	0	(47)	0		0	0	0	11	08/01/2042	1
3138M9-3C-3	FNMA Pool AP6194 MBS 3.500% 08/01/42		06/01/2018 _	Paydown		1,967	1,967	2,109	2,099	0	( 132)	0	(132)		1,967	0	0	0	29	08/01/2042	1
3138M9-VP-3 3138MK-VC-7	FNMA Pool AP6021 MBS 3.000% 04/01/43 FNMA Pool AQ4210 MBS 3.000% 11/01/42		06/01/2018 .	Paydown		71,244	71,244 15,063	73,003 15,868	72,917 15,809	0	(1,673)	0	(1,673)		71,244 15,063	0	0	0	844	04/01/2043 11/01/2042	1
3138MS-A4-1	FNMA Pool AQ9926 MBS 3.000% 11/01/42		06/01/2018 .	Paydown		24,574	24,574	25,845	25,758	0	(1, 184)	0	(1, 184)		24,574	0	0	0	255	12/01/2042	1
3138NW-XS-3	FNMA Pool AR0688 MBS 3.000% 12/01/42		06/01/2018 _	Paydown		4,382	4,382	4,601	4,585	0	(203)	0	(203)	0	4,382	0	0	0	55	12/01/2042	1
3138WC-F3-2 3138WG-YP-3	FNMA Pool AS2885 MBS 3.500% 07/01/44 FNMA Pool AS7017 MBS 3.500% 04/01/46		06/01/2018 .	Paydown		62,582 20,927	62,582	64,147 22,084	64,075 22,052	0	(1,493)	0	(1,493)			0	0	0	903	07/01/2044 04/01/2046	1
3138WG-YP-3	FNMA Pool AS/017 MBS 3.500% 04/01/46 FNMA Pool AU9656 MBS 4.500% 09/01/43		06/01/2018 .	Paydown Paydown Paydown		20,927	20,927	22,084	22,052	0	(1, 125)	0	(1, 125)		20,927	0	0	0	342	09/01/2046	1
3138XE-TZ-1	FNMA Pool AV3267 MBS 5.000% 12/01/43		06/01/2018 _	Paydown		189,537	189,537	212,371	211,855	0	(22,318)	0	(22,318)		189,537	0	0	0	3, 183	_12/01/2043	1
3138Y7-D9-0	FNMA Pool AX5527 MBS	ļ	06/01/2018 _	Paydown		54,898	54,898	58,440	58,368	0	(3,470)	0	(3,470)	0	54,898	0	0	0	853 456	06/01/2046	1
3138YA-FD-2 3138YB-DG-5	FNMA Pool AX8263 MBS	l	06/01/2018 .	Paydown Paydown		32,581	32,581	34,698 7,775	34,647 7,753	n	(2,066)	0 n	(2,066)		32,581 7,141	0 n	0 n	 n	456	12/01/2044	1
3138YN-MS-3	FNMA Pool AY8468 MBS 4.000% 08/01/45		06/01/2018 _	Paydown		12,066	12,066	12,873	12,848	0	(781)	0	(781)	0	12,066	0	0	0	201	08/01/2045	1
	FHLMC FHR 3747 HG RMBS 2.400% 07/15/37		06/01/2018	Paydown		92, 158	92,158	93,627	92,265	0	(107)	0	(107)	0	92, 158	0	0	0	941	07/15/2037	1
• 31/03/0_DE_0				Davidowa																	

# **SCHEDULE D - PART 4**

					Show All Lo	ng-Term Bo	onds and Stoc	k Sold, Red	deemed or C	Otherwise I	Disposed of	of During th	he Current	Quarter							
1	2	3	4	5	6	7	8	9	10			ok/Adjusted	Carrying Va	lue	16	17	18	19	20	21	22
										11	12	13	14	15							
													Total	Total							NAIC
												Current	Change in	Foreign	Daal./				Dand		Desig-
									Deisa Vasa		0	Year's	Book/	Exchange	Book/				Bond	04-4-4	nation
									Prior Year		Current	Other Than	Adjusted	Change in	Adjusted	Foreign	Realized		Interest/ Stock	Stated Con-	or Market
CUSIP					Number of				Book/ Adjusted	Unrealized Valuation	Year's (Amor-	Temporary Impairment	Carrying Value	Book /Adjusted	Carrying Value at	Exchange Gain	Gain	Total Gain	Dividends	tractual	In-
Ident-		For-	Disposal	Name	Shares of	Consid-		Actual	Carrying	Increase/	tization)/	Recog-	(11 + 12 -	Carrying	Disposal	(Loss) on	(Loss) on	(Loss) on	Received	Maturity	dicator
ification	Description	eian	Date	of Purchaser	Stock	eration	Par Value	Cost	Value	(Decrease)	Accretion	nized	13)	Value	Date	Disposal	Disposal	Disposal	DuringYear	Date	(a)
31407N-FK-4	FNMA Pool 835470 MBS 5.000% 09/01/20		06/01/2018	Paydown	0.00	3,800	3,800	3,723	3,763	0	38	0	38	0	3,800	0	0	0	77	09/01/2020	1
31407S-GA-4	FNMA Pool 839093 MBS 5.000% 10/01/20		06/01/2018	Paydown		3, 138	3, 138	3,077	3, 108	0	31	0	31	0	3, 138	0	0	0	63	. 10/01/2020	. 1
3140E0-6Q-3 3140EW-AM-7	FNMA Pool AZ8078 MBS 3.500% 08/01/45 FNMA Pool BC1811 MBS 3.000% 04/01/46		06/01/2018 06/01/2018	Paydown Paydown		14,508 6.569	14,508 6.569	15,079 6.816	15,060 6.811	0	(552)	0	(552)	0	14,508 6.569	0	0	0	250 82	.08/01/2045 04/01/2046	1
3140F0-US-1	FNMA Pool BC5092 MBS 3.500% 04/01/40		06/01/2018	Paydown		44.399	44.399	47.273	47.206	0	(2,806)	0	(2,806)	0	44.399	0	0	0	540	11/01/2043	1
3140F1-YH-9	FNMA Pool BC6111 MBS 3.500% 06/01/46		06/01/2018	Paydown		10,751	10,751	11,545	11,529	0	(778)	0	(778)	0	10,751	0	0	0	158	.06/01/2046	. 1
3140F5-DT-7 3140F9-RX-5	FNMA Pool BC9113 MBS 3.500% 05/01/46 FNMA Pool BD2301 MBS 3.000% 06/01/46		06/01/2018 06/01/2018	Paydown		2,679 84,703	2,679 84,703	2,868 88,317	2,864 88,226	0	(185)	0	(185)	0	2,679 84,703	0	0	0	39 . 1,245	_05/01/2046 _06/01/2046	1
3140GP-4K-1	FNMA Pool BD2301 MBS 3.000% 06/01/46 FNMA Pool BH1725 MBS 4.000% 06/01/47		_06/01/2018 _ _06/01/2018 _	Paydown		20,613	20,613	21,772	21,762	0	(3,522)	0	(3,522)	0	20,613	0	0	0	396	06/01/2046	1
31410X-VR-4	FNMA Pool 900724 MBS 5.500% 08/01/21		06/01/2018	Paydown		669	669	669	668	0	1	0	1	0	669	0	0	0	15	.08/01/2021	. 1
31412V-AG-3	FNMA Pool 935707 MBS 5.000% 11/01/24		06/01/2018	Paydown		9,596	9,596	10,221	9,988	0	(392)	0	(392)	0	9,596	0	0	0	196	11/01/2024	1
31414F-K9-1 31416B-RB-6	FNMA Pool 964820 MBS 5.000% 08/01/23 FNMA Pool 995182 MBS 5.500% 06/01/20		06/01/2018 06/01/2018	Paydown		5,970 7,774	5,970 7,774	6,026 8.501	5,994 8.038		(25)	0	(25)	0	5,970 7.774	0	0	0	125	_08/01/2023 _06/01/2020	1
31416T-2S-7	FNMA Pool AA9784 MBS 5.000% 07/01/24		06/01/2018	Paydown		12,454	12,454	12,933	12,743	0	(288)	0	(288)	0	12,454	0	0	0	260	07/01/2024	1
31416V-Y6-5	FNMA Pool AB0732 MBS 4.000% 06/01/39		06/01/2018	Paydown		6,326	6,326	6,724	6,718	0	(392)	0	(392)	0	6,326	0	0	0	106	.06/01/2039	. 1
31417A-QE-2 31417G-TY-2	FNMA Pool AB4052 MBS		06/01/2018 06/01/2018	Paydown		37,260 20,308	37,260 20,308	39,723 20,810	39,637 20,785	0	(2,376)	0	(2,376)	0	37,260 20,308	0	0	0	643 260	12/01/2041 06/01/2043	1
31417G-11-2	FNMA Pool AB9566 MBS 3.000% 06/01/43 FNMA Pool MA3332 MBS 3.500% 04/01/48		06/01/2018	Paydown		20,306	23,806	23,803	20,763	0	3	0	3	0	23.806	0	0	0	106	04/01/2048	1
	NEW YORK CITY NY Rev Bond Non Call 5.000%			,		,									,						
64971Q-6N-8	05/01/18		05/01/2018	Maturity		2,500,000	2,500,000	2,935,850	2,530,543	0	(30,543)	0	(30,543)	0	2,500,000	0	0	0	62,500	.05/01/2018	. 1FE
64972F-A7-1	NEW YORK CITY NY Rev Bond Non Call 5.000% 06/15/18		06/15/2018	Maturity		1,000,000	1,000,000	1,148,120	1,008,251	0	(8,251)	0	(8,251)	0	1,000,000	0	0	0	25,000	06/15/2018	1FF
2.540121 111 1	REGL TRANSPRTN A Rev Bond Non Call 5.500%			mutui ity			1,000,000														
759911-WB-2	06/01/18		06/01/2018 _	Maturity		1,545,000	1,545,000	1,760,419	1,555,882	0	(10,882)	0	(10,882)	0	1,545,000	0	0	0	42,488	_06/01/2018	. 1FE
3199999.	Subtotal - Bonds - U.S. Special Reven AmeriCredit Auto AMCAR 2014-2 C ABS 2.180%	ues		1		7,525,565	7,525,565	8,489,565	7,704,703	0	(202,933)	0	(202,933)	0	7,525,565	0	0	0	168,989	XXX	XXX
03064V-AE-8	06/08/20		06/08/2018	Paydown		777,274	777,274	777 , 140	777,245	0	29	0	29	0	777 ,274	0	0	0	7,053	.06/08/2020	1FE
	ABIBB-CALL04/18 Corp Note MW 1.900%			,				•													
035242-AG-1	02/01/19		04/23/2018	Call 100.0000		1,080,000	1,080,000	1,088,478	1,083,201	0	(3,201)	0	(3,201)	0	1,080,000	0	0	0	14,934	.02/01/2019	. 1FE
037833-AG-5	APPLE INC Corp Note Non Call 2.604% 05/03/18		05/03/2018	Maturity		450,000	450,000	448,378	449,749	0	251	0	251	0	450,000	0	0	0	4 , 146	05/03/2018	1FE
	BANK OF NY MELLO Corp Note Non Call 1.600%			· ·																	
06406H-DB-2	05/22/18		05/22/2018	Maturity		110,000	110,000	110,065	110,025	0	(25)	0	(25)	0	110,000	0	0	0	880	_05/22/2018	. 1FE
12591V-AA-9	1.445% 02/10/19		06/01/2018	Paydown		230,929	230,929	230,923	230,854	0	74	0	74	0	230,929	0	0	0	1,393	02/10/2019	1FM
11120011 781 0	CNH Equipment Tr CNH 2016-B A2A ABS 1.310%							200,020	200,00						200,020						
12594D-AB-4	10/15/19		04/15/2018	Paydown		114,085	114,085	114,084	114,083	0	2	0	2	0	114,085	0	0	0	498	10/15/2019	. 1FE
12631D-AW-3	COMM MORTGAGE TR COMM 2014-CR17 A1 CMBS 1.275% 05/10/47		04/01/2018	Paydown		299,399	299,399	299,395	299,309	n	90	0	90	n	299,399	0	n	n	1,272	05/10/2047	1FM
	CITIGROUP INC Corp Note Non Call 4.043%			Tuyuum		200,000	200,000								200,000				,2/2		
172967-ET-4	05/15/18		05/15/2018	Maturity		1,540,000	1,540,000	1,607,852	1,545,848	0	(5,848)	0	(5,848)	0	1,540,000	0	0	0	25,735	.05/15/2018	2FE
172967-JN-2	CITIGROUP INC Corp Note Non Call 1.700% 04/27/18		04/27/2018	Maturity		400,000	400,000	399,291	399,838	0	162	0	162	0	400.000	0	0	0	3.400	04/27/2018	2FF
111/2007 GN 2	CITIGROUP COMMER CGCMT 2014-GC21 A1 CMBS			maturity					,000,000		102		102						,400	01/2/1/2010	21
17322M-AS-5	1.242% 05/10/47		06/01/2018	Paydown		687,787	687,787	687,769	687,593	0	194	0	194	0	687,787	0	0	0	4 , 105	.05/10/2047	. 1FM
17322V-AR-7	CITIGROUP COMMERCIAL MORTGAGE CGCMT 2014-GC23 A2 CMBS 2.851% 07/10/47		06/01/2018 _	Pavdown		141,671	141,671	145,919	142,967	0	(1,296)	0	(1,296)	0	141,671	0		0	1,684	07/10/2047	1EM
11 022 V - NN-1	CITIGROUP COMMER CGCMT 2017-C4 A1 CMBS			.   ayuv#			141,0/1	145,318	142,907	L	(1,290)		(1,290)	J					1,004	/ 10/ 204/	II III
17326F-AA-5	2.121% 10/12/50		06/01/2018	Paydown		21,366	21,366	21,366	21,366	0	0	0	0	0	21,366	0	0	0	189	10/12/2050	. 1FM
198280-AF-6	COLUMBIA PIPELIN Corp Note Call MW 4.500% 06/01/25		05/22/2019	Barclays Group Inc		735,345	735,000	790,898	783,418	0	(2,362)	0	(2,362)	n	781,057	0	(45,711)	(45.711)	15,894	_06/01/2025	2FF
130200-A1 =0	COMCAST CORP Corp Note Cont Call 5.700%			Darotaya uruup IIIo					100,410	l	(2,002)		(2,002)							ــ ۵۷۵۵ ۱۱ ۱۱ ۱۱۷۷۰	- L
20030N-AW-1	05/15/18		05/15/2018	Maturity		481,000	481,000	501,130	488,379	0	(7,379)	0	(7,379)	0	481,000	0	0	0	13,709	.05/15/2018	. 1FE
26208B-AJ-9	Drive Auto Recei DRIVE 2016-CA B ABS Prv Plc 2.370% 11/16/20		06/15/2018	Paydown		763,840	763,840	763,747	763,799	0	41	0	41	^	763,840	0	_	0	7,405	_11/16/2020	100
Z0Z00D=AJ=9	ENERGY TRANSFER Corp Note Call MW 4.200%		00/10/2018 _	Paydown				103,747	103,799	l	41	J	41	U	/03,840		ļ		, 400	_ 1 1/ 10/ 2020	IITE
29278N-AC-7	09/15/23	l	06/12/2018	Goldman Sachs		484.612	485.000	484.641	0	0	0	0	0	0	484.641	0	(29)	(29)	340	09/15/2023	2FE

## **SCHEDULE D - PART 4**

Show All Long-Term Bonds and Stock Sold, Redeemed or Otherwise Disposed of During the Current Quarter

	_			_									ne Current Quart			1 10	- 40			
1	2	3	4	5	6	7	8	9	10				Carrying Value	16	17	18	19	20	21	22
										11	12	13	14 15							NAIG
													Total Tot							NAIC
												Current	Change in Fore							Desig-
												Year's	Book/ Excha					Bond		nation
									Prior Year		Current	Other Than	, , ,		Foreign			Interest/	Stated	or
									Book/	Unrealized		Temporary	Carrying Boo		Exchange			Stock	Con-	Market
CUSIP		1_			Number of				Adjusted	Valuation	(Amor-	Impairment	Value /Adjus		Gain	Gain	Total Gain	Dividends	tractual	In-
Ident-		For-	Disposal	Name	Shares of	Consid-		Actual	Carrying	Increase/	tization)/	Recog-	(11 + 12 - Carry		(Loss) on	(Loss) on	(Loss) on	Received	Maturity	
ification	Description	eign	Date	of Purchaser	Stock	eration	Par Value	Cost	Value	(Decrease)	Accretion	nized	13) Vali	e Date	Disposal	Disposal	Disposal	DuringYear	Date	(a)
341099-CK-3	FLORIDA PWR CORP Corp Note Cont Call 5.650% 06/15/18		06/15/2018	Na Assa CASS		350,000	350,000	364,588	356,513	0	(C E40)	0	(6,513)	0350,00			0	9,888	06/15/2018 .	1FE
34 1099-UN-3	GM Financial Sec GMCAR 2017-1A A2B ABS Prv		06/ 15/2018	Maturity		300,000	330,000	304,388	330,313		(6,513)	0	(0,013)	0	0	0	0	9,000	06/15/2018 .	. IFE
36254A-AC-8	PIc 2.205% 03/16/20	1	_06/18/2018 _	Paydown		260,788	260,788	260,788	260,788	0	0	0	0	0 260,78	80	0	0	1,937	_03/16/2020 _	1FE
	GEN MOTORS FIN Corp Note MW 2.400% 04/10/18	3		'																
37045X-AV-8			04/10/2018	Maturity		400,000	400,000	402,940	400,719	0	(719)	0	(719)	0400,00	00	0	0	4,800	04/10/2018 .	_ 2FE
38141G-FM-1	GOLDMAN SACHS GP Corp Note Non Call 6.150% 04/01/18		04/01/2018	Maturitu		433,000	433,000	451,439	437,448	0	(4,448)	0	(4,448)	0433,00			0	13,315	_04/01/2018 _	1FE
۱ –۱۱۱۱ ۱۵ با الاد	Hyundai Auto Lea HALST 2016-B A3 ABS Prv Plc		04/01/2010 _	Maturity			400,000		401 ,448	J	(4,448)		(4,440)	403,00	·	ļ		10,010	04/01/2018 _	
44891B-AD-7	1.520% 10/15/19		06/15/2018	Paydown		338,414	338,414	338,321	338,360	0	54	0	54	0338,41	40	0	0	2, 159	10/15/2019 .	1FE
49326E-EE-9	KEYCORP Corp Note Call 2.300% 12/13/18		04/23/2018	Key Bank		1,023,657	1,025,000	1,024,354	1,024,876	0	41	0	41	01,024,91		(1,260)	(1,260)	8,644	12/13/2018 .	
50440# 45.5	Kubota Credit Ow KCOT 2016-1A A3 ABS PRV PLC		00 (45 (00):5	L .		07.6:-		07.0		_		_							07 (45 (0055	455
50116W-AC-9	1.500% 07/15/20 MERCEDES-BENZ MA MBMOT 2016-AA A ABS Prv Plc		06/15/2018	Paydown	-	67,645	67,645	67,628	67,636	}0	8	0	8	067,64	٥	}0	0	507	07/15/2020 .	1FE
58768U-AE-3	2.653% 05/15/20		05/15/2018	Paydown		2,775,000	2,775,000	2,775,000	2,775,000	0	0	0	0	02,775,00	0 0	0	0	26,049	05/15/2020 .	1FF
D01000 NE 0	2.000 00 10 20			Redemption 102.3820	0	2,770,000	2,770,000		2,770,000					2,770,00				20,040	1.90/ 10/ 2020 1	
65473Q-AT-0	NI-CALLO7/18 Corp Note MW 6.800% 01/15/19 .		06/12/2018			74,739	73,000	87,025	76,086	0	(1,319)	0	(1,319)	74,76	70	(28)	(28)	4,509	01/15/2019 .	2FE
	NISSAN MOTOR ACC Corp Note Non Call Prv Plc									_					_					
654740-AP-4	3.125% 04/06/18		04/06/2018	Maturity		427,000	427,000	427,000	427,000	0	0	0	0	0427,00	00	0	0	5,007	04/06/2018 .	. 1FE
74153W-CJ-6	PRICOA GLOB FUND Corp Note Non Call Prv Pic 2.837% 06/27/18		06/27/2018	Maturity		838,000	838,000	838,000	838,000	0	0	0	0	0838,00	0	0	0	10,534	06/27/2018 .	1EE
	PROTECTIVE LIFE Corp Note Non Call Prv Plc			maturity															00/21/2010 .	-   "
74368C-AC-8	2.871% 06/08/18		06/08/2018	Maturity		1,200,000	1,200,000	1,200,000	1,200,000	0	0	0	0	01,200,00	00	0	0	14, 183	06/08/2018 .	1FE
	Santander Drive SDART 2015-4 B ABS 2.260%																			
80284M-AE-0	06/15/20		05/15/2018 _	Paydown	-	381,129	381,129	381,108	381, 122	0	6	0	6	0381,12	9  0	0	0	3, 196	06/15/2020 .	.   1FE
92343V-DQ-4	VERIZON COMM INC Corp Note MW 2.946%		06/21/2018	Taxable Exchange		508, 114	515.000	515.000	515.000	0	0	0	0	0515.00	0	(6.886)	(6,886)	11,632	03/15/2022 .	2FF
92343V-DQ-4	VERIZON COMM INC Corp Note MW Prv Plc		00/21/2010	Taxable Exchange		, 000, 114				0	0	0		0		(0,000)	(0,000)	11,002		. 21 L
92343V-EQ-3	4.329% 09/21/28		_06/21/2018 _	Northern Trust		114	114	114	0	0	0	0	0	011	40	0	0	0	_09/21/2028 _	2FE
	WISC ELEC POWER Corp Note Call MW 1.700%																			
976656-CF-3	06/15/18	,	06/15/2018	Maturity		792,000	792,000	793,624	792,584	0	(584)	0	(584)	0792,00	00	0	0	6,732	06/15/2018 .	1FE
98161T-AC-9	World Omni Auto WOART 2017-B A2B ABS 2.173% 02/16/21	•	06/15/2018	Paydown		195.057	195.057	195,057	195.057	0	0	0	0	0 195.05	7 0	0	0	1,447	_02/16/2021 _	1EE
	ZIMMER HLDGS Corp Note Call MW 3.550%		00/ 10/2010 _	,	-		100,007		100,007	I						Ī		, , ++/		"
98956P-AF-9	04/01/25		04/27/2018	CitiGroup		1,635,298	1,700,000	1,696,005	1,696,990	0	120	0	120	01,697,11	10	(61,813)	(61,813)		04/01/2025 .	2FE
7075	POTASH CORP Corp Note Call MW 3.000%	1.	04/40/2207										/40 5			1 .			04/04/	055
73755L-AM-9	04/01/25	A	04/10/2018 _	Tax Free Exchange	-	1,011,596	1,065,000	1,011,431	1,061,152	0	283	49,839	(49,556)	01,011,59	60	0	0	17,839	04/01/2025 _	2FE
89114Q-BN-7	TORONTO DOM BANK Corp Note Non Call 1.450% 09/06/18	A	04/23/2018	Key Bank		1,335,712	1,340,000	1,339,759	1,339,918	n	30	n	38	01,339,95	6 0	(4,244)	(4,244)	12,360	09/06/2018 .	1FE
	COM BK AUSTRALIA Corp Note Non Call Prv Plc	n		Ney Dank		1,000,712								, ,,,,,,,,,,,,,,,,,,,,,,,,,,,,,,,,		(4,244)	(4,244)		03/00/2010 .	
2027A0-HV-4	1.375% 09/06/18	D	04/23/2018	CitiGroup		1, 140, 538	1,145,000	1, 143, 202	1,144,386	0	283	0	283	01,144,66	90	(4, 133)	(4, 133)	10,015	_09/06/2018 _	1FE
3899999.	Subtotal - Bonds - Industrial and Misce	ellaned	ous (Unaffili	ated)		23,505,109	23,638,498	23,783,459	23,226,309	0	(32,018)	49,839	(81,857)	0 23,629,21	2 0	(124, 104)	(124, 104)	302,594	XXX	XXX
8399997.	Total - Bonds - Part 4					34,030,727	34, 164, 116	35,410,653	33,937,685	0	(241,571)	49,839	(291,410)	0 34,154,83	0 0	(124, 104)	(124, 104)	506, 168	XXX	XXX
8399998.	Total - Bonds - Part 5					XXX	XXX	XXX	XXX	XXX	XXX	XXX	XXX XX	XXX	XXX	XXX	XXX	XXX	XXX	XXX
8399999.	Total - Bonds			·	-	34,030,727	34, 164, 116	35,410,653	33,937,685	0	(241,571)	49,839	(291,410)	0 34,154,83	0 0	(124, 104)	(124, 104)	506,168	XXX	XXX
8999997.	Total - Preferred Stocks - Part 4					0	XXX	0	0	0	0	0	0	0	0 0	0	0	0	XXX	XXX
	Total - Preferred Stocks - Part 5					XXX	XXX	XXX	XXX	XXX	XXX	XXX	XXX XX	XXX	XXX	XXX	XXX	XXX	XXX	XXX
	Total - Preferred Stocks					0	XXX	0	0	0	0	0	0		0 0	0	0	0	XXX	XXX
	Total - Common Stocks - Part 4					0	XXX	0	0	0	0	0	0		0 0	0	0	0	XXX	XXX
	Total - Common Stocks - Part 5					XXX	XXX	XXX	XXX	XXX	XXX	XXX	XXX XX		XXX	XXX	XXX	XXX	XXX	XXX
	Total - Common Stocks					0	XXX	0	0	0	0	0	0		0 0	7000	0	7001	XXX	XXX
	Total - Preferred and Common Stocks	:				0	XXX	0	0	0	0	0	0		0 0	0	0	0	XXX	XXX
9999999 -		,				34.030.727	XXX	35.410.653	33.937.685	0	(241.571)	49.839	(291,410)	0 34.154.83		(124, 104)	(124, 104)	506.168	XXX	XXX
222222 -	i Ulaio					34,030,727	^^^	JD, 41U, 653	JJ, 937, 685	1 0	(241,5/1)	49,839	(Z91,41U)	υ 34, 154,83	υ   0	(124, 104)	(124, 104)	506, 168	^^^	

<sup>(</sup>a) For all common stock bearing the NAIC market indicator "U" provide: the number of such issues...

# Schedule DB - Part A - Section 1 - Options, Caps, Floors, Collars, Swaps and Forwards Open NONE

Schedule DB - Part B - Section 1 - Futures Contracts Open NONE

Schedule DB - Part B - Section 1B - Brokers with whom cash deposits have been made **NONE** 

Schedule DB - Part D - Section 1 - Counterparty Exposure for Derivative Instruments Open NONE

Schedule DB - Part D-Section 2 - Collateral for Derivative Instruments Open - Pledged By **N O N E** 

Schedule DB - Part D-Section 2 - Collateral for Derivative Instruments Open - Pledged To NONE

Schedule DL - Part 1 - Reinvested Collateral Assets Owned NONE

Schedule DL - Part 2 - Reinvested Collateral Assets Owned NONE

# **SCHEDULE E - PART 1 - CASH**

1	2	3	4	5		lance at End of Eacuring Current Quart		9
			Amount of Interest Received	Amount of Interest Accrued	6	7	8	
		Rate of	During Current	at Current				
Depository	Code	Interest	Quarter	Statement Date	First Month	Second Month	Third Month	*
Bank of NY Mellon Pittsburg, Pennsylvania		1.250	8,225	0	80,000,000	80,000,000	0	XXX
JP Morgan Chase New York City, New York		0.000	0	0	42,347,437	53,224,513	42,346,873	XXX
0199998. Deposits in 0 depositories that do not exceed the allowable limit in any one depository (See								
instructions) - Open Depositories	XXX	XXX	0	0	0	0	0	XXX
0199999. Totals - Open Depositories	XXX	XXX	8,225	0	122,347,437	133,224,513	42,346,873	XXX
0299998. Deposits in 0 depositories that do not exceed the allowable limit in any one depository (See instructions) - Suspended Depositories	XXX	XXX	0	0	0	0	0	xxx
, , ,			0	0	0	0	0	
0299999. Totals - Suspended Depositories	XXX	XXX	8.225	0	122.347.437	133.224.513	42,346,873	XXX
0399999. Total Cash on Deposit	XXX	XXX	, -		122,347,437	133,224,313	42,340,673	XXX
0499999. Cash in Company's Office	XXX	XXX	XXX	XXX	U	U	U	XXX
	<del>-</del>							
	· · · · · · · · · · · · · · · · · · ·							
0599999. Total - Cash	XXX	XXX	8,225	0	122,347,437	133,224,513	42,346,873	XXX

# **SCHEDULE E - PART 2 - CASH EQUIVALENTS**

Show Investments Owned End of Current Quarter

1	2	Snow investments Ov		5	6	7	8	9
.	-	· ·	,		Ü	Book/Adjusted	Amount of Interest	Amount Received
CUSIP	Description	Code	Date Acquired	Rate of Interest	Maturity Date	Carrying Value	Due and Accrued	During Year
0599999. Total - U.S. Government Bonds						0	0	0
1099999. Total - All Other Government Bonds						0	0	0
1799999. Total - U.S. States, Territories and Possessions Bonds						0	0	0
2499999. Total - U.S. Political Subdivisions Bonds					0	0	0	
3199999. Total - U.S. Special Revenues Bonds					0	0	0	
3899999. Total - Industrial and Miscellaneous (Unaffiliated) Bonds					0	0	0	
4899999. Total - Hybrid Securities						0	0	0
5599999. Total - Parent, Subsidiaries and Affiliates Bonds						0	0	0
6099999. Subtotal - SVO Identified Funds						0	0	0
7799999. Total - Issuer Obligations						0	0	0
7899999. Total - Residential Mortgage-Backed Securities						0	0	0
7999999. Total - Commercial Mortgage-Backed Securities						0	0	0
8099999. Total - Other Loan-Backed and Structured Securities						0	0	0
8199999. Total - SVO Identified Funds						0	0	0
8399999. Total Bonds						0	0	0
09248U-71-8 BlackRock Liquidity Funds T-Fund	Port		06/08/2018	0.000	XXX	1.560.236	0	11.635
147539-67-0 DEUTSCHE INV MGT CASH ACCT GOV/AG	ENCY DWS-IST		06/08/2018	0.000	XXX	12,258,073	0	24,092
25160K-20-7 DEUTSCHE GOV MMKT Gov Series Ins	Shares			0.000	XXX		0	115,862
26200X-20-9 Dreyfus Inst Pred Govt MMF-Hamilt	on		06/08/2018	0.000	XXX		0	12,669
38141W-27-3 Goldman Sachs Government Fund			06/08/2018	0.000	XXX	29,986,394	0	56,790
	s Fund		06/01/2018	0.000	XXX	985,004	0	1,481
	deral Fund		06/08/2018	0.000	XXX	1,674,764	0	18,425
			06/26/2018	0.000	XXX	4,611,889	0	38 , 144
4812CO-67-0 JP Morgan US Govt MMKT CP			06/29/2018	0.000	XXX	32,257,495	0	3,917
	idity Fund Treasury Port		06/08/2018	0.000 .	XXX	10,895,499	0	28,267
	idity Fund Government Port			0.000	XXX	4,169,768	0	40 , 156
			06/29/2018	0.000	XXX	2,065,803	0	9,451
	ey Market			0.000	XXX	46,290	0	183
825252-40-6 Invesco AIM STIT TREASURY MMF			06/01/2018	0.000	XXX	904, 170	0	
	IST MMF		06/08/2018	0.000	XXX	9,967,243	0	
	ind - Inst		06/04/2018	0.000	XXX	7,446	0	29
94975P-40-5 Wells Fargo Government MMKT Fund-	Inst CIs		06/29/2018	0.000	XXX		0	3,145
8599999. Subtotal - Exempt Money Market Mutual Funds - as Identified by the SVO						168,759,610	0	433,491
	et		06/01/2018	0.000	XXX	15,061,307	0	70,220
	nst			0.000	XXX	14,566,441	0	74,304
4812A0-36-7 JP Morgan Prime MMF			06/01/2018	0.000	XXX	10,118,958	0	48,013
61747C-71-5 Morgan Stanley Institutional Liquidity Funds Prime Port						9,985,012	0	49,043
8699999. Subtotal - All Other Money Marke	et Mutual Funds					49,731,718	0	241,580
						ļ		-
8899999 - Total Cash Equivalents						218.491.328	0	675.071



Carrier:

UnitedHealthcare Plan of the River Valley, Inc.

Date:

July 10, 2018

Valuation Date:

June 2018

Subject:

Tenncare Claim Reserve Estimate (IBNR) as of June 2018 - Risk Business - Eastern

Tennessee - Long Term Care

I, Jonathan Rasmussen, am Director of Actuarial Services for United HealthCare Community and State. I am a member of the American Academy of Actuaries and am qualified to render the actuarial opinion contained herein.

In my opinion, the claim reserve estimate (IBNR) of \$17,304,396 provides good and sufficient provision for all unpaid claim liabilities and was computed in accordance with currently accepted actuarial standards.

Note that, as of June 2018, this block of business had approximately 3,900 members.

Jonathan Rasmussen, FSA, MAAA

Director of Actuarial Services

United HealthCare Community and State

9800 Health Care Lane,

Minnetonka, MN 55343

(952) 931-6408



Carrier:

UnitedHealthcare Plan of the River Valley, Inc.

Date:

July 10, 2018

Valuation Date:

June 2018

Subject:

Tenncare Claim Reserve Estimate (IBNR) as of June 2018 - Risk Business - Eastern

Tennessee - Excluding Long Term Care

I, Jonathan Rasmussen, am Director of Actuarial Services for United HealthCare Community and State. I am a member of the American Academy of Actuaries and am qualified to render the actuarial opinion contained herein.

In my opinion, the claim reserve estimate (IBNR) of \$45,267,396 provides good and sufficient provision for all unpaid claim liabilities and was computed in accordance with currently accepted actuarial standards.

Note that, as of June 2018, this block of business had approximately 146,100 members.

Jonathan Rasmussen, FSA, MAAA

Director of Actuarial Services

United HealthCare Community and State

9800 Health Care Lane,

Minnetonka, MN 55343

(952) 931-6408



Carrier:

UnitedHealthcare Plan of the River Valley, Inc.

Date:

July 10, 2018

Valuation Date:

June 2018

Subject:

Tenncare Claim Reserve Estimate (IBNR) as of June 2018 - Risk Business - Middle

Tennessee - Long Term Care

I, Jonathan Rasmussen, am Director of Actuarial Services for United HealthCare Community and State. I am a member of the American Academy of Actuaries and am qualified to render the actuarial opinion contained herein.

In my opinion, the claim reserve estimate (IBNR) of \$13,643,775 provides good and sufficient provision for all unpaid claim liabilities and was computed in accordance with currently accepted actuarial standards.

Note that, as of June 2018, this block of business had approximately 3,500 members.

Jonathan Rasmussen, FSA, MAAA

Director of Actuarial Services

United HealthCare Community and State

9800 Health Care Lane,

Minnetonka, MN 55343

(952) 931-6408



Carrier:

UnitedHealthcare Plan of the River Valley, Inc.

Date:

July 10, 2018

Valuation Date:

June 2018

Subject:

Tenncare Claim Reserve Estimate (IBNR) as of June 2018 - Risk Business - Middle

Tennessee - Excluding Long Term Care

I, Jonathan Rasmussen, am Director of Actuarial Services for United HealthCare Community and State. I am a member of the American Academy of Actuaries and am qualified to render the actuarial opinion contained herein.

In my opinion, the claim reserve estimate (IBNR) of \$57,604,401 provides good and sufficient provision for all unpaid claim liabilities and was computed in accordance with currently accepted actuarial standards.

Note that, as of June 2018, this block of business had approximately 160,500 members.

Jonathan Rasmussen, FSA, MAAA

Director of Actuarial Services

United HealthCare Community and State

9800 Health Care Lane,

Minnetonka, MN 55343

(952) 931-6408



Carrier:

UnitedHealthcare Plan of the River Valley, Inc.

Date:

July 10, 2018

Valuation Date:

June 2018

Subject:

Tenncare Claim Reserve Estimate (IBNR) as of June 2018 - Risk Business - Western

Tennessee - Long Term Care

I, Jonathan Rasmussen, am Director of Actuarial Services for United HealthCare Community and State. I am a member of the American Academy of Actuaries and am qualified to render the actuarial opinion contained herein.

In my opinion, the claim reserve estimate (IBNR) of \$10,896,470 provides good and sufficient provision for all unpaid claim liabilities and was computed in accordance with currently accepted actuarial standards.

Note that, as of June 2018, this block of business had approximately 3,100 members.

Jonathan Rasmussen, FSA, MAAA

Director of Actuarial Services

United HealthCare Community and State

9800 Health Care Lane,

Minnetonka, MN 55343

(952) 931-6408



Carrier:

UnitedHealthcare Plan of the River Valley, Inc.

Date:

July 10, 2018

Valuation Date:

June 2018

Subject:

Tenncare Claim Reserve Estimate (IBNR) as of June 2018 - Risk Business - Western

Tennessee - Excluding Long Term Care

I, Jonathan Rasmussen, am Director of Actuarial Services for United HealthCare Community and State. I am a member of the American Academy of Actuaries and am qualified to render the actuarial opinion contained herein.

In my opinion, the claim reserve estimate (IBNR) of \$36,085,282 provides good and sufficient provision for all unpaid claim liabilities and was computed in accordance with currently accepted actuarial standards.

Note that, as of June 2018, this block of business had approximately 118,600 members.

Jonathan Rasmussen, FSA, MAAA

Director of Actuarial Services

United HealthCare Community and State

9800 Health Care Lane,

Minnetonka, MN 55343

(952) 931-6408



July 10, 2018

#### STATEMENT OF ACTUARIAL OPINION

Statutory Quarterly Statement of United Healthcare Plan of the River Valley, Inc.

Medicaid Risk Business in Eastern Tennessee, Long Term Care

As of and for the Period Ended June 30, 2018

I, Jonathan Rasmussen, am a Member of the American Academy of Actuaries (Academy) and Director of Actuarial Services for United Healthcare Plan of the River Valley, Inc.'s Medicaid plans. I meet the Academy qualification standards for rendering this statement of actuarial opinion.

This statement is for United Healthcare Plan of the River Valley, Inc.'s Medicaid Long Term Care risk business in Eastern Tennessee, which had approximately 3,900 members in June 2018. This business became effective August 1, 2010.

I have examined the actuarial assumptions and methods used in determining the loss reserves listed below, as prepared for filing with regulatory officials as of June 30, 2018.

I have determined that the appropriate level for claims liability for this block of business is \$17,304,396.

Note that in the annual statement, both Medicaid and non-Medicaid businesses are combined.

My examination included such review of the actuarial assumptions and actuarial methods and of the underlying basic liability records and such tests of the actuarial calculations as I considered necessary.

In my opinion the amounts carried in the balance sheet on account of the actuarial items identified above:

- a) Are computed in accordance with presently accepted actuarial standards consistently applied and are fairly stated in accordance with sound actuarial principles;
- b) Are based on actuarial assumptions which are in accordance with or stronger than those called for in related contract provisions and are appropriate for the purpose for which the statement was prepared;
- c) Meet the requirements of the laws of the State of Tennessee;

- d) Make good and sufficient provision for all unpaid claims and other actuarial liabilities of the organization guaranteed under the terms of its contracts and agreements;
- e) Are computed on the basis of actuarial assumptions and methods consistent in all material respects with those used in computing the corresponding items in the annual statement of the preceding year-end; and
- f) Include provision, in the aggregate, for all actuarial reserves and related statement items which ought to be established.

The actuarial methods, considerations and analyses used in forming my opinion conform to the appropriate Standards of Practice as promulgated from time to time by the Actuarial Standards Board, whose standards form the basis of this statement of opinion.

This statement has been prepared for inclusion with United Healthcare Plan of the River Valley, Inc.'s statutory quarterly statement for filing with regulatory authorities of the State of Tennessee and is intended for no other purpose.

July 10, 2018

Jonathan Rasmussen, FSA, MAAA

Director of Actuarial Services

United HealthCare Community and State

9800 Health Care Lane,

Minnetonka, MN 55343

(952) 931-6408



July 10, 2018

#### STATEMENT OF ACTUARIAL OPINION

Statutory Quarterly Statement of United Healthcare Plan of the River Valley, Inc.

Medicaid Risk Business in Eastern Tennessee, Excluding Long Term Care

As of and for the Period Ended June 30, 2018

I, Jonathan Rasmussen, am a Member of the American Academy of Actuaries (Academy) and Director of Actuarial Services for United Healthcare Plan of the River Valley, Inc.'s Medicaid plans. I meet the Academy qualification standards for rendering this statement of actuarial opinion.

This statement is for United Healthcare Plan of the River Valley, Inc.'s Medicaid risk business in Eastern Tennessee, which had approximately 146,100 members in June 2018. This business became effective July 1, 2009.

I have examined the actuarial assumptions and methods used in determining the loss reserves listed below, as prepared for filing with regulatory officials as of June 30, 2018.

I have determined that the appropriate level for claims liability for this block of business is \$45,267,396.

Note that in the annual statement, both Medicaid and non-Medicaid businesses are combined.

My examination included such review of the actuarial assumptions and actuarial methods and of the underlying basic liability records and such tests of the actuarial calculations as I considered necessary.

In my opinion the amounts carried in the balance sheet on account of the actuarial items identified above:

- a) Are computed in accordance with presently accepted actuarial standards consistently applied and are fairly stated in accordance with sound actuarial principles;
- b) Are based on actuarial assumptions which are in accordance with or stronger than those called for in related contract provisions and are appropriate for the purpose for which the statement was prepared;
- c) Meet the requirements of the laws of the State of Tennessee;
- d) Make good and sufficient provision for all unpaid claims and other actuarial liabilities of the organization guaranteed under the terms of its contracts and agreements;

- e) Are computed on the basis of actuarial assumptions and methods consistent in all material respects with those used in computing the corresponding items in the annual statement of the preceding year-end; and
- f) Include provision, in the aggregate, for all actuarial reserves and related statement items which ought to be established.

The actuarial methods, considerations and analyses used in forming my opinion conform to the appropriate Standards of Practice as promulgated from time to time by the Actuarial Standards Board, whose standards form the basis of this statement of opinion.

This statement has been prepared for inclusion with United Healthcare Plan of the River Valley, Inc.'s statutory quarterly statement for filing with regulatory authorities of the State of Tennessee and is intended for no other purpose.

July 10, 2018

Jonathan Rasmussen, FSA, MAAA

Director of Actuarial Services

United HealthCare Community and State

9800 Health Care Lane,

Minnetonka, MN 55343

(952) 931-6408



July 10, 2018

#### STATEMENT OF ACTUARIAL OPINION

Statutory Quarterly Statement of United Healthcare Plan of the River Valley, Inc.

Medicaid Risk Business in Middle Tennessee, Long Term Care

As of and for the Period Ended June 30, 2018

I, Jonathan Rasmussen, am a Member of the American Academy of Actuaries (Academy) and Director of Actuarial Services for United Healthcare Plan of the River Valley, Inc.'s Medicaid plans. I meet the Academy qualification standards for rendering this statement of actuarial opinion.

This statement is for United Healthcare Plan of the River Valley, Inc.'s Medicaid Long Term Care risk business in Middle Tennessee, which had approximately 3,500 members in June 2018. This business became effective June 1, 2010.

I have examined the actuarial assumptions and methods used in determining the loss reserves listed below, as prepared for filing with regulatory officials as of June 30, 2018.

I have determined that the appropriate level for claims liability for this block of business is \$13,643,775.

Note that in the annual statement, both Medicaid and non-Medicaid businesses are combined.

My examination included such review of the actuarial assumptions and actuarial methods and of the underlying basic liability records and such tests of the actuarial calculations as I considered necessary.

In my opinion the amounts carried in the balance sheet on account of the actuarial items identified above:

- a) Are computed in accordance with presently accepted actuarial standards consistently applied and are fairly stated in accordance with sound actuarial principles;
- b) Are based on actuarial assumptions which are in accordance with or stronger than those called for in related contract provisions and are appropriate for the purpose for which the statement was prepared;
- c) Meet the requirements of the laws of the State of Tennessee;
- d) Make good and sufficient provision for all unpaid claims and other actuarial liabilities of the organization guaranteed under the terms of its contracts and agreements;

- e) Are computed on the basis of actuarial assumptions and methods consistent in all material respects with those used in computing the corresponding items in the annual statement of the preceding year-end; and
- f) Include provision, in the aggregate, for all actuarial reserves and related statement items which ought to be established.

The actuarial methods, considerations and analyses used in forming my opinion conform to the appropriate Standards of Practice as promulgated from time to time by the Actuarial Standards Board, whose standards form the basis of this statement of opinion.

This statement has been prepared for inclusion with United Healthcare Plan of the River Valley, Inc.'s statutory quarterly statement for filing with regulatory authorities of the State of Tennessee and is intended for no other purpose.

July 10, 2018

Jonathan Rasmussen, FSA, MAAA

Director of Actuarial Services

United HealthCare Community and State

9800 Health Care Lane,

Minnetonka, MN 55343

(952) 931-6408



July 10, 2018

#### STATEMENT OF ACTUARIAL OPINION

Statutory Quarterly Statement of United Healthcare Plan of the River Valley, Inc.

Medicaid Risk Business in Middle Tennessee, Excluding Long Term Care

As of and for the Period Ended June 30, 2018

I, Jonathan Rasmussen, am a Member of the American Academy of Actuaries (Academy) and Director of Actuarial Services for United Healthcare Plan of the River Valley, Inc.'s Medicaid plans. I meet the Academy qualification standards for rendering this statement of actuarial opinion.

This statement is for United Healthcare Plan of the River Valley, Inc.'s Medicaid risk business in Middle Tennessee, which had approximately 160,500 members in June 2018. This business became effective April 1, 2007.

I have examined the actuarial assumptions and methods used in determining the loss reserves listed below, as prepared for filing with regulatory officials as of June 30, 2018.

I have determined that the appropriate level for claims liability for this block of business is \$57,604,401.

Note that in the annual statement, both Medicaid and non-Medicaid businesses are combined.

My examination included such review of the actuarial assumptions and actuarial methods and of the underlying basic liability records and such tests of the actuarial calculations as I considered necessary.

In my opinion the amounts carried in the balance sheet on account of the actuarial items identified above:

- a) Are computed in accordance with presently accepted actuarial standards consistently applied and are fairly stated in accordance with sound actuarial principles;
- b) Are based on actuarial assumptions which are in accordance with or stronger than those called for in related contract provisions and are appropriate for the purpose for which the statement was prepared;
- c) Meet the requirements of the laws of the State of Tennessee;
- d) Make good and sufficient provision for all unpaid claims and other actuarial liabilities of the organization guaranteed under the terms of its contracts and agreements;

- e) Are computed on the basis of actuarial assumptions and methods consistent in all material respects with those used in computing the corresponding items in the annual statement of the preceding year-end; and
- f) Include provision, in the aggregate, for all actuarial reserves and related statement items which ought to be established.

The actuarial methods, considerations and analyses used in forming my opinion conform to the appropriate Standards of Practice as promulgated from time to time by the Actuarial Standards Board, whose standards form the basis of this statement of opinion.

This statement has been prepared for inclusion with United Healthcare Plan of the River Valley, Inc.'s statutory quarterly statement for filing with regulatory authorities of the State of Tennessee and is intended for no other purpose.

July 10, 2018

Jonathan Rasmussen, FSA, MAAA

Director of Actuarial Services

United HealthCare Community and State

9800 Health Care Lane,

Minnetonka, MN 55343

(952) 931-6408



July 10, 2018

#### STATEMENT OF ACTUARIAL OPINION

Statutory Quarterly Statement of United Healthcare Plan of the River Valley, Inc.

Medicaid Risk Business in Western Tennessee, Long Term Care

As of and for the Period Ended June 30, 2018

I, Jonathan Rasmussen, am a Member of the American Academy of Actuaries (Academy) and Director of Actuarial Services for United Healthcare Plan of the River Valley, Inc.'s Medicaid plans. I meet the Academy qualification standards for rendering this statement of actuarial opinion.

This statement is for United Healthcare Plan of the River Valley, Inc.'s Medicaid Long Term Care risk business in Western Tennessee, which had approximately 3,100 members in June 2018. This business became effective August 1, 2010.

I have examined the actuarial assumptions and methods used in determining the loss reserves listed below, as prepared for filing with regulatory officials as of June 30, 2018.

I have determined that the appropriate level for claims liability for this block of business is \$10,896,470.

Note that in the annual statement, both Medicaid and non-Medicaid businesses are combined.

My examination included such review of the actuarial assumptions and actuarial methods and of the underlying basic liability records and such tests of the actuarial calculations as I considered necessary.

In my opinion the amounts carried in the balance sheet on account of the actuarial items identified above:

- a) Are computed in accordance with presently accepted actuarial standards consistently applied and are fairly stated in accordance with sound actuarial principles;
- b) Are based on actuarial assumptions which are in accordance with or stronger than those called for in related contract provisions and are appropriate for the purpose for which the statement was prepared;
- c) Meet the requirements of the laws of the State of Tennessee;
- d) Make good and sufficient provision for all unpaid claims and other actuarial liabilities of the organization guaranteed under the terms of its contracts and agreements;

- e) Are computed on the basis of actuarial assumptions and methods consistent in all material respects
  with those used in computing the corresponding items in the annual statement of the preceding yearend; and
- f) Include provision, in the aggregate, for all actuarial reserves and related statement items which ought to be established.

The actuarial methods, considerations and analyses used in forming my opinion conform to the appropriate Standards of Practice as promulgated from time to time by the Actuarial Standards Board, whose standards form the basis of this statement of opinion.

This statement has been prepared for inclusion with United Healthcare Plan of the River Valley, Inc.'s statutory quarterly statement for filing with regulatory authorities of the State of Tennessee and is intended for no other purpose.

July 10, 2018

Jonathan Rasmussen, FSA, MAAA

Director of Actuarial Services

United HealthCare Community and State

9800 Health Care Lane,

Minnetonka, MN 55343

(952) 931-6408



July 10, 2018

#### STATEMENT OF ACTUARIAL OPINION

Statutory Quarterly Statement of United Healthcare Plan of the River Valley, Inc.

Medicaid Risk Business in Western Tennessee, Excluding Long Term Care

As of and for the Period Ended June 30, 2018

I, Jonathan Rasmussen, am a Member of the American Academy of Actuaries (Academy) and Director of Actuarial Services for United Healthcare Plan of the River Valley, Inc.'s Medicaid plans. I meet the Academy qualification standards for rendering this statement of actuarial opinion.

This statement is for United Healthcare Plan of the River Valley, Inc.'s Medicaid risk business in Western Tennessee, which had approximately 118,600 members in June 2018. This business became effective June 1, 2008.

I have examined the actuarial assumptions and methods used in determining the loss reserves listed below, as prepared for filing with regulatory officials as of June 30, 2018.

I have determined that the appropriate level for claims liability for this block of business is \$36,085,282.

Note that in the annual statement, both Medicaid and non-Medicaid businesses are combined.

My examination included such review of the actuarial assumptions and actuarial methods and of the underlying basic liability records and such tests of the actuarial calculations as I considered necessary.

In my opinion the amounts carried in the balance sheet on account of the actuarial items identified above:

- a) Are computed in accordance with presently accepted actuarial standards consistently applied and are fairly stated in accordance with sound actuarial principles;
- b) Are based on actuarial assumptions which are in accordance with or stronger than those called for in related contract provisions and are appropriate for the purpose for which the statement was prepared;
- c) Meet the requirements of the laws of the State of Tennessee;
- d) Make good and sufficient provision for all unpaid claims and other actuarial liabilities of the organization guaranteed under the terms of its contracts and agreements;

- e) Are computed on the basis of actuarial assumptions and methods consistent in all material respects
  with those used in computing the corresponding items in the annual statement of the preceding yearend; and
- f) Include provision, in the aggregate, for all actuarial reserves and related statement items which ought to be established.

The actuarial methods, considerations and analyses used in forming my opinion conform to the appropriate Standards of Practice as promulgated from time to time by the Actuarial Standards Board, whose standards form the basis of this statement of opinion.

This statement has been prepared for inclusion with United Healthcare Plan of the River Valley, Inc.'s statutory quarterly statement for filing with regulatory authorities of the State of Tennessee and is intended for no other purpose.

July 10, 2018

Jonathan Rasmussen, FSA, MAAA

Director of Actuarial Services

United HealthCare Community and State

9800 Health Care Lane,

Minnetonka, MN 55343

(952) 931-6408

E-mail: jonathan\_rasmussen@uhc.com

## Americhoice - Tennessee Report 2A - TennCare Income Statement CRA 2.30.14.3.3 and 2.30.14.3.4

CRA 2.30.14.3.3 and 2.30.14.3.4  Member Months	East 922,550	Middle 1,005,805	West	Total TN 2,678,788
Revenues: TennCare Capitation	347.674.530	367,893,723	267,993,949	983,562,202
Other Revenue - TennCare Bonuses	1 587,000	-	207,595,949	587,000
Other Revenue - ECF Administration Revenue	986,951	813,697	779,352	2,580,000
Other Revenue - Estimated TennCare Health Insurer Reimbursement Fee  Total Revenues	7,206,391 356,454,872	7,769,000 376,476,420	5,472,574 274,245,875	20,447,965 1,007,177,167
Estimated Expenses:				
Hospital and Medical (w/o Mental Health)				
Capitated Physician Services	-	-	-	-
Fee-for Service Physician Services Inpatient Hospital Services	55,570,791 58,858,161	56,954,405 73,019,490	33,958,892 50,609,757	146,484,088 182,487,408
Outpatient Hospital Services	35,138,392	40,108,371	26,844,744	102,091,507
Emergency Room Services Dental Services	22,722,695	19,220,327	13,816,365	55,759,387
Vision Services	1,182,996	1,518,012	1,427,354	4,128,362
Pharmacy Services	-	-	-	-
Home Health Services Chiropractic Services	3,530,868	1,898,067	1,537,290	6,966,225
Radiology Services	3,769,441	4,358,504	2,032,048	10,159,993
Laboratory Services Durable Medical Equipment Services	4,552,120 4,183,718	5,210,917 4,062,311	3,071,276 2,973,396	12,834,313 11,219,425
Transportation Services	1,510,942	1,594,637	1,590,953	4,696,532
Outside Referrals	-	-	-	=
Medical Incentive Pool and Withhold Adj Occupancy, Depreciation and Amortization	-	-	-	-
Nursing Facility Care	61,817,048	53,248,558	46,715,681	161,781,287
HCBS Services Other Medical and Hospital Services - Write-Ins	16,454,292 2,888,004	17,206,657 3,619,690	17,369,611 1,919,900	51,030,560 8,427,594
Subtotal Medical and Hospital	272,179,467	282,019,945	203,867,267	758,066,679
Mantal Hashib and Outstance Above Comition				
Mental Health and Substance Abuse Services Inpatient Psychiatric Facility Services	4,080,197	5,822,467	5,990,407	15,893,071
Inpatient Substance Abuse Treatment and Detox	381,103	756,910	268,445	1,406,458
Outpatient Mental Health Services	8,384,321	13,327,965	4,017,366	25,729,652
Outpatient Substance Abuse Treatment and Detox Housing/Residential Treatment	612,289 2,034,667	976,441 3,305,159	313,849 1,660,737	1,902,579 7,000,563
Specialized Crisis Services	66,322	127,860	44,829	239,012
Psychiatric Rehab and Support Services Case Management	3,115,469 215,778	6,384,128 1,252,480	3,925,864 1,156,463	13,425,461 2,624,722
Forensics	213,776	1,232,400	1,130,403	2,024,722
Other Judicial	-	-	-	-
Pharmacy Lab Services	-	-	-	-
Transportation	130,623	109,790	68,068	308,481
Medical Incentive Pool and Withhold Adjustments	-	-	-	-
Occupancy, Depreciation and Amortization Other Mental Health and Substance Abuse Services	1,780,841	443,408	165,832	2,390,081
PCP and Specialist Servcies	-	-	-	-,,
Other Mental Health Services - Write-Ins Subtotal MH&SAS	20,801,610	32,506,609	17,611,862	70,920,081
Subtotal Hospital, Medical, MH&SAS, CHOICES	292,981,077	314,526,554	221,479,128	828,986,760
1.500				
LESS: Net Reinsurance Recoveries Incurred	-	_	_	_
Copayments	-	-	-	-
Subrogation and Corrdination of Benefits				
Subtotal Reinsurance, Copay, Subrogation Total Hospital, Medical, MHS&S	292,981,077	314,526,554	221,479,128	828,986,760
Administation:				, ,
Compensation Direct and Allocated Admin expenses	-	-	-	-
Marketing	-	-	-	-
Interest Expense		<del>.</del>		
Premium Tax Expense Occupancy, Depreciation, and Amortization	28,635,854	30,362,413	20,827,246	79,825,513
Insurer Fee	10,006,793	10,788,030	7,599,214	28,394,037
Other Administration - Write-Ins	37,129,134	40,607,763	28,874,744	106,611,641
Fines and Penalties - Other Write-Ins Total Administration Expenses	73,100 75,844,881	81,900 81,840,106	12,100 57,313,304	167,100 214,998,291
Total Expenses	368,825,959	396,366,660	278,792,432	1,043,985,051
Extraordinary Item				
Provision for Income Tax	(496,502)	(1,911,464)	641,058	(1,766,908)
Net Income (Loss)	(11,874,585)	(17,978,776)	(5,187,615)	(35,040,976)
Write-Ins for Other Revenues:				
Total Other Revenues				-
Write-Ins for Other Medical and Hospital:				
Other Miscellaneous	897,881	1,525,555	1,035,070	3,458,506
Other Capitated Services Total Other Medical and Hospital	1,990,123 2,888,004	2,094,135 3,619,690	884,830 1,919,900	4,969,088 8,427,594
·	2,000,004	3,013,030	1,515,500	5,427,534
Detail of Other MH and SAS:				
Total Other MH and SAS				
Write-Ins for Other Administration: Administrative Services Fee	29,795,860	31,630,244	22,921,654	84,347,758
Behaviorial Healthcare Services	2,577,246	3,034,155	2,097,110	7,708,511
Spectera Administration Fees	-	-	-	-
Other Miscellaneous Total Other Administration	4,756,029 37,129,134	5,943,364 40,607,763	3,855,980 28,874,744	14,555,372 106,611,641
	- , .==, .= .			-

<sup>1.</sup>The statutory quarterly filing Statement of Revenue and Expenses and the 2A includes TennCare incentives which are presented as Other Revenue per the direction of the TDCI. As these incentives are not considered written premiums or earned premiums per the NAIC guidelines these amounts have been excluded from the statutory quarterly filing Exhibit of Premiums, Enrollment, and Utilization.

<sup>2.</sup> The provision for federal income taxes incurred is different from that which would be obtained by applying the statutory federal income tax rate of 21% to net income before federal income taxes, plus capital gains tax primarily as a result of the new annual health insurer fee under section 9010 of the ACA that requires the Company to expense 100% of the estimated annual fee on January 1, 2018 which is nondeductible for tax purposes. The Company estimates its health insurer fee on the Medicaid product line to be \$32,384,371 at 2018 YTD, which will be payable in September 2018 and is included in Total Administrative Expenses in the Report ZA.

## UnitedHealthcare Community Plan - East Tennessee Report 2A - TennCare Income Statement CRA 2.30.14.3.3 and 2.30.14.3.4

CRA 2.30.14.3.3 and 2.30.14.3.4	Current Qtr YTD Total as of	YTD Total as of	Prior Year as of
Member Months	06/30/2018 454,521	06/30/2018 922,550	12/31/2017 1,875,305
Revenues: TennCare Capitation	171,510,677	347,674,530	689,711,514
Other Revenue - TennCare Bonuses	587,000	587,000	1,126,520
Other Revenue - ECF Administration Revenue Other Revenue - Estimated TennCare Health Insurer Reimbursement Fee	482,076 3,316,712	986,951 7,206,391	1,102,944
Total Revenues	175,896,465	356,454,872	691,940,978
Estimated Expenses:			
Hospital and Medical (w/o Mental Health) Capitated Physician Services			
Fee-for Service Physician Services	29,382,919	55,570,791	105,705,608
Inpatient Hospital Services Outpatient Hospital Services	34,620,131 22,058,288	58,858,161 35,138,392	87,095,335 57,049,474
Emergency Room Services	12,086,984	22,722,695	45,504,345
Dental Services Vision Services	652.057	1,182,996	2,672,815
Pharmacy Services			-
Home Health Services Chiropractic Services	1,880,780	3,530,868	6,167,275
Radiology Services	2,031,524	3,769,441	7,305,547
Laboratory Services Durable Medical Equipment Services	2,276,799 2,274,537	4,552,120 4,183,718	7,947,218 8,444,920
Transportation Services	782,136	1,510,942	3,611,013
Outside Referrals Medical Incentive Pool and Withhold Adj	-	-	-
Occupancy, Depreciation and Amortization Nursing Facility Care	33,050,706	- 61,817,048	116,075,126
HCBS Services	8,830,531	16,454,292	33,700,593
Other Medical and Hospital Services - Write-Ins Subtotal Medical and Hospital	(6,606,354) 143,321,037	2,888,004 272,179,467	28,908,389 510,187,656
	143,321,037	272,173,407	310,107,030
Mental Health and Substance Abuse Services Inpatient Psychiatric Facility Services	1,961,407	4,080,197	6,799,888
Inpatient Substance Abuse Treatment and Detox	165,454	381,103	846,898
Outpatient Mental Health Services Outpatient Substance Abuse Treatment and Detox	4,024,177 313,901	8,384,321 612,289	12,208,609 945,067
Housing/Residential Treatment	920,120	2,034,667	3,124,338
Specialized Crisis Services Psychiatric Rehab and Support Services	31,517 1,471,126	66,322 3,115,469	43,748 5,216,788
Case Management	75,447	215,778	(147,208)
Forensics Other Judicial	-	-	-
Pharmacy Lab Sources	=	-	-
Lab Services Transportation	58,053	130,623	135,605
Medical Incentive Pool and Withhold Adjustments Occupancy, Depreciation and Amortization	-	-	-
Other Mental Health and Substance Abuse Services	777,925	1,780,841	3,624,498
PCP and Specialist Servcies Other Mental Health Services - Write-Ins	(912,818)	-	6,643,824
Subtotal MH&SAS	8,886,309	20,801,610	39,442,055
Subtotal Hospital, Medical, MH&SAS, CHOICES	152,207,346	292,981,077	549,629,712
LESS:			
Net Reinsurance Recoveries Incurred Copayments	-	-	-
Subrogation and Corrdination of Benefits Subtotal Reinsurance, Copay, Subrogation			<u> </u>
Total Hospital, Medical, MHS&S	152,207,346	292,981,077	549,629,712
Administation: Compensation	_	_	_
Direct and Allocated Admin expenses	-	-	-
Marketing Interest Expense	-	-	-
Premium Tax Expense	13,347,238	28,635,854	47,925,076
Occupancy, Depreciation, and Amortization Insurer Fee	(658,371)	10,006,793	-
Other Administration - Write-Ins	17,278,472	37,129,134	75,570,911
Fines and Penalties - Other Write-Ins Total Administration Expenses	28,100 29,995,439	73,100 75,844,881	136,808
Total Expenses	182,202,786	368,825,959	673,262,507
Extraordinary Item	-	-	-
Provision for Income Tax  Net Income (Loss)	(1,462,585) (4,843,736)	(496,502) (11,874,585)	6,537,465 12,141,006
	(4,040,700)	(11,074,303)	12,141,000
Write-Ins for Other Revenues:  Total Other Revenues			
	<del></del>		
Write-Ins for Other Medical and Hospital: Other Miscellaneous	(7,591,738)	897,881	28,811,751
Other Capitated Services	985,384	1,990,123	96,638
Total Other Medical and Hospital	(6,606,354)	2,888,004	28,908,389
Detail of Other MH and SAS:			004
Other Miscellaneous Total Other MH and SAS			6,643,824 6,643,824
			-
Write-Ins for Other Administration: Administrative Services Fee	14,895,665	29,795,860	59,283,514
Behaviorial Healthcare Services Spectera Administration Fees	1,182,437	2,577,246	5,341,851
Other Miscellaneous	1,200,370	4,756,029	10,945,546
Total Other Administration	17,278,472	37,129,134	75,570,911

## UnitedHealthcare Community Plan - Middle Tennessee Report 2A - TennCare Income Statement CRA 2.30.14.3.3 and 2.30.14.3.4

	Current Qtr YTD Total as of 06/30/2018	YTD Total as of 06/30/2018	Prior Year a 12/31/201
Member Months	497,747	1,005,805	2,010,
Revenues: TennCare Capitation	180,891,181	367,893,723	702,811,
Other Revenue - TennCare Bonuses	1 -	-	702,011,
Other Revenue - ECF Administration Revenue Other Revenue - Estimated TennCare Health Insurer Reimbursement Fee	415,121 3,561,721	813,697 7,769,000	011
Other Revenue - Estimated TennCare Health Insurer Reimbursement Fee	3,561,721	7,769,000	811,
Total Revenues	184,868,023	376,476,420	703,622,
Estimated Expenses:			
Hospital and Medical (w/o Mental Health)			
Capitated Physician Services	-	-	
Fee-for Service Physician Services Inpatient Hospital Services	30,330,105 42,828,426	56,954,405 73,019,490	115,415, 123,075,
Outpatient Hospital Services	24,803,727	40,108,371	64,066,
Emergency Room Services	10,271,244	19,220,327	37,201,
Dental Services Vision Services	804,097	1,518,012	2,432
Pharmacy Services	-	1,510,012	2,432
Home Health Services	1,045,002	1,898,067	3,159
Chiropractic Services	2,340,707	4,358,504	8,988
Radiology Services Laboratory Services	2,540,707	5,210,917	9,046
Durable Medical Equipment Services	2,162,468	4,062,311	8,912
Transportation Services	840,767	1,594,637	4,240
Outside Referrals	-	-	
Medical Incentive Pool and Withhold Adj Occupancy, Depreciation and Amortization	-	-	
Nursing Facility Care	29,344,713	53,248,558	97,007
HCBS Services	9,247,374	17,206,657	32,922
Other Medical and Hospital Services - Write-Ins	(8,323,523)	3,619,690	27,152
Subtotal Medical and Hospital	148,323,174	282,019,945	533,620
Mental Health and Substance Abuse Services			
Inpatient Psychiatric Facility Services	3,051,502	5,822,467	9,512
Inpatient Substance Abuse Treatment and Detox	383,082	756,910	1,483
Outpatient Mental Health Services	6,334,578	13,327,965	18,276
Outpatient Substance Abuse Treatment and Detox Housing/Residential Treatment	528,546 1,660,043	976,441 3.305,159	1,160
Specialized Crisis Services	76,118	127,860	4,22°
Psychiatric Rehab and Support Services	3,199,704	6,384,128	9,155
Case Management	562,261	1,252,480	2,716
Forensics	-	-	
Other Judicial Pharmacy	-	-	
Lab Services	- -	-	
Transportation	54,472	109,790	99
Medical Incentive Pool and Withhold Adjustments	-	-	
Occupancy, Depreciation and Amortization	-	-	
Other Mental Health and Substance Abuse Services PCP and Specialist Servcies	222,113	443,408	688
Other Mental Health Services - Write-Ins	(902,842)	_	4,000
Subtotal MH&SAS	15,169,577	32,506,609	51,385
Subtotal Hospital, Medical, MH&SAS, CHOICES	163,492,751	314,526,554	585,005
LESS:			
Net Reinsurance Recoveries Incurred	-	-	
Copayments	-	-	
Subrogation and Corrdination of Benefits			
Subtotal Reinsurance, Copay, Subrogation Total Hospital, Medical, MHS&S	163,492,751	314,526,554	585,005
Administation:	103,492,731	314,320,334	383,000
Compensation	=	-	
Direct and Allocated Admin expenses	-	-	
Marketing	=	-	
Interest Expense Premium Tax Expense	13,950,272	30,362,413	50,000
Occupancy, Depreciation, and Amortization	-	-	30,000
Insurer Fee	(709,770)	10,788,030	
Other Administration - Write-Ins	19,063,316	40,607,763	77,555
Fines and Penalties - Other Write-Ins Total Administration Expenses	29,100 32,332,918	81,900 81,840,106	127,714
Total Expenses	195,825,670	396,366,660	712,720
·		,	,,
Extraordinary Item	<u> </u>	,,	
Provision for Income Tax	2 (2,450,158) (8,507,489)	(1,911,464)	(3,184
Net Income (Loss)	(8,507,489)	(17,978,776)	(5,913
Write-Ins for Other Revenues:			
Total Other Revenues			
Write-Ins for Other Medical and Hospital:			
Other Miscellaneous	(9,321,202)	1,525,555	27,047
Other Capitated Services Total Other Medical and Hospital	997,679 (8,323,523)	2,094,135 3,619,690	27,152
Detail of Other MH and SAS:	(0,020,023)	5,015,050	21,132
Detail of Other MH and SAS: Other Miscellaneous	-		4,000
Total Other MH and SAS			4,000
Write-Ins for Other Administration:			
Administrative Services Fee	15,697,779	31,630,244	59,939
Behaviorial Healthcare Services	1,398,647	3,034,155	6,146
Spectera Administration Fees		5,943,364	44 101
Other Miscellaneous Total Other Administration	1,966,891 19,063,316	40,607,763	11,469 77,555

## UnitedHealthcare Community Plan - West Tennessee Report 2A - TennCare Income Statement West Tennessee CRA 2.30.14.3.3 and 2.30.14.3.4

	Current Qtr YTD Total as of 06/30/2018	YTD Total as of 06/30/2018	Prior Year as o
Member Months	369,307	750,434	1,555,95
Revenues: TennCare Capitation	132,343,660	267,993,949	540,222,75
Other Revenue - TennCare Bonuses Other Revenue - ECF Administration Revenue	1 - 392,803	779,352	-
Other Revenue - Estimated TennCare Health Insurer Reimbursement Fee	2,514,726	5,472,574	666,87
Total Revenues	135,251,189	274,245,875	540,889,62
Estimated Expenses:	-		
Hospital and Medical (w/o Mental Health) Capitated Physician Services	<del>.</del>	-	_
Fee-for Service Physician Services	17,391,841	33,958,892	70,750,68
Inpatient Hospital Services Outpatient Hospital Services	30,046,899 16,236,004	50,609,757 26,844,744	79,861,71 46,841,65
Emergency Room Services	7,056,462	13,816,365	27,806,21
Dental Services Vision Services	736,694	1,427,354	2,506,17
Pharmacy Services	-	-	-
Home Health Services Chiropractic Services	851,628	1,537,290	2,140,78
Radiology Services	1,043,846	2,032,048	4,642,74
Laboratory Services Durable Medical Equipment Services	1,488,364 1,494,511	3,071,276 2,973,396	6,041,89 6,859,28
Transportation Services	796,260	1,590,953	4,624,5
Outside Referrals	-	-	-
Medical Incentive Pool and Withhold Adj Occupancy, Depreciation and Amortization	-	-	-
Nursing Facility Care	24,640,948	46,715,681	87,824,9
HCBS Services Other Medical and Hospital Services - Write-Ins	9,045,678 (8,183,808)	17,369,611 1,919,900	34,569,17 20,122,54
Subtotal Medical and Hospital	102,645,328	203,867,267	394,592,3
Mental Health and Substance Abuse Services	-		
Inpatient Psychiatric Facility Services	2,378,110	5,990,407	10,819,37
Inpatient Substance Abuse Treatment and Detox Outpatient Mental Health Services	138,965 1,915,152	268,445 4,017,366	528,72 5,561,35
Outpatient Substance Abuse Treatment and Detox	139,075	313,849	465,63
Housing/Residential Treatment	746,020	1,660,737	3,777,3
Specialized Crisis Services Psychiatric Rehab and Support Services	23,057 1,763,435	44,829 3,925,864	36,88 7,326,2
Case Management	545,942	1,156,463	2,819,8
Forensics Other Judicial	-	-	-
Pharmacy	-	-	-
Lab Services	-	-	-
Transportation Medical Incentive Pool and Withhold Adjustments	32,455	68,068	108,2
Occupancy, Depreciation and Amortization	<u>-</u>	-	-
Other Mental Health and Substance Abuse Services	75,355	165,832	298,39
PCP and Specialist Servcies Other Mental Health Services - Write-Ins	(384,043)	-	2,426,99
Subtotal MH&SAS Subtotal Hospital, Medical, MH&SAS, CHOICES	7,373,524 110,018,852	17,611,862 221,479,128	34,169,08 428,761,45
	-	221,473,120	420,701,40
LESS: Net Reinsurance Recoveries Incurred	-	-	-
Copayments	-	-	-
Subrogation and Corrdination of Benefits Subtotal Reinsurance, Copay, Subrogation		<del></del>	
Total Hospital, Medical, MHS&S	110,018,852	221,479,128	428,761,45
Administation: Compensation	-	_	_
Direct and Allocated Admin expenses	-	-	-
Marketing	-	-	-
Interest Expense Premium Tax Expense	9,881,818	20,827,246	36,860,06
Occupancy, Depreciation, and Amortization	-	-	-
Insurer Fee Other Administration - Write-Ins	(499,970) 13,389,027	7,599,214 28,874,744	59,470,36
Fines and Penalties - Other Write-Ins	11,600	12,100	(261,8
Total Administration Expenses	22,782,475	57,313,304	96,068,56
Total Expenses	132,801,327	278,792,432	524,830,02
Extraordinary Item Provision for Income Tax	2 409,477	- 641,058	5,620,86
Net Income (Loss)	2,040,385	(5,187,615)	10,438,74
Write-Ins for Other Revenues:	-		
Total Other Revenues			
Write-Ins for Other Medical and Hospital:	-		
Other Miscellaneous	(8,617,765)	1,035,070	20,044,49
Other Capitated Services Total Other Medical and Hospital	433,956 (8,183,808)	884,830 1,919,900	78,04 20,122,54
Detail of Other MH and SAS:			
Other Miscellaneous Total Other MH and SAS	<u>-</u>		2,426,99 2,426,99
	<del></del>		2,420,9
Write-Ins for Other Administration: Administrative Services Fee	11,492,037	22,921,654	47,009,0
Behaviorial Healthcare Services	957,194	2,097,110	4,428,5
Spectera Administration Fees Other Miscellaneous	939,796	3,855,980	8,032,72

## STATEMENT AS OF JUNE 30, 2018 OF UNITEDHEALTHCARE PLAN OF THE RIVER VALLEY, INC.

## EXHIBIT OF PREMIUMS, ENROLLMENT AND UTILIZATION

Tennessee	1	Compre (Hospital &		4	5	6	7	8	9	10
		2	3							
		-	Ü	Medicare	Vision	Dental	Federal Employees			
	Total	Individual	Group	Supplement	Only	Only	Health Benefit Plan	Medicare	Medicaid	Other
Total Members at end of:			•	.,	•	j				
1. Prior Year	504,486		462					51,581	452,443	
2. First Quarter	495,765		348					54,792	440,625	
3. Second Quarter	493,223		348					57,124	435,751	
4. Third Quarter										
5. Current Year										
6. Current Year Member Months	3,011,686		2,077					330,821	2,678,788	
Total Member Ambulatory Encounters for Year:										
7. Physician	3,044,787		1,443					799,917	2,243,427	
8. Non-Physician	1,832,364		115					390,024	1,442,226	
9. Total	4,877,151		1,557					1,189,941	3,685,653	
10. Hospital Patient Days Incurred	1,609,682		53					100,217	1,509,412	
11. Number of Inpatient Admissions	107,379		8					13,199	94,172	
12. Health Premiums Written	1,434,551,836		928,390					429,026,278	1,004,597,168	
13. Life Premiums Direct	-		-					-	-	
14. Property/Casualty Premiums Written	-		-					-	-	
15. Health Premiums Earned	1,451,431,054		928,390					445,905,156	1,004,597,508	
16. Property/Casualty Premiums Earned	-		-					-	-	
17. Amount Paid for Provision of Health Care Services	1,171,485,903		485,596					345,759,971	825,240,336	
18. Amount Incurred for Provision of Health Care Servicies	1,183,680,611		284,108					354,409,743	828,986,760	

# STATEMENT AS OF JUNE 30, 2018 FOR UNITEDHEALTHCARE PLAN OF THE RIVER VALLEY, INC.

## **EXHIBIT 2 - ACCIDENT AND HEALTH PREMIUMS DUE AND UNPAID**

Individually list all debtors with account balances the greater of 10% of gross Premiums Receivable or \$10,000.

Name of Debtor	1-30 Days	31-60 Days	61-90 Days	Over 90 Days	Non Admitted	Admitted
Total Individuals	-	-	ı	•	-	-
Group subscribers:	-	-	ı	-	-	-
Federal Employees	2,456,811	35,945	ı	•	-	2,492,756
Group subscriber subtotal	2,456,811	35,945	ı	•	-	2,492,756
Premiums due and unpaid not individually listed	239,876	4,389	ı	3,942	15,029	233,178
Total group	2,696,687	40,334	ı	3,942	15,029	2,725,934
Premiums due and unpaid from Medicare entities	-	-	ı	4,483	4,483	-
Premiums due and unpaid from Medicaid entities	19,181,498	13,239,305	8,140,079	109,357,329	-	149,918,211
Accident and health premiums due and unpaid (Page 2, Line 15)	21,878,185	13,279,639	8,140,079	109,365,754	19,512	152,644,145

Note: Special Needs Program activity is reported within Premiums due and unpaid from Medicaid entities.

### STATEMENT AS OF JUNE 30, 2018 OF UNITEDHEALTHCARE PLAN OF THE RIVER VALLEY, INC.

## **Exhibit 3 - Health Care Receivables**

	2	3	4	5	6	7
	1 - 30 Days	31 - 60 Days	61 - 90 Days	Over 90 Days	Nonadmitted	Admitted
OptumRx, Inc.	\$ 40,608,640	\$ 701,741	\$ 1,273,103	\$ 1,738,056	\$ 2,624,302	\$ 41,697,238
0199998 Aggregate Pharmaceutical Rebate Receivables						
Not Individually Listed	-	-	-	-	-	-
0199999 Total Pharmaceutical Rebate Receivables	40,608,640	701,741	1,273,103	1,738,056	2,624,302	41,697,238
0299998 Aggregate Claim Overpayment Receivables						
Not Individually Listed	18,301,377	788,482	1,065,000	7,540,659	17,225,059	10,470,459
0299999 Total Claim Overpayment Receivables	18,301,377	788,482	1,065,000	7,540,659	17,225,059	10,470,459
0399998 Aggregate Loans and Advances to Providers						
Not Individually Listed	123,492	-	-	1,022,771	1,146,263	-
0399999 Total Loans and Advances to Providers	123,492	-	-	1,022,771	1,146,263	-
0499998 Aggregate Capitation Arrangement						
Receivables Not Individually Listed	-	-	-	-	-	-
0499999 Total Capitation Arrangement Receivables	-	-	-	-	-	-
0599998 Aggregate Risk Sharing Receivables Not						
Individually Listed	-	-	-	330,903	330,903	-
0599999 Total Risk Sharing Receivables	-	-	-	330,903	330,903	-
0699998 Aggregate Other Receivables Not Individually						
Listed	-	-	-	-	-	-
0699999 Total Other Receivables	-	-	-	-	-	-
0799999 Gross Health Care Receivables	\$ 59,033,509	\$ 1,490,223	\$ 2,338,103	\$ 10,632,389	\$ 21,326,527	52,167,697

### STATEMENT AS OF JUNE 30, 2018 OF THE UNITEDHEALTHCARE PLAN OF THE RIVER VALLEY, INC.

## **Exhibit 5 - Amounts Due From Parent, Subsidiaries and Affiliates**

							Adm	itted
	1	2	3	4	5	6	7	8
	Name of Affiliate	1 - 30 Days	31 -60 Days	61 - 90 Days	Over 90 Days	Nonadmitted	Current	Non-Current
0100001	United HealthCare Services, Inc.	5,904,997	-	-	-	-	5,904,997	
0199999	Individually listed receivables	5,904,997	-	-	-	-	5,904,997	
0299999	Receivables not individually listed							
0399999	Total gross amounts receivable	5,904,997	-	-	-	-	5,904,997	

## STATEMENT AS OF JUNE 30, 2018 OF THE UNITEDHEALTHCARE PLAN OF THE RIVER VALLEY, INC.

## **Exhibit 6 - Amounts Due To Parent, Subsidiaries and Affiliates**

	1	2	3	4	5
	Affiliate	Description	Amount	Current	Non-Current
0100001	United HealthCare Services, Inc.	Intercompany Payables	58.682.878	58.682.878	
0199999	Individually listed payables		58,682,878	58,682,878	
0299999	Payables not individually listed		-	-	
0399999	Total gross payables		58,682,878	58,682,878	

UHC Plan of the River Valley Reconciliation of Cash to Accrual Basis Accounting As of June 30, 2018								
	<u>Middle</u>	<u>East</u>	<u>West</u>	<u>Consolidated</u>	<u>Key</u>			
Cash received per premium tax reconciliation	442,134,270	409,602,813	306,636,609	1,158,373,693				
Change in accruals	(17,379,300)	(13,357,160)	(8,033,060)	(38,769,520)	а			
Change in withhold	78,634	13,254	7,822	99,710	b			
HIF Accrual	7,769,000	7,206,392	5,472,574	20,447,965	С			
FIN360 Timing Difference	(284,018)	(195,704)	189,278	(290,444)	d			
Pass Thru Payments EMS, HDP and PCMH	(55,588,473)	(46,361,937)	(29,668,041)	(131,618,451)	е			
Less ECF Pass thru for Premium Tax and Claims	(253,693)	(452,786)	(359,307)	(1,065,786)				
Accrual basis	376,476,420	356,454,872	274,245,875	1,007,177,167				
2A Reported premiums	376,476,420	356,454,872	274,245,875	1,007,177,167				
Difference	0	0	(0)	0				

Key

(a) Consistent with NAIC guidelines, UPRV records premiums on an accrual basis of accounting. The \$38.7M decrease in accruals is driven by \$48.5M Base Rate Change decrease, \$2.8M MWOS increase, \$3.3M Risk Adjusted Rate (RAR) increase and \$3.8M Retro accrual increase.

- (b) This item is created due to changes in the amount withheld from Dec 2017 to June 2018.
- (c) Health Insurer Fee became effective January 1, 2018
- (d) A change was made on how revenue is recorded that results in a timing difference. Prior to Sept 2017, revenue was recorded based on remittances. Effective September 2017, revenue is recorded based on the eligibility file. The variance between the files results in a timing difference that will be trued up in the following month.
- (e) Pass thru payments received from TennCare for Emergency Medical Services( EMS), Health Directed Payment (HDP) and Patient Centered Medical Home (PCMH)

Accrual change is calculated as follows:	<u>Middle</u>	<u>East</u>	West	Consolidated
Reversal of Dec 2017 Accrued MWOS	3,998,606	4,594,928	4,152,670	12,746,205
Reversal of Dec 2017 Accrued RAR	(4,392,772)	6,806,431	6,380,596	8,794,254
Reversal of Dec 2017 Accrued Retro	(3,210,664)	(3,165,922)	(2,472,943)	(8,849,530)
Reversal of Dec 2017 Rate Change	(16,954,058)	(18,875,635)	(12,790,066)	(48,619,760)
June 2018 Accrued MWOS	(3,100,332)	(3,603,433)	(3,227,422)	(9,931,188)
June 2018 Accrued RAR	1,260,092	(3,606,818)	(3,128,182)	(5,474,908)
June 2018 Accrued Retro	5,019,829	4,493,289	3,052,288	12,565,406
June 2018 Accrued Base Rate Change	-	(0)	-	(0)
Total change in accrual	(17,379,300)	(13,357,160)	(8,033,060)	(38,769,520) Decr

### UnitedHealthcare Community Plan - East Tennessee Reconciliation Between 2A and MLR Report As of June 30th, 2018

Capitation Revenue	<u>Revenue</u>
Revenue reported per MLR report	352,385,186
STAT Adjustment	4,086,888
	356,472,074
TennCare Capitation per 2A	356,454,872
Less: Restated revenue for prior months	17,202
	356,472,074
Difference	0
Claims & Reserve	<u>Claims</u>
Total 2A Paid Claims and Change in Reserves	292,981,077
Incurred Claims per the MLR for the reporting period	314,373,373
STAT Adjustment	3,238,133
Restated prior year incurred claims	(24,630,428)
Adjusted MLR	292,981,077
Difference (rounding)	(0)

### UnitedHealthcare Community Plan - Middle Tennessee Reconciliation Between 2A and MLR Report As of June 30th, 2018

Capitation Revenue	<u>Revenue</u>
Revenue reported per MLR report	373,408,843
STAT Adjustment/Other Revenue	3,038,020
	376,446,864
TennCare Capitation per 2A	376,476,420
Less: Restated revenue for prior months	(29,556)
	376,446,864
Difference	0
Claims & Reserve	<u>Claims</u>
Total 2A Paid Claims and Change in Reserves	314,526,554
	314,526,554
Incurred Claims per the MLR for the reporting period	331,121,358
STAT Adjustment	1,944,941
Restated prior year incurred claims	(18,539,745)
Adjusted MLR	314,526,554
Difference (rounding)	0

### UnitedHealthcare Community Plan - West Tennessee Reconciliation Between 2A and MLR Report As of June 30th, 2018

272,429,562 3,624,303
070 000 000
276,053,865
274,245,875
1,807,990
276,053,865
0
<u>Claims</u>
221,479,128
221,479,128
232,820,185
3,001,552
(14,342,608)
221,479,128
0

#### United Healthcare C & S - Tennessee Retroactive Revenue Accrual Summary

June-18

#### Total

IDB	Mid TN - TANF M		Mid T	Mid TN - LTC		West TN - TANF		West TN - LTC		East TN - TANF		TN - LTC			
IDD	Mbrs	Rev	Mbrs	Rev	Mbrs	Rev	Mbrs	Rev	Mbrs	Rev	Mbrs	Rev			
Jan-18	170	117,488.29	2	12,019.50	140	84,197.68	1	5,409.19	175	109,770.56	4	21,071.35			
Feb-18	387	254,540.30	7	7 38,244.52		7 38,244.52	38,244.52	338	188,572.66	4	20,408.43	400	239,038.66	12	60,145.45
Mar-18	708	425,783.50	21	123,427.57	609	318,697.01	11	64,592.94	714	400,563.26	25	135,630.98			
Apr-18	1,257	685,363.85	46	273,663.81	1,026	488,869.12	22	135,584.17	1,179	625,379.09	49	283,134.61			
May-18	2,324	1,408,522.55	56	384,261.87	1,807	837,269.35	22	167,069.50	2,049	1,155,573.24	52	362,573.85			
Jun-18	1,918	1,033,183.53	37	263,329.56	1,387	629,088.79	13	112,529.38	1,630	865,141.89	28	235,265.84			
Total	6,764	3,924,882.02	169	1,094,946.83	5,306	2,546,694.61	74	505,593.61	6,147	3,395,466.70	170	1,097,822.08			

- - - - - - - - - - - - - <== Check

| Prior Month            | 6,912   | 6,912 4,134,173.31 |    | 4,134,173.31 157 1,026,312.67 |      | 5,321 2,691,842.46 69 477,45 |   |           | 6,263 | 3,588,184.98 | 164 1,053,460.48 |           |
|------------------------|---------|--------------------|----|-------------------------------|------|------------------------------|---|-----------|-------|--------------|------------------|-----------|
| Change from Prior Mont | n (149) | (209,291.29)       | 12 | 68,634.16                     | (15) | (145,147.85)                 | 5 | 28,136.64 | (115) | (192,718.28) | 6                | 44,361.60 |

|        | Pri    | or Month      | Curre  | ent Month     | Inc/(Decr) in Accrua |              |  |  |
|--------|--------|---------------|--------|---------------|----------------------|--------------|--|--|
|        | Mbrs   | Mbrs Revenue  |        | Revenue       | Mbrs                 | Revenue      |  |  |
| TANF   | 18,496 | 10,414,200.75 | 18,217 | 9,867,043.33  | (279)                | (547,157.42) |  |  |
| LTC    | 390    | 2,557,230.12  | 413    | 2,698,362.52  | 23                   | 141,132.40   |  |  |
| TOTALS | 18,887 | 12,971,430.87 | 18,631 | 12,565,405.85 | (256)                | (406,025.02) |  |  |

Comments:

| 12/31/2017 AR balance by component                         |                            |                          |                         |                  | Medicaid                            | LTC                         | Medicaid                            | LTC<br>Accrual for LTC            | Medicaid                        | LTC<br>(A) Accrual    |                 | Medicaid     | LTC          |              |
|--|----------------------------|--------------------------|-------------------------|------------------|-------------------------------------|-----------------------------|-------------------------------------|-----------------------------------|---------------------------------|-----------------------|-----------------|--------------|--------------|--------------|
|  |                            |                          |                         |                  | Accrual for LTC                     | Accrual for LTC members not | Accrual for LTC<br>members not      | members not<br>receiving services | (A) Accrual for<br>Future retro | for Future retro      |                 |              |              |              |
|  |                            |                          |                         |                  | members not receiving               |                             | ·                                   |                                   | premium on                      | premium on            |                 |              |              |              |
|  | Tannaana Madiaaid          | Tannaana I TO            |                         |                  | services (held in account           | •                           | (held in account                    | 55600-03000-<br>11027 on          | 55600-03000-<br>11070           | 55600-03000-<br>11070 |                 |              |              |              |
|  | Tenncare Medicaid withhold | Tenncare LTC<br>withhold |                         |                  | 55600-03000-21297 on<br>12/31/2017) | on 12/31/2017)              | 55600-03000-11027<br>on 12/31/2017) | 12/31/2017)                       | 12/31/2017                      | 12/31/2017            |                 |              |              |              |
| STAT reclass from A11027 to A11070 for rate change accrual |                            | Withinola                |                         |                  | 12/01/2017)                         | 011 12/01/2017)             | 011 12/01/2011                      | 12/01/2017)                       | 46,261,775                      | 2,357,985             | 48,619,760      |              |              |              |
| Tenncare withhold (Retro Membership)                       | _                          | -                        |                         |                  |                                     |                             |                                     |                                   | 6,917,952                       | 1,931,578             | 8,849,530       |              |              |              |
| GL Accrual for future retroactive premium                  |                            |                          |                         |                  |                                     |                             |                                     |                                   | 53,179,727                      | 4,289,563             | 57,469,289      | 53,179,727   | 4,289,563    |              |
|  |                            |                          |                         |                  |                                     |                             | 2,801,837                           | 1,225,852                         |                                 |                       | 4,027,688       | 2,801,837    | 1,225,852    |              |
| GL Accrual for LTC members not receiving LTC services      |                            |                          |                         |                  | 742,504                             | (13,488,709)                |                                     |                                   |                                 |                       | (12,746,205)    | 742,504      | (13,488,709) |              |
| OL halawaa 40/04/0047                                      |                            |                          |                         |                  | 740.504                             | (40, 400, 700)              | 0.004.007                           | 4 005 050                         | 50 470 707                      | 4 000 500             | 40.750.770      | 50 704 007   | (7.070.005)  |              |
| GL balance 12/31/2017                                      | -                          | -                        |                         |                  | 742,504                             | (13,488,709)                | 2,801,837                           | 1,225,852                         | 53,179,727                      | 4,289,563             | 48,750,773      | 56,724,067   | (7,973,295)  |              |
|  |                            |                          |                         |                  |                                     |                             |                                     |                                   |                                 | Premium to            |                 |              |              |              |
|  |                            |                          | <b>Current Medicaid</b> | Current LTC      |                                     |                             |                                     |                                   | Premium to                      | record sent           |                 |              |              |              |
|  | Prior Medicaid             | Prior LTC withhold       | withhold on 2017        | withhold on 2017 |                                     |                             |                                     |                                   | record sent in                  | in 820                | Total deposits  |              |              |              |
| 2018 Cash receipts related to 2017 service dates           | withhold paid              | paid                     | service dates           | service dates    | _                                   |                             |                                     |                                   | 820 remittance                  | remittance            | related to 2017 |              |              |              |
| Jan-18   |                            |                          | 147,727                 | 18,221           |                                     |                             |                                     |                                   | (5,909,078)                     | (728,854)             | (6,471,984)     | (5,761,351)  | (710,633)    | (6,471,984)  |
| Feb-18   | , , ,                      | (18,221)                 | 1,185,312               | (112,653)        |                                     |                             |                                     |                                   | (47,412,495)                    | 4,506,112             | (41,999,672)    | (46,374,909) | 4,375,237    | (41,999,672) |
| Mar-18   | \ ' ' '                    | 112,653                  | 63,313                  | 23,118           |                                     |                             |                                     |                                   | (2,532,536)                     | (924,723)             | (4,443,486)     | (3,654,535)  | (788,952)    | (4,443,486)  |
| Apr-18   |                            | (23,118)                 | 60,641                  | 14,974           |                                     | 0.070.050                   |                                     |                                   | (2,425,652)                     | (598,969)             | (3,035,437)     | (2,428,324)  | (607,113)    | (3,035,437)  |
| May-18   |                            | (14,974)<br>(4,986)      | 28,543<br>14,990        | 4,986<br>1,394   | ` ' '                               |                             |                                     |                                   | (1,141,704)                     | (199,428)             | 5,130,426       | (1,173,802)  | (209,416)    | (1,383,219)  |
| Jun-18<br>Jul-18   |                            | (4,986)                  | 14,990                  | 1,394            | , , ,                               | 1,817,894.46                |                                     |                                   | (599,607)                       | (55,776)              | 1,052,338       | (613,159)    | (59,367)     | (672,526)    |
| Aug-18   |                            | _                        | -                       | -                | -                                   | -                           |                                     |                                   | _                               | -                     | -               | _            | -            | -            |
| Sep-18   |                            | _                        | _                       | _                | _                                   | _                           |                                     |                                   | _                               | _                     | _               | _            | _            | _            |
| Oct-18   |                            | _                        | _                       | _                |                                     |                             |                                     |                                   | _                               | _                     | _               | _            | _            | _            |
| Nov-18   |                            | -                        | _                       | -                |                                     |                             |                                     |                                   | _                               | -                     | _               | _            | _            | _            |
| Dec-18   |                            | -                        | -                       | -                |                                     |                             |                                     |                                   | -                               | -                     | -               | -            | -            | -            |
|  |                            |                          |                         |                  |                                     |                             |                                     |                                   |                                 |                       |                 |              |              |              |
| Total 2018 cash deposits for 2017 retro cash               |                            |                          |                         |                  | (455,642)                           | 8,694,150                   | <u>.</u>                            |                                   | (60,021,071)                    | 1,998,362             | (49,767,816)    | (60,006,081) | 1,999,756    | (58,006,324) |
|  |                            |                          |                         |                  |                                     |                             |                                     |                                   | (55,854,109)                    | 2,852,535             |                 |              |              |              |