QUARTERLY STATEMENT
OF THE
UnitedHealthcare Plan of the River Valley, Inc.
TO THE
Insurance Department
OF THE
STATE OF
Tennessee
FOR THE QUARTER ENDED SEPTEMBER 30, 2018 HEALTH

2018



HEALTH QUARTERLY STATEMENT

AS OF SEPTEMBER 30, 2018 OF THE CONDITION AND AFFAIRS OF THE

UnitedHealthcare Plan of the River Valley, Inc.

NAIC Group Code 0707 0707 NAIC Company Code 95378 Employer's ID Number 36-3379945

Organized under the Laws of		(Prior) nois	, State of Domicile or Port of	Entry IL
Country of Domicile		United State	es of America	
Licensed as business type:		Health Maintena	ince Organization	
Is HMO Federally Qualified?	Yes[] No[X]			
Incorporated/Organized	08/05/1985		Commenced Business	12/19/1985
Statutory Home Office	1300 River Drive	Suite 200		Moline , IL, US 61265
	(Street and N		(City of	r Town, State, Country and Zip Code)
Vain Administrative Office			rive, Suite 200	
	Moline , IL, US 61265		id Number)	309-736-4600
(City or	Town, State, Country and Zip	Code)	(4	Area Code) (Telephone Number)
Mail Address	9800 Health Care Lane, M (Street and Number or F	And the second international second se	- (City o	Minnetonka , MN, US 55343 r Town, State, Country and Zip Code)
Drimony Langtion of Pooks on	1941 - G	and the second s		Town, State, County and 219 Code)
Primary Location of Books and			Drive, Suite 200 Id Number)	
(City or	Moline , IL, US 61265 Town, State, Country and Zip	Code)	(A	309-736-4600 Area Code) (Telephone Number)
Internet Website Address		Losse M. A	rValley.com	
	Mash	Forrest Wenck	runo).com	052 070 6475
Statutory Statement Contact		(Name)		952-979-6175 (Area Code) (Telephone Number)
	micah_1_wenck@uhc.com (E-mail Address)		2	952-931-4651 (FAX Number)
		OFFI	CERS	
Secretary _	Mark Andre			James Wesley Kelly
Treasurer _	Peter Mars	hall Gill #	-	
Pabert Anderson Proomfi	ald, President, Commercial		HER n #, Assistant Secretary	Nyle Brent Cottington, Vice President
Joy Olilani Chieko Higa	a #, Assistant Secretary	Heather Anastasia La	ang, Assistant Secretary	Keith Christopher Payet #, President, Medicaid Divisio
Kimberly Grace Perry	, Chief Medical Officer	Jessica Leigh Zuba	#, Assistant Secretary	
William Kenneth	Appelgate Ph.D.		OR TRUSTEES rsen Broomfield	James Edward Hecker
	esley Kelly ard Williams		topher Payet # erminia Winkler	Cathie Sue Whiteside
1		(Ir		
State of County of Toh Noon		State of		State of
County of Johnson		County of	×	County of
that this statement, togethe liabilities and of the conditi and have been completed law may differ; or, (2) that information, knowledge an with the NAIC. when requi	er with related exhibits, schedu on and affairs of the said repo in accordance with the NAIC <i>i</i> state rules or regulations requ d belief, respectively. Further	ules and explanations therein rting entity as of the reportin Annual Statement Instruction ire differences in reporting n more, the scope of this attest eot for formatting differences	n contained, annexed or referre g period stated above, and of it as and Accounting Practices an ot related to accounting practic station by the described officers	any liens or claims thereon, except as herein stated, and d to, is a full and true statement of all the assets and s income and deductions therefrom for the period ended d Procedures manual except to the extent that: (1) state es and procedures, according to the best of their s also includes the related corresponding electronic filing enclosed statement. The electronic filing may be
Robert Andersen President, Con		Ма	rk Andrew Murr Secretary	James Wesley Kelly Chief Financial Officer
				Subscribed and sworn to before me
Subscribed and sworn to t	Car 10K	Subscribed and su		this day of
Th		- Stull	uper for	
0 '		(under	114171	
	man	IN JENNIFE	a. Is this an o	riginal filing?Yes [X] No [
JEANNIE FIGG Notary Public - State o My Appointment Expires _	E 1/3/2021	STA OF TENNE NOT PUB	TE b. If no, SSEE 1. State RPY 2. Date 1 LIC 3. Numb	the amendment number filed er of pages attached
		", KNOX C	OUNT	

	AS	SEIS			
	-	1	Current Statement Date	3 Net Admitted Assets	4 December 31 Prior Year Net
		Assets	Nonadmitted Assets	(Cols. 1 - 2)	Admitted Assets
1.	Bonds		0		
2.	Stocks:				
	2.1 Preferred stocks	0		0	0
	2.2 Common stocks	0	0	0	0
3.	Mortgage loans on real estate:				
	3.1 First liens	0	0	0	0
	3.2 Other than first liens	0	0	0	0
4.	Real estate:				
	4.1 Properties occupied by the company (less \$0				
	encumbrances)	0	0	0	0
	4.2 Properties held for the production of income (less				
	\$0 encumbrances)	0	0	0	0
	4.3 Properties held for sale (less \$0 encumbrances)				0
5	Cash (\$				
5.	(\$100,765,109) and short-term				
	investments (\$	100 500 005	0	100 500 005	100 010 054
•					
6. -	Contract loans (including \$				
7.	Derivatives			0	
8.	Other invested assets				
9.	Receivables for securities				0
10.	Securities lending reinvested collateral assets				0
11.	Aggregate write-ins for invested assets				0
12.	Subtotals, cash and invested assets (Lines 1 to 11)		0		
13.	Title plants less \$0 charged off (for Title insurers				
	only)				0
14.	Investment income due and accrued	4,372,454	0	4,372,454	
15.	Premiums and considerations:				
	15.1 Uncollected premiums and agents' balances in the course of collection .				
	15.2 Deferred premiums, agents' balances and installments booked but				
	deferred and not yet due (including \$0				
	earned but unbilled premiums)	0	0	0	0
	15.3 Accrued retrospective premiums (\$				
	contracts subject to redetermination (\$137,843,307)		0		
16.	Reinsurance:				
	16.1 Amounts recoverable from reinsurers	0	0	0	0
	16.2 Funds held by or deposited with reinsured companies				0
	16.3 Other amounts receivable under reinsurance contracts				0
17.	Amounts receivable relating to uninsured plans				
	Current federal and foreign income tax recoverable and interest thereon				
	Net deferred tax asset				
19.	Guaranty funds receivable or on deposit				
20.	Electronic data processing equipment and software				
20. 21.	Furniture and equipment, including health care delivery assets	0	0		
21.	(\$0)	0	0	0	0
22	(*				0
22.	Receivables from parent, subsidiaries and affiliates				0
23.					
24.	Health care (\$				
25.	Aggregate write-ins for other than invested assets	5 , 164 , 394		5,001,857	
26.	Total assets excluding Separate Accounts, Segregated Accounts and Protected Cell Accounts (Lines 12 to 25)	1 189 031 250	20 621 968	1 168 409 282	1 243 559 279
27.					1,240,000,270
21.	Accounts	0	0	0	0
28.	Total (Lines 26 and 27)	1,189,031,250	20,621,968	1,168,409,282	1,243,559,279
	DETAILS OF WRITE-INS				
1101.					
1102.					
1103.					
1198.	Summary of remaining write-ins for Line 11 from overflow page			0	0
1199.	Totals (Lines 1101 through 1103 plus 1198)(Line 11 above)	0		0	0 N
2501.	Administrative Transitional Payment Receivable				3 000 000
2502.	State Taxes Receivable	,		,	0
2503.	Prepaid Commissions				0
2598.	Summary of remaining write-ins for Line 25 from overflow page			0	
2599.	Totals (Lines 2501 through 2503 plus 2598)(Line 25 above)	5,164,394	162,537	5,001,857	3,000,000

ASSETS

LIABILITIES, CAPITAL AND SURPLUS

			Current Period		Prior Year
		1	2	3	4
		Covered	Uncovered	Total	Total
1.	Claims unpaid (less \$0 reinsurance ceded)		0		
2.	Accrued medical incentive pool and bonus amounts				5,473,270
3.	Unpaid claims adjustment expenses	7,282,554	0	7,282,554	5,751,315
4.	Aggregate health policy reserves, including the liability of				
	\$46,673,733 for medical loss ratio rebate per the Public				
	Health Service Act		0		
5.	Aggregate life policy reserves	0	0	0	0
6.	Property/casualty unearned premium reserve	0	0	0	0
7.	Aggregate health claim reserves		0		2,224,481
8.	Premiums received in advance	2,904,434	0	2,904,434	
9.	General expenses due or accrued		0		
10.1	Current federal and foreign income tax payable and interest thereon				
	(including \$0 on realized gains (losses))	14,689,964	0	14,689,964	
10.2	Net deferred tax liability				
11.	Ceded reinsurance premiums payable				
12.	Amounts withheld or retained for the account of others				
13.	Remittances and items not allocated				
	Borrowed money (including \$	002			
14.					
	interest thereon \$0 (including \$0 current)	0	0	0	0
15.	Amounts due to parent, subsidiaries and affiliates				
16.	Derivatives				
17.	Payable for securities				
18.	Payable for securities lending	0	0	0	0
19.	Funds held under reinsurance treaties (with \$0				
	authorized reinsurers, \$0 unauthorized				
	reinsurers and \$0 certified reinsurers)	0	0	0	0
20.	Reinsurance in unauthorized and certified (\$0)				
	companies	0	0	0	0
21.	Net adjustments in assets and liabilities due to foreign exchange rates	0	0	0	0
22.	Liability for amounts held under uninsured plans			1,477,560	
23.	Aggregate write-ins for other liabilities (including \$				
	current)		0		
24.	Total liabilities (Lines 1 to 23)		0		
25.	Aggregate write-ins for special surplus funds				
26.	Common capital stock				
27.	Preferred capital stock				0
28.	Gross paid in and contributed surplus				
20.	Surplus notes				
29. 30.	Aggregate write-ins for other than special surplus funds				
31.					
32.	Less treasury stock, at cost:				
	32.10 shares common (value included in Line 26				_
	\$0)	XXX	XXX	0	0
	32.20 shares preferred (value included in Line 27				
	\$0)				0
33.	Total capital and surplus (Lines 25 to 31 minus Line 32)	XXX	XXX		
34.	Total liabilities, capital and surplus (Lines 24 and 33)	XXX	XXX	1,168,409,282	1,243,559,279
	DETAILS OF WRITE-INS				
2301.	Accrued Fines and Penalties		0		
2302.	Unclaimed Property				
2303.					
2398.	Summary of remaining write-ins for Line 23 from overflow page				
2399.	Totals (Lines 2301 through 2303 plus 2398)(Line 23 above)	57,298	0	57,298	42,297
2501.	Section 9010 ACA Subsequent Fee Year Assessment			,	
2501. 2502.					
2503.					
2598.	Summary of remaining write-ins for Line 25 from overflow page				
2599.	Totals (Lines 2501 through 2503 plus 2598)(Line 25 above)	XXX	XXX	0	67,650,889
3001.	Statutory Fund				
3002.					
3003.					
3098.	Summary of remaining write-ins for Line 30 from overflow page	XXX	XXX	0	0
3099.	Totals (Lines 3001 through 3003 plus 3098)(Line 30 above)	XXX	XXX	1,500,000	1,500,000

STATEMENT OF REVENUE AND EXPENSES

		Curre	ND EXPEN nt Year Date	Prior Year To Date	Prior Year Ended December 31
		1 Uncovered	2 Total	3 Total	4 Total
1.	Member Months	XXX			
2.	Net premium income (including \$0 non-health			, ,	
	premium income)	xxx	4,505,851,483		4,088,704,041
3.	Change in unearned premium reserves and reserve for rate credits				(81,022,420)
4.	Fee-for-service (net of \$0 medical expenses)	XXX		0	0
5.	Risk revenue			0	0
6.	Aggregate write-ins for other health care related revenues			0	0
7.	Aggregate write-ins for other non-health revenues				0
8.	Total revenues (Lines 2 to 7)	XXX			4,007,681,621
	Hospital and Medical:				
9.	Hospital/medical benefits				
10.	Other professional services				
11.	Outside referrals				
12.	Emergency room and out-of-area			0	
13.	Prescription drugs				
14.	Aggregate write-ins for other hospital and medical				0
15.	Incentive pool, withhold adjustments and bonus amounts				
16.	Subtotal (Lines 9 to 15)	0	4,036,731,792		3,380,496,523
	Less:	_			_
17.	Net reinsurance recoveries				0
18.	Total hospital and medical (Lines 16 minus 17)	_			3,380,496,523
19.	Non-health claims (net)	0	0	0	0
20.	Claims adjustment expenses, including \$128,235,733 cost				
	containment expenses				
21.	General administrative expenses	0			
22.	Increase in reserves for life and accident and health contracts	0	(40,000,000)	(00,004,000)	4 000 000
	(including \$0 increase in reserves for life only)				
23.	Total underwriting deductions (Lines 18 through 22)				
24.	Net underwriting gain or (loss) (Lines 8 minus 23)				
25. 26		0	12,470,127		10,433,942
26.	Net realized capital gains (losses) less capital gains tax of \$(30, 182)	0	(195,600)	591 520	
27	Net investment gains (losses) (Lines 25 plus 26)				
27.	Net gain or (loss) from agents' or premium balances charged off [(amount	0		0,022,420	
20.	recovered \$				
	(amount charged off \$	0	13.813	40 801	
29.	Aggregate write-ins for other income or expenses			,	
30.	Net income or (loss) after capital gains tax and before all other federal			,	
	income taxes (Lines 24 plus 27 plus 28 plus 29)	XXX			
31.	Federal and foreign income taxes incurred	XXX	(4,934,855)	9,447,374	27,714,201
32.	Net income (loss) (Lines 30 minus 31)	XXX	(21,346,880)	70,933,358	66,112,321
	DETAILS OF WRITE-INS				
0601.		XXX			
0602.		XXX			
0603.					
0698.	Summary of remaining write-ins for Line 6 from overflow page	XXX	0	0	0
0699.	Totals (Lines 0601 through 0603 plus 0698)(Line 6 above)	XXX	0	0	0
0701.		XXX			
0702.					
0703.		XXX			
0798.	Summary of remaining write-ins for Line 7 from overflow page				0
0799.	Totals (Lines 0701 through 0703 plus 0798)(Line 7 above)	XXX	0	0	0
1401.					
1402.					
1403					
1498.		0	0	0	 ۸
1498. 1499.		0		0	0
	Totals (Lines 1401 through 1403 plus 1498)(Line 14 above)				0
2901.	Fines & Penalties - Paid and Accrued			,	(60,469)
2902.	Investment Proceeds-Settlement	0		0	0
2903					
2998.	Summary of remaining write-ins for Line 29 from overflow page			0	0
2999.	Totals (Lines 2901 through 2903 plus 2998)(Line 29 above)	0	(185,184)	35,095	(60,469

STATEMENT OF REVENUE AND EXPENSES (Continued)

		1 Current Year to Date	2 Prior Year to Date	3 Prior Year Ended December 31
	CAPITAL AND SURPLUS ACCOUNT			
33.	Capital and surplus prior reporting year		434,309,068	
34.	Net income or (loss) from Line 32	(21,346,880)		
35.	Change in valuation basis of aggregate policy and claim reserves	0	0	0
36.	Change in net unrealized capital gains (losses) less capital gains tax of \$		0	(2,366)
37.	Change in net unrealized foreign exchange capital gain or (loss)	0	0	0
38.	Change in net deferred income tax	(11,189,692)	(20,427,871)	(21,298,819)
39.	Change in nonadmitted assets	(162,468)		17, 167, 988
40	Change in unauthorized and certified reinsurance	0	0	0
41.	Change in treasury stock	0	0	0
42.	Change in surplus notes	0	0	0
43.	Cumulative effect of changes in accounting principles	0	0	0
44.	Capital Changes:			
	44.1 Paid in	0	0	0
	44.2 Transferred from surplus (Stock Dividend)	0	0	0
	44.3 Transferred to surplus	0	0	0
45.	Surplus adjustments:			
	45.1 Paid in	0	0	0
	45.2 Transferred to capital (Stock Dividend)	0	0	0
	45.3 Transferred from capital	0	0	0
46.	Dividends to stockholders	0	(50,000,000)	(50,000,000)
47.	Aggregate write-ins for gains or (losses) in surplus	0	0	0
48.	Net change in capital & surplus (Lines 34 to 47)	(32,696,325)		
49.	Capital and surplus end of reporting period (Line 33 plus 48)	413,591,867	445,991,794	446,288,192
	DETAILS OF WRITE-INS			
4701.				
4702.				
4703.				
4798.	Summary of remaining write-ins for Line 47 from overflow page		0	
4799.	Totals (Lines 4701 through 4703 plus 4798)(Line 47 above)	0	0	0

CASH FLOW

		1 Current Year	2 Prior Year	3 Prior Year Ended
		To Date	To Date	December 31
	Cash from Operations	4 550 000 000	0.004.004.000	0 007 700 007
1.	Premiums collected net of reinsurance			
2.	Net investment income			21,276,150
3.	Miscellaneous income	0	0	0
4.	Total (Lines 1 to 3)	4,577,587,941	2,911,934,236	3,919,075,457
5.	Benefit and loss related payments			
6.	Net transfers to Separate Accounts, Segregated Accounts and Protected Cell Accounts			
7.	Commissions, expenses paid and aggregate write-ins for deductions			
8.	Dividends paid to policyholders	0	0	0
9.	Federal and foreign income taxes paid (recovered) net of \$0 tax on capital			
	gains (losses)	7,351,396	10,212,000	20,454,293
10.	Total (Lines 5 through 9)	4,552,018,989	2,788,739,896	3,788,491,182
11.	Net cash from operations (Line 4 minus Line 10)	25,568,952	123, 194, 340	130,584,275
	Cash from Investments			
12.	Proceeds from investments sold, matured or repaid:			
	12.1 Bonds	167 252 672	159 010 231	205 250 586
	12.2 Stocks		0	
	12.3 Mortgage loans			0
	12.4 Real estate			0
	12.5 Other invested assets			
	12.6 Net gains or (losses) on cash, cash equivalents and short-term investments			
	12.7 Miscellaneous proceeds	0	4,200,582	5,873,349
	12.8 Total investment proceeds (Lines 12.1 to 12.7)			
13.	Cost of investments acquired (long-term only):			
	13.1 Bonds			
	13.2 Stocks			0
	13.3 Mortgage loans	0	0	0
	13.4 Real estate	0	0	0
	13.5 Other invested assets	0	0	0
	13.6 Miscellaneous applications	3,119,156	0	69,650
	13.7 Total investments acquired (Lines 13.1 to 13.6)	183,121,385	121,726,122	167,050,354
14.	Net increase (or decrease) in contract loans and premium notes	0	0	0
15.	Net cash from investments (Line 12.8 minus Line 13.7 and Line 14)	(15,865,618)	41,487,117	44,073,012
	Cash from Financing and Miscellaneous Sources			
16.	Cash provided (applied):			
	16.1 Surplus notes, capital notes	0	0	0
	16.2 Capital and paid in surplus, less treasury stock		0	0
	16.3 Borrowed funds	0	0	0
	16.4 Net deposits on deposit-type contracts and other insurance liabilities		0	0
	16.5 Dividends to stockholders		50,000,000	
	16.6 Other cash provided (applied)	(34,987,283)	(60,663,139)	(25, 191, 420
17.	Net cash from financing and miscellaneous sources (Line 16.1 through Line 16.4 minus Line 16.5			(-) -)
	plus Line 16.6)	(34,987,283)	(110,663,139)	(75,191,420
	RECONCILIATION OF CASH, CASH EQUIVALENTS AND SHORT-TERM INVESTMENTS			
18.	Net change in cash, cash equivalents and short-term investments (Line 11, plus Lines 15 and 17)	(25,283,949)	54,018,318	
19.	Cash, cash equivalents and short-term investments:			
	19.1 Beginning of year			
	19.2 End of period (Line 18 plus Line 19.1)	168,529,005	148,365,405	193,812,954

EXHIBIT OF PREMIUMS, ENROLLMENT AND UTILIZATION

Total 934,758 947,801 951,915	2 Individual 33,904 39,661	3 Group 29, 125	Medicare Supplement	Vision Only	Dental Only	Federal Employees Health Benefit Plan	Title XVIII Medicare	Title XIX Medicaid	Other
934,758 947,801		·	Supplement	Only	Only	Plan	Medicare	Medicaid	Other
						۱ I			
						1			
			0	0	0	2, 199			
			0	0	0	1,993			
			0	0	0	1,977			
			0	0	0	1,951			
0	0	0	0	0	0	0	0	0	
8,516,107	359,448	252,884	0	0	0	17,760	506,279	7,379,736	
7 335 595	160 623	177 743	0	0	0	25 410	1 106 191	5 865 628	
			0	0	0				
, ,				0	-	,	,	, ,	
			-						
5,233,401	2,102	2,349	U	U	U	/65	142,890	5,084,590	
283,544	451	794	0	0	0	177	18,886	263,236	
4,510,371,330	46,343,935	106,183,253	0	0	0		657,625,638	3,687,385,289	
0	0	0	0	0	0	0	0	0	
0	0	0	0	0	0	0	0	0	
4,525,569,280	46,343,935		0	0	0		673,539,758	3,687,385,771	
0	0	0	0	0	0	0	0	0	
0 074 105 044		00 100 155				1			
3,9/4,135,244			0	0	0			3,312,774,682	
	4,510,371,330 0 0 4,525,569,280	4,690,389 71,261 12,025,984 231,884 5,233,401 2,782 283,544 451 4,510,371,330 46,343,935 0 0 4,525,569,280 0 0 0 0 0 0 0 0 0 0 0 0 0 0 0	4,690,389 71,261 9,148 12,025,984 231,884 186,891 5,233,401 2,782 2,349 283,544 451 794 4,510,371,330	4,690,389 71,261 9,148 0 12,025,984 231,884 186,891 0 5,233,401 2,782 2,349 0 283,544 451 794 0 4,510,371,330	4,690,389 71,261 9,148 0 0 12,025,984 231,884 186,891 0 0 5,233,401 2,782 2,349 0 0 283,544 451 794 0 0 4,510,371,330 46,343,935 106,183,253 0 0 0 0 0 0 0 0 0 0 0 0 0 0 0 0 0 0 0 0 0 0 0 0 0 0 0 0 0 0 0 0	4,690,389 71,261 9,148 0 0 0 12,025,984 231,884 186,891 0 0 0 0 5,233,401 2,782 2,349 0 0 0 0 283,544 451 794 0 0 0 0 4,510,371,330 46,343,935 106,183,253 0 0 0 0	4,690,389 71,261 9,148 0 0 0 1,589 12,025,984 231,884 186,891 0 0 0 26,999 5,233,401 2,782 2,349 0 0 0 785 283,544 451 794 0 0 0 177 4,510,371,330 46,343,935 106,183,253 0 0 0 0 0 0 0 0 0 0 0	4,690,389 71,261 9,148 0 0 0 1,589 566,980 12,025,984 231,884 186,891 0 0 0 26,999 1,673,171 5,233,401 2,782 2,349 0 0 0 785 142,895 283,544 451 794 0 0 0 177 18,886 4,510,371,330 46,343,935 106,183,253 0 <td< td=""><td>4,690,38971,2619,1480001,589566,9804,041,41112,025,984231,884186,89100026,9991,673,1719,907,0395,233,4012,7822,349000785142,8955,084,590283,54445179400017718,886263,2364,510,371,33046,343,935106,183,2530002657,625,638.3,687,385,28900000000004,525,569,28046,343,935105,466,6010000000</td></td<>	4,690,38971,2619,1480001,589566,9804,041,41112,025,984231,884186,89100026,9991,673,1719,907,0395,233,4012,7822,349000785142,8955,084,590283,54445179400017718,886263,2364,510,371,33046,343,935106,183,2530002657,625,638.3,687,385,28900000000004,525,569,28046,343,935105,466,6010000000

7

CLAIMS UNPAID AND INCENTIVE POOL, WITHHOLD AND BONUS (Reported and Unreported)

Aging Analysis of Un	oaid Claims					
1	2	3	4	5	6	7
Account	1 - 30 Days	31 - 60 Days	61 - 90 Days	91 - 120 Days	Over 120 Days	Total
Claims Unpaid (Reported)						
0299999 Aggregate accounts not individually listed-uncovered	0	0	0	0	0	(
0399999 Aggregate accounts not individually listed-covered	96,619,426	6,111,206	1,585,642	774,765	8,870,068	113,961,107
0499999 Subtotals	96,619,426	6,111,206	1,585,642	774,765	8,870,068	113,961,107
0599999 Unreported claims and other claim reserves						438,145,02
0699999 Total amounts withheld						2,234,96
0799999 Total claims unpaid						554,341,089
0899999 Accrued medical incentive pool and bonus amounts						12,573,637

UNDERWRITING AND INVESTMENT EXHIBIT

ANALYSIS OF CLAIMS UNPAID - PRIOR YEAR - NET OF REINSURANCE

	Claims		Liab		5	6
	Year to	2 2	End of Curr 3	4		
Line of Business	On Claims Incurred Prior to January 1 of Current Year	On Claims Incurred During the Year	On Claims Unpaid Dec. 31 of Prior Year	On Claims Incurred During the Year	Claims Incurred in Prior Years (Columns 1 + 3)	Estimated Claim Reserve and Claim Liability December 31 of Prior Year
1. Comprehensive (hospital and medical)						
2. Medicare Supplement	0	0	0	0	0	0
3. Dental Only	0	0	0	0	0	0
4. Vision Only	0	0	0	0	0	0
5. Federal Employees Health Benefits Plan				1,716,297		2,220,848
6. Title XVIII - Medicare			1,299,326		24,815,516	
7 Title XIX - Medicaid		2,915,618,124	20,485,322		410,896,640	
8. Other health	0	0	0	0	0 .	0
9. Health subtotal (Lines 1 to 8)		3,533,866,800	22,004,796		454,227,546 .	
10. Healthcare receivables (a)			0	5,042,878		63,521,894
11. Other non-health	0	0	0	0	0	0
12. Medical incentive pools and bonus amounts		4,517,166	3,058,627	9,515,010	6,587,154	5,473,270
13. Totals (Lines 9-10+11+12)	413,275,003	3,488,577,002	25,063,423	540,448,513	438,338,426	430,632,151

NOTES TO FINANCIAL STATEMENTS

1. SUMMARY OF SIGNIFICANT ACCOUNTING POLICIES AND GOING CONCERN

A. Accounting Practices

The statutory basis financial statements of UnitedHealthcare Plan of the River Valley, Inc. (the "Company") are presented on the basis of accounting practices prescribed and permitted by the Illinois Department of Insurance ("IDOI").

The IDOI recognizes only statutory accounting practices, prescribed and permitted by the State of Illinois, for determining and reporting the financial condition and results of operations of a health maintenance organization, for determining its solvency under Illinois Insurance Law. The state prescribes the use of the National Association of Insurance Commissioners' ("NAIC") Accounting Practices and Procedures manual ("NAIC SAP") in effect for the accounting periods covered in the statutory basis financial statements.

No significant differences exist between the practices prescribed and permitted by the State of Illinois and the NAIC SAP which materially affect the statutory basis net (loss) income and capital and surplus, as illustrated in the table below:

Net (Loss) Income	SSAP #	F/S Page #	F/S Line #	September 30, 2018	December 31, 2017
 (1) Company state basis (Page 4, Line 32, Columns 2 & 4) (2) State prescribed practices that are an increase/(decrease) from NAIC SAP: Not Applicable 	ХХХ	XXX	XXX	\$ (21,346,880)	\$ 66,112,321 -
(3) State permitted practices that are an increase/(decrease) from NAIC SAP: Not Applicable					<u> </u>
(4) NAIC SAP (1 - 2 - 3 = 4)	XXX	XXX	XXX	<u>\$ (21,346,880</u>)	\$ 66,112,321
Capital and Surplus					
 (5) Company state basis (Page 3, Line 33, Columns 3 & 4) (6) State prescribed practices that are an increase/(decrease) from NAIC SAP: Not Applicable 	XXX	xxx	xxx	\$ 413,591,867 -	\$ 446,288,192 -
(7) State permitted practices that are an increase/(decrease) from NAIC SAP: Not Applicable					<u>-</u>
(8) NAIC SAP (5 - 6 - 7 = 8)	XXX	XXX	XXX	<u>\$ 413,591,867</u>	\$ 446,288,192

B. Use of Estimates in the Preparation of the Statutory Basis Financial Statements

No significant change.

C. Accounting Policy

(1–5) No significant change.

(6) U.S. government and agency securities and corporate debt securities include loan-backed securities (mortgage-backed securities and asset-backed securities), which are valued using the retrospective adjustment methodology. Prepayment assumptions for the determination of the book/adjusted carrying value, commonly referred to as amortized cost, of loan-backed securities are based on a three-month constant prepayment rate history obtained from external data source vendors. The Company's investment policy limits investments in nonagency residential mortgage-backed securities, including home equity and sub-prime mortgages, to 10% of total cash and invested assets. Total combined investments in mortgage-backed securities and asset-backed securities cannot exceed more than 30% of total cash and invested assets.

(7–13) No significant change.

D. Going Concern

The Company has the ability and will continue to operate for a period of time sufficient to carry out its commitments, obligations and business objectives.

2. ACCOUNTING CHANGES AND CORRECTION OF ERRORS

No significant change.

3. BUSINESS COMBINATIONS AND GOODWILL

A-D. No significant change.

4. DISCONTINUED OPERATIONS

A. Discontinued Operation Disposed of or Classified as Held for Sale

(1-4) No significant change.

- B. Change in Plan of Sale of Discontinued Operations Not applicable.
- C. Nature of any Significant Continuing Involvement with Discontinued Operations after Disposal Not applicable.
- D. Equity Interest Retained in the Discontinued Operation after Disposal Not applicable.

5. INVESTMENTS AND OTHER INVESTED ASSETS

A. Mortgage Loans, including Mezzanine Real Estate Loans

No significant change.

B. Debt Restructuring

No significant change.

C. Reverse Mortgages

No significant change.

D. Loan-Backed Securities

- (1) U.S. government and agency securities and corporate debt securities include loan-backed securities (mortgage-backed securities and asset-backed securities), which are valued using the retrospective adjustment methodology. Prepayment assumptions for the determination of the book/adjusted carrying value, commonly referred to as amortized cost, of loan-backed securities are based on a three-month constant prepayment rate history obtained from external data source vendors.
- (2) The Company did not recognize any other-than-temporary impairments ("OTTIs") on loan-backed securities as of September 30, 2018.
- (3) As of September 30, 2018, the Company did not have any loan-backed securities with OTTIs to report by CUSIP.
- (4) The following table illustrates the fair value, gross unrealized losses, and length of time that the loan-backed securities have been in a continuous unrealized loss position as of September 30, 2018 and December 31, 2017:

	Sept	ember 30, 2018
The aggregate amount of unrealized losses: 1. Less than 12 months 2. 12 Months or longer	\$	432,604 2,752,400
The aggregate related fair value of securities with unrealized losses: 1. Less than 12 months 2. 12 Months or longer		74,727,581 59,556,762
The aggregate amount of uprealized leases:	Dec	ember 31, 2017
The aggregate amount of unrealized losses: 1. Less than 12 months 2. 12 Months or longer	Dec \$	ember 31, 2017 223,559 1,132,560

- (5) The Company believes that it will collect all principal and interest due on all investments that have an amortized cost in excess of fair value. The unrealized losses as of September 30, 2018 were primarily caused by interest rate increases and not by unfavorable changes in the credit ratings associated with these securities.
- E. Dollar Repurchase Agreements and/or Securities Lending Transactions Not applicable.
- F. Repurchase Agreements Transactions Accounted for as Secured Borrowing Not applicable.
- **G. Reverse Repurchase Agreements Transactions Accounted for as Secured Borrowing** Not applicable.
- H. Repurchase Agreements Transactions Accounted for as a Sale Not applicable.
- I. Reverse Repurchase Agreements Transactions Accounted for as a Sale Not applicable.
- J. Real Estate Not applicable.
- K. Low-Income Housing Tax Credits ("LIHTC")
 - (1–7) LIHTC investments of \$12,255,326 and \$13,660,076 as of September 30, 2018 and December 31, 2017, respectively, are included in other invested assets in the statutory basis statements of admitted assets, liabilities, and capital and surplus. The Company also has a corresponding liability of \$12,295 and \$981,451 as of September 30, 2018 and December 31, 2017, respectively, which represents the future capital contributions that will be required as long as the assets are performing based on the agreed upon terms. The number of remaining years of unexpired tax credits is six and the required holding period for the LIHTC investments is eleven. The LIHTC investments are not currently subject to any regulatory reviews. The Company did not recognize any impairment losses, write-downs, or reclassifications during the nine months ended September 30, 2018 and the year ended December 31, 2017.

L. Restricted Assets

No significant change.

- M. Working Capital Finance Investments Not applicable.
- N. Offsetting and Netting of Assets and Liabilities

The Company does not have any offsetting or netting of assets and liabilities as it relates to derivatives, repurchase and reverse repurchase agreements, and securities borrowing and securities lending activities.

O. Structured Notes

The Company does not have any structured notes.

P. 5* Securities

The Company does not have any investments with an NAIC designation of 5* as of September 30, 2018 and December 31, 2017.

Q. Short Sales — Not applicable.

R. Prepayment Penalty and Acceleration Fees — Not applicable.

6. JOINT VENTURES, PARTNERSHIPS, AND LIMITED LIABILITY COMPANIES

A–B. No significant change.

7. INVESTMENT INCOME

A-B. No significant change.

8. DERIVATIVE INSTRUMENTS

A-H. No significant change.

9. INCOME TAXES

A. Deferred Tax Asset/Liability

The Company's net deferred tax asset decreased \$11,189,692 from December 31, 2017 to September 30, 2018 as a result of the decrease in premium deficiency reserve (see Note 30), period over period change in paid in advance premiums, period over period change in nonadmitted assets, and purchase amortization. The change in net deferred income taxes, excluding the impact of the change in premium deficiency reserve and nonadmitted assets, had a corresponding impact on the current federal income tax provision.

- B-C. No significant change.
- D. The Tax Cuts and Jobs Act ("Tax Reform") enacted by the U.S. federal government in December 2017 changed the existing United States tax law including reducing the U.S. corporate income tax rate from 35% in 2017 to 21% beginning in 2018. The ratio between the provision for federal income taxes (benefit) incurred and net (loss) income before federal income taxes and net realized capital (losses) gains has changed from the prior year primarily due to the Tax Reform, partially offset by the annual health insurer fee ("HIF") under Section 9010 of the Patient Protection and Affordable Care Act ("ACA"). The HIF is included in the statutory basis statement of operations, but is non-deductible for income tax purposes in 2018. The Company is required to expense 100% of the estimated annual fee on January 1, 2018. The Company's HIF expense is \$63,738,432 in 2018, which was paid in September 2018. Due to the moratorium in 2017, there was no HIF included in the 2017 statutory basis statements of operations.
- E-G. No significant change.

10. INFORMATION CONCERNING PARENT, SUBSIDIARIES, AND AFFILIATES

A–N. Material Related Party Transactions

No significant change.

11. DEBT

A–B. The Company had no outstanding debt with third-parties or outstanding Federal Home Loan Bank agreements during 2018 and 2017.

12. RETIREMENT PLANS, DEFERRED COMPENSATION, POSTEMPLOYMENT BENEFITS AND COMPENSATED ABSENCES, AND OTHER POSTRETIREMENT BENEFIT PLANS

A-I. The Company has no defined benefit plans, defined contribution plans, multiemployer plans, consolidated/holding company plans, postemployment benefits, and compensated absences plans and is not impacted by the Medicare Modernization Act on postretirement benefits, since all personnel are employees of United HealthCare Services, Inc. ("UHS"), which provides services to the Company under the terms of a management agreement (the "Agreement").

13. CAPITAL AND SURPLUS, SHAREHOLDERS' DIVIDEND RESTRICTIONS, AND QUASI-REORGANIZATIONS

(1–13) No significant change.

14. LIABILITIES, CONTINGENCIES AND ASSESSMENTS

A-E. No significant change.

F. All Other Contingencies

The Company has been, or is currently involved, in various governmental investigations, audits and reviews. These include routine, regular and special investigations, audits and reviews by Centers for Medicare and Medicaid Services ("CMS"), state insurance and health and welfare departments and other governmental authorities. Certain aspects of the Company's businesses have been reviewed or are currently under review, for reasons including compliance with coding and other requirements under the Medicare risk-adjustment model.

On February 14, 2017, the Department of Justice ("DOJ") announced its decision to pursue certain claims within a lawsuit initially asserted against the Company and filed under seal by a whistleblower in 2011. The whistleblower's complaint, which was unsealed on February 15, 2017, alleges that the Company made improper risk adjustment submissions and violated the False Claims Act. On February 12, 2018, the court granted in part and denied in part the Company's motion to dismiss. In May 2018, the DOJ moved to dismiss the Company's counterclaims, which were filed in March 2018, and moved for partial summary judgment. Those motions were argued in September 2018. The Company cannot reasonably estimate the outcome that may result from this matter given its procedural status.

Risk Adjustment Data Validation Audit – No significant change.

There are no assets that the Company considers to be impaired at September 30, 2018.

15. LEASES

A–B. No significant change.

16. INFORMATION ABOUT FINANCIAL INSTRUMENTS WITH OFF-BALANCE-SHEET RISK AND FINANCIAL INSTRUMENTS WITH CONCENTRATIONS OF CREDIT RISK

(1-4) No significant change.

17. SALE, TRANSFER, AND SERVICING OF FINANCIAL ASSETS AND EXTINGUISHMENTS OF LIABILITIES

A–C. The Company did not have any transfers of receivables, financial assets, or wash sales as of September 30, 2018 or December 31, 2017.

18. GAIN OR LOSS TO THE REPORTING ENTITY FROM UNINSURED PLANS AND THE UNINSURED PORTION OF PARTIALLY INSURED PLANS

A. ASO Plans

Effective July 1, 2017, the Company has an administrative services only ("ASO") contract with the State of Tennessee Bureau of TennCare ("TennCare") program for the Employment and Community First ("ECF") product for which TennCare retains all of the health care service risk, while the Company assumes the administrative risk. The Company has recorded ASO receivables for amounts due from TennCare for administrating the ECF benefit of \$432,801 and \$430,000 as of September 30, 2018 and December 31, 2017, respectively, which is included in amounts receivable relating to uninsured plans in the statutory basis statements of admitted assets, liabilities, and capital and surplus. As of September 30, 2018 and December 31, 2017, the Company has established a liability of \$335,618 and \$136,817, respectively, for premium taxes payable on the ECF ASO revenue which is included in general expenses due or accrued in the statutory basis statements of admitted assets, liabilities, and capital and surplus.

The net gain from operations of the uninsured portion of ASO uninsured plans and the uninsured portion of partially insured plans are as follows:

		2018	
	ASO Uninsured Plans	Uninsured Portion of Partially Insured Plans	Total ASO
a. Net reimbursement for administrative expenses (including administrative fees) in excess of actual expenses	\$ 2,156,327	\$-	\$ 2,156,327
 b. Total net other income or expenses (including interest paid to or received from plans) 	-	-	-
c. Net gain (loss) from operations	2,156,327	-	2,156,327
d. Total claim payment volume	3,441,888	-	3,441,888
		2017	
		Uninsured	
	ASO Uninsured Plans		Total ASO
a. Net reimbursement for administrative expenses (including administrative fees) in excess of actual expenses	Uninsured	Uninsured Portion of Partially	
expenses (including administrative	Uninsured Plans	Uninsured Portion of Partially Insured Plans	ASO
expenses (including administrative fees) in excess of actual expenses b. Total net other income or expenses (including interest paid to or received	Uninsured Plans	Uninsured Portion of Partially Insured Plans	ASO

B. The Company has no operations from Administrative Services Contracts.

C. Medicare or Other Similarly Structured Cost Based Reimbursement Contract

The Medicare Part D program is a partially insured plan. The Company recorded a payable in liability for amounts held under uninsured plans in the statutory basis statements of admitted assets, liabilities, and capital and surplus of \$313,286 and \$5,628,320 as of September 30, 2018 and December 31, 2017, respectively, for cost reimbursement under the Medicare Part D program for the catastrophic reinsurance and low-income member cost-sharing subsidies. The Company also recorded a receivable in amounts receivable relating to uninsured plans in the statutory basis statements of admitted assets, liabilities, and capital and surplus of \$2,195,674 at December 31, 2017 for the cost reimbursement under the Medicare Part D program for the low-income member cost-sharing subsidies. The Company also recorded a receivable and a payable of \$22,592 and \$34,407, respectively, as of September 30, 2018 and a payable of \$7,369,122 as of December 31, 2017 for the Medicare Part D Coverage Gap Discount Program in amounts receivable relating to uninsured plans and liability for amounts held under uninsured plans in the statutory basis statements of admitted assets, liabilities, and capital and surplus.

The Company participates in administering the payments for TennCare's pharmaceutical benefit manager. There is no risk to the Company as a result of these transactions. The Company recorded a premium tax receivable from TennCare of \$4,974,640 and \$5,210,393 and a corresponding premium tax payable of \$4,974,640 and \$5,210,393 as of September 30, 2018 and December 31, 2017, respectively, which is included in amounts receivable relating to uninsured plans and general expenses due or accrued, respectively, in the statutory basis statements of admitted assets, liabilities, and capital and surplus.

Effective July 1, 2017, TennCare has elected to administer enhanced rate payments for the Emergency Medical Services ("EMS"), Patient Centered Medical Home ("PCMH"), and Hospital Directed Payments ("HDP") programs through non-risk reconciled payments. EMS and HDP are calculated on a fee-for-service basis by TennCare. For PCMH, the acute benefits are included in TennCare's capitation rate. The state-directed PCMH enhanced payments are reimbursed outside of the monthly capitation rates. The Company subsequently remits payment at agreed upon intervals based on a detailed listing provided by TennCare. There is no risk to the Company as any excess or shortfall is 100% remitted or received back from the state. A receivable of \$2,300,814 and \$8,479,330 and a payable of \$0 and \$2,337,189 as of September 30, 2018 and December 31, 2017, respectively, related to the enhanced rate payments are included in amounts receivable relating to uninsured plans and liability for amounts held under uninsured plans in the statutory basis statements of admitted assets, liabilities, and capital and surplus.

The State of Iowa, Department of Human Services ("IA DHS"), has elected to administer enhanced rate payments to the Graduate Medical Education Program and the University of Iowa Health Care Physician Supplemental Program through non-risk reconciled payments. The IA DHS capitation rate is inclusive of the enhanced rate and the Company subsequently remits payment at agreed upon intervals to the Graduated Medical Education Program and the University of Iowa based on a detailed listing provided by the IA DHS. There is no risk to the Company as any excess or shortfall is 100% remitted or received back from the state. A payable of \$1,129,867 and \$0 as of September 30, 2018 and December 31, 2017, respectively, related to rate enhanced payments is included in liability for amounts held under uninsured plans in the statutory basis statements of admitted assets, liabilities, and capital and surplus.

19. DIRECT PREMIUM WRITTEN/PRODUCED BY MANAGING GENERAL AGENTS/THIRD-PARTY ADMINISTRATORS

No significant change.

20. FAIR VALUE MEASUREMENT

The NAIC SAP defines fair value, establishes a framework for measuring fair value, and outlines the disclosure requirements related to fair value measurements. The fair value hierarchy is as follows:

Level 1 — Quoted (unadjusted) prices for identical assets in active markets.

Level 2 — Other observable inputs, either directly or indirectly, including:

- Quoted prices for similar assets in active markets;
- Quoted prices for identical or similar assets in nonactive markets (few transactions, limited information, noncurrent prices, high variability over time, etc.);
- Inputs other than quoted prices that are observable for the asset (interest rates, yield curves, volatilities, default rates, etc.);
- Inputs that are derived principally from or corroborated by other observable market data.

Level 3 — Unobservable inputs that cannot be corroborated by observable market data.

The estimated fair values of bonds and short-term investments are based on guoted market prices, where available. The Company obtains one price for each security primarily from a third-party pricing service ("pricing service"), which generally uses quoted prices or other observable inputs for the determination of fair value. The pricing service normally derives the security prices through recently reported trades for identical or similar securities, making adjustments through the reporting date based upon available observable market information. For securities not actively traded, the pricing service may use quoted market prices of comparable instruments or discounted cash flow analyses, incorporating inputs that are currently observable in the markets for similar securities. Inputs that are often used in the valuation methodologies include, but are not limited to, non-binding broker quotes, benchmark yields, credit spreads, default rates and prepayment speeds. As the Company is responsible for the determination of fair value, it performs quarterly analyses on the prices received from the pricing service to determine whether the prices are reasonable estimates of fair value. Specifically, the Company compares the prices received from the pricing service to a secondary pricing source; prices reported by its custodian, its investment consultant and third-party investment advisors. Additionally, the Company compares changes in the reported market values and returns to relevant market indices to test the reasonableness of the reported prices. The Company's internal price verification procedures and review of fair value methodology documentation provided by independent pricing services have not historically resulted in an adjustment in the prices obtained from the pricing service.

In instances in which the inputs used to measure fair value fall into different levels of the fair value hierarchy, the fair value measurement has been determined based on the lowest-level input that is significant to the fair value measurement in its entirety. The Company's assessment of the significance of a particular item to the fair value measurement in its entirety requires judgment, including the consideration of inputs specific to the asset or liability.

A. Fair Value

(1) Fair Value Measurements at Reporting Date

The Company does not have any financial assets that are measured and reported at fair value in the statutory basis statements of admitted assets, liabilities, and capital and surplus at September 30, 2018 and December 31, 2017. However, the Company does consider its LIHTC investments as a Level 3 investment even though no market valuation was required as of September 30, 2018 and December 31, 2017. As there is no readily available market, these securities are recorded at book/adjusted carrying value and considered held to maturity as they will not be sold.

(2) The Company does not have any financial assets with a fair value hierarchy of Level 3 that were measured and reported at fair value for the nine months ended September 30, 2018 and the year ended December 31, 2017.

The Company does consider its investments in LIHTC investments as a Level 3 investment as there is no readily available market. As a result, these investments are recorded and reported at book/adjusted carrying value of \$12,255,326 and \$13,660,076 as of September 30, 2018 and December 31, 2017, respectively.

- (3) Transfers between fair value hierarchy levels, if any, are recorded as of the beginning of the reporting period in which the transfer occurs. There were no transfers between Levels 1, 2 or 3 of any financial assets or liabilities during the nine months ended September 30, 2018 and the year ended December 31, 2017.
- Investments Fair values of debt securities are based on quoted market prices, where (4) available. The Company obtains one price for each security primarily from a pricing service, which generally uses quoted prices or other observable inputs for the determination of fair value. The pricing service normally derives the security prices through recently reported trades for identical or similar securities, and, if necessary, makes adjustments through the reporting date based upon available observable market information. For securities not actively traded, the pricing service may use quoted market prices of comparable instruments or discounted cash flow analyses, incorporating inputs that are currently observable in the markets for similar securities. Inputs that are often used in the valuation methodologies include, but are not limited to, benchmark yields, credit spreads, default rates, prepayment speeds and non-binding broker quotes. As the Company is responsible for the determination of fair value, it performs quarterly analyses on the prices received from the pricing service to determine whether the prices are reasonable estimates of fair value. Specifically, the Company compares the prices received from the pricing service to prices reported by a secondary pricing source, such as its custodian, its investment consultant and third-party investment advisors. Additionally, the Company compares changes in the reported market values and returns to relevant market indices to test the reasonableness of the reported prices. The Company's internal price verification procedures and reviews of fair value methodology documentation provided by independent pricing services have not historically resulted in adjustment in the prices obtained from the pricing service.

LIHTC Investments — The Company does consider its LIHTC investments as a Level 3 investment even though no market valuation adjustment was required as of September 30, 2018 and December 31, 2017. As a result, these investments are excluded from being presented as a level 3 security in the financial hierarchy table. Since there is no readily available market, these securities are recorded and reported at book/adjusted carrying value and considered held to maturity as they will not be sold. Should any contractual breakage occur that jeopardizes the ability to receive the tax credits associated with these securities, impairments will be recognized. As of September 30, 2018, all of these investments are performing in accordance with their original contract terms.

(5) The Company has no derivative assets and liabilities to disclose.

B. Fair Value Combination — Not applicable.

C. Aggregate Fair Value Hierarchy

The aggregate fair value by hierarchy of all financial instruments as of September 30, 2018 and December 31, 2017, is presented in the table below:

				September 30, 2018			
Types of Financial Investment	Aggregate Fair Value	Admitted Assets	(Level 1)	(Level 2)	(Level 3)	Not Practicable (Carrying Value)	Net Asset Value (NAV) Included In Level 2
U.S. government and agency securities State and agency municipal securities City and county municipal securities Corporate debt securities (includes	\$ 182,487,862 82,036,433 74,382,266	\$ 188,400,835 82,929,202 75,372,061	\$ 122,623,320 - -	\$ 59,864,542 82,036,433 74,382,266	\$ - -	\$ - - -	\$- - -
commercial paper) Other invested assets	260,833,714 12,255,326	263,843,717 12,255,326	6,670,298	254,163,416	 - 12,255,326		
Total bonds, short-term investments, and other invested assets	<u>\$ 611,995,601</u>	<u>\$ 622,801,141</u>	<u>\$ 129,293,618</u>	<u>\$ 470,446,657</u>	\$ 12,255,326	<u>\$ -</u>	<u>\$ -</u>
				December 31, 2017			
Types of Financial Investment	Aggregate Fair Value	Admitted Assets	(Level 1)	December 31, 2017 (Level 2)	(Level 3)	Not Practicable (Carrying Value)	Net Asset Value (NAV) Included In Level 2
					\$ (Level 3) - - -	Practicable (Carrying	(NAV) Included
Financial Investment U.S. government and agency securities State and agency municipal securities City and county municipal securities	Fair Value \$ 181,703,632 108,563,468	Assets \$ 184,367,289 107,886,220	(Level 1)	(Level 2) \$ 63,533,771 108,563,468	\$ (Level 3) - - - - 13,660,076	Practicable (Carrying Value)	(NAV) Included In Level 2

Included as Level 1 in U.S. government and agency securities in the fair value hierarchy tables above are U.S. Treasury securities of \$122,623,320 and \$118,169,861 as of September 30, 2018 and December 31, 2017, respectively.

Included as Level 2 in corporate debt securities in the fair value hierarchy tables above are commercial paper investments of \$2,170,499 and \$743,711 as of September 30, 2018 and December 31, 2017, respectively. The commercial paper investments reflected in the tables above are included in short-term investments in the statutory basis statements of admitted assets, liabilities, and capital and surplus.

D. Not Practicable to Estimate Fair Value — Not applicable.

21. OTHER ITEMS

The Company recorded receivables related to retroactive policies and estimated withholds of \$61,496,977 as of December 31, 2017 for the TennCare Medicaid and CHOICES products. As of September 30, 2018, the Company has collected \$56,433,292 related to retroactive policies and estimated withholds related to these prior year balances for Medicaid and CHOICES. Currently, there are no accruals for TennCare retroactive receivables and estimated withholds for Medicaid and CHOICES remaining for the prior year. These amounts are included in uncollected premiums and accrued retrospective premiums and contracts subject to redetermination in the statutory basis financial statements as of September 30, 2018 and December 31, 2017.

The Company has recorded payables for estimated recoupments of \$12,746,205 for TennCare Medicaid and CHOICES, net as of December 31, 2017. As of September 30, 2018, \$10,831,431 has been recouped related to these prior year balances for Medicaid and CHOICES, net. Currently, there is \$3,973,526 estimated recoupments for Medicaid and CHOICES, net, remaining for the prior year. These amounts are included in aggregate health policy reserves in the statutory basis financial statements as of September 30, 2018 and December 31, 2017.

The Company continues to refine the estimated recoupments on the CHOICES product. The impact of further refining the estimates due to updated information and additional history with the CHOICES product could result in adjustments to the amounts previously reported as net premium income. However, the Company is unable to accurately estimate the financial impact of the change at this time and any change would be reflected in operating results in the period in which the change in the estimate is identified.

A–H. No significant change.

22. EVENTS SUBSEQUENT

Subsequent events have been evaluated through November 13, 2018, which is the date these statutory basis financial statements were available for issuance.

There are no recognized or non-recognized Type I or Type II events subsequent to September 30, 2018, that require recognition or disclosure.

23. REINSURANCE

A–D. No significant change.

24. RETROSPECTIVELY RATED CONTRACTS AND CONTRACTS SUBJECT TO REDETERMINATION

A–B. No significant change.

C. Pursuant to the ACA, the Company's commercial business is subject to retrospectively rated features based on the actual medical loss ratios experienced on the commercial lines of business. The formula is calculated pursuant to the ACA guidance. The total amount of direct premiums written for the commercial lines of business subject to the retrospectively rated features was \$106,183,253 and \$132,895,017, representing 2.4% and 3.2% of total direct premiums written as of September 30, 2018 and December 31, 2017, respectively.

Pursuant to the ACA, the Company's Medicare business, including the Dual Special Needs Plan ("DSNP") and, effective January 1, 2018, the Fully Integrated Dual Eligible Special Needs Plan ("FIDE-SNP"), is subject to retrospectively rated features based on the actual medical loss ratios experienced on the Medicare line of business. The formula is calculated pursuant to the ACA guidance. The total amount of direct premiums written for the Medicare line of business subject to the retrospectively rated features was \$657,625,638 and \$786,039,250, representing 14.6% and 19.2% of total direct premiums written as of September 30, 2018 and December 31, 2017, respectively.

The Company has Medicare Part D risk-corridor amounts from CMS which are subject to a retrospectively rated feature related to Part D premiums. The Company has estimated accrued retrospective premiums related to certain Part D premiums based on guidelines determined by CMS. The formula is tiered and based on the bid medical loss ratio. The amount of Medicare Part D direct premiums written subject to the retrospectively rated feature was \$34,115,898 and \$52,135,547 representing, 0.8% and 1.3% of total direct premiums written as of September 30, 2018 and December 31, 2017, respectively.

The Company has Medicare, including DSNP and, effective January 1, 2018, FIDE-SNP, riskadjustment premium amounts from CMS which are subject to a redetermination feature. The Company has estimated premium adjustments for changes to each member's health scores based on guidelines determined by CMS. The total amount of Medicare direct premiums written for which a portion is subject to the redetermination feature was \$657,625,638 and \$786,039,250 representing, 14.6% and 19.2% of total direct premiums written as of September 30, 2018 and December 31, 2017, respectively.

During 2018 and 2017, the Company contracted with the federal government through the Office of Personnel Management to administer the Federal Employees Health Benefit Program. The Company is subject to rate adjustments through audits by the Office of Personnel Management. The amount of direct premiums written subject to these redetermination features was \$12,833,215 and \$16,235,852, representing 0.3% and 0.4% of total direct premiums written as of September 30, 2018 and December 31, 2017, respectively.

CMS has released the final Medicaid Managed Care Rule which is subject to each State's administration elections. This rule is the first major update to the Medicaid Managed Care regulations in more than a decade. Many items including a minimum loss ratio requirement were implemented for contracts with an effective date starting on or after July 1, 2017 while other elements of the regulation will be implemented over the following decade. Pursuant to the regulations, for contracts effective on or after July 1, 2017 premiums associated with the Company's Medicaid line of business is subject to retrospectively rated features based on the actual medical loss ratios experienced on this product. The calculation is pursuant to the Medicaid Managed Care guidance. The total amount of direct premiums written for the Medicaid line of business for which a portion is subject to the retrospectively rated features was \$3,687,385,289 and \$716,014,891, representing 81.8% and 17.5% of total direct premiums written as of September 30, 2018 and December 31, 2017, respectively.

The Company records risk adjusted rates and monthly compliance withhold adjustments related to TennCare premiums. The amount of direct premiums written associated with these redetermination features was \$1,488,534,581 and \$1,933,871,987 representing 33.0% and 47.3% of total direct premiums written as of September 30, 2018 and December 31, 2017, respectively.

The Company records risk adjusted rates and pay for performance withhold adjustments related to IA DHS premiums. The amount of direct premiums written associated with these redetermination features was \$2,198,850,708 and \$1,182,348,507, representing 48.8% and 28.9% of total direct premiums written as of September 30, 2018 and December 31, 2017, respectively.

Effective July 1, 2017, the Company has a contract with the State of Iowa to provide Home Based Habilitation services to eligible members that includes a redetermination feature. The amount of direct premiums written subject to the redetermination feature was \$49,262,530 and \$15,609,251, representing 1.1% and 0.4% of total direct premiums written as of September 30, 2018 and December 31, 2017, respectively.

D. The Company is required to maintain specific minimum loss ratios on the comprehensive commercial and Medicare lines of business.

The following table discloses the minimum medical loss ratio rebate liability for the comprehensive commercial and Medicare lines of business which is included in aggregate health policy reserves in the statutory basis statements of admitted assets, liabilities, and capital and surplus for the nine months ended September 30, 2018 and the year ended December 31, 2017:

	Indivi	l idual	2 Small Group Employer	E	3 Large Group mployer	4 Other Categories with Rebates	5 Total
 Prior reporting year: (1) Medical loss ratio rebates incurred (2) Medical loss ratio rebates paid (3) Medical loss rebates unpaid (4) Plus reinsurance assumed amounts (5) Less reinsurance ceded amounts (6) Rebates unpaid net of reinsurance 	XX		\$ 1,608,387 - 1,608,387 XXX XXX XXX XXX	\$	(5,259) 107,534 - XXX XXX XXX XXX	\$ 47,167,209 - 57,759,520 XXX XXX XXX XXX	\$ 48,770,337 107,534 59,367,907 - 59,367,907
Current reporting year-to-date: (7) Medical loss ratio rebates incurred (8) Medical loss ratio rebates paid (9) Medical loss rebates unpaid (10) Plus reinsurance assumed amounts (11) Less reinsurance ceded amounts (12) Rebates unpaid net of reinsurance	XX		\$ 860,255 1,387,893 1,080,748 XXX XXX XXX XXX	\$	xxx xxx xxx xxx	\$ 4,426,327 16,592,862 45,592,985 XXX XXX XXX XXX	5,286,582 17,980,755 46,673,733 - - 46,673,733

Pursuant to the Medicaid Managed Care Rule, based on the State's election the Company may be required to maintain specific minimum loss ratios on the Medicaid line of business. The Company has no amounts accrued for Medicaid minimum loss ratio rebates as of September 30, 2018 and December 31, 2017.

E. Risk-Sharing Provisions of the Affordable Care Act

(1) The Company has accident and health insurance premiums in 2018 and 2017 subject to the risksharing provisions of the ACA.

The ACA imposed fees and premium stabilization provisions on health insurance issuers offering comprehensive commercial health insurance. The three premium stabilization programs are commonly referred to as the 3Rs – risk adjustment, reinsurance, and risk corridors.

Risk Adjustment – The permanent risk adjustment program, designed to mitigate the potential impact of adverse selection and provide stability for health insurance issuers, applies to all non-grandfathered plans not subject to transitional relief in the individual and small group markets both inside and outside of the insurance exchanges. Premium adjustments pursuant to the risk adjustment program are accounted for as premium subject to redetermination and user fees are accounted for as assessments.

Reinsurance – The transitional reinsurance program was designed to protect issuers in the individual market from an expected increase in large claims due to the elimination of preexisting condition limitations. The transitional reinsurance program was effective from 2014 through 2016 and applied to all issuers of major medical commercial products and third party administrators. Contributions attributable to enrollees in ACA compliant individual plans, including program administrative costs, were accounted for as ceded premium and payments received were accounted for as ceded benefit recoveries. The portion of the individual contributions earmarked for the U.S. Treasury was accounted for as an assessment. Contributions made for enrollees in fully insured plans other than ACA compliant individual plans, including program administrative costs and payments to the U.S. Treasury, were treated as assessments.

Risk Corridors – The temporary risk corridors program, designed to provide some aggregate protection against variability for issuers in the individual and small group markets during the period 2014 through 2016, applied to Qualified Health Plans in the individual and small group markets both inside and outside of the insurance exchanges. Premium adjustments pursuant to the risk corridors program were accounted for as premium adjustments for retrospectively rated contracts.

(2) The following table presents the current year impact of risk-sharing provisions of the ACA on assets, liabilities and operations.

a. Permanent ACA Risk Adjustment Program		Septer	mber 30, 2018
<u>Assets</u>			
Premium adjustments receivable due to AC. 1. payments)	A Risk Adjustment (including high risk pool	\$	517,162
<u>Liabilities</u>			
2. Risk adjustment user fees payable for ACA			11,833
3. Premium adjustments payable due to ACA I	Risk Adjustment (including high risk pool		1,217,806
Operations (Revenue & Expense)			
 Reported as revenue in premium for accident contracts (written/collected) due to ACA Ris Reported in expenses as ACA risk adjustment 	k Adjustment		(679,540)
(incurred/paid)	shi user rees		11,860
b. Transitional ACA Reinsurance Program			
Assets			
1. Amounts recoverable for claims paid due to		\$	-
2. Amounts recoverable for claims unpaid due			-
 Amounts receivable relating to uninsured pla contributions for ACA Reinsurance 			-
Liabilities			
4. Liabilities for contributions payable due to A	CA Reinsurance		
- not reported as ceded premium			-
5. Ceded reinsurance premiums payable due t			-
 Liability for amounts held under uninsured p for ACA Reinsurance 	ians contributions		-
Operations (Revenue & Expense)			
7. Ceded reinsurance premiums due to ACA R	Reinsurance		-
8. Reinsurance recoveries (income statement)	due to ACA		
reinsurance payments or expected payment			-
9. ACA Reinsurance contributions - not reported	ed as ceded premium		-
c. Temporary ACA Risk Corridors Program			
<u>Assets</u>			
1. Accrued retrospective premium due to ACA	Risk Corridors	\$	-
Liabilities			
 Reserve for rate credits or policy experience due to ACA Risk Corridors 	e rating refunds		-
Operations (Revenue & Expense)			
3. Effect of ACA Risk Corridors on net premiur			-
Effect of ACA Risk Corridors on change in r			-

(3) The following table is a rollforward of prior year ACA risk-sharing provisions for asset and liability balances, along with reasons for adjustments to prior year balances.

					Differ	ences	Adjus	tments		ances as of the ing Date
	on Business	g the Prior Year Written Before of the Prior Year	Current Yea Written Before the P	r Paid as of the ar on Business e December 31 of rior Year	Prior Year Accrued Less Payments (Col 1-3)	Prior Year Accrued Less Payments (Col 2-4)	To Prior Year T Balances	ō Prior Year Balances	Cumulative Balance from Prior Years (Col 1-3+7)	Cumulative Balance from Prior Years (Col 2-4+8)
	1	2	3	4	5	6	7	8	9	10
a Damanant ACA Pick Adjustment	Receivable	(Payable)	Receivable	(Payable)	Receivable	(Payable)	Receivable	(Payable) R	ef Receivable	(Payable)
 Permanent ACA Risk Adjustment Program 										
1. Premium adjustments receivable (including										
high risk pool premium)	\$ 171,430 \$	- 6	\$ 21,889	\$ -	\$ 149,541	\$ -	\$ 267,327 \$	\$ - A	\$ 416,868	\$ -
2. Premium adjustments (payable) (including high	•,		•,	Ŧ	•,•	Ŧ	·	-		Ŧ
risk pool premium)	-	(2,167,493)	-	(1,996,847)	-	(170,646)	-	170,646 <u>E</u>	- 3	-
3. Subtotal ACA Permanent Risk										
Adjustment Program	171,430	(2,167,493)	21,889	(1,996,847)	149,541	(170,646)	267,327	170,646	416,868	-
 b. Transitional ACA Reinsurance Program 										
 Amounts recoverable for claims paid 	-	-	-	-	-	-	-	- (- 2	-
Amounts recoverable for claims										
unpaid (contra liability)	-	-	-	-	-	-	-	- [<u>)</u> -	-
Amounts receivable relating to										
uninsured plans	-	-	-	-	-	-	-	- <u>E</u>	-	-
Liabilities for contributions payable										
due to ACA Reinsurance - not										
reported as ceded premium	-	-	-	-	-	-	-	- <u>F</u>		-
5. Ceded reinsurance premiums payable	-	-	-	-	-	-	-	- <u>(</u>	-	-
6. Liability for amounts held under										
uninsured plans	-	-	-	-	-	-	-	- Ł	- 1	-
7. Subtotal ACA Transitional Reinsurance										
Program	-	-	-	-	-	-	-	-	-	-
c. Temporary ACA Risk Corridors Program										
1. Accrued retrospective premium	-	-	-	-	-	-	-	- 1	-	-
2. Reserve for rate credits or policy										
experience rating refunds	-	-	-	-	-	-	-		-	-
 Subtotal ACA Risk Corridors Program Total for ACA Risk Sharing Provisions 	- \$ 171.430 \$	- (2,167,493)	- \$ 21.889	- \$ (1.996.847)	- \$ 149.541	- \$ (170,646)	- \$ 267.327 \$	- \$ 170.646	- \$ 416.868	e -
u. Tulaitu Aua Nisk Silating Movisions	φ 1/1,450 3	(2, 107,493)	φ 21,009	\$ (1,996,847)	φ 149,341	\$ (170,646)	φ 207,327 3	₽ 170,040	φ 410,000	φ -

Explanation of Adjustments

A The risk adjustment receivable as of September 30, 2018 was adjusted based on the final CMS Summary Report on Permanent Risk Adjustment Transfers for the 2017 Benefit Year. The risk adjustment receivable as of December 31, 2017 utilized paid daims through October 31, 2017. The adjustment to the December receivable balance reflects the true up to final results for the 2017 Benefit Year.

B. The risk adjustment payable as of September 30, 2018 was adjusted based on the final CMS Summary Report on Permanent Risk Adjustment Transfers for the 2017 Benefit Year. The risk adjustment payable as of December 31, 2017 utilized paid claims through October 31, 2017. The adjustment to the December payable balance reflects the true up to final results for the 2017 Benefit Year.

C. N/A

D. N/A

E. N/A

F. N/A

G. N/A

H. N/A

I. N/A

J. N/A

(4) The Company does not have any risk corridor receivables or payables to present in the table below.

	Accrued I	Durina	Received or Paid as					Differences			Adjustments					Unsettled Balances as of the Reporting Date			
	Year on B Before D	usines	s Written ber 31 of	th Busi	the Current Year on Business Written Before December 31 of the Prior Year			Prior Year Accrued Less Payments (Col 1–3) (Col 2–4)		Year Yea		To Pri Yea Balanc	ar		Cumulative Balance from Prior Years (Col 1–3+7)	Cumulative Balance from Prior Years (Col 2–4+8)			
	1		2		3	4	Ļ	1	5		6		7	8			9		10
Risk Corridors Program Year:	Receivab	le (F	Payable)	Rece	eivable	(Paya	able)	Rece	ivable	(Pa	yable)	Rece	ivable	(Payab	ole)	Ref	Receivable	(F	Payable)
a. 2014																			
 Accrued retrospective premium Reserve for rate credits or policy experience rating refunds 	\$-	\$	-	\$	-	\$	-	\$	-	\$	-	\$	-	\$	-	A B	\$ - -	\$	-
b. 2015																			
 Accrued retrospective premium Reserve for rate credits or policy 	-		-		-		-		-		-		-		-	С	-		-
experience rating refunds	-		-		-		-		-		-		-		-	D	-		-
c. 2016																			
1. Accrued retrospective premium	-		-		-		-		-		-		-		-	Е	-		-
Reserve for rate credits or policy experience rating refunds	-		-		-		-		-		-		-		-	F	-		-
d. Total for Risk Corridors	\$-	\$	-	\$	-	\$	-	\$	-	\$	-	\$	-	\$	-		\$-	\$	-

Explanation of Adjustments

Α.	N/A
В.	N/A
C.	N/A
D.	N/A
	NI/A

E. N/A F. N/A

(5) The Company does not have any risk corridor receivables to present in the table below.

	1			2	3		4	5		6
Risk Corridors Program Year:	Estimated Ar to be Filed or Amount File CMS	r Final	Amou Impair	ccrued nts for ment or Reasons	nts received om CMS	(Gr	et Balance oss of Non- missions) (1-2-3)	 -admitted	Net A	dmitted Asset (4-5)
a. 2014	\$	-	\$	-	\$ -	\$	-	\$ -	\$	-
b. 2015		-		-	-		-	-		-
c. 2016		-		-	-		-	-		
d. Total (a+b+c)	\$	-	\$	-	\$ -	\$	-	\$ -	\$	-

25. CHANGE IN INCURRED CLAIMS AND CLAIMS ADJUSTMENT EXPENSES

A. Changes in estimates related to the prior year incurred claims are included in total hospital and medical expenses in the current year in the statutory basis statements of operations. The following tables disclose paid claims, incurred claims, and the balance in claims unpaid, accrued medical incentive pool and bonus amounts, aggregate health claim reserves, and health care receivables (excluding provider loans and advances not yet expensed) at September 30, 2018 and December 31, 2017:

	September 30, 2018						
	Current Year Incurred Claims	Prior Years Incurred Claims	Total				
Beginning of year claim reserve Paid claims—net of health care receivables* End of year claim reserve	\$- 3,538,383,967 545,491,391	\$ (494,154,045) 435,751,278 25,063,424	\$ (494,154,045) 3,974,135,245 570,554,815				
Incurred claims excluding the change in health care receivables	4,083,875,358	(33,339,343)	4,050,536,015				
Beginning of year health care receivables* End of year health care receivables*	(54,849,842)	63,521,893 (22,476,274)	63,521,893 (77,326,116)				
Total incurred claims	<u>\$ 4,029,025,516</u>	\$ 7,706,276	<u>\$ 4,036,731,792</u>				

*Health care receivables excludes provider loans and advances not yet expensed of \$620,958 and \$522,450 for 2018 and 2017, respectively.

		December 31, 2017	
	Current Year Incurred Claims	Prior Years Incurred Claims	Total
Beginning of year claim reserve Paid claims—net of health care receivables* End of year claim reserve	\$- 2,956,923,999 483,803,046	\$ (354,064,065) 282,119,851 10,350,999	\$ (354,064,065) 3,239,043,850 494,154,045
Incurred claims excluding the change in health care receivables	3,440,727,045	(61,593,215)	3,379,133,830
Beginning of year health care receivables* End of year health care receivables*	(52,264,520)	64,884,586 (11,257,373)	64,884,586 (63,521,893)
Total incurred claims	\$ 3,388,462,525	<u>\$ (7,966,002)</u>	\$ 3,380,496,523

*Health care receivables excludes provider loans and advances not yet expensed of \$522,450 and \$87,816 for 2017 and 2016, respectively.

The liability for claims unpaid, accrued medical incentive pool and bonus amounts, and aggregate health claim reserves, net of health care receivables (excluding provider loans and advances not yet expensed) as of December 31, 2017 was \$430,632,152. As of September 30, 2018, \$435,751,278 has been paid for incurred claims attributable to insured events of prior years. Reserves remaining for prior years, net of healthcare receivables (excluding provider loans and advances not yet expensed) are now \$2,587,150, as a result of re-estimation of unpaid claims. Therefore, there has been \$7,706,276 unfavorable prior year development since December 31, 2017 to September 30, 2018. The primary drivers consist of unfavorable development of \$29,096,766 in retroactivity for inpatient, outpatient, physician, and pharmacy claims and unfavorable development of \$2,027,406 in provider settlements, partially offset by favorable development as a result of a change in the provision for adverse deviations in experience of \$18,929,985, and \$4,910,957 in other claim related payments. At December 31, 2017, the Company recorded \$7,966,002 of favorable development as a result of a change in the provision for adverse deviations in experience of \$15,248,919 and favorable development of \$1,825,694 in risk share activity, partially offset by unfavorable development of \$5,339,053 in retroactivity for inpatient, outpatient, physician, and pharmacy claims, \$1,644,024 in other claim related payments, \$729,393 in provider settlements, and \$662,520 in extended benefits. Original estimates are increased or decreased, as additional information becomes known regarding individual claims, which could have an impact on the accruals for medical loss ratio rebates and retrospectively rated contracts. As a result of the prior year effects, on a regular basis, the Company adjusts revenue and the corresponding liability and/or receivable related to retrospectively rated policies and the impact of the change is included as a component of change in reserve for rate credits in the statutory basis statements of operations.

The Company incurred claims adjustment expenses ("CAE") of \$202,332,074 and \$206,405,994 for the nine months ended September 30, 2018 and the year ended December 31, 2017, respectively. These costs are included in the management service fees paid by the Company to UHS as a part of the Agreement. The following table discloses paid CAE, incurred CAE, and the balance in unpaid CAE for the nine months ended September 30, 2018 and the year ended December 31, 2017:

	Sep	tember 30, 2018	Dec	cember 31, 2017
Total claims adjustment expenses Less: current year unpaid claims adjustment expenses Add: prior year unpaid claims adjustment expenses	\$	202,332,074 (7,282,554) 5,751,315	\$	206,405,994 (5,751,315) 4,881,947
Total claims adjustment expenses paid	\$	200,800,835	\$	205,536,626

B. The Company did not make any significant changes in methodologies and assumptions used in the calculation of the liability for claims unpaid and unpaid CAE in 2018.

26. INTERCOMPANY POOLING ARRANGEMENTS

A-G. No significant change.

27. STRUCTURED SETTLEMENTS

A-B. No significant change.

28. HEALTH CARE RECEIVABLES

A. Pharmacy rebates receivable are recorded when reasonably estimated or billed by the affiliated pharmaceutical benefit manager in accordance with pharmaceutical rebate contract provisions. Information used to support rebates billed to the manufacturer is based on utilization information gathered by the pharmaceutical benefit manager and adjusted for significant changes in pharmaceutical contract provisions.

The Company evaluates admissibility of all pharmacy rebates receivable based on the administration of each underlying pharmaceutical benefit management agreement. The Company has non-admitted and excluded all pharmacy rebates receivable that do not meet the admissibility criteria of Statement of Statutory Accounting Principles No. 84, *Certain Health Care Receivables and Receivables under Government Insured Plans* ("SSAP No. 84") from the statutory basis statements of admitted assets, liabilities, and capital and surplus.

For each pharmaceutical management agreement for which a portion of the total pharmacy rebates receivable can be admitted based on the admissibility criteria of SSAP No. 84, the pharmacy rebate transaction history is summarized as follows:

Quarter	Estimated Pharmacy Rebates as Reported on Financial Statements	Pharmacy Rebates as Billed or Otherwise Confirmed	Actual Rebates Received within 90 Days of Billing	Actual Rebates Received within 91 to 180 Days of Billing	Actual Rebates Received More than 180 Days After Billing
9/30/2018	\$ 32,641,235	\$-	\$ -	\$-	\$-
6/30/2018	30,795,896	30,825,569	18,860,876	-	-
3/31/2018	28,545,912	28,538,047	24,325,253	3,461,034	-
12/31/2017	26,884,495	27,121,788	22,194,220	4,501,519	181,495
9/30/2017	26,124,867	25,914,176	20,962,405	3,613,652	1,095,913
6/30/2017	25,085,770	25,299,626	19,395,515	4,966,952	763,719
3/31/2017	23,357,945	23,422,419	11,839,880	8,671,925	2,730,239
12/31/2016	23,034,509	22,842,767	17,876,710	3,692,915	1,207,429
9/30/2016	22,920,004	22,574,793	17,086,082	4,382,275	1,049,836
6/30/2016	22,719,099	22,163,164	17,797,082	3,711,820	590,175
3/31/2016	20,749,065	20,440,966	15,888,877	4,142,836	421,208
12/31/2015	31,541,036	31,533,882	27,280,096	3,977,261	118,943

Of the amount reported as health care receivables, \$44,707,826 and \$37,703,028 relates to pharmacy rebates receivable as of September 30, 2018 and December 31, 2017, respectively. This increase is primarily due to increased membership along with the change in generic/name brand mix. The Company also reported \$12,822,966 and \$5,934,726 of claim overpayments due from providers at September 30, 2018 and December 31, 2017, respectively, that were determined to be admissible.

B. No significant change.

29. PARTICIPATING POLICIES

No significant change.

30. PREMIUM DEFICIENCY RESERVES

The following table summarizes the Company's premium deficiency reserves as of September 30, 2018 and December 31, 2017:

	Septem	ber 30, 2018
1. Liability carried for premium deficiency reserves	\$	-
2. Date of the most recent evaluation of this liability	9/3	30/2018
3. Was anticipated investment income utilized in this calculation?	Yes X	No 🗌
	Decem	ber 31, 2017
1. Liability carried for premium deficiency reserves	\$	43,862,000
2. Date of the most recent evaluation of this liability	12	2/31/2017
3. Was anticipated investment income utilized in this calculation?	Yes X	No

Premium deficiency reserves are included in aggregate health policy reserves in the statutory basis statements of admitted assets, liabilities and capital and surplus.

31. ANTICIPATED SALVAGE AND SUBROGATION

No significant change.

GENERAL INTERROGATORIES

PART 1 - COMMON INTERROGATORIES

GENERAL

1.1	Did the reporting entity experience any material transactions requiring the filing of Disclosure of Material Transactions with the State of Domicile, as required by the Model Act?	Yes [] No [X]
1.2	If yes, has the report been filed with the domiciliary state?	Yes [] No []
2.1	Has any change been made during the year of this statement in the charter, by-laws, articles of incorporation, or deed of settlement of the reporting entity?	Yes [] No [X]
2.2	If yes, date of change:	
3.1	Is the reporting entity a member of an Insurance Holding Company System consisting of two or more affiliated persons, one or more of which is an insurer?	Yes [X] No []
3.2	Have there been any substantial changes in the organizational chart since the prior quarter end?	Yes [X] No []
3.3	If the response to 3.2 is yes, provide a brief description of those changes. August 16, 2018 Exeter Merger Sub, Inc., a Delaware corporation, merged with and into Apothecary Holdings, Inc., a Delaware corporation, with Apothecary Holdings, Inc. being the surviving entity in the merger. As a result of the merger, Apothecary Holdings, Inc. became a wholly owned subsidiary of OptumRx Holdings, LLC, a Delaware limited liability company. Apothecary Holdings, Inc. became a wholly equity interest in: Avella of Deer Valley, Inc., an Arizona corporation Avella of Scottsdale, Inc., an Arizona corporation Avella of Phoenix III, Inc., an Arizona corporation Avella of Columbus, Inc., an Arizona corporation Avella of St. Louis, Inc., an Arizona corporation Avella of Benver, Inc., an Arizona corporation Avella of Denver, Inc., an Arizona corporation Avella of Orlando, Inc., an Arizona corporation Avella of Orlando, Inc., an Arizona corporation Avella of Tampa, LLC, a Florida limited liability company Avella of Tucson, Inc., a Arizona corporation Avella of Tucson, Inc., an Arizona corporation<td></td>	
	 New Orleans Regional Physician Hospital Organization, L.L.C., a Louisiana limited liability company, which is the sole shareholder of: o Peoples Health, Inc., a Louisiana corporation September 14, 2018 Optum Care, Inc., a Delaware corporation was formed and is a subsidiary of Collaborative Care Holdings, LLC, a Delaware limited liability company. September 25, 2018 OptumRx Holdings, LLC, a Delaware limited liability company, acquired 100% of the equity interests in Genoa Healthcare, Inc., a Delaware corporation. Genoa Healthcare, Inc. owns 100% of the equity interests in : OQL Acquisition Holdings Corp., a Delaware corporation, which owns 100% of the equity interests in: o Specialized Pharmaceuticals, Inc., a Pennsylvania corporation, which owns 100% of the membership interests in: - Genoa Healthcare LLC, a; Pennsylvania limited liability company Genoa Telepsychiatry, Inc., a Delaware corporation Medicine Management Systems, Inc., a Minnesota corporation Genoa of Arkansas, LLC, a Delaware limited liability company Genoa Healthcare of Pennsylvania, LLC, a Pennsylvania limited liability company 	
	 Genoa Technology, Inc., a Delaware corporation, which owns 100% of the membership interests in: o Genoa Technology (Canada) Inc., a Canada corporation 	
3.4	Is the reporting entity publicly traded or a member of a publicly traded group?	
3.5	If the response to 3.4 is yes, provide the CIK (Central Index Key) code issued by the SEC for the entity/group.	
4.1	Has the reporting entity been a party to a merger or consolidation during the period covered by this statement?	Yes [] No [X]
4.0	If you provide the name of the entity NAIC Company Code, and state of demicile (yes two latter state other visition) for any entity that has	

4.2 If yes, provide the name of the entity, NAIC Company Code, and state of domicile (use two letter state abbreviation) for any entity that has ceased to exist as a result of the merger or consolidation.

1	2	3
Name of Entity	NAIC Company Code	State of Domicile

5.	STATEMENT AS OF SEPTEMBER 30, 2018 OF THE UnitedHealthcare Plan of the River Value If the reporting entity is subject to a management agreement, including third-party administrator(s), managing general agent(s), attorney- in-fact, or similar agreement, have there been any significant changes regarding the terms of the agreement or principals involved?	
6.1	State as of what date the latest financial examination of the reporting entity was made or is being made.	12/31/2016
6.2	State the as of date that the latest financial examination report became available from either the state of domicile or the reporting entity. This date should be the date of the examined balance sheet and not the date the report was completed or released.	12/31/2016
6.3	State as of what date the latest financial examination report became available to other states or the public from either the state of domicile or the reporting entity. This is the release date or completion date of the examination report and not the date of the examination (balance sheet date).	06/22/2018
6.4	By what department or departments?	
6.5	Illinois Department of Insurance Have all financial statement adjustments within the latest financial examination report been accounted for in a subsequent financial statement filed with Departments?] No [] N/A [X]
6.6	Have all of the recommendations within the latest financial examination report been complied with?] No [X] N/A []
7.1	Has this reporting entity had any Certificates of Authority, licenses or registrations (including corporate registration, if applicable) suspended or revoked by any governmental entity during the reporting period?	Yes [] No [X]
7.2	If yes, give full information:	
8.1	Is the company a subsidiary of a bank holding company regulated by the Federal Reserve Board?	Yes [] No [X]
8.2	If response to 8.1 is yes, please identify the name of the bank holding company.	
8.3	Is the company affiliated with one or more banks, thrifts or securities firms?	Yes [X] No []

8.4 If response to 8.3 is yes, please provide below the names and location (city and state of the main office) of any affiliates regulated by a federal regulatory services agency [i.e. the Federal Reserve Board (FRB), the Office of the Comptroller of the Currency (OCC), the Federal Deposit Insurance Corporation (FDIC) and the Securities Exchange Commission (SEC)] and identify the affiliate's primary federal regulator.

1	2	3	4	5	6
Affiliate Name	Location (City, State)	FRB	OCC	FDIC	SEC
Optum Bank, Inc.	Salt Lake City, UT	NO	NO	YES	NO
					1

GENERAL INTERROGATORIES

9.1	Are the senior officers (principal executive officer, principal financial officer, principal accounting officer or controller, or persons performing	
	similar functions) of the reporting entity subject to a code of ethics, which includes the following standards?	Yes [X] No []
	(a) horest and entral conduct, including the ethical handling of actual of apparent connects of interest between personal and professional relationships;	
	(b) Full, fair, accurate, timely and understandable disclosure in the periodic reports required to be filed by the reporting entity;	
	(c) Compliance with applicable governmental laws, rules and regulations;	
	(d) The prompt internal reporting of violations to an appropriate person or persons identified in the code; and	
	(e) Accountability for adherence to the code.	
9.11	If the response to 9.1 is No, please explain:	
9.2	Has the code of ethics for senior managers been amended?	Yes [] No [X]
9.21	If the response to 9.2 is Yes, provide information related to amendment(s).	
0.21		
9.3	Have any provisions of the code of ethics been waived for any of the specified officers?	Yes [] No [X]
9.31	If the response to 9.3 is Yes, provide the nature of any waiver(s).	
	FINANCIAL	
10.1	Does the reporting entity report any amounts due from parent, subsidiaries or affiliates on Page 2 of this statement?	Yes [] No [X]
10.2	If yes, indicate any amounts receivable from parent included in the Page 2 amount:\$	0
	INVESTMENT	

11.1 11.2	Were any of the stocks, bonds, or other assets of the reporting entity loaned, placed under option a use by another person? (Exclude securities under securities lending agreements.) If yes, give full and complete information relating thereto:			Yes [] No [X]
12.	Amount of real estate and mortgages held in other invested assets in Schedule BA:				
13.	Amount of real estate and mortgages held in short-term investments: Does the reporting entity have any investments in parent, subsidiaries and affiliates?		\$		0
14.1 14.2	Does the reporting entity have any investments in parent, subsidiaries and affiliates? If yes, please complete the following:			Yes [] No [X]
		1			2
		Prior Ye		Cu	rrent Quarter
			djusted		ok/Adjusted
			g Value	Ca	rrying Value
	Bonds		0	\$	0
	Preferred Stock		0	\$	0
14.23	Common Stock	\$	0	\$	0
14.24	Short-Term Investments	\$	0	\$	0
14.25	Mortgage Loans on Real Estate	\$	0	\$	0
14.26	All Other	\$	0	\$	0
14.27	Total Investment in Parent. Subsidiaries and Affiliates (Subtotal Lines 14.21 to 14.26)	\$	0	\$	0
14.28	Total Investment in Parent included in Lines 14.21 to 14.26 above	\$	0	\$	0
15.1	Has the reporting entity entered into any hedging transactions reported on Schedule DB?			Yes [] No [X]
15.2	If yes, has a comprehensive description of the hedging program been made available to the domici If no, attach a description with this statement.	iliary state?		Yes [] No []

11.1.1

GENERAL INTERROGATORIES

For the reporting entity's security lending program, state the amount of the following as of the current statement date: 16.

16.1 Total fair value of reinvested collateral assets reported on Schedule DL, Parts 1 and 2. \$ 0 16.2 Total book adjusted/carrying value of reinvested collateral assets reported on Schedule DL, Parts 1 and 2 \$ 0 16.3 Total payable for securities lending reported on the liability page. \$ 0

Yes [X] No []

17 Excluding items in Schedule E - Part 3 - Special Deposits, real estate, mortgage loans and investments held physically in the reporting entity's offices, vaults or safety deposit boxes, were all stocks, bonds and other securities, owned throughout the current year held pursuant to a custodial agreement with a qualified bank or trust company in accordance with Section 1, III - General Examination Considerations, F. Outsourcing of Critical Functions, Custodial or Safekeeping Agreements of the NAIC Financial Condition Examiners Handbook?

17 1 For all agreements that comply with the requirements of the NAIC Financial Condition Examiners Handbook, complete the following:

1	2
Name of Custodian(s)	Custodian Address
	Global Liquidity Services, 1 Wall St, 14th Floor, New York City, NY 10286
Northern Trust	50 S. LaSalle, Chicago, IL 60675

For all agreements that do not comply with the requirements of the NAIC Financial Condition Examiners Handbook, provide the name, 17.2 location and a complete explanation

1	2	3
Name(s)	Location(s)	Complete Explanation(s)

17.3 Have there been any changes, including name changes, in the custodian(s) identified in 17.1 during the current quarter? Yes [] No [X] If yes, give full information relating thereto: 17.4

1	2	3	4
Old Custodian	New Custodian	Date of Change	Reason

Investment management - Identify all investment advisors, investment managers, broker/dealers, including individuals that have the authority to 17.5 make investment decisions on behalf of the reporting entity. For assets that are managed internally by employees of the reporting entity, note as such. ["...that have access to the investment accounts"; "...handle securities"]

1	2
Name of Firm or Individual	Affiliation
Internally Managed	I
JP Morgan Investment Management Inc.	U
BNY Mellon Asset Management North America	U

17.5097 For those firms/individuals listed in the table for Question 17.5, do any firms/individuals unaffiliated with the reporting entity (i.e. Yes [X] No [] designated with a "U") manage more than 10% of the reporting entity's assets?

17.5098 For firms/individuals unaffiliated with the reporting entity (i.e. designated with a "U") listed in the table for Question 17.5, does the total assets under management aggregate to more than 50% of the reporting entity's assets? Yes [] No [X]

For those firms or individuals listed in the table for 17.5 with an affiliation code of "A" (affiliated) or "U" (unaffiliated), provide the information for the 17.6 table below.

1	2	3	4	5
				Investment
				Management
Central Registration				Agreement
Depository Number	Name of Firm or Individual	Legal Entity Identifier (LEI)	Registered With	(IMA) Filed
107038	JP Morgan Investment Management Inc.	549300W78QHV4XMM6K69	SEC	NO
	BNY Mellon Asset Management North America		SEC	NO
	ů			

18.1 Have all the filing requirements of the Purposes and Procedures Manual of the NAIC Investment Analysis Office been followed? Yes [X] No [] If no, list exceptions:

18.2

By self-designating 5*GI securities, the reporting entity is certifying the following elements for each self-designated 5*GI security: 19.

a. Documentation necessary to permit a full credit analysis of the security does not exist.

b. Issuer or obligor is current on all contracted interest and principal payments

c. The insurer has an actual expectation of ultimate payment of all contracted interest and principal.

Has the reporting entity self-designated 5*GI securities? Yes [] No [X]

GENERAL INTERROGATORIES

PART 2 - HEALTH

1. Operating Percentages:

	1.1 A&H loss percent	
	1.2 A&H cost containment percent	
	1.3 A&H expense percent excluding cost containment expenses	
2.1	Do you act as a custodian for health savings accounts?	 Yes [] No [X]
2.2	If yes, please provide the amount of custodial funds held as of the reporting date	\$ 0
2.3	Do you act as an administrator for health savings accounts?	 Yes [] No [X]
2.4	If yes, please provide the balance of the funds administered as of the reporting date	\$ 0
3.	Is the reporting entity licensed or chartered, registered, qualified, eligible or writing business in at least two states?	 Yes [X] No []
3.1	If no, does the reporting entity assume reinsurance business that covers risks residing in at least one state other than the state of domicile of the reporting entity?	 Yes [] No []

SCHEDULE S - CEDED REINSURANCE

Showing All New Reinsurance Treaties - Current Year to Date

	Showing All New Reinsurance Treaties - Current Year to Date								
1	2	3	4	5	6	7	8	9	
NAIC Company Code	ID Number	Effective Date	Don Name of Reinsurer Juris	miciliary	Type of Reinsurance Ceded	Type of Reinsurer	Certified Reinsurer Rating (1 through 6)	Effective Date of Certified Reinsurer Rating	
	ا []]								
	۲l								
· · · · · · · · · · · · · · · · · · ·	ſ								
	1								
·····									
	1								
	t								
ļ	·۱								
	<u>ا</u> ا								
	اJ								
·									
	ſ 								
	1								
	1								
	1								
	I								
	ا					-			
·	ſ		NO	\					
	1								
	i+								
	1								
	l								
	,								
·	·l								
	[
	ر+								
	/ 								
	i+								
	i†								
	ا								
	ا								
	۲۱								
	۲								
	íł								
	i+								
	1								
					1		L		

SCHEDULE T - PREMIUMS AND OTHER CONSIDERATIONS

Current Year to Date - Allocated by States and Territories

		1	Current Year to Date - Allocated by States and Territories Direct Business Only							
			2	3	4	5 Federal Employees	6 Life and	7	8	9
	States, etc.	Active Status (a)	Accident and Health Premiums	Medicare Title XVIII	Medicaid Title XIX	Health Benefits Program Premiums	Annuity Premiums & Other Considerations	Property/ Casualty Premiums	Total Columns 2 Through 7	Deposit-Type Contracts
1.	Alabama AL	N	0	0	0	0	0	0	0	0
2.	Alaska AK	N			0	0	0	0		0
3.	Arizona AZ	N	0	0		0	0	0	0	0
4.	Arkansas AR	N		0	0	0	0	0	0	0
5.	California CA	N	0	0	0	0	0	0	0	0
6.	Colorado CO	N	0	0	0	0	0	0	0	0
7.	Connecticut CT	N	0	0	0	0	0	0	0	0
8.	Delaware DE	N	0	0	0	0	0	0	0	0
9.	District of Columbia . DC	N	0	0	0	0	0	0	0	0
10.	Florida FL	N	0	0	0	0	0	0	0	0
11.	Georgia GA	N	0	0	0	0	0	0	0	0
12.	Hawaii HI	N	0	0	0	0	0	0	0	0
13.	Idaho ID	N	0	0	0	0	0	0	0	0
14.	Illinois IL	L	11,926,443		0	0	0	0	11,926,948	0
15.	Indiana IN	N	0	0	0	0	0	0	0	0
16.	Iowa IA	L	123,116,236		2,198,850,708	12,833,215	0	0	2,334,791,751	0
17.	Kansas KS	N	0	0	0	0	0	0	0	0
18.	Kentucky KY	N	0	0	0	0	0	0	0	0
19.	Louisiana LA	N.	0	0	0	0	0	0	0	0
20.	Maine ME	N.	0	0	0	0	0	0	0	0
21.	Maryland MD	N	0	0	0	0	0	0	0	0
	Massachusetts MA	N	0	0	0	0	0	0	0	0
23.	Michigan MI	N N	0 0	0 0	0	0	0	0	0 ^	0
24.	Minnesota MN						0	0		0
25. 26.	Mississippi MS Missouri MO	N N	0	0 0	0		0	0	0	0
20. 27.		NN	0	0	0	0	0	0	0	0
27.	Montana MT Nebraska NE	NN	0	0	0	0	0	0	0	0
20. 29.	Nevada NV	NN	0	0	0	0	0	0	0	0
	New Hampshire NH	NN	0	0	0	0	0	0	0	0
30. 31.	New Jersey NJ	NN	0	0	0	0	0	0	0	0
32.	New Mexico NM	N	0	0	0			0	0	0
33.	New York NY	N	0	0	0	0	0	0	0	0
34.	North Carolina NC	N	0	0	0	0	0	0	0	0
35.	North Dakota ND	N	0	0	0	0	0	0	0	0
36.	Ohio OH	N	0	0	0	0	0	0	0	0
37.	Oklahoma OK	N	0	0	0	0	0	0	0	0
	Oregon OR	N	0	0	0	0	0	0	0	0
39.	Pennsylvania PA	N	0	0	0	0	0	0	0	0
40.	Rhode Island RI	N		0	0	0	0	0	0	0
41.	South Carolina SC	N	0	0	0	0	0	0	0	0
42.	South Dakota SD	N	0	0	0	0	0	0	0	0
43.	Tennessee TN	L	1,382,390	657,634,157	1,488,534,581	0	0	0	2,147,551,128	0
44.	Texas TX	N	0	0	0	0	0	0	0	0
45.	Utah UT	N.	0	0	0	0	0	0	0	0
46.	Vermont VT	N	0	0	0	0	0	0	0	0
47.	Virginia VA	L		(616)	0	0	0	0	16, 101, 503	0
	Washington WA	N	0	0	0	0	0	0	0	0
	West Virginia WV	N		0	0	0	0	0	0	0
50.	Wisconsin WI	N	0	0	0	0	0	0	0	0
51.	Wyoming WY	N	0	0	0	0	0	0	0	0
52.	American Samoa AS	N		0	0	0	0	0	0	0
53.	Guam GU	N	0	0	0	0	0	0	0	0
	Puerto Rico PR	N.	0	0	0	0	0	0	0	0
	U.S. Virgin Islands VI	N	0	0	0	۵	0	0	0	0
56.	Northern Mariana	N	0	0	0	0	0	0	•	^
57.	Islands MP Canada CAN		0	0	0 0	0	U	0	0	0
57. 58.	Aggregate Other	N				U	U	U		
50.	Aliens OT	XXX	0	0	0	0	0	0	0	0
59.	Subtotal				3,687,385,289	12,833,215	0	0	4,510,371,330	0
60.	Reporting Entity Contributions for Employ Benefit Plans		0	0	0	0	0	0	0	0
61.	Totals (Direct Business)	XXX	152,527,188		3,687,385,289	12,833,215	0		4,510,371,330	0
	DETAILS OF WRITE-INS	7777		,,	.,,,,	,000,210	Ť	5	.,,,	, , , , , , , , , , , , , , , , , , ,
58001.										
58002.										
58003.		XXX								
58998.	Summary of remaining write-ins for Line 58 from overflow page		0	0	0	0	0	0	0	0
58999.	Totals (Lines 58001 throug 58003 plus 58998)(Line 58	h	0	0	0	0	0	0	0	0
a) Active	above) e Status Counts:	XXX		0	U	0	1	niciled RRGs	U	0

L - Licensed or Chartered - Licensed Insurance carrier or domiciled RRG.

E - Eligible - Reporting entities eligible or approved to write surplus lines in the state...... N - None of the above - Not allowed to write business in the state...... Premiums are allocated by state based upon geographic market.

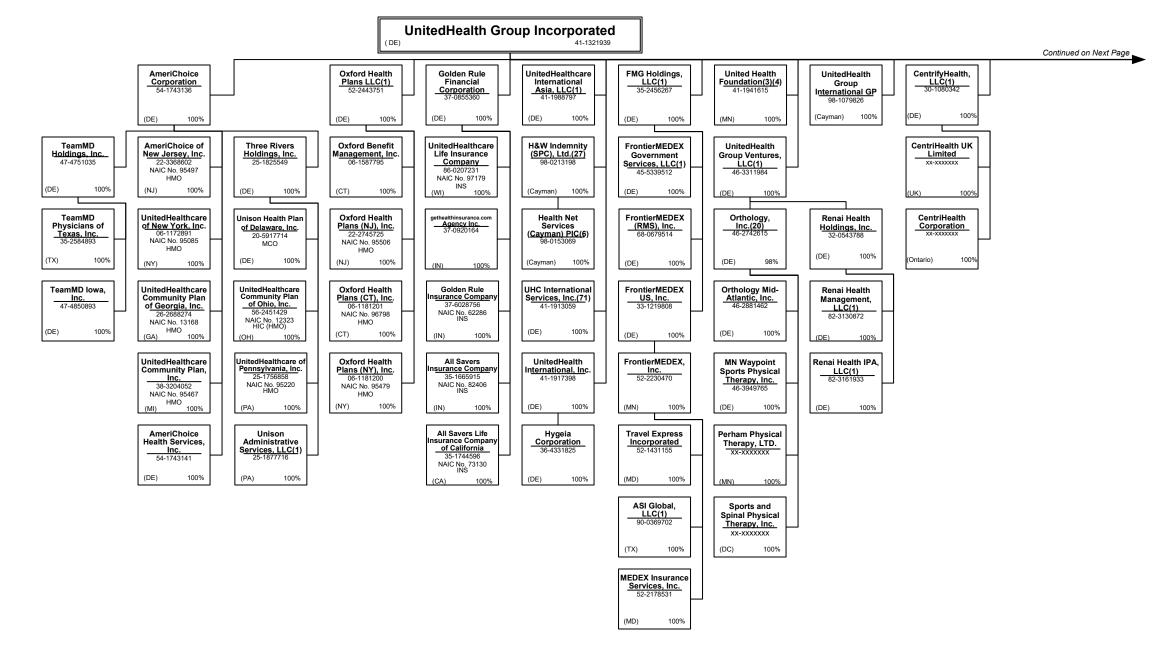
R - Registered - Non-domiciled RRGs... 0

Q - Qualified - Qualified or accredited reinsurer.

...0 .53

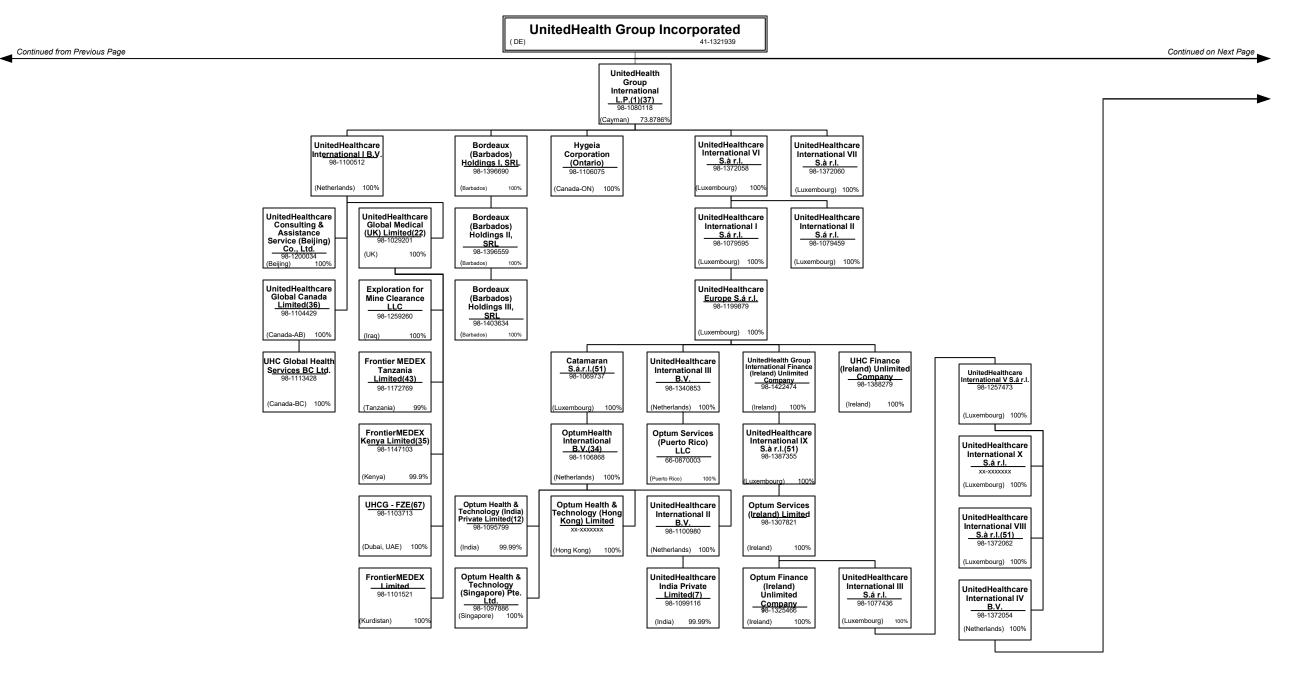
SCHEDULE Y - INFORMATION CONCERNING ACTIVITIES OF INSURER MEMBERS OF A HOLDING COMPANY GROUP

PART 1 - ORGANIZATIONAL CHART



SCHEDULE Y - INFORMATION CONCERNING ACTIVITIES OF INSURER MEMBERS OF A HOLDING COMPANY GROUP

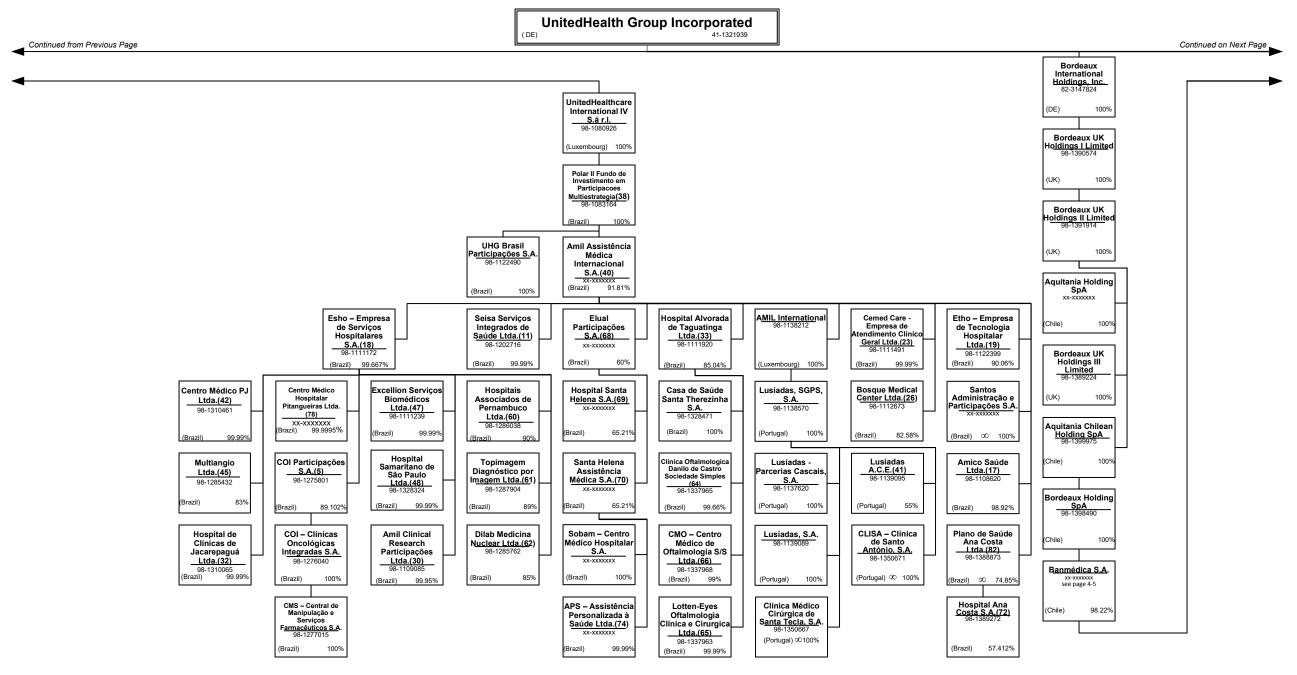
PART 1 - ORGANIZATIONAL CHART

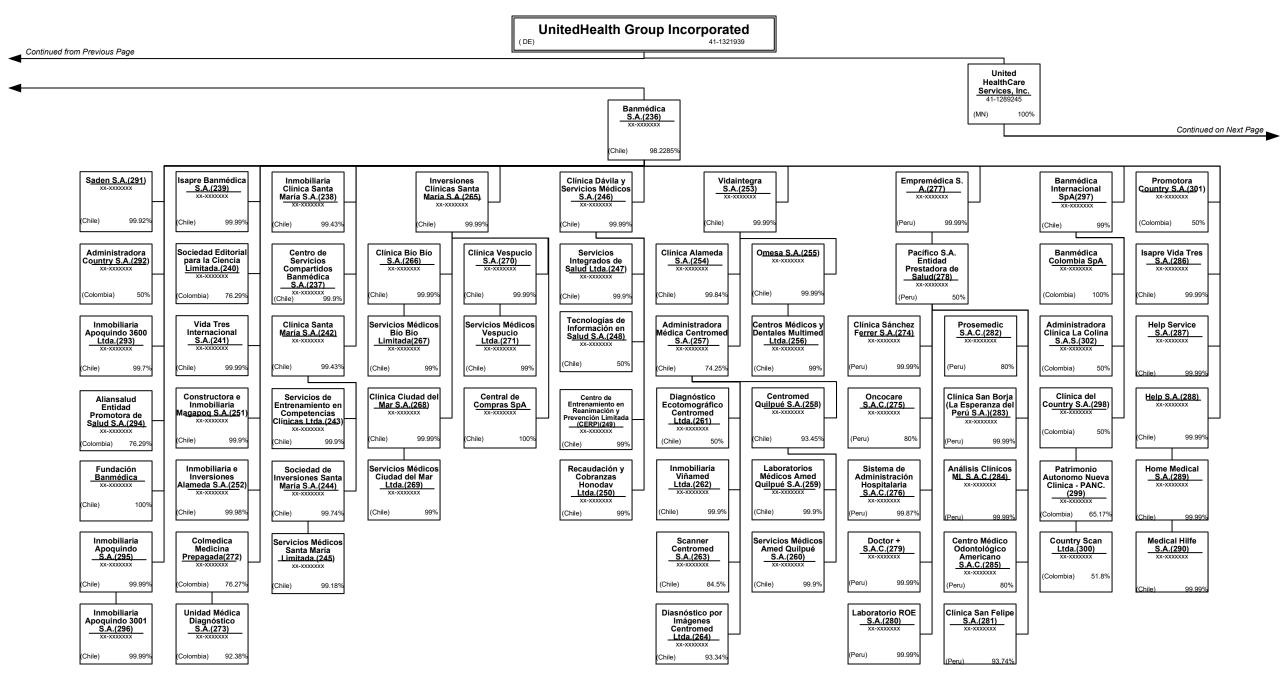


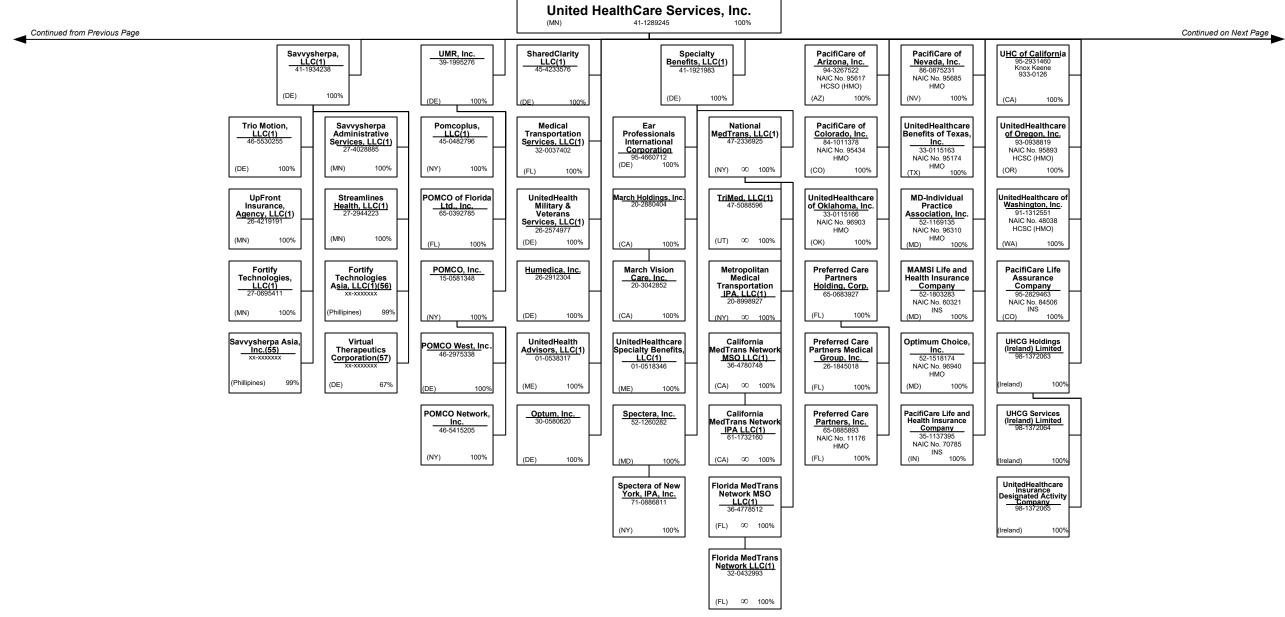
<u>5</u>

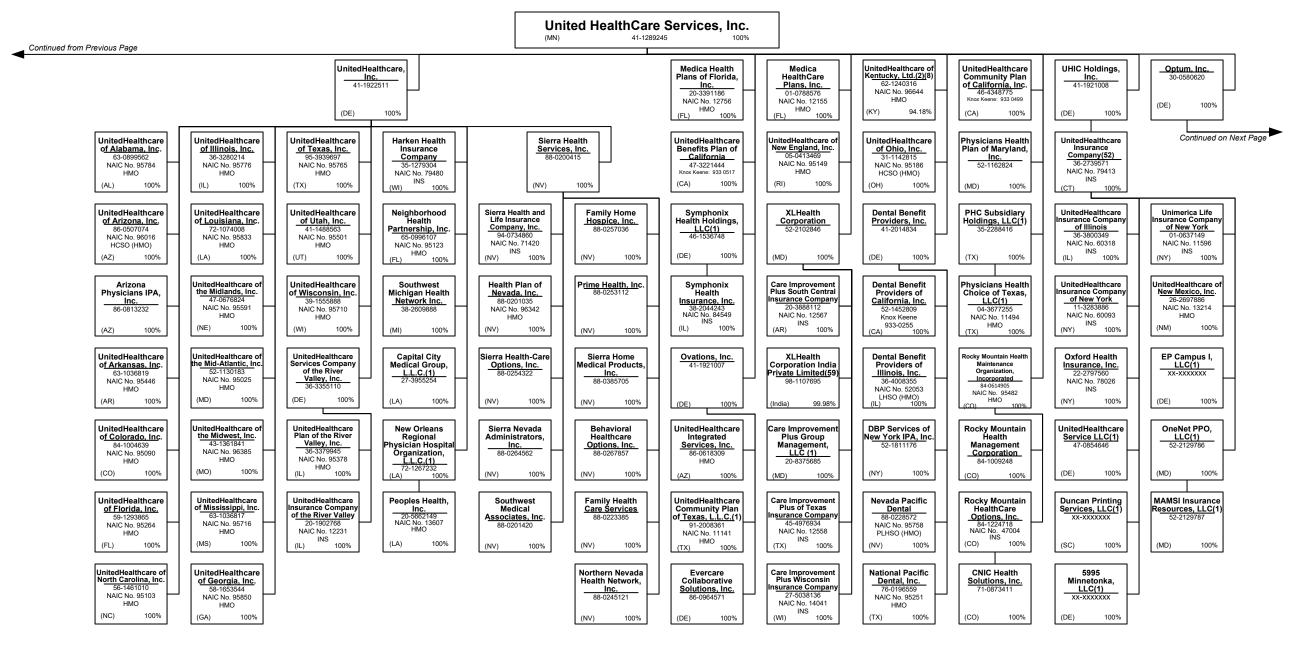
SCHEDULE Y - INFORMATION CONCERNING ACTIVITIES OF INSURER MEMBERS OF A HOLDING COMPANY GROUP

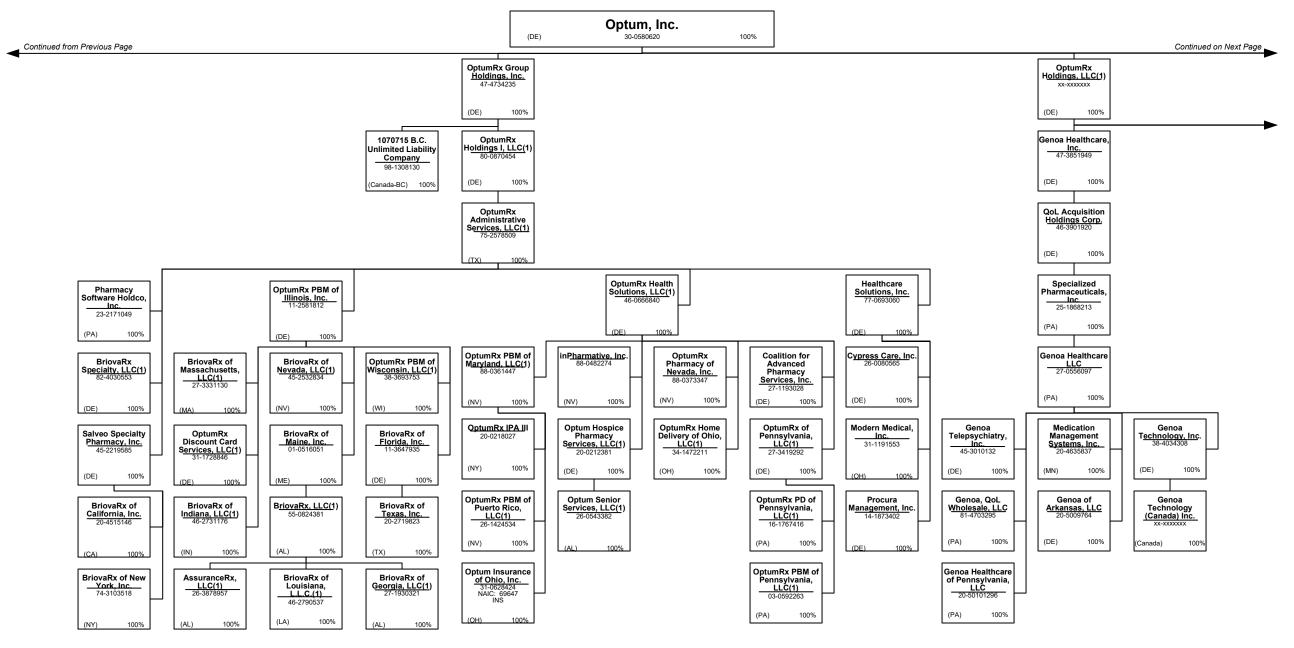
PART 1 - ORGANIZATIONAL CHART

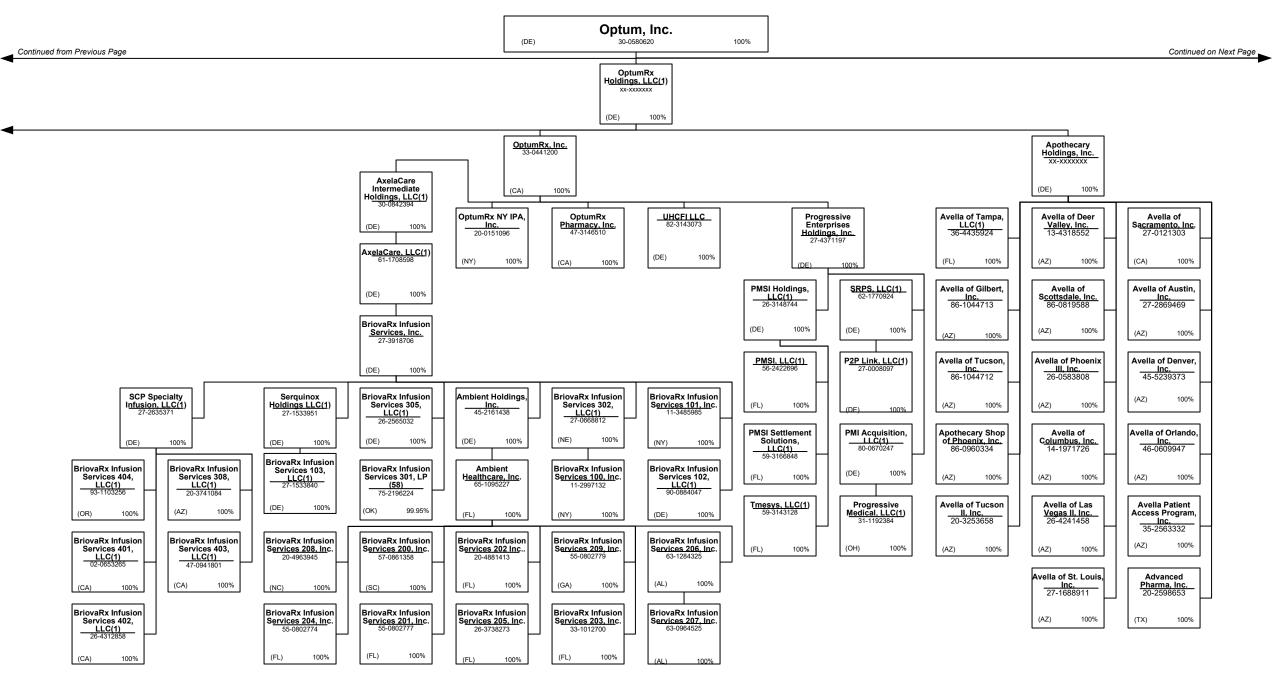


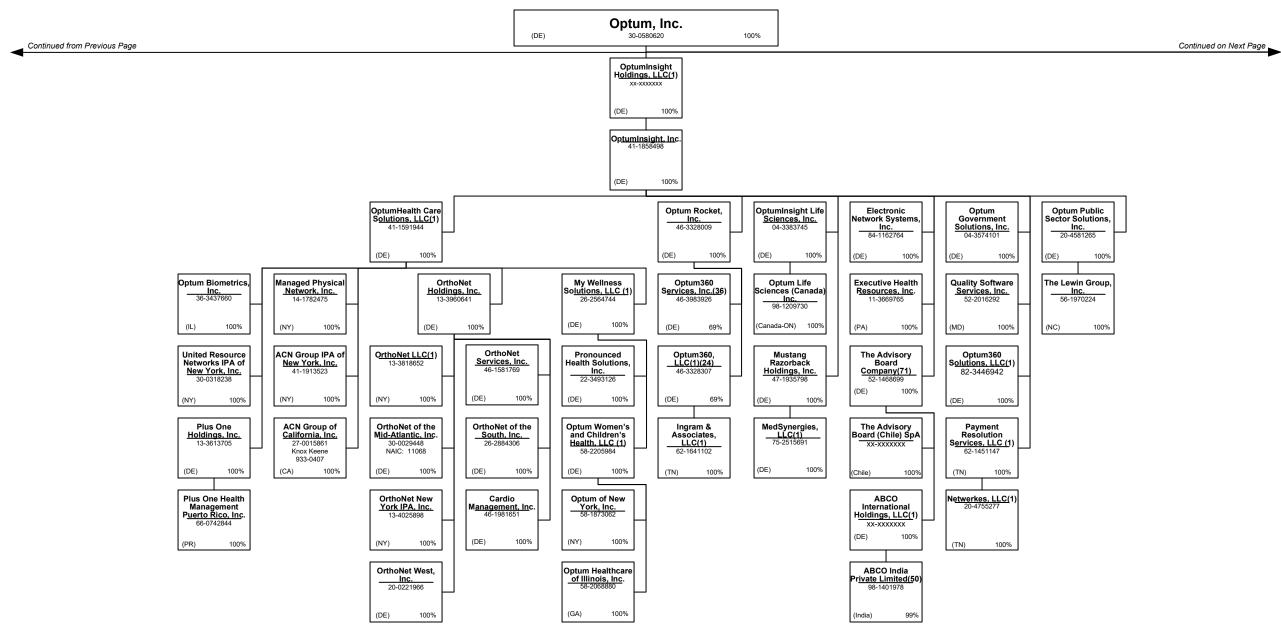




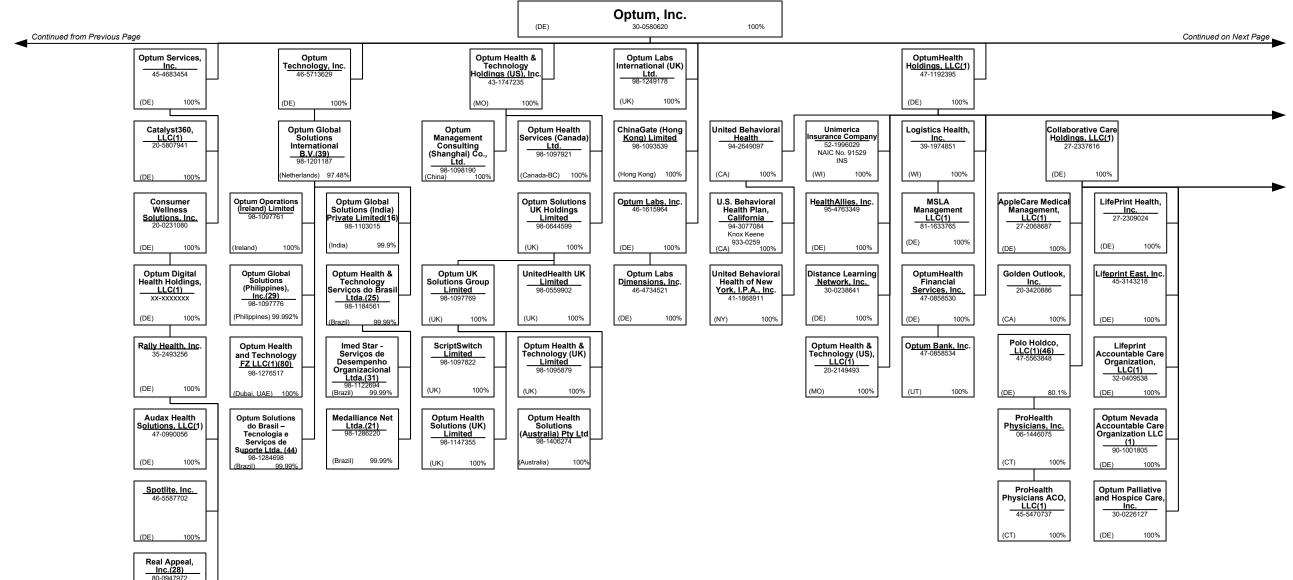






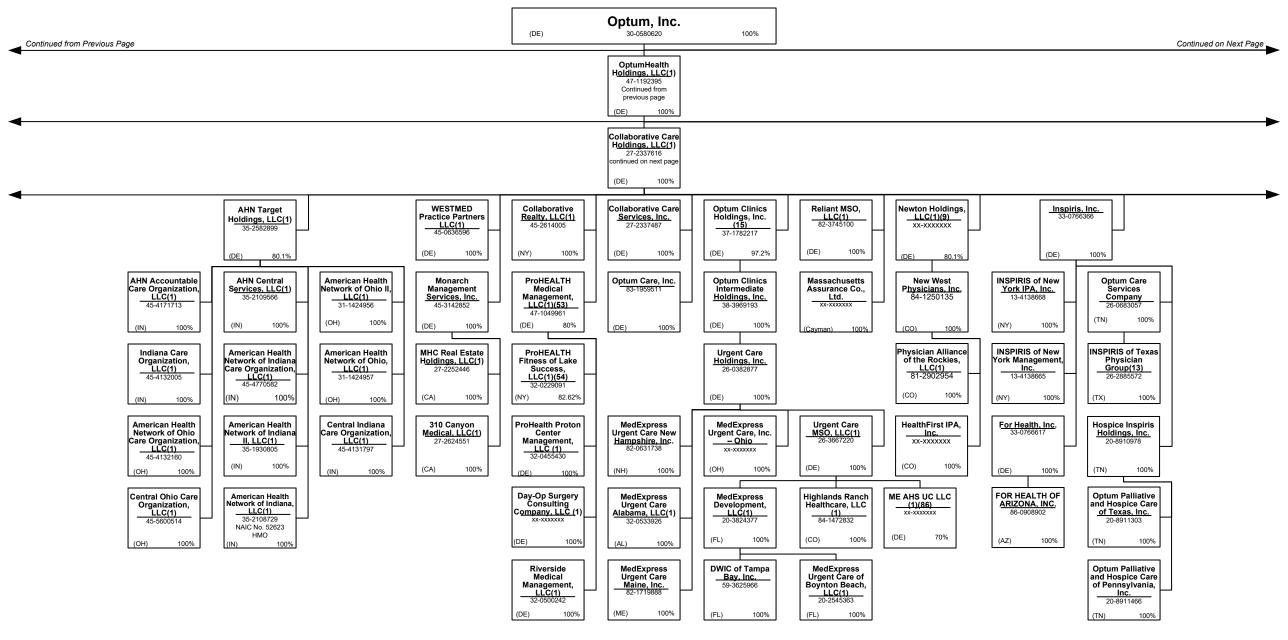


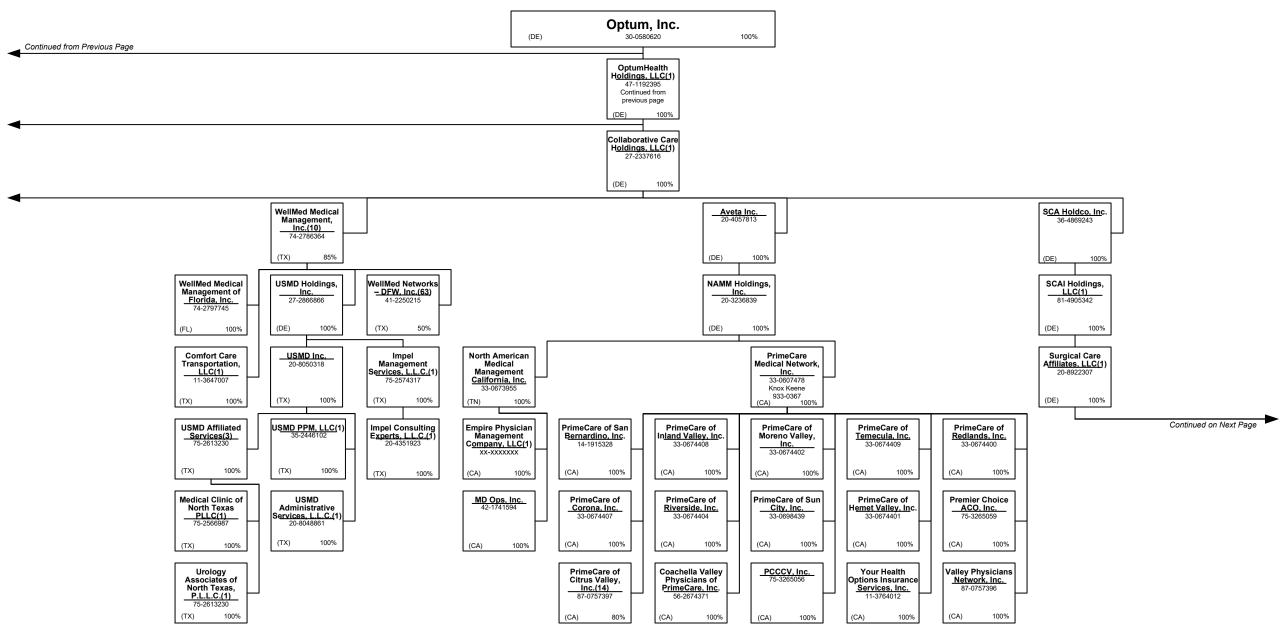
PART 1 - ORGANIZATIONAL CHART

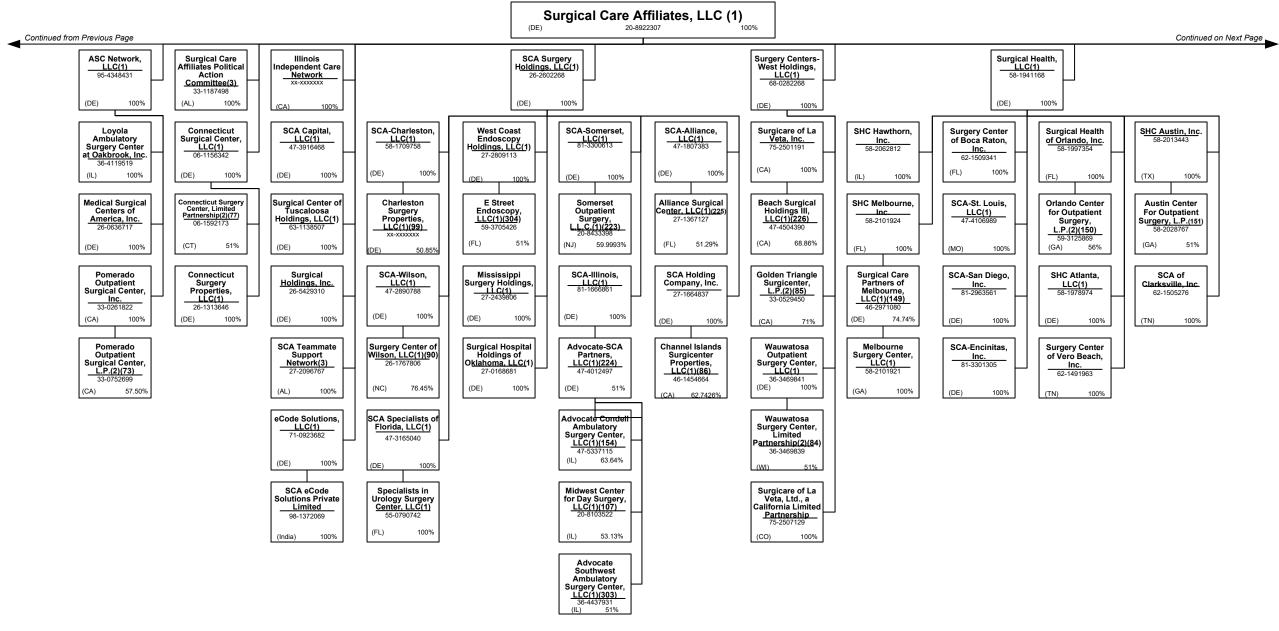


(DE)

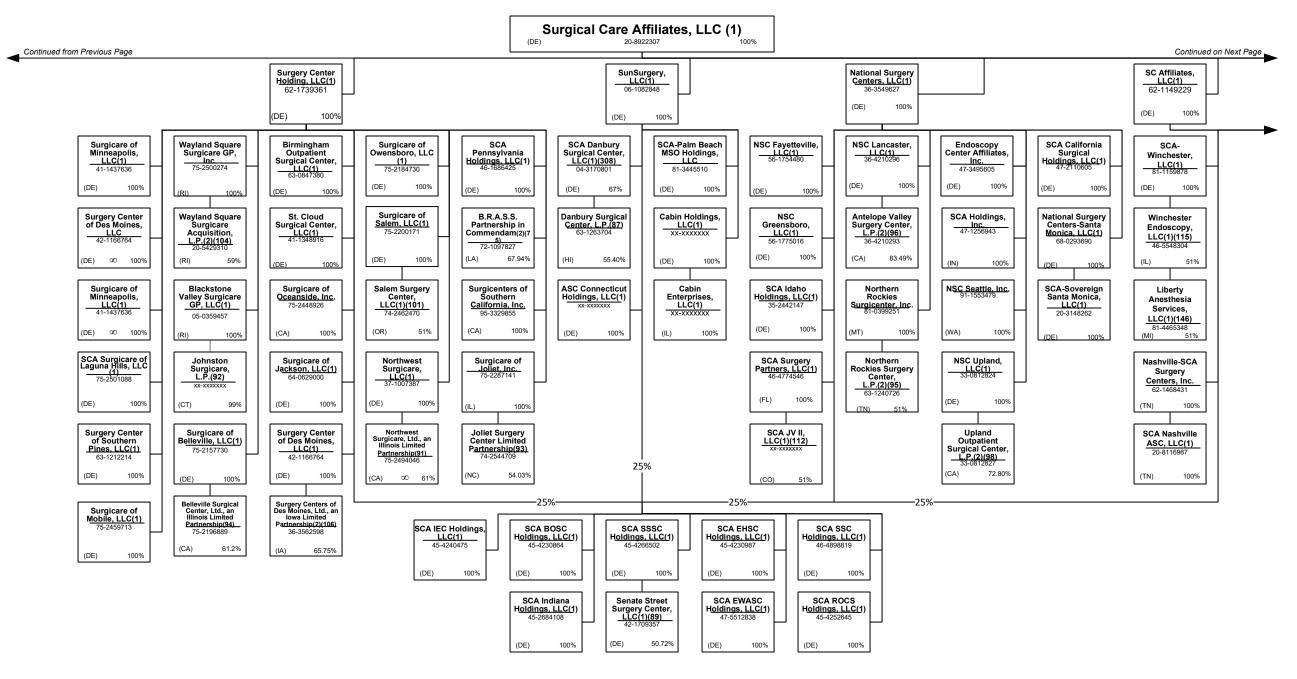
98%



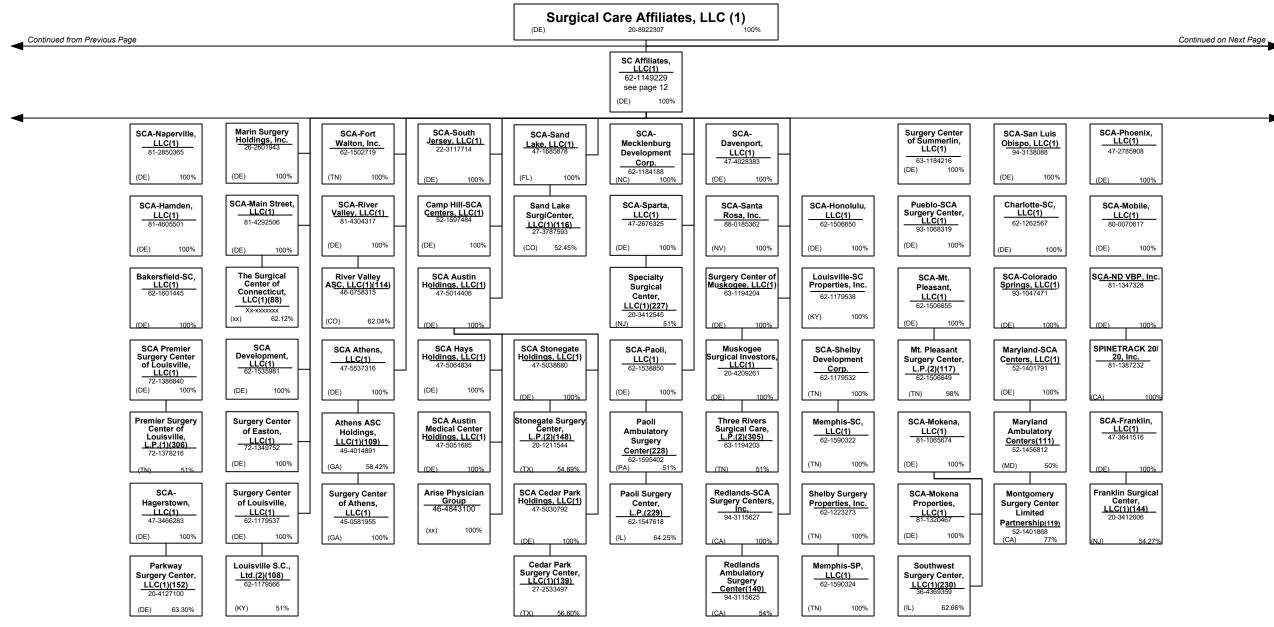


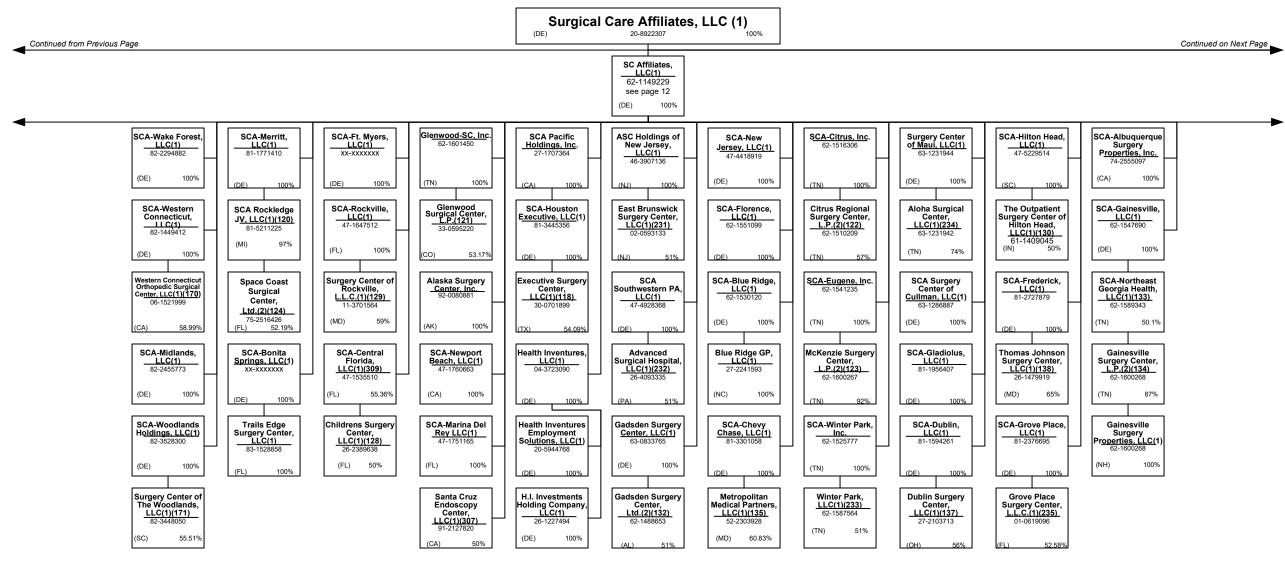


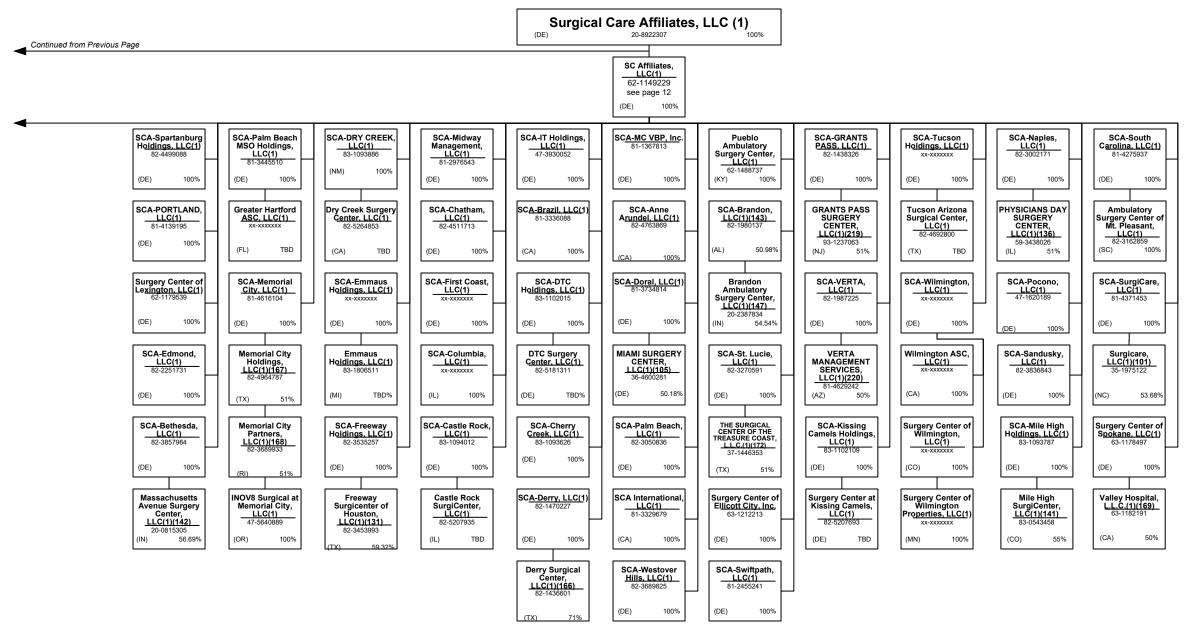
PART 1 - ORGANIZATIONAL CHART



15.13







PART 1 – ORGANIZATIONAL CHART

Notes

All legal entities on the Organization Chart are Corporations unless otherwise indicated.

- (1) Entity is a Limited Liability Company
- (2) Entity is a Partnership
- (3) Entity is a Non-Profit Corporation
- (4) Control of the Foundation is based on sole membership, not the ownership of voting securities
- (5) COI Participações S.A. is 89.10289% owned by Esho - Empresa de Serviços Hospitalares S.A. and 10.8971% owned by COIPAR Participações S.A.
- Health Net Services (Cayman) PIC is a Cayman exempted company registered by (6) way of Continuation in the Cayman Islands.
- (7) UnitedHealthcare India Private Limited is 99.999385% owned by UnitedHealthcare International II B.V. and 0.00065% owned by UnitedHealth International. Inc.UnitedHealthcare International II BV holds 100% of the issued preference shares.
- General partnership interests are held by United HealthCare Services, Inc. (89.77%) and by UnitedHealthcare, Inc. (10.23%). United HealthCare Services, Inc. also holds 100% of the limited partnership interests. When combining general and limited partner interests. United HealthCare Services. Inc. owns 94,18% and UnitedHealthcare, Inc. owns 5.83%.
- (9)
 - Newton Holdings, LLC, is 80.1% owned by Collaborative Care Holdings, LLC and the
- remaining 19.9% is owned by outside shareholders. (10) WellMed Medical Management, Inc. is 85% owned by Collaborative Care Holdings, LLC and 15% owned by WMG Healthcare Partners, L.P.
- (11) Seisa Serviços Integrados de Saúde Ltda is 99.99% owned by Amil Assistência Médica Internacional S.A. and 0.00001% owned by Cemed Care - Empresa de Atendimento Clinico Geral Ltda.
- (12) Optum Health & Technology (India) Private Limited is 99.9995% owned by OptumHealth International B.V. and 0.0005 % owned by United Behavioral Health.
- (13) INSPIRIS of Texas Physician Group is a Texas non-profit (taxable) whose sole member is Inspiris Services Company.
- (14) PrimeCare of Citrus Valley, Inc. is 80% owned by PrimeCare Medical Network, Inc. and 20% owned by Citrus Valley Medical Associates. Inc.
- (15) Optum Clinics Holdings, Inc. is 97.2% owned by Collaborative Care Holdings, LLC and 2.8% is owned by external shareholders.
- (16) Optum Global Solutions (India) Private Limited is 99.999466 % owned by Optum Global Solutions International BV and 0.000534% UnitedHealth International, Inc. as nominee of Optum Global Solutions International BV per India requirement to have two shareholders
- (17) Amico Saúde Ltda. is 98.927933% owned by Amil Assistência Médica Internacional S.A. and 1.072067% owned by Cerned Care – Empresa de Atendimento Clinico Geral I tda
- (18) Esho Empresa de Serviços Hospitalares S.A. is 99.667% owned by Amil Assistência Médica Internacional S.A.and the remaining 0.31798923769% is owned by external shareholders and 0.01462081847% is owned by Treasury Shares.
- (19) Etho Empresa de Technologia Hospitalar Ltda. 82.642% owned by Amil Assistência Médica Internacional S.A.and 17.358% owned by an external shareholder.
- (20) Orthology, Inc. is 98% owned by UnitedHealth Group Ventures, LLC and 2% owned by external shareholders.
- (21) Medalliance Net Ltda, is owned 99,999985% by Optum Health & Technology Serviços do Brasil Ltda. and 0.000015% by UHG Brasil Participações S.A.
- (22) Branch offices in Irag and Uganda.
- (23) Cemed Care Empressa de Atendimento Clínico Geral Ltda. Is 99.9999996% owned by Amil Assistência Médica Internacional S.A. and 0.000004% owned by Esho -Empresa de Serviços Hospitalares S.A.

- (24) Optum 360, LLC is 69% owned by Optum Rocket. Inc: the remaining 31% is owned by external holders.
- (25) Optum Health & Technology Servicos do Brasil Ltda, is 99.9964% owned by Optum Global Solutions International B.V. and .0036% owned by OptumInsight, Inc.
- (26) Bosque Medical Center Ltda. is 82.58% owned by Amil Assistência Médica Internacional S.A.and 17.41182% owned by Esho – Empresa de Servicos Hospitalares S.A.
- (27) H&W Indemnity (SPC), Ltd. is an exempted segregated portfolio company organized under the laws of the Cayman Islands and holds a Cayman insurance license.
- (28) Real Appeal, Inc. is 98% owned by Rally Health, and the remaining 2% is owned by external shareholders.
- (29) Optum Global Solutions (Philippines), Inc. is 99,992% owned by Optum Global Solutions International B.V., and the remaining 0.008% is held by individual shareholders.
- (30) Amil Clinical Research Participações Ltda. is 99.95% owned by Esho Empresa de Serviços Hospitalares S.A. and 0.05% owned by Cemed Care – Empresa de Atendimento Clinico Geral Ltda.
- (31) Imed Star Servicos de Desempenho Organizacional Ltda, is 99.99998% owned by Optum Health & Technology Serviços do Brasil Ltda and 0.00002% owned by UHG Brasil Participações S.A.
- (32) Hospital de Clínicas de Jacarepaguá Ltda. is 99.999998% owned by Esho -Empresa de Serviços Hospitalares S.A. and 0.000002% is owned by Cemed Care -Empresa de Atendimento Clínico Geral Ltda.
- (33) Hospital Alvorada Taguatinga Ltda. is 85.04% owned by Amil Assistência Médica Internacional S.A, 9.90% by Bosque Medical Center Ltda., and 5.06% is owned by Hospital Samaritano de São Paulo Ltda.
- (34) Registered as foreign shareholder in Brazil, Optum Global Solutions International B.V. is held 97.48% by Optum Technology, Inc. and 2.52% by OptumHealth International B.V.
- (35) FrontierMEDEX Kenya Limited is 99.9% owned by UnitedHealthcare Global Medical (UK) Limited and 0.1% owned by UnitedHealthcare International I B.V.
- (36) UnitedHealthcare Global Canada Limited is registered in Nova Scotia and Newfoundland& Labrador.
- (37) The limited partners of UnitedHealth Group International, L.P. include FMG Holdings, LLC (25.7714%), Hygeia Corporation (DE) (0.3523%) and UnitedHealth Group Incorporated (73.8786%).
- (38) Polar II Fundo de Investimento em Participações is a Brazilian private equity investment fund incorporated in the form of a closed-end condominium.
- (39) Optum Global Solutions International B.V. is 97.48% owned by Optum Technology, Inc. and 2.52% is owned by OptumHealth International B.V.
- (40) Amil Assistência Médica Internacional S.A. is 91.81% owned by Polar II Fundo de Investimento em Participações and the remaining 8.19% is owned by the former controlling shareholders of Amil Assistência Médica Internacional S.A.
- (41) Lusíadas A.C.E. is 55% owned by Lusíadas, SGPS, S.A., 10% owned by Lusíadas - Parcerias Cascais, S.A., 20% owned by Lusiadas, S.A., 5% owned by Clínica Médico Cirúrgica de Santa Tecla, S.A. and 10% owned by CLISA - Clínica de Santo António, S.A.
- (42) Centro Médico PJ Ltda. is 99.99998% owned by Esho Empresa de Serviços Hospitalares S.A. and 0.00002% is owned by Cemed Care – Empresa de Atendimento Clínico Geral Ltda.
- (43) Frontier Medex Tanzania Limited is 99% owned by UnitedHealthcare Global Medical (UK) Limited. The remaining 1% is owned by a former officer of Frontier MEDEX Limited and is being transferred to UnitedHealthcare International I BV.

- (44) Optum Solutions do Brasil Tecnologia e Servicos de Suporte Ltda., is 99.999998% owned by Optum Global Solutions International B.V.and 0.00002% owned by OptumInsight, Inc.
- (45) Multiangio Ltda. is 83% owned by Esho Empresa de Serviços Hospitalares S.A. and the remaining 17% is owned by external shareholders.
- (46) Polo Holdco, LLC is 80.1% owned by Collaborative Care Holdings, LLC and the remaining 19.9% being owned by an outside third party.
- (47) Excellion Serviços Biomédicos Ltda is 99.999997% owned by Esho Empresa de Serviços Hospitalares S.A. and 0.000003% is owned by Cemed Care - Empresa de Atendimento Clínico Geral Ltda.
- (48) Hospital Samaritano de São Paulo Ltda, is 99.999998% owned by Esho -Empresa de Servicos Hospitalares S.A.and the remaining 0.0000002% is owned by Hospital Alvorada Taguatinga Ltda.
- (49) TBD
- (50) ABCO India Private Limited is 99% owned by ABCO International Holdings, LLC and 1% owned by The Advisory Board Company.
- Branch office located in the United States.
- (52) UnitedHealthcare Insurance Company has a representative office in Beijing. China.
- (53) ProHEALTH Medical Management, LLC is 80% owned by Collaborative Care Holdings, LLC and 20% owned by an external shareholder.
- (54) ProHEALTH Fitness of Lake Success. LLC is 82.62% owned by ProHEALTH Medical Management, LLC and 17.38% by an external shareholder.
- (55) Savvysherpa Asia, Inc. is 99% owned by Savvysherpa, LLC and the remaining 1% is owned by a number of individual shareholders.
- (56) Fortify Technologies Asia, LLC is 99% owned by Savvysherpa, LLC and the remaining 1% is owned by a number of individual shareholders.
- (57) Virtual Therapeutics Corporation is 67% owned by Savvysherpa. LLC and the remaining 33.4% is owned by an outside third party.
- (58) BriovaRx Infusion Services 301, LP is 99.95% owned by AxelaCare Holdings, Inc. with the remaining 0.05% interest as a limited partner being held by BriovaRx Infusion Services 305, LLC.
- (59) XLHealth Corporation holds 99.98%. UnitedHealth International. Inc. holds .01% and Shashi Shekhar Chindalur (as a nominee of XLHealth Corporation), holds .01% ownership interest in XLHealth Corporation India Private Limited.
- (60) Hospitais Associados de Pernambuco Ltda. is 90% owned by Esho Empresa de Servicos Hospitalares S.A. and 10% is owned by an external shareholder.
- (61) Topimagem Diagnóstico por Imagem Ltda is 89% owned by Esho Empresa de Servicos Hospitalares S.A., and the remaining 11% interest is owned by external shareholders.
- (62) Dilab Medicina Nuclear Ltda is 85% owned by Esho Empresa de Serviços Hospitalares S.A. and the remaining 15% is owned by external shareholders.
- (63) WellMed Networks DFW, Inc. is 50% owned by WellMed Networks, Inc. and 50% owned by USMD Inc. WellMed Medical Management, Inc. controls 100% of WellMed Networks - DFW.
- (64) Clinica Oftalmologica Danilo de Castro Sociedade Simples is 99.66% owned by Hospital Alvorada de Taguatinga Ltda. and the remaining 0.3333333% is owned by Lotten-Eves Oftalmologia Clinica e Cirurgica Ltda.
- (65) Lotten-Eyes Oftalmologia Clinica e Cirurgica Ltda. is 99.99% owned by Hospital Alvorada de Taguatinga Ltda.and the remaining 0.000012% is owned by Esho -Empresa de Serviços Hospitalares S.A.
- (66) CMO Centro Médico de Oftalmologia S/S Ltda, is 99% owned by Hospital Alvorada de Taquatinga Ltda, and the remaining 1% is owned by Lotten-Eves Oftalmologia Clinica e Cirurgica Ltda.
- (67) UHCG-FZE is registered in the Dubai Silicon Oasis free zone.

15.17

PART 1 – ORGANIZATIONAL CHART

Notes

- (68) Elual Participações S.A. is 60% owned by Amil Assistência Médica Internacional S.A. and 40% by Esho - Empresa de Servicos Hospitalares S.A.
- (69) Hospital Santa Helena S.A. is 65.21% owned by Elual Participacões S.A. and 33.60% owned by Esho – Empresa de Serviços Hospitalares S.A. and 1.19% is owned by external shareholder
- (70) Santa Helena Assistência Médica S.A. is 65.21% owned by Elual Participações S.A. and the remaining 33.60% is owned by Amil Assistência Médica Internacional S.A. and 1.19% is owned by external shareholder.
- (71) Registered branches in Australia and the UK.
- (72) Hospital Ana Costa S.A. is 57.41% owned by Plano de Saúde Ana Costa Ltda., 33.369% by Hospital Alvorada Taguatinga Ltda, and the remaining 9.219% is owned by external shareholders
- (73) The remaining 43.25% is owned by multiple sources.
- (74) The remaining 0.0001% is owned by Amil Assistência Médica Internacional S.A.
- (75) The remaining 32.06% is owned by multiple sources.
- (76) TBD
- (77) The remaining 49% is owned by multiple sources.
- (78) The remaining 0.0005% is owned by Hospital Alvorada Taguatinga Ltda.
- (79) The remaining 33% is owned by multiple sources.
- (80) Registered in the Dubai Healthcare City free zone. (81) TBD

15.18

- (82) Plano de Saúde Ana Costa Ltda, is 74.85961% owned by Amil Assistência Médica. Internacional S.A. and the remaining 25.14039% is owned by Santos Administração e Participações S.A.
- (83) TBD
- (84) The remaining 49% is owned by multiple sources.
- (85) The remaining 29% is owned by multiple sources.
- (86) The remaining 37.26% is owned by multiple sources.
- (87) The remaining 44.6% is owned by multiple sources.
- (88) The remaining 37.88% is owned by multiple sources.
- (89) The remaining 49.28% is owned by multiple sources.
- (90) The remaining 23.55% is owned by multiple sources.
- (91) The remaining 39% is owned by multiple sources.
- (92) The remaining 1% is owned by multiple sources.
- (93) The remaining 45.97% is owned by multiple sources.
- (94) The remaining 38.80% is owned by multiple sources.
- (95) The remaining 49% is owned by multiple sources.
- (96) The remaining 16.51% is owned by multiple sources.
- (97) The remaining % is owned by multiple sources.
- (98) The remaining 27.20% is owned by multiple sources. (99) The remaining 49.15% is owned by multiple sources.
- (100) The remaining 46.32% is owned by multiple sources. (101) The remaining 49% is owned by multiple sources.
- (102) TBD
- (103) The remaining 44.64% is owned by multiple sources. (104) The remaining 41% is owned by multiple sources.
- (105) The remaining 49.82% is owned by multiple sources.
- (106) The remaining 34.25% is owned by multiple sources.
- (107) The remaining 46.87% is owned by multiple sources.
- (108) The remaining 49% is owned by multiple sources.
- (109) The remaining 41.58% is owned by multiple sources.
- (110) TBD
- (111) The remaining 50% is owned by multiple sources. (112) The remaining 49% is owned by multiple sources.

(113) TBD

(114) The remaining 37.96% is owned by multiple sources. (115) The remaining 49% is owned by multiple sources.

(116) The remaining 47.55% is owned by multiple sources. (117) The remaining 2% is owned by multiple sources. (118) The remaining 45.91% is owned by multiple sources. (119) The remaining 23% is owned by multiple sources. (120) The remaining 3% is owned by multiple sources. (121) The remaining 46.83% is owned by multiple sources. (122) The remaining 43% is owned by multiple sources. (123) The remaining 8% is owned by multiple sources. (124) The remaining 47.81% is owned by multiple sources.

(125) The remaining 49.28% is owned by multiple sources. (126) The remaining % is owned by multiple sources. (127) The remaining % is owned by multiple sources. (128) The remaining 50% is owned by multiple sources. (129) The remaining 41% is owned by multiple sources. (130) The remaining 50% is owned by multiple sources. (131) The remaining 40.68% is owned by multiple sources. (132) The remaining 49% is owned by multiple sources. (133) The remaining 49.9% is owned by multiple sources. (134) The remaining 13% is owned by multiple sources. (135) The remaining 39.17% is owned by multiple sources. (136) The remaining 49% is owned by multiple sources. (137) The remaining 44% is owned by multiple sources. (138) The remaining 35% is owned by multiple sources. (139) The remaining 43.40% is owned by multiple sources. (140) The remaining 46% is owned by multiple sources. (141) The remaining 45% is owned by multiple sources. (142) The remaining 43.31% is owned by multiple sources. (143) The remaining 49.02% is owned by multiple sources. (144) The remaining 45.73% is owned by multiple sources. (145) The remaining 49% is owned by multiple sources. (146) The remaining 49% is owned by multiple sources. (147) The remaining 45.46% is owned by multiple sources. (148) The remaining 45.11% is owned by multiple sources. (149) The remaining 23.26% is owned by multiple sources. (150) The remaining 44% is owned by multiple sources. (151) The remaining 49% is owned by multiple sources. (152)The remaining 36.7% is owned by multiple sources.

(153) TBD (154) The remaining 36.36% is owned by multiple sources.

(155-165) TBD

(166) The remaining 29% is owned by multiple sources. (167) The remaining 49% is owned by multiple sources. (168) The remaining 49% is owned by multiple sources. (169) The remaining 50% is owned by multiple sources. (170) The remaining 41% is owned by multiple sources. (171) The remaining 44.49% is owned by multiple sources. (172) The remaining 49% is owned by multiple sources. (173-218) TBD

(219) The remaining 49% is owned by multiple sources.

(220) The remaining 50% is owned by multiple sources.

(221) TBD

- (223) The remaining 40% is owned by multiple sources.
- (224) The remaining 49% is owned by multiple sources.
- (225) The remaining 24,71% is owned by multiple sources.
- (226) The remaining 31.14% is owned by multiple sources.
- (227) The remaining 49% is owned by multiple sources.
- (228) The remaining 49% is owned by multiple sources.
- (229) The remaining 35.75% is owned by multiple sources.
- (230) The remaining 37.34% is owned by multiple sources.
- (231) The remaining 49% is owned by multiple sources.
- (232) The remaining 49% is owned by multiple sources.
- (233) The remaining 49% is owned by multiple sources.
- (234) The remaining 26% is owned by multiple sources.
- (235) The remaining 47.42% is owned by multiple sources
- (236) The remaining 1.77% is owned by external shareholders.
- (237) The remaining 0.1% is owned by Inversiones Clínicas Santa María S.A. (238) Minority ownership is held by thid party shareholders. Corporate name is
- Inmobiliaria Santa María S.A.
- (239) The remaining 0.0001% is owned by Clínica Dávila v Servicios Médicos S.A.
- (240) Constructora Inmobiliaria Megapog S.A owns 1 share.
- (241) The remaining 0.0001% is owned by Saden S.A.
- (242) Minority ownership is held by several third party shareholders.
- (243) In acordance to a capital increase executed on 2018, Clínica Santa María S.A. owns 99.9% of the shares. Minority ownership is held by Sociedad de Inversiones Santa María S A
- (244) The remaining 0.2569% is owned by Clínica Dávila v Servicios Médicos S.A.
- (245) The remaining 0.8238% is owned by Clínica Santa María S.A.
- (246) The remaining 0.009% is owned by Clínica Santa María S.A.
- (247) The remaining 0.10% is owned by Clínica Santa María S.A.
- (248) The remaining 50% is owned by Clínica Santa María S.A.
- (249) The remaining 1% is owned by Servicios Integrados de Salud Ltda.
- (250) The remaining 1% is owned by Servicios Integrados de Salud Ltda.
- (251) The remaining 0.1% is owned by Inmobiliaria Apoquindo 3600 Ltda.
- (252) The remaining 0.02% is owned by Saden S.A.
- (253) The remaining 0.0001% is owned by Saden S.A.
- (254) The remaining 0.159% is owned by Saden S.A.
- (255) The remaining 0.01% is owned by Saden S.A.
- (256) The remaining 0.01% is owned by Clínica Dávila y Servicios Médicos S.A.
- (257) The remaining 25.75% is owned by several third party shareholders.
- (258) The remaining 6.55% is owned by third party shareholders.
- (259) The remaining 0.1% is owned by Servicios Amed Quilpué S.A.

PART 1 - ORGANIZATIONAL CHART

Notes

All legal entities on the Organization Chart are Corporations unless otherwise indicated.

- (260) The remaining 0.1% is owned by Laboratorios Médicos Amed Quilpué S.A.
- (261) The remaining 50% is owned by Gorki Osorio Vargas (25%) and Danilo Valderrama Torrealba (25%).
- (262) The remaining 0.1% is owned by Simón Sacks Link.
- (263) The remaining 15.5% is owned by third pary shareholders.
- (264) The remaining 6,66% is owned by Centromed Quilpué S.A.
- (265) The remaining 0.000065% is owned by Clínica Dávila y Servicios Médicos S.A.
- (266) The remaining 0.0001% is owned by Banmédica S.A.
- (267) The remaining 1% is owned by Saden S.A.
- (268) The remaining 0.0001% is owned by Banmédica S.A.
- (269) The remaining 1% is owned by Saden S.A.
- (270) The remaining 0.0001% is owned by Banmédica S.A.
- (271) The remaining 1% is owned by Saden S.A.
- (272) Inmobiliaria Megapog S.A owns 1 share (0,0000%)
- (273) The remaining 7.62% is owned by Banmédica Colombia S.A. (7.619%),
 - Juan Guillermo Ruiz (0.000142%) and Servicios Legales Corporativos Ltda. (0.000142%).
- (274) No information of the minority shareholder(s) has been provided.
- (275) No information of the minority shareholder(s) has been provided.
- (276) No information of the minority shareholder(s) has been provided.
- (277) No information of the minority shareholder(s) has been provided.
- (278) The other shareholder, with the other 50% is El Pacífico-Peruano Suiza Compañía de Seguros y Reaseguros S.A., part of the Credicorp Group
- (279) No information of the minority shareholder(s) has been provided.
- (280) No information of the minority shareholder(s) has been provided.
- (281) No information of the minority shareholder(s) has been provided.
- (282) No information of the minority shareholder(s) has been provided.
- (283) No information of the minority shareholder(s) has been provided.
- (284) No information of the minority shareholder(s) has been provided.
- (285) No information of the minority shareholder(s) has been provided.
- (286) The remaining 0.0001% is owned by Clínica Dávila y Servicios Médicos S.A.
- (287) The remaining 0.00004% is owned by Saden S.A.
- (288) The remaining 0.00004% is owned by Saden S.A.
- (289) The remaining 0.0017% is owned by Saden S.A.
- (290) The remaining 0.0001% is owned by Saden S.A.
- (291) The remaining 0.08% is owned by Clínica Dávila y Servicios Médicos S.A. (292) TBD
- (293) No information of the other shareholder(s) has been provided.
- (294) The remaining 0.3% is owned by Inmobiliaria Apoquindo 3001 S.A.

(294) Inmobiliaria Megapoq S.A owns 1 share (0,0000%) (295) The remaining 0.0001% is owned by Saden S.A. (296) The remaining 0.0008% is owned by Vida Tres Internacional S.A. (297) The remaining 0.01% is owned by Saden S.A. (298) Currently undergoing a liquidation procedure (299) No information of the other shareholder(s) has been provided (300) No information of the other shareholder(s) has been provided (301) Banmédica S.A. owns 9.67% and Promotora del Country S.A. (Colombia) owns 0.23%. This Patrimony has two business units (Conuntry and Hill). (302) The remaining 49.2% is owned by third party shareholders. (303) The remaining 49% is owned by multiple sources. (304) The remaining 49% is owned by multiple sources (305) The remaining 49% is owned by multiple sources (306) The remaining 49% is owned by multiple sources (307) The remaining 50% is owned by multiple sources. (308) The remaining 33% is owned by multiple sources. (309) The remaining 44.64% is owned by multiple sources.

	2 Group Name	3 NAIC Company Code 	4 5 ID Feder RSSI 98-1308130		7 Name of Securities Exchange if Publicly Traded (U.S. or International)	Names of Parent, Subsidiaries Or Affiliates 1070715 B.C. Unlimited Liability Company 310 Canyon Medical, LLC 5995 Minnetonka, LLC ABCO India Private Limited ABCO India Private Limited ABCO International Holdings, LLC ACN Group IPA of New York, Inc. ACN Group of California, Inc. Administradora Country S.A. Administradora Médica Centromed S.A. Advanced Pharma, Inc. Advanced Pharma, Inc. Advanced Curgical Hospital, LLC Advance Vargical Hospital, LLC Advance Vargical Hospital, LLC	9 Domi- ciliary Loca- tion DE. 	10 Relation- ship to Reporting Entity 	Directly Controlled by (Name of Entity/Person) OptumRx Group Holdings, Inc. Monarch Management Services, Inc. UnitedHeal thcare Insurance Company ABCO International Holdings, LLC The Advisory Board Company The Advisory Board Company OptumHeal th Care Solutions, LLC Banmédica Internacional SpA Banmédica S.A. Apothecary Holdings, Inc. SCA Southwestern PA, LLC	12 Type of Control (Ownership, Board, Management, Attorney-in-Fact, Influence, Other) Ownership.	100.000 100.000 99.000 100.000 100.000 100.000 50.000 74.250 100.000	En UnitedHealt UnitedHealt UnitedHealt UnitedHealt UnitedHealt UnitedHealt UnitedHealt UnitedHealt UnitedHealt	14 timate Controlling tity(ies)/Person(s) th Group Incorporated th Group Incorporated	15 Is an SCA Filing Re- quired? (Y/N)	16 *
Codė	Group Name	Company Code 	Number RSSI 98–1308130	CIK	Exchange if Publicly Traded (U.S. or	Parent, Subsidiaries Or Affiliates 1070715 B.C. Unlimited Liability Company 310 Canyon Medical, LLC	ciliary Loca- tion CANCA INDINDIND INDDE INVCA COLCOL CHTX.	ship to Reporting Entity NIA NIA NIA NIA NIA NIA NIA NIA NIA NIA	(Name of Entity/Person) OptumRx Group Holdings, Inc. Monarch Management Services, Inc. UnitedHealthcare Insurance Company ABCO International Holdings, LLC. The Advisory Board Company OptumHealth Care Solutions, LLC. DeptumHealth Care Solutions, LLC. Banmédica Internacional SpA Banmédica S.A. Vidaintegra S.A. Apothecary Holdings, Inc.	of Control (Ownership, Board, Management, Attorney-in-Fact, Influence, Other) Ownership. Ownership. Ownership. Ownership. Ownership. Ownership. Ownership. Ownership. Ownership. Ownership. Ownership. Ownership. Ownership.	Control is Owner- ship Provide Percen- tage 100.000 100.000 100.000 100.000 100.000 50.000 50.000 74.250 100.000	En UnitedHealt UnitedHealt UnitedHealt UnitedHealt UnitedHealt UnitedHealt UnitedHealt UnitedHealt UnitedHealt	tity(ies)/Person(s) th Group Incorporated th Group Incorporated	SCA Filing Re- quired?	*
Codė	Group Name	Company Code 	Number RSSI 98–1308130	CIK	Exchange if Publicly Traded (U.S. or	Parent, Subsidiaries Or Affiliates 1070715 B.C. Unlimited Liability Company 310 Canyon Medical, LLC	ciliary Loca- tion CANCA INDINDIND INDDE INVCA COLCOL CHTX.	ship to Reporting Entity NIA NIA NIA NIA NIA NIA NIA NIA NIA NIA	(Name of Entity/Person) OptumRx Group Holdings, Inc. Monarch Management Services, Inc. UnitedHealthcare Insurance Company ABCO International Holdings, LLC. The Advisory Board Company OptumHealth Care Solutions, LLC. DeptumHealth Care Solutions, LLC. Banmédica Internacional SpA Banmédica S.A. Vidaintegra S.A. Apothecary Holdings, Inc.	(Ownership, Board, Management, Attorney-in-Fact, Influence, Other) Ownership. Ownership. Ownership. Ownership. Ownership. Ownership. Ownership. Ownership. Ownership. Ownership. Ownership. Ownership. Ownership. Ownership.	is Owner- ship Provide Percen- tage 100.000 100.000 99.000 100.000 100.000 50.000 50.000 74.250 100.000	En UnitedHealt UnitedHealt UnitedHealt UnitedHealt UnitedHealt UnitedHealt UnitedHealt UnitedHealt UnitedHealt	tity(ies)/Person(s) th Group Incorporated th Group Incorporated	SCA Filing Re- quired?	*
Codė	Group Name	Company Code 	Number RSSI 98–1308130	CIK	Exchange if Publicly Traded (U.S. or	Parent, Subsidiaries Or Affiliates 1070715 B.C. Unlimited Liability Company 310 Canyon Medical, LLC	ciliary Loca- tion CANCA INDINDIND INDDE INVCA CACOL CHTX.	ship to Reporting Entity NIA NIA NIA NIA NIA NIA NIA NIA NIA NIA	(Name of Entity/Person) OptumRx Group Holdings, Inc. Monarch Management Services, Inc. UnitedHealthcare Insurance Company ABCO International Holdings, LLC. The Advisory Board Company OptumHealth Care Solutions, LLC. DeptumHealth Care Solutions, LLC. Banmédica Internacional SpA Banmédica S.A. Vidaintegra S.A. Apothecary Holdings, Inc.	(Ownership, Board, Management, Attorney-in-Fact, Influence, Other) Ownership. Ownership. Ownership. Ownership. Ownership. Ownership. Ownership. Ownership. Ownership. Ownership. Ownership. Ownership. Ownership. Ownership.	is Owner- ship Provide Percen- tage 100.000 100.000 99.000 100.000 100.000 50.000 50.000 74.250 100.000	En UnitedHealt UnitedHealt UnitedHealt UnitedHealt UnitedHealt UnitedHealt UnitedHealt UnitedHealt UnitedHealt	tity(ies)/Person(s) th Group Incorporated th Group Incorporated	SCA Filing Re- quired?	*
Codė	Group Name	Company Code 	Number RSSI 98–1308130	CIK	Exchange if Publicly Traded (U.S. or	Parent, Subsidiaries Or Affiliates 1070715 B.C. Unlimited Liability Company 310 Canyon Medical, LLC	ciliary Loca- tion CANCA INDINDIND INDDE INVCA CACOL CHTX.	ship to Reporting Entity NIA NIA NIA NIA NIA NIA NIA NIA NIA NIA	(Name of Entity/Person) OptumRx Group Holdings, Inc. Monarch Management Services, Inc. UnitedHealthcare Insurance Company ABCO International Holdings, LLC. The Advisory Board Company OptumHealth Care Solutions, LLC. DeptumHealth Care Solutions, LLC. Banmédica Internacional SpA Banmédica S.A. Vidaintegra S.A. Apothecary Holdings, Inc.	Board, Management, Attorney-in-Fact, Influence, Other) Ownership. Ownership. Ownership. Ownership. Ownership. Ownership. Ownership. Ownership. Ownership. Ownership. Ownership. Ownership.	Owner- ship Provide Percen- tage 100.000 100.000 99.000 100.000 100.000 50.000 50.000 74.250 100.000	En UnitedHealt UnitedHealt UnitedHealt UnitedHealt UnitedHealt UnitedHealt UnitedHealt UnitedHealt UnitedHealt	tity(ies)/Person(s) th Group Incorporated th Group Incorporated	SCA Filing Re- quired?	*
Codė	Group Name	Company Code 	Number RSSI 98–1308130	CIK	Exchange if Publicly Traded (U.S. or	Parent, Subsidiaries Or Affiliates 1070715 B.C. Unlimited Liability Company 310 Canyon Medical, LLC	ciliary Loca- tion CANCA INDINDIND INDDE INVCA CACOL CHTX.	ship to Reporting Entity NIA NIA NIA NIA NIA NIA NIA NIA NIA NIA	(Name of Entity/Person) OptumRx Group Holdings, Inc. Monarch Management Services, Inc. UnitedHealthcare Insurance Company ABCO International Holdings, LLC. The Advisory Board Company OptumHealth Care Solutions, LLC. DeptumHealth Care Solutions, LLC. Banmédica Internacional SpA Banmédica S.A. Vidaintegra S.A. Apothecary Holdings, Inc.	Management, Attorney-in-Fact, Influence, Other) Ownership. Ownership. Ownership. Ownership. Ownership. Ownership. Ownership. Ownership. Ownership. Ownership. Ownership. Ownership.	ship Provide Percen- tage 100.000 100.000 99.000 100.000 100.000 50.000 50.000 74.250 100.000	En UnitedHealt UnitedHealt UnitedHealt UnitedHealt UnitedHealt UnitedHealt UnitedHealt UnitedHealt UnitedHealt	tity(ies)/Person(s) th Group Incorporated th Group Incorporated	Filing Re- quired?	*
Codė	Group Name	Company Code 	Number RSSI 98–1308130	CIK	if Publicly Traded (U.S. or	Parent, Subsidiaries Or Affiliates 1070715 B.C. Unlimited Liability Company 310 Canyon Medical, LLC	ciliary Loca- tion CANCA INDINDIND INDDE INVCA CACOL CHTX.	to Reporting Entity NIANIA NIA NIA NIA NIA NIA NIA NIA NIA NIA NIA NIA	(Name of Entity/Person) OptumRx Group Holdings, Inc. Monarch Management Services, Inc. UnitedHealthcare Insurance Company ABCO International Holdings, LLC. The Advisory Board Company OptumHealth Care Solutions, LLC. DeptumHealth Care Solutions, LLC. Banmédica Internacional SpA Banmédica S.A. Vidaintegra S.A. Apothecary Holdings, Inc.	Attorney-in-Fact, Influence, Other) Ownership. Ownership. Ownership. Ownership. Ownership. Ownership. Ownership. Ownership. Ownership. Ownership. Ownership. Ownership.	Provide Percen- tage 100.000 99.000 100.000 100.000 100.000 50.000 50.000 74.250 100.000	En UnitedHealt UnitedHealt UnitedHealt UnitedHealt UnitedHealt UnitedHealt UnitedHealt UnitedHealt UnitedHealt	tity(ies)/Person(s) th Group Incorporated th Group Incorporated	Re- quired?	*
Codė	Group Name	Company Code 	Number RSSI 98–1308130	CIK	(U.Ś. or	Parent, Subsidiaries Or Affiliates 1070715 B.C. Unlimited Liability Company 310 Canyon Medical, LLC	Loca- tion CAN CA IND IND IND NY CA COL COL CHL	Reporting Entity NIA NIA	(Name of Entity/Person) OptumRx Group Holdings, Inc. Monarch Management Services, Inc. UnitedHealthcare Insurance Company ABCO International Holdings, LLC. The Advisory Board Company OptumHealth Care Solutions, LLC. DeptumHealth Care Solutions, LLC. Banmédica Internacional SpA Banmédica S.A. Vidaintegra S.A. Apothecary Holdings, Inc.	Influence, Other) Ownership.	Percen- tage 100.000 100.000 99.000 100.000 100.000 100.000 50.000 50.000 74.250 100.000	En UnitedHealt UnitedHealt UnitedHealt UnitedHealt UnitedHealt UnitedHealt UnitedHealt UnitedHealt UnitedHealt	tity(ies)/Person(s) th Group Incorporated th Group Incorporated	quired?	*
Codė	Group Name	Code 00000	Number RSSI 98–1308130	CIK		Or Affiliates 1070715 B.C. Unlimited Liability Company 310 Canyon Medical, LLC	tion CAN DE IND IND DE NY CA COL COL COL CHL 	Éntity NIA NIA NIA NIA NIA NIA NIA NIA NIA NIA	(Name of Entity/Person) OptumRx Group Holdings, Inc. Monarch Management Services, Inc. UnitedHealthcare Insurance Company ABCO International Holdings, LLC. The Advisory Board Company OptumHealth Care Solutions, LLC. DeptumHealth Care Solutions, LLC. Banmédica Internacional SpA Banmédica S.A. Vidaintegra S.A. Apothecary Holdings, Inc.	Other) Ownership.	tage 100.000 100.000 99.000 1.0000 100.000 100.000 100.000 50.000 50.000 74.250 100.000	En UnitedHealt UnitedHealt UnitedHealt UnitedHealt UnitedHealt UnitedHealt UnitedHealt UnitedHealt UnitedHealt	tity(ies)/Person(s) th Group Incorporated th Group Incorporated		*
	Group Name		98-1308130		International)	1070715 B.C. Unlimited Liability Company 310 Canyon Medical, LLC 5995 Minnetonka, LLC ABCO India Private Limited ABCO India Private Limited ABCO India Private Limited ACN Group IPA of New York, Inc. ACN Group of California, Inc. Administradora Clínica La Colina S.A.S. Administradora Médica Centromed S.A. Advanced Pharma, Inc. Advanced Surgical Hospital, LLC Advocate Condell Ambulatory Surgery Center, LLC		NIA NIA NIA NIA NIA NIA IA NIA NIA NIA NIA	OptumRx Group Holdings, Inc. Monarch Management Services, Inc. UnitedHealthcare Insurance Company ABCO International Holdings, LLC The Advisory Board Company OptumHealth Care Solutions, LLC OptumHealth Care Solutions, LLC Banmédica Internacional SpA Banmédica S.A. Vidaintegra K.A.	Ownership	100.000 100.000 100.000 99.000 1.000 100.000 100.000 50.000 74.250 100.000	UnitedHealt UnitedHealt UnitedHealt UnitedHealt UnitedHealt UnitedHealt UnitedHealt UnitedHealt UnitedHealt UnitedHealt	th Group Incorporated th Group Incorporated	(Y/N) 	*
			27-2624551			310 Canyon Medical, LLC 5995 Minnetonka, LLC ABCO India Private Limited ABCO India Private Limited ABCO India Private Limited ABCO International Holdings, LLC ACN Group IPA of New York, Inc. ACN Group of California, Inc. Administradora Clínica La Colina S.A.S. Administradora Médica Centromed S.A. Advanced Pharma, Inc. Advanced Surgical Hospital, LLC Advacate Condell Ambulatory Surgery Center, LLC		NI A NI A NI A NI A NI A I A NI A NI A NI A NI A	Monarch Management Services, Inc. UnitedHealthcare Insurance Company ABCO International Holdings, LLC The Advisory Board Company The Advisory Board Company OptumHealth Care Solutions, LLC OptumHealth Care Solutions, LLC Banmédica Internacional SpA Banmédica S.A. Vidaintegra S.A. Apothecary Holdings, Inc.	Ownership	100.000 100.000 99.000 100.000 100.000 100.000 50.000 74.250 100.000	UnitedHealt UnitedHealt UnitedHealt UnitedHealt UnitedHealt UnitedHealt UnitedHealt UnitedHealt UnitedHealt	th Group Incorporated th Group Incorporated		·······
			27-2624551			310 Canyon Medical, LLC 5995 Minnetonka, LLC ABCO India Private Limited ABCO India Private Limited ABCO India Private Limited ABCO International Holdings, LLC ACN Group IPA of New York, Inc. ACN Group of California, Inc. Administradora Clínica La Colina S.A.S. Administradora Médica Centromed S.A. Advanced Pharma, Inc. Advanced Surgical Hospital, LLC Advacate Condell Ambulatory Surgery Center, LLC		NIA NIA NIA NIA NIA NIA NIA NIA NIA	Monarch Management Services, Inc. UnitedHealthcare Insurance Company ABCO International Holdings, LLC The Advisory Board Company The Advisory Board Company OptumHealth Care Solutions, LLC OptumHealth Care Solutions, LLC Banmédica Internacional SpA Banmédica S.A. Vidaintegra S.A. Apothecary Holdings, Inc.	Ownership	100.000 100.000 99.000 100.000 100.000 100.000 50.000 74.250 100.000	UnitedHealt UnitedHealt UnitedHealt UnitedHealt UnitedHealt UnitedHealt UnitedHealt UnitedHealt UnitedHealt	th Group Incorporated th Group Incorporated		
			35-2607738			5995 Minnetonka, LLC ABCO India Private Limited ACN Group IPA of New York, Inc. ACN Group of California, Inc. Administradora Clínica La Colina S.A.S. Administradora Médica Centromed S.A. Advanced Pharma, Inc. Advacate Condell Ambulatory Surgery Center, LLC		NIA NIA NIA NIA NIA NIA NIA NIA NIA	UnitedHealthcare Insurance Company ABCO International Holdings, LLC The Advisory Board Company OptumHealth Care Solutions, LLC OptumHealth Care Solutions, LLC Banmédica Internacional SpA Banmédica S.A Vidaintegra S.A. Apothecary Holdings, Inc	Ownership	100.000 99.000 100.000 100.000 50.000 50.000 74.250 100.000	UnitedHealt UnitedHealt UnitedHealt UnitedHealt UnitedHealt UnitedHealt UnitedHealt UnitedHealt UnitedHealt	th Group Incorporated th Group Incorporated th Group Incorporated th Group Incorporated th Group Incorporated th Group Incorporated th Group Incorporated		
			98-1401978			ABCO India Private Limited ABCO India Private Limited ABCO International Holdings, LLC ACN Group IPA of New York, Inc. ACM Group of California, Inc. Administradora Clínica La Colina S.A.S. Administradora Médica Centromed S.A. Advanced Pharma, Inc. Advanced Surgical Hospital, LLC Advocate Condell Ambulatory Surgery Center, LLC		NIA NIA NIA NIA IA NIA NIA NIA NIA	ABCO International Holdings, LLC	Ownership	99.000 1.000 100.000 100.000 50.000 50.000 74.250 100.000	UnitedHealt UnitedHealt UnitedHealt UnitedHealt UnitedHealt UnitedHealt UnitedHealt UnitedHealt	th Group Incorporated th Group Incorporated th Group Incorporated th Group Incorporated th Group Incorporated th Group Incorporated		
			98-1401978			ABCO India Private Limited ABCO International Holdings, LLC ACN Group IPA of New York, Inc. ACN Group of California, Inc. Administradora Clínica La Colina S.A.S. Administradora Médica Centromed S.A. Advanced Pharma, Inc. Advanced Surgical Hospital, LLC Advocate Condell Ambulatory Surgery Center, LLC		NIA NIA IA NIA NIA NIA	The Advisory Board Company The Advisory Board Company OptumHealth Care Solutions, LLC Banmédica Internacional SpA Banmédica S.A. Vidaintegra S.A. Apothecary Holdings, Inc.	Ownership		UnitedHealt UnitedHealt UnitedHealt UnitedHealt UnitedHealt UnitedHealt UnitedHealt	th Group Incorporated th Group Incorporated th Group Incorporated th Group Incorporated th Group Incorporated		1
			41-1913523			ABCO International Holdings, LLC ACN Group IPA of New York, Inc ACN Group of California, Inc Administradora Clínica La Colina S.A.S Administradora Country S.A. Administradora Médica Centromed S.A. Advanced Pharma, Inc. Advanced Pharma, Inc. Advacet Condell Ambulatory Surgery Center, LLC	DE NY CA COL COL CHL TX	NIA NIA NIA NIA NIA NIA NIA	The Advisory Board Company OptumHealth Care Solutions, LLC Danmédica Internacional SpA Banmédica S.A. Vidaintegra S.A. Apothecary Holdings, Inc.	Ownership	100.000 100.000 50.000 50.000 74.250 100.000	UnitedHealt UnitedHealt UnitedHealt UnitedHealt UnitedHealt UnitedHealt	th Group Incorporated th Group Incorporated th Group Incorporated th Group Incorporated th Group Incorporated		 1
			27-0015861 20-2598653 26-4093335 47-5337115 36-4437931			ACN Group IPA of New York, Inc. ACN Group of California, Inc. Administradora Culínica La Colina S.A.S. Administradora Country S.A. Administradora Médica Centromed S.A. Advanced Pharma, Inc. Advanced Surgical Hospital, LLC Advocate Condell Ambulatory Surgery Center, LLC		NIA IA NIA NIA NIA NIA	OptumHealth Care Solutions, LLC OptumHealth Care Solutions, LLC Banmédica Internacional SpA Banmédica S.A. Vidaintegra S.A. Apothecary Holdings, Inc.	Ownership	100.000 100.000 50.000 74.250 100.000	UnitedHealt UnitedHealt UnitedHealt UnitedHealt UnitedHealt	th Group Incorporatedth Group Incorporatedth Group Incorporatedth Group Incorporated		 1
			27-0015861 20-2598653 26-4093335 47-5337115 36-4437931			ACN Group of California, Inc. Administradora Clínica La Colina S.A.S. Administradora Country S.A. Administradora Médica Centromed S.A. Advanced Pharma, Inc. Advanced Surgical Hospital, LLC Advocate Condell Ambulatory Surgery Center, LLC	CA COL COL COL CHL TX	IA NIA NIA NIA NIA	OptumHealth Care Solutions, LLC Banmédica Internacional SpA Banmédica S.A. Vidaintegra S.A. Apothecary Holdings, Inc.	Ownership. Ownership. Ownership. Ownership. Ownership.		UnitedHealt UnitedHealt UnitedHealt UnitedHealt	th Group Incorporated th Group Incorporated th Group Incorporated		1
			20-2598653		· · · · · · · · · · · · · · · · · · ·	Administradora Clínica La Colina S.A.S Administradora Country S.A Administradora Médica Centromed S.A Advanced Pharma, Inc Advanced Pharma, Inc Advanced Surgical Hospital, LLC Advocate Condell Ambulatory Surgery Center, LLC	COL COL CHL TX	NIA NIA NIA NIA	Banmédica Internacional SpA Banmédica S.A. Vidaintegra S.A. Apothecary Holdings, Inc.	Ownership Ownership Ownership Ownership	50.000 50.000 74.250 100.000	UnitedHealt UnitedHealt UnitedHealt	th Group Incorporated th Group Incorporated		1
			26-4093335 47-5337115 36-4437931		· · · · · · · · · · · · · · · · · · ·	Administradora Country S.A	COL CHL TX	NIA NIA NIA	Banmédica S.A. Vidaintegra S.A. Apothecary Holdings, Inc.	Ownership Ownership Ownership		UnitedHealt UnitedHealt	th Group Incorporated		
			26-4093335 47-5337115 36-4437931			Administradora Médica Centromed S.A. Advanced Pharma, Inc. Advanced Surgical Hospital, LLC Advocate Condell Ambulatory Surgery Center, LLC	<u>CHL</u>	NIA	Vidaintegra S.A Apothecary Holdings, Inc	Ownership Ownership	74.250 100.000	UnitedHealt			
		00000 00000 00000 00000 00000 00000	26-4093335 47-5337115 36-4437931			Advanced Pharma, Inc. Advanced Surgical Hospital, LLC Advocate Condell Ambulatory Surgery Center, LLC	TX	NIA	Apothecary Holdings, Inc	Ownership					
		۰۰۰۰۰ ۵۰۵۵۵ میلید ۵۰۰۰۰ ۵۰۵۵۵ میلید ۱۰۰۰۰ ۵۰۵۵۵ میلید ۱۰۰۰۰ ۵۰۵۵۵ میلید ۱۰۰۰۰ ۵۰۵۵۵ میلید	26-4093335 47-5337115 36-4437931	·····		Advanced Surgical Hospital, LLC Advocate Condell Ambulatory Surgery Center, LLC									2
		00000 00000 00000 00000 	47-5337115	····· ······		Advocate Condell Ambulatory Surgery Center, LLC	PA	NIA	SUA SOUTHWESTERN PA, LLC	Uwnersnip			th Group Incorporated		
			36-4437931			LLC					1	UnitedHealt	th Group Incorporated		2
			36-4437931								1				
		00000 00000					·· ··· I I	NI A	Advocate-SCA Partners, LLC	Ownership		UnitedHealt	th Group Incorporated		2
		00000 00000				Advocate Sherman Ambulatory Surgery Center,									
		00000				LLC	I L	NI A	Advocate-SCA Partners, LLC	Ownership	100.000	UnitedHealt	th Group Incorporated		
		00000		1		Advocate Southwest Ambulatory Surgery Center	r,								
		00000	17 1010107			LLC	I L	NI A	Advocate-SCA Partners, LLC	Ownership		UnitedHealt	th Group Incorporated		
			47-4012497			Advocate-SCA Partners, LLC	DE	NIA	SCA-III inois, LLC	Ownership		UnitedHealt	th Group Incorporated		2
			45-4171713			AHN Accountable Care Organization, LLC	IN	NI A	AHN Target Holdings, LLC	Ownership	100.000	UnitedHealt	th Group Incorporated		
		00000	35-2109566			AHN Central Services, LLC	IN	NIA	AHN Target Holdings, LLC	Ownership		UnitedHealt	th Group Incorporated		
		00000	35-2582899			AHN Target Holdings, LLC	DE	NI A	Collaborative Care Holdings, LLC	Ownership		UnitedHealt	th Group Incorporated		
			92-0080881			Alaska Surgery Center, Inc.		NIA	SC Affiliates, LLC	Ownership.		UnitedHealt	th Group Incorporated		
						Aliansalud Entidad Promotora de Salud S.A	COL	NI A	Banmédica S.A.	Ownership		UnitedHealt	th Group Incorporated		1
	Health Group Incorporated		35-1665915			All Savers Insurance Company	IN	IA	Golden Rule Financial Corporation	Ownership			th Group Incorporated		
0707 United						All Savers Life Insurance Company of									
	Health Group Incorporated	73130	35-1744596			California	CA	IA	Golden Rule Financial Corporation	Ownership		UnitedHealt	th Group Incorporated		
			27-1367127			Alliance Surgical Center, LLC	FL	NIA	SCA-Alliance. LLC	Ownership			th Group Incorporated		
		00000	63-1231942			Aloha Surgical Center, LLC	TN		Surgery Center of Maui, LLC	Ownership			th Group Incorporated		2
			65-1095227			Ambient Healthcare. Inc.		NIA	Ambient Holdings, Inc.	Ownership			th Group Incorporated		
1		00000	45-2161438			Ambient Holdings, Inc.	DE	NIA	BriovaRx Infusion Services. Inc.	Ownership			th Group Incorporated		
						Ambulatory Surgery Center of Mt. Pleasant,			birtovanx initiaston oct vices, nic.	owner amp		onnicundari			
			82-3162859			LLC	SC	NIA	SCA-South Carolina, LLC	Ownership	100.000	UnitedHealt	th Group Incorporated		
			02 0102000			American Health Network of Indiana Care		NI A	our oudth valutina, LLU	0mi0i 311 p		Uneall	an oroup moorporated		+
			45-4770582	1		Organization, LLC		NIA	AHN Target Holdings, LLC	Ownership	100.000	United Healt	th Group Incorporated		1
								NIA NIA							+
0707			35-1930805			American Health Network of Indiana II, LLC .	IN		AHN Target Holdings, LLC	Ownership			th Group Incorporated		
United	Health Group Incorporated		35-2108729		-	American Health Network of Indiana, LLC	IN	IA	AHN Target Holdings, LLC	Ownership	100.000	UnitedHealt	th Group Incorporated		+
		00000	45 4400400	1		American Health Network of Ohio Care					400,000				1
		00000	45-4132160			Organization, LLC	0H	NI A	AHN Target Holdings, LLC	Ownership			th Group Incorporated		+
		00000	31-1424956			American Health Network of Ohio II, LLC	0H	NIA	AHN Target Holdings, LLC	Ownership			th Group Incorporated		
		00000	31-1424957			American Health Network of Ohio, LLC	OH		AHN Target Holdings, LLC	Ownership			th Group Incorporated		
		00000	54-1743136	0001122263		AmeriChoice Corporation	DE	NIA	UnitedHealth Group Incorporated	Ownership			th Group Incorporated		
		00000	54-1743141			AmeriChoice Health Services, Inc.	DE	NI A	AmeriChoice Corporation	Ownership			th Group Incorporated		·
0707 UnitedH	Health Group Incorporated	95497	22-3368602			AmeriChoice of New Jersey, Inc	NJ	IA	AmeriChoice Corporation	Ownership	100.000	UnitedHealt	th Group Incorporated		
				1					Amil Assistência Médica Internacional S.A.						1
		00000	98-1108620			Amico Saúde Ltda	BRA	NIA		Ownership		UnitedHealt	th Group Incorporated		
				1					Cemed Care - Empresa de Atendimento Clínico			1			1
		00000	98-1108620			Amico Saúde Ltda.	BRA	NIA	Geral Ltda.	Ownership	1.072	UnitedHealt	th Group Incorporated		
				1					Polar II Fundo de Investimento em			1			1
			I	0001447698		Amil Assistência Médica Internacional S.A	BRA	NIA	Participações Multiestrategia	Ownership		UnitedHealt	th Group Incorporated		
									Esho — Empresa de Serviços Hospitalares						
		00000		1		Amil Clinical Research Participações Ltda.	BRA	NIA		Ownership		UnitedHealt			

1	2	3	4	5	6	7	8	9	10	11	12	13	14	15	16
											Type	lf			
											of Control	Control			
											(Ownership,	is		ls an	
						Name of Securities			Relation-		Board,	Owner-		SCA	
						Exchange		Domi-	ship		Management,	ship		Filing	
		NAIC				if Publicly Traded	Names of	ciliary	to		Attorney-in-Fact,	Provide		Re-	
0		-	10	F											
Group		Company	ID	Federal		(U.S. or	Parent, Subsidiaries	Loca-	Reporting	Directly Controlled by	Influence,	Percen-	Ultimate Controlling	quired?	()
Code	Group Name	Code	Number	RSSD	CIK	International)	Or Affiliates	tion	Entity	(Name of Entity/Person)	Other)	tage	Entity(ies)/Person(s)	(Y/N)	*
										Cemed Care - Empresa de Atendimento Clínico					
			98-1109085				Amil Clinical Research Participações Ltda	BRA	NIA	Geral Ltda.	Ownership	0.050	UnitedHealth Group Incorporated		
										Amil Assistência Médica Internacional S.A.					
			98-1138212				AMIL International	LUX	NIA	Amiti Assistencia medica internacional S.A.	Ownership	100.000	UnitedHealth Group Incorporated		
									NIA						
		00000					Análisis Clínicos ML S.A.C	PER		Pacífico S.A. Entidad Prestadora de Salud _	Ownership	99.990	UnitedHealth Group Incorporated		1
		00000			0001463788		Antelope Valley Surgery Center, L.P	CA	NI A	NSC Lancaster, LLC	Ownership		UnitedHealth Group Incorporated		
							Apothecary Holdings, Inc.	DE	NIA	OptumRx Holdings, LLC	Ownership	100.000	UnitedHealth Group Incorporated		
			86-0960334				Apothecary Shop of Phoenix, Inc.	AZ	NI A	Apothecary Holdings, Inc.	Ownership		UnitedHealth Group Incorporated		
		00000	27-2068687				AppleCare Medical Management, LLC	DE	NIA	Collaborative Care Holdings, LLC	Ownership	100.000	UnitedHealth Group Incorporated		
							APS — Assistência Personalizada à Saúde Ltda.								
								BRA	NIA	Santa Helena Assistência Médica S.A.	Ownership	99.990	UnitedHealth Group Incorporated		
								pnA	NIA		ownership		Unitedhearth Group Incorporated		
							APS — Assistência Personalizada à Saúde Ltda.			Amil Assistência Médica Internacional S.A.					
		00000						BRA	NI A		Ownership		UnitedHealth Group Incorporated		
			98-1399975				Aquitania Chilean Holding SpA	CHL	NIA	Bordeaux UK Holdings II Limited	Ownership		UnitedHealth Group Incorporated		
							Aquitania Holding SpA	CHL	NI A	Bordeaux UK Holdings II Limited	Ownership	100.000	UnitedHealth Group Incorporated		
			46-4843100				Arise Physician Group	TX.	NIA	SCA Austin Holdings, LLC	Ownership.	100.000	UnitedHealth Group Incorporated		
			86-0813232				Arizona Physicians IPA, Inc.	AZ	IA	UnitedHealthcare. Inc.	Ownership		UnitedHealth Group Incorporated		
									NIA	SunSurgery, LLC	Ownership	100.000			
							ASC Connecticut Holdings, LLC						UnitedHealth Group Incorporated		
		00000	46-3907136				ASC Holdings of New Jersey, LLC	NJ	NI A	SC Affiliates, LLC	Ownership		UnitedHealth Group Incorporated		
			95-4348431				ASC Network, LLC	DE	NI A	Surgical Care Affiliates, LLC	Ownership		UnitedHealth Group Incorporated		
		00000	90-0369702				ASI Global, LLC	TX	NI A	FrontierMEDEX, Inc.	Ownership		UnitedHealth Group Incorporated		
			26-3878957				AssuranceRx, LLC	AL	NIA	BriovaRx, LLC	Ownership	100.000	UnitedHealth Group Incorporated		
			45-4014891				Athens ASC Holdings, LLC	GA.	NIA	SCA Athens. LLC	Ownership	58,420	UnitedHealth Group Incorporated		2
			47-0990056		0001529111		Audax Health Solutions, LLC	DE	NIA	Rally Health, Inc.	Ownership	100.000	UnitedHealth Group Incorporated		
			58-2028767		0001323111				NIA						
		00000					Austin Center for Outpatient Surgery, L.P	GA		SHC Austin, Inc.	Ownership		UnitedHealth Group Incorporated	,	
			. 27-2869469				Avella of Austin, Inc	AZ	NI A	Apothecary Holdings, Inc	Ownership		UnitedHealth Group Incorporated		
		00000	14-1971726				Avella of Columbus, Inc	AZ	NI A	Apothecary Holdings, Inc	Ownership		UnitedHealth Group Incorporated		
			13-4318552				Avella of Deer Valley, Inc	AZ	NIA	Apothecary Holdings, Inc.	Ownership	100.000	UnitedHealth Group Incorporated		
			45-5239373				Avella of Denver, Inc.		NIA	Apothecary Holdings, Inc	Ownership		UnitedHealth Group Incorporated		
			86-1044713				Avella of Gilbert, Inc.	AZ	NIA	Apothecary Holdings, Inc.	Ownership	100.000	UnitedHealth Group Incorporated		
			26-4241458				Avella of Las Vegas II, Inc.	AZ	NIA	Apothecary Holdings, Inc.	Ownership	100.000	UnitedHealth Group Incorporated		
			46-0609947				Avella of Orlando, Inc.		NIA	Apothecary Holdings, Inc.	Ownership	100.000	UnitedHealth Group Incorporated		
			26-0583808						NIA						
							Avella of Phoenix III, Inc.			Apothecary Holdings, Inc.	Ownership		UnitedHealth Group Incorporated		
			27-0121303				Avella of Sacramento, Inc.	CA	NI A	Apothecary Holdings, Inc.	Ownership	100.000	UnitedHealth Group Incorporated		
		00000					Avella of Scottsdale, Inc	AZ	NI A	Apothecary Holdings, Inc	Ownership		UnitedHealth Group Incorporated		
			27-1688911				Avella of St. Louis, Inc.	AZ	NI A	Apothecary Holdings, Inc.	Ownership	100.000	UnitedHealth Group Incorporated		
			36-4435924				Avella of Tampa, LLC	FL	NI A	Apothecary Holdings, Inc	Ownership.		UnitedHealth Group Incorporated		
			20-3253658				Avella of Tucson II, Inc.		NIA	Apothecary Holdings, Inc.	Ownership	100.000	UnitedHealth Group Incorporated		
			86-1044712				Avella of Tucson, Inc.		NIA	Apothecary Holdings, Inc.	Ownership	100.000	UnitedHealth Group Incorporated		
			35-2563332				Aveila Patient Access Program, Inc.	AZ	NIA	Apothecary Holdings, Inc.	Ownership	100.000	UnitedHealth Group Incorporated		
					0001055107									•	
		00000			0001355487		Aveta Inc.	DE	NI A	Collaborative Care Holdings, LLC	Ownership		UnitedHealth Group Incorporated		
		00000	30-0842394				AxelaCare Intermediate Holdings, LLC	DE	NI A	OptumRx, Inc	Ownership		UnitedHealth Group Incorporated		
		00000	61-1708598				AxelaCare, LLC	DE	NIA	AxelaCare Intermediate Holdings, LLC	Ownership		UnitedHealth Group Incorporated		
		00000	72-1097827				B.R.A.S.S. Partnership in Commendam	LA	NI A	Surgery Center Holding, LLC	Ownership		UnitedHealth Group Incorporated		
							Bakersfield Physicians Plaza Surgical Center.								
		00000	62-1601443	1			I P	TN	NIA	Bakersfield-SC, LLC	Ownership	96.000	UnitedHealth Group Incorporated		2
		00000	62-1601445				Bakersfield-SC. LLC	DE	NIA	SC Affiliates. LLC	Ownership	100.000	UnitedHealth Group Incorporated		1
								COL							
		00000					Banmédica Colombia SpA		NI A	Banmédica Internacional SpA	Ownership		UnitedHealth Group Incorporated	,	
		00000					Banmédica Internacional SpA	CHL	NI A	Banmédica S.A.	Ownership		UnitedHealth Group Incorporated		
		00000					Banmédica Internacional SpA	CHL	NI A	Saden S.A.	Ownership		UnitedHealth Group Incorporated		
							Banmédica S.A.	CHL	NIA	Bordeaux Holding SpA	Ownership		UnitedHealth Group Incorporated		
			47-4504390				Beach Surgical Holdings III, LLC	CA	NIA	Surgicare of La Veta, Inc.	Ownership	68.860	UnitedHealth Group Incorporated		
		00000	88-0267857				Behavioral Healthcare Options. Inc.	NV	NIA	Sierra Health Services. Inc.	Ownership	100.000	UnitedHealth Group Incorporated		1
							Bonavioral neartheare options, me.			ororra noartii oorviooo, nio.	omior on p		on touroarth droup moorporated	<u> </u>	

					1										
1	2	3	4	5	6	7	8	9	10	11	12	13	14	15	16
											Туре	lf			
											of Control	Control			
														la an	
											(Ownership,	is		ls an	
						Name of Securities			Relation-		Board,	Owner-		SCA	
						Exchange		Domi-	ship		Management,	ship		Filing	
		NAIC				if Publicly Traded	Names of	ciliary	to		Attorney-in-Fact,	Provide		Re-	
Group		Company	ID	Federal		(U.S. or	Parent, Subsidiaries	Loca-	Reporting	Directly Controlled by	Influence,	Percen-	Ultimate Controlling	auired?	>
Code	Group Name	Code	Number	RSSD	СІК	International)	Or Affiliates	tion	Entity	(Name of Entity/Person)	Other)		Entity(ies)/Person(s)	(Y/N)	
Code	Group Name	Code	Indumber	K99D	CIK	international)		lion	Enuty	(Name of Entity/Person)	Other)	tage	Entity(les)/Person(s)	(1/N)	
							Belleville Surgical Center, Ltd., an Illinois								
		00000	75-2196889				Limited Partnership	CA	NI A	Surgicare of Belleville, LLC	Ownership		UnitedHealth Group Incorporated		
		00000	63-0847380				Birmingham Outpatient Surgical Center, LLC	DE	NIA	Surgery Center Holding, LLC	Ownership		UnitedHealth Group Incorporated		
		00000	05-0359457				Blackstone Valley Surgicare GP, LLC	DE	NI A	Surgery Center Holding, LLC	Ownership		UnitedHealth Group Incorporated		
			27-2241593				Blue Ridge GP, LLC	NC	NIA	SCA-Blue Ridge, LLC	Ownership		UnitedHealth Group Incorporated		
			98-1396690				Bordeaux (Barbados) Holdings I, SRL	BRB	NIA	UnitedHealth Group International L.P.	Ownership	100.000	UnitedHealth Group Incorporated		
			98-1396559				Bordeaux (Barbados) Holdings II, SRL	BRB	NIA	Bordeaux (Barbados) Holdings I, SRL	Ownership	100.000	UnitedHealth Group Incorporated		
			98-1403634				Bordeaux (Barbados) Holdings III, SRL	BRB	NIA	Bordeaux (Barbados) Holdings II. SRL	Ownership	100.000	UnitedHealth Group Incorporated		
			98-1398490				Bordeaux Holding SpA	CHL	NIA	Aquitania Chilean Holding SpA	Ownership	100.000	UnitedHealth Group Incorporated		
			82-3147824				Bordeaux International Holdings, Inc.		NIA	UnitedHealth Group Incorporated	Ownership	100.000	UnitedHealth Group Incorporated		
			98-1390574				Bordeaux UK Holdings I Limited	GBR	NIA	Bordeaux International Holdings, Inc.	Ownership	100.000	UnitedHealth Group Incorporated		
												100.000			
			98-1391914				Bordeaux UK Holdings II Limited	GBR	NIA	Bordeaux UK Holdings Limited	Ownership		UnitedHealth Group Incorporated		
		0000Q	98-1389224				Bordeaux UK Holdings III Limited	GBR	NI A	Bordeaux UK Holdings II Limited	Ownership		UnitedHealth Group Incorporated		
										Amil Assistência Médica Internacional S.A.					
		00000	98-1112673				Bosque Medical Center Ltda	BRA	NI A		Ownership		UnitedHealth Group Incorporated		
										Esho — Empresa de Serviços Hospitalares					
		00000	98-1112673				Bosque Medical Center Ltda.	BRA	NI A	S.A	Ownership		UnitedHealth Group Incorporated		
			20-2387834		0001745139		Brandon Ambulatory Surgery Center, LLC	IN	NIA	SCA-Brandon, LLC	Ownership		UnitedHealth Group Incorporated		
			11-2997132				BriovaRx Infusion Services 100, Inc.	NY	NIA	BriovaRx Infusion Services, Inc.	Ownership	100.000	UnitedHealth Group Incorporated		
		00000	11-3485985				BriovaRx Infusion Services 101, Inc.	NY	NIA	BriovaRx Infusion Services 100. Inc.	Ownership	100.000	UnitedHealth Group Incorporated		
			90-0884047				BriovaRx Infusion Services 102, LLC	DE	NIA	BriovaRx Infusion Services. Inc.	Ownership	100.000	UnitedHealth Group Incorporated		
			27-1533840				Briovally Infusion Services 102, LLC	DE	NIA	Serguinox Holdings LLC	Ownership	100.000	UnitedHealth Group Incorporated		
			57-0861358				BriovaRx Infusion Services 200, Inc.	DE	NIA	Ambient Healthcare. Inc.	Ownership	100.000	UnitedHealth Group Incorporated		
		00000	55-0802777				BriovaRx Infusion Services 201, Inc.	FL	NIA	Ambient Healthcare, Inc.	Ownership		UnitedHealth Group Incorporated		
			20-4881413				BriovaRx Infusion Services 202, Inc.	FL	NI A	Ambient Healthcare, Inc	Ownership		UnitedHealth Group Incorporated		
			33-1012700				BriovaRx Infusion Services 203, Inc.	FL	NIA	Ambient Healthcare, Inc	Ownership		UnitedHealth Group Incorporated		
			55-0802774				BriovaRx Infusion Services 204, Inc	FL	NI A	Ambient Healthcare, Inc	Ownership		UnitedHealth Group Incorporated		
			26-3738273				BriovaRx Infusion Services 205, Inc.	FL	NIA	Ambient Healthcare, Inc.	Ownership		UnitedHealth Group Incorporated		
			63-1284325				BriovaRx Infusion Services 206, Inc.	AL	NI A	Ambient Healthcare, Inc.	Ownership		UnitedHealth Group Incorporated		
			63-0964525				BriovaRx Infusion Services 207, Inc.	AL	NIA	BriovaRx Infusion Services 206, Inc.	Ownership		UnitedHealth Group Incorporated		
			20-4963945				BriovaRx Infusion Services 208, Inc.	NC	NIA	Ambient Healthcare, Inc.	Ownership	100.000	UnitedHealth Group Incorporated		
			55-0802779				BriovaRx Infusion Services 209, Inc.	GA	NIA	Ambient Healthcare, Inc.	Ownership	100.000	UnitedHealth Group Incorporated		
		00000	75-2196224				BriovaRx Infusion Services 301, LP	OK	NIA	BriovaRx Infusion Services, Inc.	Ownership		UnitedHealth Group Incorporated		
			75-2196224				Briovally Infusion Services 301, LP	0K	NIA	BriovaRx Infusion Services 305. LLC	Ownership	0.050	UnitedHealth Group Incorporated		
			27-0668812				BriovaRx Infusion Services 302, LLC	NE	NIA	BriovaRx Infusion Services, Inc.	Ownership		UnitedHealth Group Incorporated		
			26-2565032				BriovaRx Infusion Services 305, LLC	NE	NIA	BriovaRx Infusion Services, Inc.	Ownership	100.000	UnitedHealth Group Incorporated		
			20-2505032				BriovaRx Infusion Services 305, LLC		NIA	SCP Specialty Infusion, LLC	Ownership	100.000	UnitedHealth Group Incorporated		
			02-0653265				BriovaRx Infusion Services 401, LLC	CA	NI A	SCP Specialty Infusion, LLC	Ownership		UnitedHealth Group Incorporated		
			26-4312858				BriovaRx Infusion Services 402, LLC	CA	NIA	SCP Specialty Infusion, LLC	Ownership		UnitedHealth Group Incorporated		
		00000	47-0941801				BriovaRx Infusion Services 403, LLC	CA	NI A	SCP Specialty Infusion, LLC	Ownership		UnitedHealth Group Incorporated		
			93-1103256				BriovaRx Infusion Services 404, LLC	0R	NI A	SCP Specialty Infusion, LLC	Ownership		UnitedHealth Group Incorporated		
			27-3918706		0001507772		BriovaRx Infusion Services, Inc	DE	NI A	AxelaCare, LLC	Ownership		UnitedHealth Group Incorporated		
		00000	20-4515146				BriovaRx of California, Inc.	CA	NI A	Salveo Specialty Pharmacy, Inc	Ownership		UnitedHealth Group Incorporated		
		00000	11-3647935				BriovaRx of Florida, Inc.	DE	NI A	OptumRx PBM of Illinois, Inc.	Ownership		UnitedHealth Group Incorporated		
			27-1930321				BriovaRx of Georgia, LLC	AL	NIA	BriovaRx, LLC	Ownership	100.000	UnitedHealth Group Incorporated		
			46-2731176				BriovaRx of Indiana, LLC		NIA	OptumRx PBM of Illinois. Inc.	Ownership	100.000	UnitedHealth Group Incorporated		
			46-2790537				BriovaRx of Louisiana, L.L.C.	LA	NIA	BriovaRx. LLC	Ownership		UnitedHealth Group Incorporated		T
			01-0516051		0001601630		BriovaRx of Maine. Inc.	LA	NIA	OptumRx PBM of Illinois. Inc.	Ownership		UnitedHealth Group Incorporated		
			27-3331130		000 100 1000		BriovaRx of Massachusetts, LLC	ME	NIA NIA	OptumRx PBM of Illinois, Inc.	Ownership Ownership		UnitedHealth Group Incorporated		
		00000	45-2532834				BriovaRx of Nevada, LLC	NV	NIA	OptumRx PBM of Illinois, Inc	Ownership		UnitedHealth Group Incorporated		
		00000	74-3103518				BriovaRx of New York, Inc.	NY	NIA	Salveo Specialty Pharmacy, Inc.	Ownership		UnitedHealth Group Incorporated		
		00000	20-2719823				BriovaRx of Texas, Inc.	TX	NI A	BriovaRx of Florida, Inc	Ownership		UnitedHealth Group Incorporated		
			82-4030553				BriovaRx Specialty, LLC	DE	NIA	OptumRx Administrative Services, LLC	Ownership		UnitedHealth Group Incorporated		
		00000	55-0824381		0001601629		BriovaRx, LLC	ΔI	NIA	BriovaRx of Maine. Inc.	Ownership.	100.000	UnitedHealth Group Incorporated		

			-	-											
1	2	3	4	5	6	7	8	9	10	11	12	13	14	15	16
											Type	lf			
											of Control	Control			
											(Ownership,	is		ls an	
												-			
						Name of Securities			Relation-		Board,	Owner-		SCA	
						Exchange		Domi-	ship		Management,	ship		Filing	
		NAIC				if Publicly Traded	Names of	ciliary	to		Attorney-in-Fact,	Provide		Re-	
Group		Company	/ ID	Federal		(U.S. or	Parent, Subsidiaries	Loca-	Reporting	Directly Controlled by	Influence.	Percen-	Ultimate Controlling	quired?	,
	One in Name						Or Affiliates								*
Code	Group Name	Code	Number	RSSD	CIK	International)		tion	Entity	(Name of Entity/Person)	Other)	tage	Entity(ies)/Person(s)	(Y/N)	
			47-4278378				Cabin Enterprises, LLC	IL	NIA	SunSurgery, LLC	Ownership	100.000	UnitedHealth Group Incorporated		
			47-4264867				Cabin Holdings, LLC	DE	NI A	Cabin Enterprises, LLC	Ownership		UnitedHealth Group Incorporated		
			61-1732160				California MedTrans Network IPA LLC	CA	NI A	California MedTrans Network MSO LLC	Ownership		UnitedHealth Group Incorporated		
			36-4780748				California MedTrans Network MSO LLC	CA	NIA	National MedTrans. LLC	Ownership	100.000	UnitedHealth Group Incorporated		
			52-1597484				Camp Hill-SCA Centers, LLC	DE	NIA	SC Affiliates, LLC	Ownership	100.000	UnitedHealth Group Incorporated		
			27-3955254				Capital City Medical Group, L.L.C.	LA	NIA	UnitedHealthcare. Inc.	Ownership	100.000	UnitedHealth Group Incorporated		
		00000	46-1981651					DE	NIA		Ownership	100.000	UnitedHealth Group Incorporated		
							Cardio Management, Inc.			OrthoNet Holdings, Inc.					
			20-8375685				Care Improvement Plus Group Management, LLC _	MD	NI A	XLHealth Corporation	Ownership		UnitedHealth Group Incorporated		
							Care Improvement Plus of Texas Insurance								
0707 Un itedH	lealth Group Incorporated		45-4976934				Company	TX	IA	XLHealth Corporation	Ownership		UnitedHealth Group Incorporated		
							Care Improvement Plus South Central Insurance								
0707 United	ealth Group Incorporated	12567	20-3888112	1			Company	AR	IA	XLHealth Corporation	Ownership	100.000	UnitedHealth Group Incorporated		
	learth droup moorporated	12307					Care Improvement Plus Wisconsin Insurance	nit			owner simp		on tealearth aroup meetporated		
											a				
0707 UnitedH	lealth Group Incorporated	14041	27–5038136				Company	WI	IA	XLHealth Corporation	Ownership	100.000	UnitedHealth Group Incorporated		
							Casa de Saúde Santa Therezinha S.A.	BRA	NI A	Hospital Alvorada de Taguatinga Ltda	Ownership		UnitedHealth Group Incorporated		
			82-5207935				Castle Rock SurgiCenter, LLC	IL	NIA	SCA-Castle Rock, LLC	Ownership		UnitedHealth Group Incorporated		1
			20-5807941				Catalyst360, LLC	DE	NIA	Optum Services, Inc.	Ownership	100.000	UnitedHealth Group Incorporated		
			98-1069737		0001600973		Catamaran S.á.r.l.	LUX	NIA	UnitedHealthcare Europe S.á r.I.	Ownership.	100.000	UnitedHealth Group Incorporated		
			27-2533497		0001498399		Cedar Park Surgery Center, LLC	TX		SCA Cedar Park Holdings, LLC	Ownership		UnitedHealth Group Incorporated		
					0001490399			1 ^	NI A		ownership		oniteunearth droup moorporated		
							Cemed Care - Empresa de Atendimento Clínico			Amil Assistência Médica Internacional S.A.					
			98–1111491				Geral Ltda	BRA	NI A		Ownership		UnitedHealth Group Incorporated		
							Cemed Care - Empresa de Atendimento Clínico			Esho — Empresa de Serviços Hospitalares					
							Geral Ltda.	BRA	NI A	S.A	Ownership		UnitedHealth Group Incorporated		
							Central de Compras SpA	CHL	NIA	Inversiones Clínicas Santa María S.A.	Ownership	100.000	UnitedHealth Group Incorporated		
			45-4131797				Central Indiana Care Organization, LLC	IN	NIA	AHN Target Holdings, LLC	Ownership	100.000	UnitedHealth Group Incorporated		
			45-5600514				Central Ohio Care Organization, LLC	0H	NIA	AHN Target Holdings, LLC	Ownership	100.000	UnitedHealth Group Incorporated		
			30–1080342				CentrifyHealth, LLC	DE		UnitedHealth Group Incorporated	Ownership	100.000	UnitedHealth Group Incorporated		
							CentriHealth Corporation	CAN	NIA	CentrifyHealth, LLC	Ownership	100.000	UnitedHealth Group Incorporated		
							CentriHealth UK Limited	GBR	NI A	CentrifyHealth, LLC	Ownership		UnitedHealth Group Incorporated		
							Centro de Entrenamiento en Reanimación v			-					
							Prevención Limitada (CERP)	CHL	NIA	Clínica Dávila y Servicios Médicos S.A	Ownership		UnitedHealth Group Incorporated		
							Centro de Entrenamiento en Reanimación y								
		00000						0.1	NIL A	Oranii i a data ana da da Ordad data	0	1 000	In the discussion of the second second		
							Prevención Limitada (CERP)	CHL	NI A	Servicios Integrados de Salud Ltda.	Ownership		.UnitedHealth Group Incorporated		
				1	1		Centro de Servicios Compartidos Banmédica					1			
							S.A	CHL	NI A	Banmédica S.A	Ownership		UnitedHealth Group Incorporated		
				1			Centro de Servicios Compartidos Banmédica							1	
							S.A	CHL	NIA	Inversiones Clínicas Santa María S.A.	Ownership.		UnitedHealth Group Incorporated		I
										Esho — Empresa de Servicos Hospitalares			1		
							Centro Médico Hospitalar Pitangueiras Ltda	BRA	NIA	S A	Ownership	100.000	UnitedHealth Group Incorporated		
										•••••					
							Centro Médico Hospitalar Pitangueiras Ltda	BRA	NI A	Hospital Alvorada de Taguatinga Ltda	Ownership		UnitedHealth Group Incorporated		
							Centro Médico Odontológico Americano S.A.C	PER	NIA	Pacífico S.A. Entidad Prestadora de Salud .	Ownership		UnitedHealth Group Incorporated		1
										Esho — Empresa de Serviços Hospitalares					
			98-1310461				Centro Médico PJ Ltda.	BRA	NIA	S.A.	Ownership	100.000	UnitedHealth Group Incorporated		
										Cemed Care - Empresa de Atendimento Clínico					
		00000	98-1310461				Centro Médico PJ Ltda.	BRA	NIA	Geral Ltda.	Ownership.	0.000	UnitedHealth Group Incorporated		
							Centromed Quilpué S.A.	CHL	NI A	Administradora Médica Centromed S.A	Ownership		UnitedHealth Group Incorporated	· [2
							Centros Médicos y Dentales Multimed Ltda	<u>C</u> HL	NIA	Omesa S.A.	Ownership		UnitedHealth Group Incorporated		
							Centros Médicos y Dentales Multimed Ltda	CHL	NI A	Clínica Dávila y Servicios Médicos S.A	Ownership		UnitedHealth Group Incorporated		
			46-1454664		0001567563		Channel Islands Surgicenter Properties, LLC	CA	NIA	SCA Holding Company, Inc.	Ownership		UnitedHealth Group Incorporated		
			82-3973199	1	1		Charleston Surgery Properties, LLC	DE	NIA	SCA-Charleston, LLC	Ownership	50.852	UnitedHealth Group Incorporated	1	
		00000	62-1262567	1			Charlotte-SC, LLC	DE	NIA	SC Affiliates. LLC	Ownership	100.000	UnitedHealth Group Incorporated		
									NIA	SCA-Central Florida, LLC					
			26-2389638				Childrens Surgery Center, LLC	FL			Ownership		UnitedHealth Group Incorporated		2
			98-1093539	1	1	1	ChinaGate (Hong Kong) Limited	HKG	NIA	Optum, Inc.	Ownership	100.000	UnitedHealth Group Incorporated	1	
		00000	62-1510209		0000896414		Citrus Regional Surgery Center, L.P.	TN	NIA	SCA-Citrus, Inc.	Ownership	57.000	UnitedHealth Group Incorporated		

1	2	3	4	5	6	7	8	9	10	11	12	13	14	15	16
		-		_					-		Туре	lf		-	_
											of Control	Control			
											(Ownership,	is		ls ar	
									Datation			-			
					Na	me of Securities			Relation-		Board,	Owner-		SCA	
						Exchange		Domi-	ship		Management,	ship		Filing	
		NAIC			if	Publicly Traded	Names of	ciliary	to		Attorney-in-Fact,	Provide		Re-	
Group		Company	ID	Federal		(U.S. or	Parent, Subsidiaries	Loca-	Reporting	Directly Controlled by	Influence,	Percen-	Ultimate Controlling	quirec	1?
Code	Group Name	Code	Number	RSSD	CIK	International)	Or Affiliates	tion	Éntity	(Name of Entity/Person)	Other)	tage	Entity(ies)/Person(s)	(Y/N) *
		00000			-		Clínica Alameda S.A.	CHL	NIA	Vidaintegra S.A.	Ownership	99.841	UnitedHealth Group Incorporated	-	<i>,</i>
							Clínica Alameda S.A.	CHL	NIA	Saden S.A.	Ownership	0.159	UnitedHealth Group Incorporated		
							Clínica Bío Bío S.A.	CHL	NIA	Inversiones Clínicas Santa María S.A.	Ownership	100.000	UnitedHealth Group Incorporated		
							Clínica Bío Bío S.A.	CHL	NIA	Banmédica S.A.	Ownership	0.000	UnitedHealth Group Incorporated		
							Clínica Ciudad del Mar S.A.	CHL	NIA	Inversiones Clínicas Santa María S.A.	Ownership	100.000	UnitedHealth Group Incorporated		
							Clínica Ciudad del Mar S.A.	CHL	NIA	Banmédica S.A.	Ownership		UnitedHealth Group Incorporated		
		00000					Clínica Dávila y Servicios Médicos S.A.	CHL	NIA	Banmédica S.A.	Ownership	99.991	UnitedHealth Group Incorporated		
							Clínica Dávila v Servicios Médicos S.A.	CHL	NIA	Clínica Santa María S.A.	Ownership	0.009	.UnitedHealth Group Incorporated		
							Clínica del Country S.A.	COL		Banmédica Internacional SpA	Ownership	50.000	UnitedHealth Group Incorporated		1
							Clínica Médico Cirúrgica de Santa Tecla, S.A.				P			-	
		00000	98-1350667					PRT	NI A	Lusíadas, SGPS, S.A.	Ownership	100.000	UnitedHealth Group Incorporated		
							Clinica Oftalmologica Danilo de Castro				oo. op.			-	
			98-1337965				Sociedade Simples	BRA	NIA	Hospital Alvorada de Taguatinga Ltda	Ownership		UnitedHealth Group Incorporated		
[00000	001001.000				Clinica Oftalmologica Danilo de Castro			Lotten-Eyes Oftalmologia Clinica e	owner on p				
			98-1337965				Sociedade Simples	BRA		Cirurgica Ltda.	Ownership		UnitedHealth Group Incorporated		
		00000					Clínica San Borja (La Esperanza del Perú		NI M	viiuiyiva Liua.	omio all p				
		00000					S.A.)	PER	NIA	Pacífico S.A. Entidad Prestadora de Salud .	Ownership	99,990	UnitedHealth Group Incorporated		1
							Clínica San Felipe S.A.	PER		Pacífico S.A. Entidad Prestadora de Salud	Ownership		UnitedHealth Group Incorporated		
							Clínica Sánchez Ferrer S.A.	PER	NIA	Pacífico S.A. Entidad Prestadora de Salud -	Ownership		UnitedHealth Group Incorporated		
							Clínica Santa María S.A.			Banmédica S.A.	Ownership		UnitedHealth Group Incorporated		2
							Clínica Vespucio S.A.		NIA	Inversiones Clínicas Santa María S.A.	Ownership	100.000	UnitedHealth Group Incorporated		
							Clínica Vespucio S.A.	CHL	NIA	Banmédica S.A.	Ownership		.UnitedHealth Group Incorporated		
			98-1350671				CLISA — Clínica de Santo António, S.A.	PRT		Lusíadas, SGPS, S.A.	Ownership		UnitedHealth Group Incorporated		
		00000	90-13000/1				CMO — Centro Médico de Oftalmologia S/S Ltda.	rni	INT A	LUSIAUAS, SUPS, S.A.	owner snip		UnitedHealth Group Incorporated		
			98-1337968				cmo - centro medico de ortannorogia 3/3 Ltda.	BRA	NI A	Hospital Alvorada de Taquatinga Ltda	Ownership	99.000	UnitedHealth Group Incorporated		
		00000	90-133/900							Lotten-Eyes Oftalmologia Clinica e	Owner snip		. United earth Group Incorporated		
			98-1337968				CMO - Centro Medico de Ortarmorogia 5/5 Lida.	BRA		Cirurgica Ltda.	Ownership	1.000	.UnitedHealth Group Incorporated		
		00000	90-133/900				CMS — Central de Manipulação e Serviços			COI — Clínicas Oncológicas Integradas S.A.	Owner snip				
			98-1277015				Farmacêuticos S.A.	BRA	NIA	COT - CHINICAS UNCOTOGICAS INTEGRADAS S.A.	Ownership	100.000	UnitedHealth Group Incorporated		
							CNIC Health Solutions, Inc.		NIA	Rocky Mountain HealthCare Options, Inc	Ownership		UnitedHealth Group Incorporated		
			71-0873411					C0	NIA	HOCKY MOUNTAIN HEATTHCATE OPTIONS, INC	Owner snip		UnitedHealth Group Incorporated		
		00000	56-2674371				Coachella Valley Physicians of PrimeCare, Inc.	CA	NIA	PrimeCare Medical Network, Inc.	Ownership	100.000	UnitedHealth Group Incorporated		
			30-20/43/1				Coalition for Advanced Pharmacy Services.	UA	NIA	Primecare wedical Network, Inc.	Owner snip		UnitedHearth Group Incorporated		
		00000	27-1193028		0001600967		Inc.	DE	NIA	OptumRx Health Solutions, LLC	Ownership		UnitedHealth Group Incorporated		
			27-1193028		0001600967			UE	NIA	Optumex Health Solutions, LLC	Ownership		UnitedHealth Group Incorporated		
		00000	27-1193028		0001600967		Coalition for Advanced Pharmacy Services,	DE	NIA	OptumRx PBM of Maryland, LLC	Ownership	5 041	United Health Group Incorrected		
			21-1193028				Inc.	VE	NI A	optument Pow of Maryland, LLC	ownersnip	5.341	UnitedHealth Group Incorporated		
		00000	27-1193028		0001600967		Coalition for Advanced Pharmacy Services, Inc.	DE	NIA	O the line in Discourse Oracian 110	0	1.277	United to the Oness Incoments I		
		00000	27-1193028		000 1600967			UE	NI A	Optum Hospice Pharmacy Services, LLC	Ownership		UnitedHealth Group Incorporated		
		00000	07 1100000		0001000007		Coalition for Advanced Pharmacy Services,		AU 4	0 Aur Du Hans Dalianan (01 i 140	0	0.440			
			27-1193028		0001600967		Inc.	DE BRA	NI A	OptumRx Home Delivery of Ohio, LLC	Ownership		UnitedHealth Group Incorporated		
		00000	98-1276040				COI — Clínicas Oncológicas Integradas S.A	BHA		COI Participações S.A.	Ownership		Unitedmeatin Group Incorporated		
		00000	00 1075001				001 Dantiai ang 0 A	DDA	NIA	Esho — Empresa de Serviços Hospitalares S A	0	00,100	United to the Oness Incoments I		
			98-1275801				COI Participações S.A.	BRA		••••	Ownership		UnitedHealth Group Incorporated		2
			27-2337616				Collaborative Care Holdings, LLC	DE		OptumHealth Holdings, LLC	Ownership		UnitedHealth Group Incorporated		
			27-2337487				Collaborative Care Services, Inc.	DE	NIA	Collaborative Care Holdings, LLC	Ownership		UnitedHealth Group Incorporated		
			45-2614005				Collaborative Realty, LLC	NY		Collaborative Care Holdings, LLC	Ownership		UnitedHealth Group Incorporated		
			04.4400450				Colmedica Medicina Prepagada	COL		Banmédica S.A.	Ownership		UnitedHealth Group Incorporated		
		00000	84-1160450		0000862852		Colorado Springs Surgery Center, Ltd	CO		SCA-Colorado Springs, LLC	Ownership		UnitedHealth Group Incorporated		2
		00000	11-3647007				Comfort Care Transportation, LLC	TX	NI A	WellMed Medical Management, Inc	Ownership	100.000	UnitedHealth Group Incorporated		
							Connecticut Surgery Center, Limited								_
			06-1592173		0001463787		Partnership	CT	NIA	Connecticut Surgical Center, LLC	Ownership		UnitedHealth Group Incorporated		
			26-1313646				Connecticut Surgery Properties, LLC	DE	NI A	Connecticut Surgical Center, LLC	Ownership		UnitedHealth Group Incorporated		
			06-1156342				Connecticut Surgical Center, LLC	DE	NIA	Surgical Care Affiliates, LLC	Ownership	100.000	UnitedHealth Group Incorporated		
1		00000				<u></u>	Constructora e Inmobiliaria Magapoq S.A	CHL	NI A	Banmédica S.A	Ownership		. UnitedHealth Group Incorporated		

	-														
1	2	3	4	5	6	7	8	9	10	11	12	13	14	15	16
											Туре	lf			
											of Control	Control			
											(Ownership,	is		ls an	
									Deleren			-			
						Name of Securities			Relation-		Board,	Owner-		SCA	
						Exchange		Domi-	ship		Management,	ship		Filing	
		NAIC				if Publicly Traded	Names of	ciliary	to		Attorney-in-Fact,	Provide		Re-	
Group		Company	ID	Federal		(U.S. or	Parent, Subsidiaries	Loca-	Reporting	Directly Controlled by	Influence,	Percen-	Ultimate Controlling	quired?	,
Code	Group Name	Code	Number	RSSD	CIK	International)	Or Affiliates	tion	Entity	(Name of Entity/Person)	Other)		Entity(ies)/Person(s)	(Y/N)	*
Code	Gloup Name		Number	ROOD	CIK	International)						tage		(1/N)	+
		00000					Constructora e Inmobiliaria Magapoq S.A	CHL	NI A	Inmobiliaria Apoquindo 3600 Ltda	Ownership	0.100	.UnitedHealth Group Incorporated		
			20-0231080				Consumer Wellness Solutions, Inc	DE	NI A	Optum Services, Inc	Ownership	100.000	UnitedHealth Group Incorporated		
							Country Scan Ltda.	COL	NIA	Patrimonio Autónomo Nueva Clinica - PANC.	Ownership		UnitedHealth Group Incorporated		
			26-0080565				Cypress Care, Inc.	DE	NI A	Healthcare Solutions, Inc.	Ownership		UnitedHealth Group Incorporated		
			63-1263704		0001421126		Danbury Surgical Center, L.P.	HI	NIA	SCA Danbury Surgical Center, LLC	Ownership		UnitedHealth Group Incorporated		
							Day-Op Surgery Consulting Company, LLC	DE	NIA	ProHEALTH Medical Management, LLC	Ownership	100.000	UnitedHealth Group Incorporated		
			52-1811176				DBP Services of New York IPA, Inc.	NY	NIA	Dental Benefit Providers, Inc.	Ownership	100.000	UnitedHealth Group Incorporated		
			02 1011110				Dental Benefit Providers of California, Inc.								
		00000	52-1452809				Dental Denerit Floviders of Carrionna, Inc.	CA	IA	Dental Benefit Providers. Inc.	Ownership	100,000	United Has the Crown Incorrected		
0707			36-4008355				Dental Densitie Densidence of Lillin 1	CA							+
0707	UnitedHealth Group Incorporated						Dental Benefit Providers of Illinois, Inc	IL	IA	Dental Benefit Providers, Inc.	Ownership	100.000	UnitedHealth Group Incorporated		
			41-2014834				Dental Benefit Providers, Inc.	DE	NIA	United HealthCare Services, Inc.	Ownership	100.000	UnitedHealth Group Incorporated		+
			82-1436601		0001707887		Derry Surgical Center, LLC	TX	NI A	SCA-Derry, LLC	Ownership		UnitedHealth Group Incorporated		2
		00000					Diagnóstico Ecotomográfico Centromed Ltda	CHL	NI A	Administradora Médica Centromed S.A.	Ownership		UnitedHealth Group Incorporated		
							Diasnóstico por Imágenes Centromed Ltda	CHL	NI A	Administradora Médica Centromed S.A.	Ownership		UnitedHealth Group Incorporated		
		00000					Diasnóstico por Imágenes Centromed Ltda	CHL	NI A	Centromed Quilpué S.A.	Ownership		UnitedHealth Group Incorporated		
										Esho — Empresa de Serviços Hospitalares					
			98-1285762				Dilab Medicina Nuclear Ltda.	BRA	NI A	S.A	Ownership		UnitedHealth Group Incorporated		2
			30-0238641				Distance Learning Network, Inc.		NIA	OptumHealth Holdings, LLC	Ownership.	100.000	UnitedHealth Group Incorporated		
			. 30-0230041				Doctor + S.A.C.		NIA	Pacífico S.A. Entidad Prestadora de Salud	Ownership	99.990	UnitedHealth Group Incorporated		4
			00 5004050												· · · · · · · · · · · · · · · · ·
			82-5264853		0001439048		Dry Creek Surgery Center, LLC	CA	NIA	SCA-DRY CREEK, LLC	Ownership	0.000	UnitedHealth Group Incorporated		
			82-5181311				DTC Surgery Center, LLC	DE	NI A	SCA-DTC Holdings, LLC	Ownership		UnitedHealth Group Incorporated		
			27-2103713		0001651412		Dublin Surgery Center, LLC	OH	NIA	SCA-Dublin, LLC	Ownership		UnitedHealth Group Incorporated		
							Duncan Printing Services, LLC	SC	NI A	UnitedHealthcare Insurance Company	Ownership	100.000	UnitedHealth Group Incorporated		
			59-3625966				DWIC of Tampa Bay, Inc	FL	NIA	MedExpress Development, LLC	Ownership		UnitedHealth Group Incorporated		
			59-3705426				E Street Endoscopy, LLC		NI A	West Coast Endoscopy Holdings, LLC	Ownership		UnitedHealth Group Incorporated		2
			95-4660712				Ear Professionals International Corporation	DE	NIA	Specialty Benefits, LLC	Ownership	100.000	UnitedHealth Group Incorporated		
			02-0593133		0001284725		East Brunswick Surgery Center, LLC		NIA	ASC Holdings of New Jersey, LLC	Ownership.		UnitedHealth Group Incorporated		2
		00000	71-0923682		0001204123		eCode Solutions, LLC		NIA	Surgical Care Affiliates, LLC	Ownership	100.000	UnitedHealth Group Incorporated		
			84-1162764							OptumInsight. Inc.					
			84-1102/04				Electronic Network Systems, Inc.		NI A		Ownership	100.000	UnitedHealth Group Incorporated		
										Amil Assistência Médica Internacional S.A.					
			98-1339173				Elual Participações S.A	BRA	NI A		Ownership		UnitedHealth Group Incorporated		
										Esho — Empresa de Serviços Hospitalares					
			98-1339173				Elual Participações S.A.	BRA	NI A	S.A.	Ownership		UnitedHealth Group Incorporated		
			83-1806511				Emmaus Holdings, LLC	MI	NIA	SCA-Emmaus Holdings, LLC	Ownership		UnitedHealth Group Incorporated		1
							•			North American Medical Management				1	1
							Empire Physician Management Company, LLC	CA	NIA	California. Inc.	Ownership	100,000	UnitedHealth Group Incorporated	1	1
			1				Emprenédica S. A.	PER	NIA	Banmédica S.A.	Ownership	100.000	UnitedHealth Group Incorporated		1
			47-3495605				Endoscopy Center Affiliates, Inc.		NIA	National Surgery Centers, LLC	Ownership		UnitedHealth Group Incorporated		· · · · · · · · · · · · · · · · · · ·
			41-0400000				EP Campus I, LLC		NIA						+
		00000								UnitedHealthcare Insurance Company	Ownership	100.000	UnitedHealth Group Incorporated		
							Esho — Empresa de Serviços Hospitalares S.A.			Amil Assistência Médica Internacional S.A.				1	-
			98-1111172					BRA	NI A		Ownership		UnitedHealth Group Incorporated		5
							Etho — Empresa de Tecnologia Hospitalar Ltda			Amil Assistência Médica Internacional S.A.				1	1
			98-1122399					BRA	NI A		Ownership		UnitedHealth Group Incorporated		
		00000	86-0964571				Evercare Collaborative Solutions, Inc.	DE	NI A	Ovations, Inc.	Ownership		UnitedHealth Group Incorporated		
										Esho — Empresa de Servicos Hospitalares					
			98-1111239				Excellion Serviços Biomédicos Ltda.	BRA	NIA	S.A.	Ownership	100.000	UnitedHealth Group Incorporated		
							Exection ourriged bromeurees Etua.			Cemed Care - Empresa de Atendimento Clínico	•		internet of the month of the month of the second se		1
			98-1111239				Excellion Servicos Biomédicos Ltda.	BRA	NIA	Geral Ltda.	Ownership		UnitedHealth Group Incorporated	1	
								вка РА							
			11-3669765				Executive Health Resources, Inc.		NIA	OptumInsight, Inc.	Ownership	100.000	UnitedHealth Group Incorporated		
		00000	30-0701899		0001753772		Executive Surgery Center, LLC	TX	NI A	SCA-Houston Executive, LLC	Ownership		UnitedHealth Group Incorporated		
						1				UnitedHealthcare Global Medical (UK)				1	1
			98-1259260				Exploration for Mine Clearance LLC	IRQ	NI A	Limited	Ownership	100.000	UnitedHealth Group Incorporated		
I			88-0223385				Family Health Care Services	NV	NIA	Sierra Health Services, Inc.	Ownership		UnitedHealth Group Incorporated		
1			88-0257036				Family Home Hospice, Inc.	NV	NIA	Sierra Health Services, Inc.	Ownership	100.000	UnitedHealth Group Incorporated		
							1. w		n.n	storte nourth outflood, mo.	•			1	

Code Gauge Name Code Number Firsts O'CA Milliones Hon Entry (Number Code) O'CA Number Number <t< th=""><th></th><th></th><th></th><th></th><th></th><th></th><th></th><th></th><th></th><th></th><th></th><th></th><th></th><th></th><th></th><th></th></t<>																
Coop Nume Num Nume Nume	1	2	3	4	5	6	7	8	9	10	11	12	13	14	15	16
Coop Numer Feedball Numer of scaling P-adulty Tables Nu												Type	lf		'	
Group None None Formation Control None of the state of th		,											Control		, [,]	
Group Name Particle Name of Securities (U.S. or international period Name of Securities (U.S. or internatio															lo on	
No. No. Free Free Exchange Full yrande No. Dom United Do		,													ls an	
Coop Coop NACC Coop Percent Coop Pe		,										,			SCA	
Group Company D Percent CK Percent. School 1000 Discret Controlled by Discret Controled by Discret Controled by Discret Controlled by Discr		,					Exchange		Domi-	ship		Management,	ship		Filing	
Group Manne Conge Manne		,	NAIC				if Publicly Traded	Names of	ciliary	to		Attorney-in-Fact.	Provide		Re-	
Code Group Name Code Number RSS C/K International Or Atlanes top Prints With Rest Mullis Desc Desc <thdesc< th=""> <thdesc< th=""> Desc</thdesc<></thdesc<>	Group	,	-	ID	Federal						Directly Controlled by			Ultimate Controlling	auired?	
Image: Second		Crown Nama				CIK								Entity(ies)/Person(s)	(Y/N)	*
Image Image <th< td=""><td>Code</td><td>Gloup Name</td><td></td><td></td><td>ROOD</td><td>UK</td><td></td><td></td><td></td><td></td><td></td><td> /</td><td></td><td></td><td>(T/N)</td><td>ł</td></th<>	Code	Gloup Name			ROOD	UK						/			(T/N)	ł
m m														UnitedHealth Group Incorporated	·'	
Image: second														UnitedHealth Group Incorporated	·	
Image: Second														UnitedHealth Group Incorporated		
Image: second								For Health of Arizona, Inc.		NI A	For Health, Inc	Ownership		UnitedHealth Group Incorporated		
Image: Second				33-0766617				For Health, Inc.	DE	NIA	Inspiris, Inc.	Ownership		UnitedHealth Group Incorporated	l'	
m model Profile Francis Surgication of Notation LUC NL Mill & Suf-Frankin, LUC Description \$47.20 Initidest Info m 0000 88-172789 model 72.4 Mill & Suf-Frankin Multicit Description \$9.000 Jain Helden Info \$9.000 Jain Helden Info <td></td> <td></td> <td></td> <td></td> <td></td> <td></td> <td></td> <td>Fortify Technologies Asia, LLC</td> <td>PHL</td> <td>NIA</td> <td>Savvysherpa, LLC</td> <td>Ownership</td> <td></td> <td>UnitedHealth Group Incorporated</td> <td>·'</td> <td>1</td>								Fortify Technologies Asia, LLC	PHL	NIA	Savvysherpa, LLC	Ownership		UnitedHealth Group Incorporated	·'	1
Image: space of the s			00000	27-0695411				Fortify Technologies, LLC	MN	NIA	Savvysherpa, LLC	Ownership	100.000	UnitedHealth Group Incorporated	, ,	
Image: second														UnitedHealth Group Incorporated	,,	2
Image: Second														UnitedHealth Group Incorporated		2
Image: space of the s												5		antealearth droup mon por atou	 	
- -	1	,	00000	08-1170760				Frontion Modey Tanzania Limited	T7A	NI A		Owporship	00 000	UnitedHealth Group Incorporated	'	1
Image: state in the s															,!	
- -														UnitedHealth Group Incorporated	·'	
Image: Constraint of the second sec		'												UnitedHealth Group Incorporated	/ [/]	
m m m protecting protec				45-5339512				FrontierMEDEX Government Services, LLC	DE	NI A		Ownership		UnitedHealth Group Incorporated		
												1			'	1
And Section														UnitedHealth Group Incorporated		
Image: state in the s			00000	98-1147103				FrontierMEDEX Kenya Limited		NI A	UnitedHealthcare International B.V.	Ownership		UnitedHealth Group Incorporated	l'	
Image: second		,									UnitedHealthcare Global Medical (UK)				, [,]	
Image: Second		,	00000	98-1101521				FrontierMEDEX Limited	1B0	NIA		Ownership	100 000	UnitedHealth Group Incorporated	, [,]	
Image: second														UnitedHealth Group Incorporated	,,	
Image: constraint of the straint of the str														UnitedHealth Group Incorporated		
				52-2230470										UnitedHealth Group Incorporated	,! 	
Image: state of the stress of the s				CO 0000705												
main common commership gainesville surgery Center, L.P. NL NA SX-Attributes Gainesville Surgery Center, L.P. Description 47.000 Unitedestating 00000 27-0556007 Genesville Surgery Poetrie, L.C. PA NiA Specialized Pharmaceuticals, Inc. Description 100.000 Unitedestating 00000 27-0556007 Genes Vestification Genesville Surgery Center, L.P. PA NiA Specialized Pharmaceuticals, Inc. Description 100.000 Unitedestating 00000 28-503764 Genes Vestification Genes Vestification RA NiA Genesville Surgery Center, L.P. Description 100.000 Unitedestating 00000 38-503764 Genes Vestification Genesville Surgery Center, L.P. RA NiA Genesville Surgery Center, L.P. Description 100.000 Unitedestating 000000 38-503764 Genesville Surgery Center, L.P. RA NiA Genesville Surgery Center, L.P. Description Description Description Description Description Description Description <td< td=""><td></td><td></td><td></td><td></td><td></td><td></td><td></td><td></td><td></td><td></td><td></td><td></td><td></td><td>UnitedHealth Group Incorporated</td><td>,</td><td></td></td<>														UnitedHealth Group Incorporated	,	
American Common Commercing Commercing <td></td> <td>UnitedHealth Group Incorporated</td> <td>·</td> <td>2</td>														UnitedHealth Group Incorporated	·	2
				62-1600268		0000941125								UnitedHealth Group Incorporated	·'	2
mm 00000 47-3851949 mm Genoa Healthore, Inc. DE NNA OptumEx holdings, LC Ownership, 100.000 UnitedHealthore mm 00000 38-003408 Genoa Feathnology, Inc. DE NNA Genoa Healthores LLC Ownership, 100.000 UnitedHealthore mm 00000 45-301032 Genoa Telepsyhiptry, Inc. DE NNA Genoa Healthores LLC Ownership, 100.000 UnitedHealthore mm 00000 47-30235 Genoa, Col, Wholesale, LLC DE NNA Genoa Healthores LLC Ownership, 100.000 UnitedHealthore mm 00000 37-3620164 Genoa, Col, Wholesale, LLC DE NNA Genoa Healthores LLC Ownership, 100.000 UnitedHealthore mm 00000 37-3620164 Genoa Stephology, Inc. DE NNA Genoa Healthores LLC Ownership, 100.000 UnitedHealthore mm 000000 37-3620164 Genoa Healthores LLC De Ownership, 100.000 UnitedHealthor														UnitedHealth Group Incorporated		
														UnitedHealth Group Incorporated		
me 00000 38-403408 me genoa Technology, Inc. DE NIA. genoa Healthcare LLC. Dunership. 100.000 UnitedHealth for 00000 64-470325 genoa Technology, Inc. DE NIA. Genoa Healthcare LLC. Dunership. 100.000 UnitedHealth for 00000 37-4920164 genoa Technology, Inc. DE NIA. Genoa Healthcare LLC. Dunership. 100.000 UnitedHealth for 00000 37-4920164 genoa Technology, Inc. DE NIA. Genoa Healthcare LLC. Dunership. 100.000 UnitedHealth for 00000 37-4920164 genoa Technology, Inc. DE NIA. Genoa Healthcare LLC. Dunership. 100.000 UnitedHealth for 00000 37-4920164 Geloa Multoki, Inc. CRI NIA. Geloa Multoki, Inc. On NIA. Dunership. 100.000 UnitedHealth for 00000 37-682568 Golden Rule Financial Corporation Dunership. 100.000 UnitedHealth for Dunorship. 100.000 UnitedHealth for Duno								Genoa Healthcare, Inc.		NIA		Ownership		UnitedHealth Group Incorporated	·'	
Image: Second				20-5009764				Genoa of Arkansas, LLC	AR	NI A	Genoa Healthcare LLC	Ownership		UnitedHealth Group Incorporated	1'	
Image: second			00000	38-4034308				Genoa Technology, Inc.	DE	NIA	Genoa Healthcare LLC	Ownership	100.000	UnitedHealth Group Incorporated	ı'	
American Bit And Strate Bit And Strate Control Interface Dimensity Dimensity <thdimensity< th=""> Dimensity Dimensity</thdimensity<>										NIA	Genoa Healthcare LLC	Ownership		UnitedHealth Group Incorporated	1	
														UnitedHealth Group Incorporated	1	
														UnitedHealth Group Incorporated	,, 1	
						0001072414								UnitedHealth Group Incorporated	 	2
						0001012414								UnitedHealth Group Incorporated	,! 	
															, ¹	
											torraporative care moldings, LLC			UnitedHealth Group Incorporated	·'	
											UnitedHealth Group Incorporated	•		UnitedHealth Group Incorporated	I'	
	U707 U	nitedHealth Group Incorporated			3057283									UnitedHealth Group Incorporated	·'	·····
						0001342654								UnitedHealth Group Incorporated	·'	2
				93-1237063										UnitedHealth Group Incorporated	·'	2
			00000					Greater Hartford ASC, LLC		NI A		Ownership		UnitedHealth Group Incorporated	۱'	1
				01-0619096		0001749938		Grove Place Surgery Center, L.L.C.	FL	NI A		Ownership		UnitedHealth Group Incorporated	!'	
									CYM	NIA		Ownership	100.000	UnitedHealth Group Incorporated	1	
														UnitedHealth Group Incorporated	·,	
	0707 11	initedHealth Group Incorporated												UnitedHealth Group Incorporated		[
														UnitedHealth Group Incorporated	 	
														UnitedHealth Group Incorporated	 	
														UnitedHealth Group Incorporated	 	
	0707	hitadilaalth Oraus Issuestad													, ¹	
	יייע_ 0	integneatin Group incorporated												UnitedHealth Group Incorporated	·'	
														UnitedHealth Group Incorporated	·'	
				77-0693060										UnitedHealth Group Incorporated	·'	
			00000					HealthFirst IPA, Inc	CO	NI A	New West Physicians, Inc	Ownership		UnitedHealth Group Incorporated		
			00000									Ownership		UnitedHealth Group Incorporated	/'	
					1			Help S.A.		NIA	Saden S.A.	Ownership	0.000	UnitedHealth Group Incorporated	· '	I

1	2	3	4	5	6 7	8	9	10	11	12	13	14	15	16
	-	Ũ	·	Ũ	ů i	6	Ŭ	10		Type	lf		10	10
										of Control	Control			
													1	
										(Ownership,	is		ls an	
					Name of Securities			Relation-		Board,	Owner-		SCA	
					Exchange		Domi-	ship		Management,	ship		Filing	3
		NAIC			if Publicly Traded	Names of	ciliary	to		Attorney-in-Fact,	Provide		Re-	
Group		Company	ID	Federal	(U.Ś. or	Parent, Subsidiaries	Loca-	Reporting	Directly Controlled by	Influence.	Percen-	Ultimate Controlling	quired	?
Code	Group Name	Code	Number	RSSD	CIK International)	Or Affiliates	tion	Entity	(Name of Entity/Person)	Other)	tage	Entity(ies)/Person(s)	(Y/N)	
0000		00000	Humber	TROOP		Help Service S.A.	CHL.	NIA	Banmédica S.A.	Ownership	100.000	UnitedHealth Group Incorporated	(1/14)	,
						Help Service S.A.		NIA	Saden S.A.	Ownership	.0.000	UnitedHealth Group Incorporated		
			84-1472832			Highlands Ranch Healthcare, LLC		NIA	Urgent Care MSO. LLC	Ownership	100.000	UnitedHealth Group Incorporated		
			04-14/2002			Home Medical S.A.		NIA	Help S.A.	Ownership	99.998	UnitedHealth Group Incorporated		
						Home Medical S.A.	CHL	NIA	Saden S.A.	Ownership	0.002	.UnitedHealth Group Incorporated		
			20-8910978			Hospice Inspiris Holdings, Inc.		NIA.	Inspiris. Inc.	Ownership	100.002	UnitedHealth Group Incorporated		
			20-0910970			Hospice inspiris Holdings, Inc.	IN	NIA	Esho — Empresa de Serviços Hospitalares	ownership		United earth Group Incorporated		
		00000	98-1286038			Hospitais Associados de Pernambuco Ltda.	BRA	NIA	S A	a 11	00.000			2
		00000	98-1286038			Hospitais Associados de Pernambuco Ltda	BKA	NIA	••••	Ownership	90.000	.UnitedHealth Group Incorporated		2
		00000	00 444000				004		Amil Assistência Médica Internacional S.A.		05 040			
			98-1111920			Hospital Alvorada de Taguatinga Ltda.	BRA	NI A		Ownership		UnitedHealth Group Incorporated		
			98-1111920			Hospital Alvorada de Taguatinga Ltda.	BRA	NI A	Bosque Medical Center Ltda.	Ownership	9.900	UnitedHealth Group Incorporated		
			98-1111920			Hospital Alvorada de Taguatinga Ltda.	BRA	NI A	Hospital Samaritano de São Paulo Ltda	Ownership		. UnitedHealth Group Incorporated		
			98-1389272			Hospital Ana Costa S.A	BRA	NI A	Plano de Saúde Ana Costa Ltda	Ownership		.UnitedHealth Group Incorporated		
			98-1389272			Hospital Ana Costa S.A	BRA	NI A	Hospital Alvorada de Taguatinga Ltda	Ownership	33.369	.UnitedHealth Group Incorporated		
									Esho — Empresa de Serviços Hospitalares					
		00000	98-1310065			Hospital de Clínicas de Jacarepaguá Ltda	BRA	NI A	S.A	Ownership	100.000	UnitedHealth Group Incorporated		
									Cemed Care - Empresa de Atendimento Clínico					
			98-1310065			Hospital de Clínicas de Jacarepaguá Ltda	BRA	NIA	Geral Ltda.	Ownership		UnitedHealth Group Incorporated		
									Esho — Empresa de Serviços Hospitalares					
			98-1328324			Hospital Samaritano de São Paulo Ltda.	BRA	NIA	S.A.	Ownership	100.000	UnitedHealth Group Incorporated		
			98-1328324			Hospital Samaritano de São Paulo Ltda.	BRA	NIA	Amico Saúde Ltda.	Ownership	0.000	UnitedHealth Group Incorporated		
			98-1332673			Hospital Santa Helena S.A.	BRA	NIA	Elual Participações S.A.	Ownership	65.210	UnitedHealth Group Incorporated		
									Esho — Empresa de Serviços Hospitalares					
		00000	98-1332673			Hospital Santa Helena S.A.	BRA	NIA	S.A.	Ownership	33,600	UnitedHealth Group Incorporated		2
			26-2912304		0001441730	Humedica. Inc.	DE	NIA	United HealthCare Services, Inc.	Ownership	100.000	UnitedHealth Group Incorporated		
			36-4331825			Hygeia Corporation	DE	NIA	UnitedHealth International, Inc.	Ownership	100.000	UnitedHealth Group Incorporated		
			98-1106075			Hygeia Corporation	CAN	NIA	UnitedHealth Group International L.P.	Ownership	100.000	UnitedHealth Group Incorporated		
			82-1341098			Illinois Independent Care Network	CA	NIA	Surgical Care Affiliates, LLC	Ownership	100.000	UnitedHealth Group Incorporated		
			02 1041000			Imed Star - Servicos de Desempenho	vn		Optum Health & Technology Serviços do	owner amp	100.000	on toulearth droup moorporated		
			98-1122694			Organizacional Ltda.	BRA	NI A	Brasil Ltda.	Ownership	100.000	UnitedHealth Group Incorporated		
						Imed Star - Serviços de Desempenho				ownership		on teulearth droup meerporated		
		00000	98-1122694			Organizacional Ltda.	BRA	NIA	UHG Brasil Participações S.A.	Ownership	0.000	UnitedHealth Group Incorporated		
							TX	NIA						
		00000	20-4351923 75-2574317			Impel Consulting Experts, L.L.C Impel Management Services, L.L.C.	I X TX	NIA NIA	Impel Management Services, L.L.C USMD Holdings. Inc.	Ownership Ownership	100.000	UnitedHealth Group Incorporated UnitedHealth Group Incorporated		
														····
			62-1484043		0001421721	Indian River Surgery Center, Ltd.	FL	NIA	Surgery Center of Vero Beach, Inc.	Ownership		UnitedHealth Group Incorporated	-	2
			26-0711388			Indian River Surgery Properties, LLC	FL	NIA	Surgery Center of Vero Beach, Inc.	Ownership	100.000	UnitedHealth Group Incorporated		
			45-4132005			Indiana Care Organization, LLC	IN	NI A	AHN Target Holdings, LLC	Ownership	100.000	UnitedHealth Group Incorporated		
			62-1641102			Ingram & Associates, LLC	TN	NI A	Optum360, LLC	Ownership	100.000	UnitedHealth Group Incorporated	-	
						Inmobiliaria Apoquindo 3001 S.A.	CHL	NI A	Inmobiliaria Apoquindo S.A.	Ownership	99.999	UnitedHealth Group Incorporated		
		00000	+			Inmobiliaria Apoquindo 3001 S.A.	CHL	NI A	Vida Tres Internacional S.A	Ownership	0.001	UnitedHealth Group Incorporated		
						Inmobiliaria Apoquindo 3600 Ltda.	CHL	NI A	Banmédica S.A.	Ownership	99.700	UnitedHealth Group Incorporated		
		00000				Inmobiliaria Apoquindo 3600 Ltda	CHL	NI A	Inmobiliaria Apoquindo 3001 S.A.	Ownership	0.300	. UnitedHealth Group Incorporated		
		00000				Inmobiliaria Apoquindo S.A.	CHL	NIA	Banmédica S.A.	Ownership	100.000	UnitedHealth Group Incorporated		
		00000				Inmobiliaria Apoquindo S.A.	CHL	NI A	Saden S.A.	Ownership		UnitedHealth Group Incorporated		
						Inmobiliaria Clínica Santa María S.A	CHL	NI A	Banmédica S.A.	Ownership		. UnitedHealth Group Incorporated		
		00000				Inmobiliaria e Inversiones Alameda S.A	CHL	NI A	Banmédica S.A	Ownership		UnitedHealth Group Incorporated		
						Inmobiliaria e Inversiones Alameda S.A.	CHL	NIA	Saden S.A.	Ownership	0.020	UnitedHealth Group Incorporated		
[]		00000				Inmobiliaria Viñamed Ltda.	CHL	NI A	Administradora Médica Centromed S.A.	Ownership	99.900	.UnitedHealth Group Incorporated		
			47-5640889			INOV8 Surgical at Memorial City, LLC	OR	NI A.	Memorial City Partners, LLC	Ownership	100.000	UnitedHealth Group Incorporated		
			88-0482274			inPharmative. Inc.	NV	NIA	OptumRx Health Solutions, LLC	Ownership	100.000	UnitedHealth Group Incorporated		
		00000	13-4138668			INSPIRIS of New York IPA. Inc.	NY	NIA	Inspiris. Inc.	Ownership	100.000	UnitedHealth Group Incorporated		
			13-4138665			INSPIRIS of New York Management, Inc.	NY	NIA	Inspiris, Inc.	Ownership	100.000	UnitedHealth Group Incorporated		
		00000	26-2885572			INSPIRIS of Texas Physician Group	TX	NIA	Optum Care Services Company	Ownership	100.000	UnitedHealth Group Incorporated		
			33-0766366			Inspiris, Inc.	DE	NIA	Collaborative Care Holdings, LLC	Ownership	100.000	UnitedHealth Group Incorporated		
						1110p1115, 110.		INT A	ourrapprative vare nordings, LLC	Umilei SIII P		Jonnieunearth droup moorporated		

	0	•		-	0	-	0	0	40	44	10	40		45	10
1	2	3	4	5	6	(8	9	10	11	12	13	14	15	16
											Туре	lf			
											of Control	Control			
											(Ownership,	is		ls an	
						Name of Securities			Relation-		Board.	Owner-		SCA	
								Dami						Filing	
						Exchange		Domi-	ship		Management,	ship		5	
		NAIC				if Publicly Traded	Names of	ciliary	to		Attorney-in-Fact,	Provide		Re-	
Group		Company	ID	Federal		(U.S. or	Parent, Subsidiaries	Loca-	Reporting	Directly Controlled by	Influence,	Percen-	Ultimate Controlling	quired?	2
Code	Group Name	Code	Number	RSSD	CIK	International)	Or Affiliates	tion	Éntity	(Name of Entity/Person)	Other)	tage	Entity(ies)/Person(s)	(Y/N)	*
		00000					Inversiones Clínicas Santa María S.A.	CHL	NIA	Banmédica S.A.	Ownership	100.000	UnitedHealth Group Incorporated		-
							Inversiones Clínicas Santa María S.A.		NIA	Clínica Dávila y Servicios Médicos S.A	Ownership	.0.000	UnitedHealth Group Incorporated		
		00000					Isapre Banmédica S.A.	CHL	NIA	Banmédica S.A.	Ownership	100.000	UnitedHealth Group Incorporated		
							Isapre Banmédica S.A.		NIA	Clínica Dávila y Servicios Médicos S.A	Ownership		UnitedHealth Group Incorporated		
		00000					Isapre Vida Tres S.A.	CHL	NIA.	Banmédica S.A.		100.000	UnitedHealth Group Incorporated		
											Ownership				
		00000					Isapre Vida Tres S.A.	CHL		Clínica Dávila y Servicios Médicos S.A	Ownership		UnitedHealth Group Incorporated		
		00000	20-5337793				Johnston Surgicare, L.P.	CT		Blackstone Valley Surgicare GP, LLC	Ownership		UnitedHealth Group Incorporated		
			20-5337793				Johnston Surgicare, L.P	CT		Surgery Center Holding, LLC	Ownership		UnitedHealth Group Incorporated		
		00000	74-2544709		0001141488		Joliet Surgery Center Limited Partnership	NC		Surgicare of Joliet, Inc	Ownership		UnitedHealth Group Incorporated		
		00000					Laboratorio ROE S.A.	PER		Pacífico S.A. Entidad Prestadora de Salud .	Ownership		UnitedHealth Group Incorporated		
		00000					Laboratorios Médicos Amed Quilpué S.A.	CHL		Centromed Quilpué S.A.	Ownership	99.900	UnitedHealth Group Incorporated		
			81-4465348				Liberty Anesthesia Services, LLC	MI	NIA	Winchester Endoscopy, LLC	Ownership		UnitedHealth Group Incorporated		
							Lifeprint Accountable Care Organization, LLC								
		00000	32-0409538					DE	NIA	Collaborative Care Holdings, LLC	Ownership	100.000	UnitedHealth Group Incorporated		
			45-3143218				Lifeprint East, Inc.	DE		Collaborative Care Holdings, LLC	Ownership	100.000	UnitedHealth Group Incorporated		
			27-2309024				LifePrint Health, Inc.	DE		Collaborative Care Holdings, LLC	Ownership	100.000	UnitedHealth Group Incorporated		
			39-1974851				Logistics Health, Inc.			OptumHealth Holdings, LLC	Ownership	100.000	UnitedHealth Group Incorporated		
			. 39-19/4031				Lotten-Eyes Oftalmologia Clinica e Cirurgica	11	NI A	optumeatth norunigs, LLC	owner simp		oniteunearth droup moorporateu		
		00000	00 4007000					004			a	100,000			
		00000	98-1337963				Ltda.	BRA	NI A	Hospital Alvorada de Taguatinga Ltda	Ownership	100.000	UnitedHealth Group Incorporated		
							Lotten-Eyes Oftalmologia Clinica e Cirurgica			Esho — Empresa de Serviços Hospitalares					
		00000	98-1337963				Ltda	BRA		S.A	Ownership		UnitedHealth Group Incorporated		
			62-1179566		0001396989		Louisville S.C., Ltd	KY		Surgery Center of Louisville, LLC	Ownership		UnitedHealth Group Incorporated		
		00000	62-1179538				Louisville-SC Properties, Inc	KY	NI A	SC Affiliates, LLC	Ownership		UnitedHealth Group Incorporated		
							Loyola Ambulatory Surgery Center at Oakbrook,								
		00000	36-4119519		0001463998		Inc	IL	NI A	ASC Network, LLC	Ownership		UnitedHealth Group Incorporated		
			98-1137620				Lusíadas - Parcerias Cascais, S.A.	PRT	NIA	Lusíadas, SGPS, S.A.	Ownership	100.000	UnitedHealth Group Incorporated		
			98-1139095				Lusíadas A.C.E.	PRT	NIA	Lusíadas, SGPS, S.A.	Ownership	55.000	UnitedHealth Group Incorporated		
			98-1139095				Lusíadas A.C.E.	PRT		Lusíadas, S.A.	Ownership	20.000	UnitedHealth Group Incorporated		
			98-1139095				Lusíadas A.C.E.	PRT	NIA	CLISA — Clínica de Santo António, S.A	Ownership	10.000	UnitedHealth Group Incorporated		
			98-1139095				Lusíadas A.C.E.	PRT		Lusíadas - Parcerias Cascais, S.A.	Ownership	10.000	UnitedHealth Group Incorporated		
										Clínica Médico Cirúrgica de Santa Tecla.	owner arrp				
			98-1139095				Lusíadas A.C.E.	PRT	NIA	S.A.	Ownership	5.000	UnitedHealth Group Incorporated		
							Lusiauas A.U.E.	PRT		Lusíadas, SGPS, S.A.					
			98-1139089				Lusíadas, S.A.	PRT	NI A		Ownership		UnitedHealth Group Incorporated		
			98-1138570				Lusíadas, SGPS, S.A.		NIA	Amil International	Ownership	100.000	UnitedHealth Group Incorporated		
			52-2129787				MAMSI Insurance Resources, LLC	MD	NIA	OneNet PPO, LLC	Ownership		UnitedHealth Group Incorporated		
0707 Un itedHe	alth Group Incorporated		52-1803283				MAMSI Life and Health Insurance Company	MD	IA	United HealthCare Services, Inc	Ownership	100.000	UnitedHealth Group Incorporated		
			14-1782475				Managed Physical Network, Inc.	NY		OptumHealth Care Solutions, LLC	Ownership		UnitedHealth Group Incorporated		
			20-2880404				March Holdings, Inc	CA		Specialty Benefits, LLC	Ownership		UnitedHealth Group Incorporated		
			20-3042852				March Vision Care, Inc.	CA	NI A	March Holdings, Inc.	Ownership		UnitedHealth Group Incorporated		
		00000	26-2601943				Marin Surgery Holdings, Inc.	DE	NI A	SC Affiliates, LLC	Ownership		UnitedHealth Group Incorporated		
			52-1456812				Maryland Ambulatory Centers	MD	NIA	Maryland-SCA Centers, LLC	Ownership		UnitedHealth Group Incorporated		2
			52-1401791				Maryland-SCA Centers, LLC	DE		SC Affiliates, LLC	Ownership	100.000	UnitedHealth Group Incorporated		
		00000					Massachusetts Assurance Co., Ltd.	CYM		Collaborative Care Holdings, LLC	Ownership	100.000	UnitedHealth Group Incorporated		
			20-0815305				Massachusetts Avenue Surgery Center, LLC	IN		SCA-Bethesda, LLC	Ownership		UnitedHealth Group Incorporated		
			62-1600267		0000933285		McKenzie Surgery Center, L.P.	TN		SCA-Eugene, Inc.	Ownership		UnitedHealth Group Incorporated		2
			02-1000207		0000300200		mononare ourgery center, L.I.	000		North American Medical Management	owner ant p				
		00000	42-1741594				MD Ops. Inc.	CA	NIA	California. Inc.	Ownership	100.000	UnitedHealth Group Incorporated		
	- 146 0 1 1														
	alth Group Incorporated		52-1169135				MD-Individual Practice Association, Inc	MD	IA	United HealthCare Services, Inc.	Ownership		UnitedHealth Group Incorporated		
		00000	83-1183650				ME AHS UC LLC	DE	NI A	Urgent Care MSO, LLC	Ownership		UnitedHealth Group Incorporated		
										Optum Health & Technology Serviços do		1			
		00000	98-1286220				Medalliance Net Ltda.	BRA	NIA	Brasil Ltda	Ownership		UnitedHealth Group Incorporated		
		00000	98-1286220				Medalliance Net Ltda.	BRA		UHG Brasil Participações S.A	Ownership		UnitedHealth Group Incorporated		
1			52-2178531	1	1	1	MEDEX Insurance Services, Inc.	MD	NIA	FrontierMEDEX. Inc.	Ownership	100.000	UnitedHealth Group Incorporated	1	
			20-3824377				MedExpress Development, LLC	FL	NIA	Urgent Care MSO. LLC	Ownership	100.000	UnitedHealth Group Incorporated		

1	2	3	4	5	6	7	8	9	10	11	12	13	14	15	16
											Туре	lf			
											of Control	Control			
											(Ownership,	is		ls an	
						Name of Securities			Relation-		Board,	Owner-		SCA	
						Exchange		Domi-	ship		Management,	ship		Filing	
		NAIC				if Publicly Traded	Names of	ciliary	to		Attorney-in-Fact,	Provide		Re-	
Group		Company	ID	Federal		(U.S. or	Parent, Subsidiaries	Loca-	Reporting	Directly Controlled by	Influence.	Percen-	Ultimate Controlling	quired?	,
	One Name														
Code	Group Name	Code	Number	RSSD	CIK	International)	Or Affiliates	tion	Entity	(Name of Entity/Person)	Other)	tage	Entity(ies)/Person(s)	(Y/N)	
			32-0533926				MedExpress Urgent Care Alabama, LLC	AL	NIA	Urgent Care Holdings, Inc	Ownership		UnitedHealth Group Incorporated		
			82-1719888				MedExpress Urgent Care Maine, Inc.	ME	NI A	Urgent Care Holdings, Inc.	Ownership		UnitedHealth Group Incorporated		
			82-0631738				MedExpress Urgent Care New Hampshire, Inc.	NH	NIA	Urgent Care Holdings, Inc.	Ownership		UnitedHealth Group Incorporated		
							MedExpress Urgent Care of Boynton Beach, LLC			о о.					
		00000	20-2545363					FL	NIA	MedExpress Development, LLC	Ownership	100.000	UnitedHealth Group Incorporated		
		00000					MedExpress Urgent Care, Inc Ohio		NIA	Urgent Care Holdings, Inc.	Ownership		UnitedHealth Group Incorporated		
0707Unit	edHealth Group Incorporated		20-3391186				Medica Health Plans of Florida. Inc.	FL	IA	United HealthCare Services, Inc.	Ownership		UnitedHealth Group Incorporated		
			01-0788576				Medica HealthCare Plans. Inc.		IA						
0707 Unit	edHealth Group Incorporated							FL		United HealthCare Services, Inc.	Ownership		UnitedHealth Group Incorporated		
			75-2566987				Medical Clinic of North Texas PLLC	TX	NIA	USMD Affiliated Services	Ownership		UnitedHealth Group Incorporated		
							Medical Hilfe S.A.	CHL	NI A	Home Medical S.A.	Ownership		UnitedHealth Group Incorporated		
							Medical Hilfe S.A.	CHL	NI A	Saden S.A.	Ownership		UnitedHealth Group Incorporated		
			26-0636717				Medical Surgical Centers of America, Inc	DE	NI A	ASC Network, LLC	Ownership		UnitedHealth Group Incorporated		
			32-0037402				Medical Transportation Services, LLC		NIA	United HealthCare Services, Inc.	Ownership		UnitedHealth Group Incorporated		
			75-2515691		0001012564		MedSynergies, LLC	DE	NIA	Mustang Razorback Holdings, Inc.	Ownership		UnitedHealth Group Incorporated		
			58-2101921		0000933985		Melbourne Surgery Center, LLC		NIA	Surgical Care Partners of Melbourne, LLC	Ownership		UnitedHealth Group Incorporated		
			82-4964787		0000933963				NIA.	SCA-Memorial City, LLC	Ownership				
							Memorial City Holdings, LLC						UnitedHealth Group Incorporated		
		00000	82-3689933				Memorial City Partners, LLC	RI	NI A	Memorial City Holdings, LLC	Ownership		UnitedHealth Group Incorporated		
			62-1590322				Memphis-SC, LLC	TN	NI A	SCA-Shelby Development Corp	Ownership		UnitedHealth Group Incorporated		
			62-1590324				Memphis-SP, LLC	TN	NI A	Shelby Surgery Properties, Inc	Ownership		UnitedHealth Group Incorporated		
			52-2303928		0001164600		Metropolitan Medical Partners, LLC	MD	NI A	SCA-Chevy Chase, LLC	Ownership		UnitedHealth Group Incorporated		
							Metropolitan Medical Transportation IPA, LLC	;		-					
		00000	20-8998927					NY	NIA	National MedTrans. LLC	Ownership	100.000	UnitedHealth Group Incorporated		
			27-2252446				MHC Real Estate Holdings, LLC	CA	NIA	Monarch Management Services. Inc.	Ownership		UnitedHealth Group Incorporated		
			36-4600281		0001737034		MIAMI SURGERY CENTER, LLC		NIA	SCA-Doral, LLC	Ownership		UnitedHealth Group Incorporated		2
			20-8103522		0001716686		Midwest Center for Day Surgery, LLC	IL	NIA	Advocate-SCA Partners, LLC	Ownership		UnitedHealth Group Incorporated		2
					0001710000										
			83-0543458				Mile High SurgiCenter, LLC	CO	NIA	SCA-Mile High Holdings, LLC	Ownership		UnitedHealth Group Incorporated		
			27-2439806				Mississippi Surgery Holdings, LLC	DE	NI A	SCA Surgery Holdings, LLC	Ownership		UnitedHealth Group Incorporated		
							Mississippi Surgical Center Limited								
		00000	27-2439806		0001182668		Partnership		NI A	Mississippi Surgery Holdings, LLC	Ownership		UnitedHealth Group Incorporated		
			46-3949765				MN Waypoint Sports Physical Therapy, Inc	DE	NIA	Orthology, Inc.	Ownership	100.000	UnitedHealth Group Incorporated		
		00000	31-1191553				Modern Medical. Inc.	OH	NI A	Healthcare Solutions, Inc.	Ownership	100.000	UnitedHealth Group Incorporated		
			45-3142852				Monarch Management Services, Inc.	DE	NIA	Collaborative Care Holdings, LLC	Ownership		UnitedHealth Group Incorporated		
							Montgomery Surgery Center Limited Partnershi			corraborativo daro noranigo, EEO	e inter en i p				
		00000	52-1401868		0001459069		wontgomery ourgery center Ennited ratifiersin	CA	NIA	Maryland Ambulatory Centers	Ownership		UnitedHealth Group Incorporated		2
			81-1633765		0001409009		MSLA Management LLC		NIA.		Ownership		UnitedHealth Group Incorporated		
										Logistics Health, Inc.					
			62-1506649				Mt. Pleasant Surgery Center, L.P.	TN	NIA	SCA-Mt. Pleasant, LLC	Ownership		UnitedHealth Group Incorporated		
										Esho — Empresa de Serviços Hospitalares					
			98-1285432				Multiangio Ltda.	BRA	NI A	S.A	Ownership		UnitedHealth Group Incorporated		
			20-4209261				Muskogee Surgical Investors, LLC	DE	NI A	Surgery Center of Muskogee, LLC	Ownership		UnitedHealth Group Incorporated		
			47-1935798				Mustang Razorback Holdings, Inc.	DE	NI A	OptumInsight, Inc.	Ownership	100.000	UnitedHealth Group Incorporated		
			26-2564744				My Wellness Solutions, LLC	DE	NIA	OptumHealth Care Solutions, LLC	Ownership.		UnitedHealth Group Incorporated		
			20-3236839				NAMM Holdings, Inc.	DE	NIA	Aveta Inc.	Ownership		UnitedHealth Group Incorporated		
			62-1468431				Nashville-SCA Surgery Centers, Inc.		NIA	SC Affiliates, LLC	Ownership		UnitedHealth Group Incorporated		
			47-2336925				National MedTrans, LLC	NY	NIA	Specialty Benefits, LLC	Ownership		UnitedHealth Group Incorporated		
	edHealth Group Incorporated	95251	76-0196559				National Pacific Dental, Inc.	TX	IA	Dental Benefit Providers, Inc.	Ownership		UnitedHealth Group Incorporated		
			36-3549627				National Surgery Centers, LLC	DE	NI A	Surgical Care Affiliates, LLC	Ownership		UnitedHealth Group Incorporated		
			68-0293690				National Surgery Centers-Santa Monica, LLC	DE	NI A	National Surgery Centers, LLC	Ownership		UnitedHealth Group Incorporated		
0707 Unit	edHealth Group Incorporated	95123	65-0996107				Neighborhood Health Partnership, Inc	FL	IA	UnitedHealthcare, Inc.	Ownership		UnitedHealth Group Incorporated		
	· · · · · · · · · · · · · · · · · · ·		20-4755277				Netwerkes, LLC	TN	NIA	Payment Resolution Services, LLC	Ownership.		UnitedHealth Group Incorporated		
	edHealth Group Incorporated		88-0228572				Nevada Pacific Dental	NV	IA	Dental Benefit Providers. Inc.	Ownership		UnitedHealth Group Incorporated		
							New Orleans Regional Physician Hospital				sand on p		an tealearth droup moorporated		
			72-1267232	1		1	Organization, L.L.C.	LA	NIA	UnitedHealthcare, Inc.	Ownership	100.000	UnitedHealth Group Incorporated	1	1
								CO							
			84-1250135				New West Physicians, Inc.		NIA	Newton Holdings, LLC	Ownership		UnitedHealth Group Incorporated		
		00000	1	1	1	1	Newton Holdings, LLC	DE	NIA	Collaborative Care Holdings, LLC	Ownership	80.100	UnitedHealth Group Incorporated	1	1 2

							1				1				
1	2	3	4	5	6	7	8	9	10	11	12	13	14	15	16
											Туре	lf		1	
											of Control	Control		1	
											(Ownership,	is		ls an	
									Datation						
						Name of Securities			Relation-		Board,	Owner-		SCA	
						Exchange		Domi-	ship		Management,	ship		Filing	
		NAIC				if Publicly Traded	Names of	ciliary	to		Attorney-in-Fact,	Provide		Re-	
Group		Company	ID	Federal		(U.Ś. or	Parent, Subsidiaries	Loca-	Reporting	Directly Controlled by	Influence.	Percen-	Ultimate Controlling	auired?	
Code		Code	Number	RSSD	CIK	International)	Or Affiliates	tion	Entity	(Name of Entity/Person)	Other)	tage	Entity(ies)/Person(s)	(Y/N)	*
OOUC	Group Name	oouc	Number	ROOD	OIX	internationaly	North American Medical Management California,	uon	Linuty	(Nume of Enargy croon)	Other	lage			+
		00000	00 0070055						ALL A	NAMM Holdings, Inc.	0	100,000	In the disc lab. On the later sector	1	
			33-0673955				Inc		NI A		Ownership		UnitedHealth Group Incorporated		
			88-0245121				Northern Nevada Health Network, Inc.	NV	NIA	Sierra Health Services, Inc.	Ownership		UnitedHealth Group Incorporated		
			63-1240726		0001464003		Northern Rockies Surgery Center, L.P	TN	NIA	Northern Rockies Surgicenter, Inc	Ownership		UnitedHealth Group Incorporated		
			81-0399251				Northern Rockies Surgicenter, Inc	MT	NIA	National Surgery Centers, LLC	Ownership		UnitedHealth Group Incorporated		
			37-1007387				Northwest Surgicare, LLC	DE	NI A	Surgery Center Holding, LLC	Ownership		UnitedHealth Group Incorporated		
							Northwest Surgicare, Ltd., an Illinois							1	
			75-2494046		0001373698		Limited Partnership	IL	NI A	Northwest Surgicare, LLC	Ownership		UnitedHealth Group Incorporated		
			56-1754480				NSC Fayetteville, LLC	DE	NIA	National Surgery Centers, LLC	Ownership	100.000	UnitedHealth Group Incorporated	1	
			56-1775016				NSC Greensboro, LLC	DE	NIA	National Surgery Centers, LLC	Ownership		UnitedHealth Group Incorporated		
		00000	36-4210296				NSC Lancaster, LLC	DE	NIA	National Surgery Centers, LLC	Ownership	100.000	UnitedHealth Group Incorporated		
			91-1553479		0001393257		NSC Seattle, Inc.		NIA	National Surgery Centers, LLC	Ownership	100.000	UnitedHealth Group Incorporated	1	1
			33-0812824				NSC Upland. LLC	DE	NIA	National Surgery Centers, LLC	Ownership	100.000	UnitedHealth Group Incorporated		
							Omesa S.A.	CHL	NIA	Vidaintegra S.A.	Ownership		UnitedHealth Group Incorporated	1	1
							Omesa S.A.		NIA	Saden S.A.	Ownership		UnitedHealth Group Incorporated		
							Oncocare S.A.C.	PER	NIA.	Pacífico S.A. Entidad Prestadora de Salud	Ownership				1
			50.0400700										UnitedHealth Group Incorporated		
			52-2129786				OneNet PPO, LLC	MD	NIA	UnitedHealthcare Insurance Company	Ownership		UnitedHealth Group Incorporated		
0/0/	UnitedHealth Group Incorporated		52-1518174				Optimum Choice, Inc.	MD	IA	United HealthCare Services, Inc.	Ownership		UnitedHealth Group Incorporated		
			47-0858534	3202702			Optum Bank, Inc	UT	NI A	OptumHealth Financial Services, Inc	Ownership		UnitedHealth Group Incorporated		
			36-3437660				Optum Biometrics, Inc	IL	NIA	OptumHealth Care Solutions, LLC	Ownership		UnitedHealth Group Incorporated		
			26-0683057				Optum Care Services Company	TN	NI A	Inspiris, Inc.	Ownership		UnitedHealth Group Incorporated	1	
			83-1959511				Optum Care, Inc.	DE	NIA	Collaborative Care Holdings, LLC	Ownership		UnitedHealth Group Incorporated		
		00000	37-1782217		0001641013		Optum Clinics Holdings, Inc	DE	NI A	Collaborative Care Holdings, LLC	Ownership		UnitedHealth Group Incorporated		
			38-3969193				Optum Clinics Intermediate Holdings, Inc	DE	NIA	Optum Clinics Holdings, Inc.	Ownership		UnitedHealth Group Incorporated	1	
							Optum Digital Health Holdings, LLC	DE	NIA	Consumer Wellness Solutions, Inc.	Ownership	100.000	UnitedHealth Group Incorporated	1	
		00000	98-1325466				Optum Finance (Ireland) Unlimited Company	IRL	NIA	Optum Services (Ireland) Limited	Ownership	100.000	UnitedHealth Group Incorporated		
							Optum Global Solutions (India) Private							1	
			98-1103015				Limited	IND	NIA	Optum Global Solutions International B.V.	Ownership	99.900	UnitedHealth Group Incorporated	1	
							Optum Global Solutions (India) Private			optam drobar obrationo international b.t.					
		00000	98-1103015				Limited	IND	NIA	UnitedHealth International, Inc.	Ownership	0,100	UnitedHealth Group Incorporated	1	
			98-1097776				Optum Global Solutions (Philippines), Inc	PHL	NIA	Optum Global Solutions International B.V.					
			98-1201187						NIA.		Ownership		UnitedHealth Group Incorporated		a
							Optum Global Solutions International B.V			Optum Technology, Inc.	Ownership	100.000	UnitedHealth Group Incorporated		
			04-3574101				Optum Government Solutions, Inc.	DE	NI A	OptumInsight, Inc	Ownership		UnitedHealth Group Incorporated		
							Optum Health & Technology (Hong Kong) Limited							1	
							· · · · · · · · · · · · · · · · · · ·	HKG	NI A	OptumHealth International B.V.	Ownership		UnitedHealth Group Incorporated		
							Optum Health & Technology (India) Private							1	
			98-1095799				Limited	IND	NI A	OptumHealth International B.V.	Ownership		UnitedHealth Group Incorporated		
							Optum Health & Technology (India) Private							1	
			98-1095799				Limited	IND	NIA	United Behavioral Health	Ownership		. UnitedHealth Group Incorporated		
		1			1		Optum Health & Technology (Singapore) Pte.							1	1
		00000	98-1097886				Ltd.	SGP	NIA	OptumHealth International B.V.	Ownership	100.000	UnitedHealth Group Incorporated	l	1
			98-1095879				Optum Health & Technology (UK) Limited	GBR	NIA	Optum UK Solutions Group Limited	Ownership		UnitedHealth Group Incorporated		
	1	00000	20-2149493				Optum Health & Technology (US), LLC	MO	NIA	OptumHealth Holdings, LLC	Ownership		UnitedHealth Group Incorporated	1	1
			20 2110100				Optum Health & Technology Holdings (US), Inc.			op camilour an norunigo, LEO	owner on p		, on tourout in droup moorporated		
		00000	43-1747235				optum nearth a recinicity noruniys (03), 110.	MO	NIA	Optum, Inc.	Ownership	100.000	UnitedHealth Group Incorporated	1	
			.40-1141200				Ortum Haalth & Tashnalamu Canuisaa da Brasil	WO		optum, me.	owner simp		. on realearth or oup meetporated		
		00000	98-1184561				Optum Health & Technology Serviços do Brasil Litda	BRA	NIA	Optum Global Solutions International B.V.	Ownership	99.996	Ilaitadhaolth Crows Incorporated	1	
			90-1184301				2.00.	BHA	NIA	optum Giobal Solutions International B.V.	Ownership	39.990	UnitedHealth Group Incorporated		
							Optum Health & Technology Serviços do Brasil							1	
			98-1184561				Ltda	BRA	NIA	OptumInsight, Inc.	Ownership	0.004	UnitedHealth Group Incorporated		
			98-1276517				Optum Health and Technology FZ-LLC	ARE	NI A	Optum Global Solutions International B.V	Ownership		UnitedHealth Group Incorporated		
										Optum Health & Technology Holdings (US),				1	
			98-1097921				Optum Health Services (Canada) Ltd	CAN	NI A	Inc	Ownership		UnitedHealth Group Incorporated		
			98-1406274				Optum Health Solutions (Australia) Pty Ltd	AUS	NIA	Optum UK Solutions Group Limited	Ownership		UnitedHealth Group Incorporated		
]		98-1147355			·	Optum Health Solutions (UK) Limited	GBR	NIA	Optum UK Solutions Group Limited	Ownership	100.000	UnitedHealth Group Incorporated	l	

	-				-	_	_			1				1	
1	2	3	4	5	6	7	8	9	10	11	12	13	14	15	16
											Туре	lf			
											of Control	Control			
											(Ownership,	is		ls ar	h
						Name of Securities			Relation-		Board.	Owner-		SCA	
								Dami			,				
						Exchange		Domi-	ship		Management,	ship		Filing	5
		NAIC				if Publicly Traded	Names of	ciliary	to		Attorney-in-Fact,	Provide		Re-	
Group		Company	ID	Federal		(U.S. or	Parent, Subsidiaries	Loca-	Reporting	Directly Controlled by	Influence,	Percen-	Ultimate Controlling	quired	d?
Code	Group Name	Code	Number	RSSD	CIK	International)	Or Affiliates	tion	Entity	(Name of Entity/Person)	Other)	tage	Entity(ies)/Person(s)	(Y/N) *
			58-2068880		0001460656		Optum Healthcare of Illinois, Inc.	GA	NIA	Optum Women's and Children's Health. LLC	Ownership	100.000	UnitedHealth Group Incorporated		/
			20-0212381		0001400000		Optum Hospice Pharmacy Services, LLC	DE	NIA	OptumRx Health Solutions, LLC	Ownership	100.000	UnitedHealth Group Incorporated		
0707 Un	nitedHealth Group Incorporated		31-0628424				Optum Insurance of Ohio. Inc.		IA	OptumRx PBM of Maryland, LLC	Ownership	100.000	UnitedHealth Group Incorporated		
	Inteuneantin droup Incorporateu		46-4734521						NIA	Optum Labs. Inc.		100.000	UnitedHealth Group Incorporated		
							Optum Labs Dimensions, Inc.				Ownership				
			98-1249178				Optum Labs International (UK) Ltd.	GBR	NIA	Optum, Inc.	Ownership	100.000	UnitedHealth Group Incorporated		
			46-1615964				Optum Labs, Inc	DE	NI A	Optum, Inc	Ownership		UnitedHealth Group Incorporated		
		00000	98-1209730				Optum Life Sciences (Canada) Inc	CAN	NI A	OptumInsight Life Sciences, Inc	Ownership	100.000	UnitedHealth Group Incorporated		
							Optum Management Consulting (Shanghai) Co.,			Optum Health & Technology Holdings (US),					
		00000	98-1098190				Ltd	CHN	NI A	Inc.	Ownership	100.000	UnitedHealth Group Incorporated		
							Optum Nevada Accountable Care Organization								
			90-1001805				LLC		NIA	Collaborative Care Holdings, LLC	Ownership	100.000	UnitedHealth Group Incorporated		
			58-1873062		0001156286		Optum of New York, Inc.	NY	NIA	Optum Women's and Children's Health, LLC	Ownership.	100.000	UnitedHealth Group Incorporated		
			98-1097761				Optum Operations (Ireland) Limited	IRL		Optum Global Solutions International B.V.	Ownership	100.000	UnitedHealth Group Incorporated		
			00 1001101				Optum Palliative and Hospice Care of			optum arobar obrationo international b.t.					
			20-8911466				Pennsylvania. Inc.	TN	NIA	Hospice Inspiris Holdings, Inc.	Ownership		UnitedHealth Group Incorporated		
			20-0911400				Optum Palliative and Hospice Care of Texas.	IN		Hospice inspirits Hordings, Inc.	Owner simp		on teunearth droup meorporateu		
		00000	00.0011000					-			o 1.1	100.000			
			20-8911303				Inc	TN	NI A	Hospice Inspiris Holdings, Inc.	Ownership	100.000			
			30-0226127				Optum Palliative and Hospice Care, Inc.	DE	NI A	Collaborative Care Holdings, LLC	Ownership	100.000	UnitedHealth Group Incorporated		
			20-4581265				Optum Public Sector Solutions, Inc	DE	NI A	OptumInsight, Inc.	Ownership	100.000	UnitedHealth Group Incorporated		
			46-3328009				Optum Rocket, Inc	DE	NIA	OptumInsight, Inc	Ownership	100.000	UnitedHealth Group Incorporated		
		00000	26-0543382				Optum Senior Services, LLC	AL	NI A	Optum Hospice Pharmacy Services, LLC	Ownership		UnitedHealth Group Incorporated		
										UnitedHealthcare International IX S.à r.I.					
		00000	98-1307821				Optum Services (Ireland) Limited	IRL	NI A		Ownership		UnitedHealth Group Incorporated		
			66-0870003				Optum Services (Puerto Rico) LLC	PR	NI A	UnitedHealthcare International III B.V.	Ownership	100.000	UnitedHealth Group Incorporated		
			45-4683454				Optum Services, Inc.	DE	NIA	Optum. Inc.	Ownership	100.000	UnitedHealth Group Incorporated	-	
							Optum Solutions do Brasil - Tecnologia e			· · · · · · · · · · · · · · · · · · ·				-	
			98-1284698				Serviços de Suporte Ltda.	BRA	NIA	Optum Global Solutions International B.V.	Ownership	100.000	UnitedHealth Group Incorporated		
							Optum Solutions do Brasil — Tecnologia e			optam arobar orrations international bitt					
		00000	98-1284698				Servicos de Suporte Ltda.	BRA	NIA	OptumHealth International B.V.	Ownership	0.000	UnitedHealth Group Incorporated		
			30-1204030				Serviços de Suporte Lida.			Optum Health & Technology Holdings (US),	owner simp		. on teanearth oroup meorporated		
			98-0644599				Outom Outotions UK Undiana Linitad	GBR	NIA		0	100.000	In the discussion of the second second		
							Optum Solutions UK Holdings Limited	DE	NIA NIA	Inc Optum. Inc.	Ownership		UnitedHealth Group Incorporated		
			46-5713629				Optum Technology, Inc.				Ownership	100.000	UnitedHealth Group Incorporated		
			98-1097769				Optum UK Solutions Group Limited	GBR	NI A	Optum Solutions UK Holdings Limited	Ownership	100.000	UnitedHealth Group Incorporated		
			58-2205984		0001460641		Optum Women's and Children's Health, LLC	DE		My Wellness Solutions, LLC	Ownership	100.000	UnitedHealth Group Incorporated	-	
			30-0580620	3119994			Optum, Inc.	DE		United HealthCare Services, Inc.	Ownership	100.000	UnitedHealth Group Incorporated		
			46-3983926				Optum360 Services, Inc.	DE	NIA	Optum Rocket, Inc.	Ownership	69.000	UnitedHealth Group Incorporated		2
			82-3446942				Optum360 Solutions, LLC	DE	NI A	OptumInsight, Inc	Ownership	100.000	UnitedHealth Group Incorporated		
			46-3328307				Optum360, LLC	DE	NI A	Optum Rocket, Inc.	Ownership		UnitedHealth Group Incorporated		
		00000	41-1591944				OptumHealth Care Solutions, LLC	DE	NIA	OptumInsight, Inc.	Ownership		UnitedHealth Group Incorporated		
			47-0858530				OptumHealth Financial Services, Inc.	DE	NI A	OptumHealth Holdings, LLC	Ownership	100.000	UnitedHealth Group Incorporated		
]			47-1192395				OptumHealth Holdings, LLC	DE	NIA	Optum. Inc.	Ownership	100.000	UnitedHealth Group Incorporated	1	
			98-1106868				OptumHealth International B.V.		NIA	Catamaran S.á.r.I.	Ownership	100.000	UnitedHealth Group Incorporated		
		00000					OptumInsight Holdings, LLC	DE	NIA	Optum, Inc.	Ownership	100.000	UnitedHealth Group Incorporated	- [
			04-3383745				OptumInsight Life Sciences, Inc.		NIA	Optuminsight, Inc.	Ownership	100.000	UnitedHealth Group Incorporated	-	
			41-1858498				Optuminsight. Inc.		NIA	OptumInsight Holdings, LLC	Ownership	100.000	UnitedHealth Group Incorporated	-	
			75-2578509		0001600762		OptumInsight, Inc		NIA NIA	OptumRx Holdings . LLC	Ownership	100.000	UnitedHealth Group Incorporated	-	
					0001000/62									-	
			31-1728846				OptumRx Discount Card Services, LLC	DE	NIA	OptumRx PBM of Illinois, Inc.	Ownership	100.000	UnitedHealth Group Incorporated		
			47-4734235				OptumRx Group Holdings, Inc.	DE	NI A	Optum, Inc.	Ownership	100.000	UnitedHealth Group Incorporated	-	
			46-0666840				OptumRx Health Solutions, LLC	DE	NI A	OptumRx Administrative Services, LLC	Ownership	100.000	UnitedHealth Group Incorporated	-	
			80-0870454		0001600637		OptumRx Holdings I, LLC	DE	NI A	OptumRx Group Holdings, Inc	Ownership		UnitedHealth Group Incorporated		
		00000					OptumRx Holdings, LLC	DE	NI A	Optum, Inc.	Ownership	100.000	UnitedHealth Group Incorporated		
			34-1472211				OptumRx Home Delivery of Ohio, LLC	OH	NI A	OptumRx Health Solutions, LLC	Ownership		UnitedHealth Group Incorporated		
			20-0218027				OptumRx IPA III, Inc.	NY	NI A	OptumRx PBM of Maryland, LLC	Ownership	100.000	UnitedHealth Group Incorporated		
			20-0151096				OptumRx NY IPA, Inc.	NY		OptumBx. Inc.	Ownership	100.000	UnitedHealth Group Incorporated	1	1
			20 0101000				ορταπιλ η ΠΛ, Πο.	-	NI /	op tumina, 1110.	omioronity		on tourour in oroup moor porated		

1	2	3	1	5	6	7	8	9	10	11	12	13	14	15	16
	2	5	4	5	0	1	0	9	10	11	Type	If	14	15	10
											of Control	Control			
											(Ownership,	is		ls an	
						Name of Securities			Relation-		Board,	Owner-		SCA	
						Exchange		Domi-	ship		Management,	ship		Filing	
		NAIC				if Publicly Traded	Names of	ciliarv	to		Attorney-in-Fact.	Provide		Re-	
Group		Company	ID	Federal		(U.S. or	Parent, Subsidiaries	Loca-	Reporting	Directly Controlled by	Influence,	Percen-	Ultimate Controlling	quired?	,
Code	Group Name	Code	Number	RSSD	CIK	International)	Or Affiliates	tion	Entity	(Name of Entity/Person)	Other)	tage	Entity(ies)/Person(s)	(Y/N)	*
oouc	Greap Name	00000	27-3419292	ROOD	OIIX	international)	OptumRx of Pennsylvania, LLC	DE	NIA	OptumRx Health Solutions, LLC	Ownership	100.000	UnitedHealth Group Incorporated	(1/13)	-
					0001600760		OptumRx PBM of Illinois, Inc.	DE		OptumRx Administrative Services, LLC			UnitedHealth Group Incorporated		
			11-2581812 88-0361447		0001600760		OptumRx PBM of Maryland, LLC			OptumRx Health Solutions, LLC	Ownership Ownership		UnitedHealth Group Incorporated		
			03-0592263		0001601641			PA			Ownership		UnitedHealth Group Incorporated		
		00000	26-1424534		0001601641		OptumRx PBM of Pennsylvania, LLC OptumRx PBM of Puerto Rico, LLC	PA		OptumRx of Pennsylvania, LLC OptumRx PBM of Maryland, LLC	Ownership		UnitedHealth Group Incorporated		
			38-3693753				OptumRx PBM of Piecrosin, LLC			OptumRx PBM of Illinois, Inc.	Ownership		UnitedHealth Group Incorporated		
			16-1767416				OptumRx PBM of Wisconsin, LLC OptumRx PD of Pennsylvania, LLC				Ownership				
								PA		OptumRx of Pennsylvania, LLC OptumRx Health Solutions, LLC	Ownership		UnitedHealth Group Incorporated		
			88-0373347				OptumRx Pharmacy of Nevada, Inc.						UnitedHealth Group Incorporated		
		00000	47-3146510				OptumRx Pharmacy, Inc.	DE		OptumRx, Inc.	Ownership		UnitedHealth Group Incorporated		
		00000	33-0441200		000000004		OptumRx, Inc.	CA		OptumRx Holdings, LLC	Ownership		UnitedHealth Group Incorporated		
		00000	59-3125869		0000898831		Orlando Center for Outpatient Surgery, L.P.	GA		Surgical Health of Orlando, Inc.	Ownership		UnitedHealth Group Incorporated		2
		00000	46-2881462				Orthology Mid-Atlantic, Inc	DE		Orthology, Inc.	Ownership		UnitedHealth Group Incorporated		
		00000	46-2742615				Orthology, Inc.	DE		UnitedHealth Group Ventures, LLC	Ownership		UnitedHealth Group Incorporated		2
		00000	13-3960641		0001342696		OrthoNet Holdings, Inc	DE		OptumHealth Care Solutions, LLC	Ownership		UnitedHealth Group Incorporated		
		00000	13-3818652				OrthoNet LLC	NY		OrthoNet Holdings, Inc	Ownership		UnitedHealth Group Incorporated		
		00000	13-4025898				OrthoNet New York IPA, Inc	NY		OrthoNet Holdings, Inc	Ownership		UnitedHealth Group Incorporated		
		00000	30-0029448				OrthoNet of the Mid-Atlantic, Inc	DE		OrthoNet Holdings, Inc	Ownership		UnitedHealth Group Incorporated		
			26-2884306				OrthoNet of the South, Inc	DE		OrthoNet Holdings, Inc	Ownership		UnitedHealth Group Incorporated		
		00000	46-1581769				OrthoNet Services, Inc	DE		OrthoNet Holdings, Inc	Ownership		UnitedHealth Group Incorporated		
		00000	20-0221966				OrthoNet West, Inc	DE		OrthoNet Holdings, Inc	Ownership		UnitedHealth Group Incorporated		
		00000	41-1921007				Ovations, Inc	DE		United HealthCare Services, Inc	Ownership		UnitedHealth Group Incorporated		
		00000	06-1587795				Oxford Benefit Management, Inc	CT		Oxford Health Plans LLC	Ownership		UnitedHealth Group Incorporated		
	UnitedHealth Group Incorporated	78026	22-2797560				Oxford Health Insurance, Inc	NY		UnitedHealthcare Insurance Company	Ownership		UnitedHealth Group Incorporated		
0707	UnitedHealth Group Incorporated	96798	06-1181201				Oxford Health Plans (CT), Inc	CT		Oxford Health Plans LLC	Ownership		UnitedHealth Group Incorporated		
	UnitedHealth Group Incorporated	95506	22-2745725				Oxford Health Plans (NJ), Inc	NJ		Oxford Health Plans LLC	Ownership		UnitedHealth Group Incorporated		
0707	UnitedHealth Group Incorporated	95479	06-1181200				Oxford Health Plans (NY), Inc.	NY		Oxford Health Plans LLC	Ownership		UnitedHealth Group Incorporated		
		00000	52-2443751				Oxford Health Plans LLC	DE		UnitedHealth Group Incorporated	Ownership		UnitedHealth Group Incorporated		
		00000	27-0008097				P2P Link, LLC	DE	NIA	SRPS, LLC	Ownership		UnitedHealth Group Incorporated		
							PacifiCare Life and Health Insurance Company								
	UnitedHealth Group Incorporated	70785	35-1137395					IN	IA	United HealthCare Services, Inc.	Ownership	100.000	UnitedHealth Group Incorporated		
	UnitedHealth Group Incorporated		95-2829463				PacifiCare Life Assurance Company	CO	IA	United HealthCare Services, Inc	Ownership		UnitedHealth Group Incorporated		
	UnitedHealth Group Incorporated	95617	94-3267522		0001225819		PacifiCare of Arizona, Inc.	AZ		United HealthCare Services, Inc.	Ownership	100.000	UnitedHealth Group Incorporated		
0707	UnitedHealth Group Incorporated	95434	84-1011378		0001225822		PacifiCare of Colorado, Inc	CO	IA	United HealthCare Services, Inc	Ownership		UnitedHealth Group Incorporated		
	UnitedHealth Group Incorporated		86-0875231		0001225835		PacifiCare of Nevada, Inc.	NV	IA	United HealthCare Services, Inc.	Ownership	100.000	UnitedHealth Group Incorporated		
							Pacífico S.A. Entidad Prestadora de Salud	PER	NI A	Empremédica S. A	Ownership		UnitedHealth Group Incorporated		
		00000	62-1595402				Paoli Ambulatory Surgery Center	PA		SCA-Paoli, LLC	Ownership	51.000	UnitedHealth Group Incorporated		2
			20-4127100		0001711091		Parkway Surgery Center, LLC	DE	NI A	SCA-Hagerstown, LLC	Ownership		UnitedHealth Group Incorporated		2
		00000	63-1271644		0001412424		Pasteur Plaza Surgery Center GP, Inc.		NI A	ASC Network, LLC	Ownership		UnitedHealth Group Incorporated		
		00000					Patrimonio Autónomo Nueva Clinica - PANC	COL	NI A	Clínica del Country S.A.	Ownership		UnitedHealth Group Incorporated		
							Patrimonio Autónomo Nueva Clinica - PANC	COL		Banmédica Internacional SpA	Ownership		UnitedHealth Group Incorporated		
			62-1451147				Payment Resolution Services, LLC	TN		OptumInsight, Inc.	Ownership		UnitedHealth Group Incorporated		
			75-3265056				PCCCV. Inc.	CA	NI A	PrimeCare Medical Network, Inc.	Ownership		UnitedHealth Group Incorporated		
										New Orleans Regional Physician Hospital					
0707	UnitedHealth Group Incorporated		20-5662149				Peoples Health, Inc	LA		Organization, L.L.C.	Ownership	100.000	UnitedHealth Group Incorporated	I	
		00000					Perham Physical Therapy, LTD.	MN		Orthology. Inc.	Ownership		UnitedHealth Group Incorporated		
			23-2171049				Pharmacy Software Holdco, Inc.	PA		OptumRx Administrative Services, LLC	Ownership		UnitedHealth Group Incorporated		
		00000	35-2288416	1			PHC Subsidiary Holdings, LLC	TX		United HealthCare Services, Inc.	Ownership		UnitedHealth Group Incorporated		
			81-2902954				Physician Alliance of the Rockies, LLC	CO		New West Physicians. Inc.	Ownership		UnitedHealth Group Incorporated		
		00000	59-3438026				PHYSICIANS DAY SURGERY CENTER, LLC	IL		SCA-Naples, LLC	Ownership		UnitedHealth Group Incorporated		
0707	UnitedHealth Group Incorporated		04-3677255				Physicians Health Choice of Texas, LLC	TX		PHC Subsidiary Holdings. LLC	Ownership		UnitedHealth Group Incorporated		1
	an toalour in droup moor por a tou		52-1162824				Physicians Health Plan of Maryland, Inc.	MD		United HealthCare Services, Inc.	Ownership		UnitedHealth Group Incorporated		
								···· <i>·</i> ······		Amil Assistência Médica Internacional S.A.	•				
		00000	98-1388873				Plano de Saúde Ana Costa Ltda.	BRA	NIA	Anna Assistantia mourea internacional S.A.	Ownership	74.860	UnitedHealth Group Incorporated		
		00000	98-1388873				Plano de Saúde Ana Costa Ltda.	BRA		Santos Administração e Participações S.A	Ownership		UnitedHealth Group Incorporated		
			6100001 -00				ו ומווט עט טמטעט אוום טטפנם בנעם.	UIN		ountos nuministração e rarticipações 3.A		£J. 140	on touroatti uroup moorporated		

1 Group Code	2 Group Name	3 NAIC Company Code 	4 ID Number 66-0742844 13-3613705 80-0670247 26-3148744 59-316848 56-2422696 98-1083164 47-5563848 46-5415205 65-0392785 65-0392785	5 6 Federal RSSD CIK	7 Name of Securities Exchange if Publicly Traded (U.S. or International)	8 Names of Parent, Subsidiaries Or Affiliates Plus One Health Management Puerto Rico, Inc. Plus One Holdings, Inc. PMI Acquisition, LLC PMSI Holdings, LLC PMSI Holdings, LLC	9 Domi- ciliary Loca- tion	NIA	11 Directly Controlled by (Name of Entity/Person) Plus One Holdings, Inc.	12 Type of Control (Ownership, Board, Management, Attorney-in-Fact, Influence, Other)		14 Ultimate Controlling Entity(ies)/Person(s) Uni tedHeal th Group Incorporated	15 Is an SCA Filing Re- quired? (Y/N)	16 , , ,
	Group Name	Company Code	Number 66-0742844 13-3613705 80-0670247 26-3148744 59-3166848 56-2422696 98-1083164 47-5563848 46-5415205 65-0392785	RSSD CIK	Exchange if Publicly Traded (U.S. or	Parent, Subsidiaries Or Affiliates Plus One Health Management Puerto Rico, Inc. Plus One Holdings, Inc. PMI Acquisition, LLC PMSI Holdings, LLC PMSI Settlement Solutions, LLC	ciliary Loca- tion	ship to Reporting Entity	(Name of Entity/Person) Plus One Holdings, Inc OptumHealth Care Solutions, LLC	of Control (Ownership, Board, Management, Attorney-in-Fact, Influence, Other)	Control is Owner- ship Provide Percen- tage	Entity(ies)/Person(s) UnitedHealth Group Incorporated	SCA Filing Re- quired?	*
	Group Name	Company Code	Number 66-0742844 13-3613705 80-0670247 26-3148744 59-3166848 56-2422696 98-1083164 47-5563848 46-5415205 65-0392785	RSSD CIK	Exchange if Publicly Traded (U.S. or	Parent, Subsidiaries Or Affiliates Plus One Health Management Puerto Rico, Inc. Plus One Holdings, Inc. PMI Acquisition, LLC PMSI Holdings, LLC PMSI Settlement Solutions, LLC	ciliary Loca- tion	ship to Reporting Entity	(Name of Entity/Person) Plus One Holdings, Inc OptumHealth Care Solutions, LLC	(Ownership, Board, Management, Attorney-in-Fact, Influence, Other) Ownership	is Owner- ship Provide Percen- tage	Entity(ies)/Person(s) UnitedHealth Group Incorporated	SCA Filing Re- quired?	*
	Group Name	Company Code	Number 66-0742844 13-3613705 80-0670247 26-3148744 59-3166848 56-2422696 98-1083164 47-5563848 46-5415205 65-0392785	RSSD CIK	Exchange if Publicly Traded (U.S. or	Parent, Subsidiaries Or Affiliates Plus One Health Management Puerto Rico, Inc. Plus One Holdings, Inc. PMI Acquisition, LLC PMSI Holdings, LLC PMSI Settlement Solutions, LLC	ciliary Loca- tion	ship to Reporting Entity	(Name of Entity/Person) Plus One Holdings, Inc OptumHealth Care Solutions, LLC	Board, Management, Attorney-in-Fact, Influence, Other) Ownership	Owner- ship Provide Percen- tage	Entity(ies)/Person(s) UnitedHealth Group Incorporated	SCA Filing Re- quired?	*
	Group Name	Company Code	Number 66-0742844 13-3613705 80-0670247 26-3148744 59-3166848 56-2422696 98-1083164 47-5563848 46-5415205 65-0392785	RSSD CIK	Exchange if Publicly Traded (U.S. or	Parent, Subsidiaries Or Affiliates Plus One Health Management Puerto Rico, Inc. Plus One Holdings, Inc. PMI Acquisition, LLC PMSI Holdings, LLC PMSI Settlement Solutions, LLC	ciliary Loca- tion	ship to Reporting Entity	(Name of Entity/Person) Plus One Holdings, Inc OptumHealth Care Solutions, LLC	Board, Management, Attorney-in-Fact, Influence, Other) Ownership	Owner- ship Provide Percen- tage	Entity(ies)/Person(s) UnitedHealth Group Incorporated	SCA Filing Re- quired?	*
	Group Name	Company Code	Number 66-0742844 13-3613705 80-0670247 26-3148744 59-3166848 56-2422696 98-1083164 47-5563848 46-5415205 65-0392785	RSSD CIK	Exchange if Publicly Traded (U.S. or	Parent, Subsidiaries Or Affiliates Plus One Health Management Puerto Rico, Inc. Plus One Holdings, Inc. PMI Acquisition, LLC PMSI Holdings, LLC PMSI Settlement Solutions, LLC	ciliary Loca- tion	ship to Reporting Entity	(Name of Entity/Person) Plus One Holdings, Inc OptumHealth Care Solutions, LLC	Management, Attorney-in-Fact, Influence, Other) Ownership Ownership	ship Provide Percen- tage	Entity(ies)/Person(s) UnitedHealth Group Incorporated	Filing Re- quired?	*
	Group Name	Company Code	Number 66-0742844 13-3613705 80-0670247 26-3148744 59-3166848 56-2422696 98-1083164 47-5563848 46-5415205 65-0392785	RSSD CIK	if Publicly Traded (U.S. or	Parent, Subsidiaries Or Affiliates Plus One Health Management Puerto Rico, Inc. Plus One Holdings, Inc. PMI Acquisition, LLC PMSI Holdings, LLC PMSI Settlement Solutions, LLC	ciliary Loca- tion	to Reporting Entity NIA NIA	(Name of Entity/Person) Plus One Holdings, Inc OptumHealth Care Solutions, LLC	Attorney-in-Fact, Influence, Other) Ownership Ownership	Provide Percen- tage 100.000	Entity(ies)/Person(s) UnitedHealth Group Incorporated	Re- quired?	*
	Group Name	Company Code	Number 66-0742844 13-3613705 80-0670247 26-3148744 59-3166848 56-2422696 98-1083164 47-5563848 46-5415205 65-0392785	RSSD CIK	(U.Ś. or	Parent, Subsidiaries Or Affiliates Plus One Health Management Puerto Rico, Inc. Plus One Holdings, Inc. PMI Acquisition, LLC PMSI Holdings, LLC PMSI Settlement Solutions, LLC	Loca- tion	Reporting Entity NIA NIA	(Name of Entity/Person) Plus One Holdings, Inc OptumHealth Care Solutions, LLC	Influence, Other) Ownership	Percen- tage	Entity(ies)/Person(s) UnitedHealth Group Incorporated	quired?	*
	Group Name	Code 	Number 66-0742844 13-3613705 80-0670247 26-3148744 59-3166848 56-2422696 98-1083164 47-5563848 46-5415205 65-0392785	RSSD CIK		Or Affiliates Plus One Health Management Puerto Rico, Inc. Plus One Holdings, Inc. PMI Acquisition, LLC PMSI Holdings, LLC PMSI Holdings, LLC	tion PR DE DE	Entity NIA NIA NIA	(Name of Entity/Person) Plus One Holdings, Inc OptumHealth Care Solutions, LLC	Other)	tage	Entity(ies)/Person(s) UnitedHealth Group Incorporated		*
	Group Name		66-0742844 13-3613705 80-0670247 26-3148744 59-3166848 56-2422696 98-1083164 47-5563848 46-5415205 65-0392785		International)	Plus One Health Management Puerto Rico, Inc. Plus One Holdings, Inc. PMI Acquisition, LLC PMSI Holdings, LLC PMSI Settlement Solutions, LLC	PR DE DE	NIA NIA NIA	Plus One Holdings, Inc OptumHealth Care Solutions, LLC	Ownership Ownership		UnitedHealth Group Incorporated	(Y/N)	*
			13-3613705 80-0670247 26-3148744 59-3166848 56-2422696 98-1083164 47-5563848 65-0322785	0001352096		Plus One Holdings, Inc. PMI Acquisition, LLC PMSI Holdings, LLC PMSI Betliement Solutions, LLC	DE	NIA	OptumHealth Care Solutions, LLC	Ownership	100.000			
			13-3613705 80-0670247 26-3148744 59-3166848 56-2422696 98-1083164 47-5563848 65-0322785	0001352096		Plus One Holdings, Inc. PMI Acquisition, LLC PMSI Holdings, LLC PMSI Betliement Solutions, LLC	DE	NIA	OptumHealth Care Solutions, LLC	Ownership	100.000			
			13-3613705 80-0670247 26-3148744 59-3166848 56-2422696 98-1083164 47-5563848 65-0322785	0001352096		PMI Acquisition, LLC PMSI Holdings, LLC PMSI Settlement Solutions, LLC	DE	NIA	OptumHealth Care Solutions, LLC	Ownership	100.000			
			80-0670247 26-3148744 59-3166848 56-2422696 98-1083164 47-5563848 46-5415205 65-0392785	0001352096		PMI Acquisition, LLC PMSI Holdings, LLC PMSI Settlement Solutions, LLC	DE	NI A						
			26-3148744 59-3166848 56-2422696 98-1083164 47-5563848 46-5415205 65-0392785	0001352096		PMSI Holdings, LLC PMSI Settlement Solutions, LLC	DE			Ownership		UnitedHealth Group Incorporated		
			59-3166848 56-2422696 98-1083164 47-5563848 46-5415205 65-0392785	0001352096		PMSI Settlement Solutions, LLC		NIA	Progressive Enterprises Holdings, Inc.	Ownership		UnitedHealth Group Incorporated		
			56-2422696 98-1083164 47-5563848 46-5415205 65-0392785	0001352096			FL		PMSI Holdings, LLC	Ownership		UnitedHealth Group Incorporated		
			98-1083164 47-5563848 46-5415205 65-0392785				FL		PMSI Holdings, LLC	Ownership		UnitedHealth Group Incorporated		
			47-5563848 46-5415205 65-0392785			Polar II Fundo de Investimento em	F L		UnitedHealthcare International IV S.á r.I.	ownership				
			47-5563848 46-5415205 65-0392785				004		UnitedHealthcare international iv S.a r.i.	a	100,000			
		00000 00000 00000 00000 00000 00000	46-5415205 65-0392785			Participações Multiestrategia	BRA	NIA		Ownership		UnitedHealth Group Incorporated		
		00000 00000 00000 00000 	65-0392785	1		Polo Holdco, LLC	DE		Collaborative Care Holdings, LLC	Ownership		UnitedHealth Group Incorporated		
						POMCO Network, Inc.	NY		POMCO, Inc.	Ownership		UnitedHealth Group Incorporated		
		00000 	16_2075220			POMCO of Florida Ltd., Inc	FL		UMR, Inc	Ownership		UnitedHealth Group Incorporated		
		00000				POMCO West, Inc.	DE	NI A	POMCO, Inc.	Ownership		UnitedHealth Group Incorporated		
		00000	. 15-0581348			POMCO, Inc.	NY		UMR, Inc.	Ownership		UnitedHealth Group Incorporated		
			45-0482796			Pomcoplus, LLC	NY		UMR, Inc	Ownership		UnitedHealth Group Incorporated		
			33-0261822			Pomerado Outpatient Surgical Center, Inc	CA	NIA	ASC Network, LLC	Ownership		UnitedHealth Group Incorporated		
.0707 Un i			33-0752699	0001141513		Pomerado Outpatient Surgical Center, L.P.	CA	NI A	Pomerado Outpatient Surgical Center, Inc	Ownership		UnitedHealth Group Incorporated		
_0707 Un i		00000	65-0683927			Preferred Care Partners Holding, Corp.	FL		United HealthCare Services, Inc.	Ownership		UnitedHealth Group Incorporated		
_0707 Uni			26-1845018			Preferred Care Partners Medical Group, Inc.	FL		Preferred Care Partners Holding, Corp.	Ownership.		UnitedHealth Group Incorporated		
	tedHealth Group Incorporated	11176	65-0885893			Preferred Care Partners, Inc.	FL		Preferred Care Partners Holding, Corp.	Ownership		UnitedHealth Group Incorporated		
			75-3265059			Premier Choice ACO. Inc.	CA		PrimeCare Medical Network, Inc.	Ownership		UnitedHealth Group Incorporated		
			10-02000000						SCA Premier Surgery Center of Louisville,	owner simp		on tearearth droup meorporated		
		00000	72-1378216	0001420608		Premier Surgery Center of Louisville, L.P				Ownership	51,000	UnitedHealth Group Incorporated		
										Ownership				4
			88-0253112			Prime Health, Inc.	NV		Sierra Health Services, Inc.			UnitedHealth Group Incorporated		
		00000	33-0607478			PrimeCare Medical Network, Inc.	CA		NAMM Holdings, Inc.	Ownership		UnitedHealth Group Incorporated		
		00000	87-0757397			PrimeCare of Citrus Valley, Inc.	CA		PrimeCare Medical Network, Inc.	Ownership		UnitedHealth Group Incorporated		
		00000	33-0674407			PrimeCare of Corona, Inc.	CA		PrimeCare Medical Network, Inc.	Ownership		UnitedHealth Group Incorporated		
		00000	33-0674401			PrimeCare of Hemet Valley, Inc.	CA		PrimeCare Medical Network, Inc.	Ownership		UnitedHealth Group Incorporated		
		00000	33-0674408			PrimeCare of Inland Valley, Inc	CA		PrimeCare Medical Network, Inc	Ownership		UnitedHealth Group Incorporated		
		00000	33-0674402			PrimeCare of Moreno Valley, Inc	CA		PrimeCare Medical Network, Inc.	Ownership		UnitedHealth Group Incorporated		
			33-0674400			PrimeCare of Redlands, Inc	CA		PrimeCare Medical Network, Inc	Ownership		UnitedHealth Group Incorporated		
		00000	33-0674404			PrimeCare of Riverside, Inc.	CA		PrimeCare Medical Network, Inc.	Ownership		UnitedHealth Group Incorporated		
		00000	14-1915328			PrimeCare of San Bernardino, Inc.	CA	NI A	PrimeCare Medical Network, Inc.	Ownership	100.000	UnitedHealth Group Incorporated		
			33-0698439			PrimeCare of Sun City, Inc.	CA	NIA	PrimeCare Medical Network, Inc.	Ownership	100.000	UnitedHealth Group Incorporated		
			33-0674409			PrimeCare of Temecula, Inc.	CA	NI A	PrimeCare Medical Network, Inc.	Ownership		UnitedHealth Group Incorporated		
			14-1873402			Procura Management, Inc.	DE	NIA	Healthcare Solutions, Inc.	Ownership	100.000	UnitedHealth Group Incorporated		
			27-4371197			Progressive Enterprises Holdings, Inc.	DE	NI A	OptumRx, Inc.	Ownership		UnitedHealth Group Incorporated		
		00000	31-1192384			Progressive Medical, LLC	OH	NI A	PMI Acquisition, LLC	Ownership	100.000	UnitedHealth Group Incorporated		
			32-0229091	0001427563		ProHEALTH Fitness of Lake Success, LLC	NY		ProHEALTH Medical Management, LLC	Ownership		UnitedHealth Group Incorporated		
			47-1049961			ProHEALTH Medical Management, LLC	DE		Collaborative Care Holdings, LLC	Ownership		UnitedHealth Group Incorporated		2
			45-5470737			ProHealth Physicians ACO, LLC	CT		ProHealth Physicians, Inc.	Ownership		UnitedHealth Group Incorporated		1
			06-1446075			ProHealth Physicians, Inc.	CT		Polo Holdco, LLC	Ownership		UnitedHealth Group Incorporated		
			32-0455430			ProHealth Proton Center Management, LLC			ProHEALTH Medical Management, LLC	Ownership		UnitedHealth Group Incorporated		1
			02-0400400			Promotora Country S.A.			Banmédica S.A.	Ownership		UnitedHealth Group Incorporated		
			22 2402106											
			22-3493126			Pronounced Health Solutions, Inc.			My Wellness Solutions, LLC	Ownership		UnitedHealth Group Incorporated		
		00000	0. 1400707			Prosemedic S.A.C.			Pacífico S.A. Entidad Prestadora de Salud .	Ownership		UnitedHealth Group Incorporated		1
			. 62-1488737	0000882171		Pueblo Ambulatory Surgery Center, LLC	KY		SC Affiliates, LLC	Ownership		UnitedHealth Group Incorporated		
		00000	93-1068319			Pueblo-SCA Surgery Center, LLC	DE		SC Affiliates, LLC	Ownership		UnitedHealth Group Incorporated		
		00000	46-3901920			QoL Acquisition Holdings Corp.	DE		Genoa Healthcare, Inc.	Ownership		UnitedHealth Group Incorporated		
		00000	52-2016292			Quality Software Services, Inc	MD		OptumInsight, Inc	Ownership		UnitedHealth Group Incorporated		
			35-2493256			Rally Health, Inc.	DE		Optum Digital Health Holdings, LLC	Ownership		UnitedHealth Group Incorporated		
		00000	80-0947972			Real Appeal, Inc.	DE		Rally Health, Inc.	Ownership		UnitedHealth Group Incorporated		
		00000				Recaudación y Cobranzas Honodav Ltda.	CHL	NI A	Clínica Dávila y Servicios Médicos S.A.	Ownership		UnitedHealth Group Incorporated	1	1

1	2	3	4	5	6	7	8	9	10	11	12	13	14	15	16
											Туре	lf			
											of Control	Control			
											(Ownership,	is		ls an	
						Name of Securities			Relation-		Board,	Owner-		SCA	
						Exchange		Domi-	ship		Management,	ship		Filina	
		NIAIO					Number	-	· .					5	
-		NAIC	-			if Publicly Traded	Names of	ciliary	to		Attorney-in-Fact,	Provide		Re-	
Group		Company	ID	Federal		(U.S. or	Parent, Subsidiaries	Loca-	Reporting	Directly Controlled by	Influence,	Percen-	Ultimate Controlling	quired?	2
Code	Group Name	Code	Number	RSSD	CIK	International)	Or Affiliates	tion	Entity	(Name of Entity/Person)	Other)	tage	Entity(ies)/Person(s)	(Y/N)	*
		00000	94-3115625				Redlands Ambulatory Surgery Center	CA	NIA	Redlands-SCA Surgery Centers, Inc.	Ownership		UnitedHealth Group Incorporated		
		00000	94-3115627				Redlands-SCA Surgery Centers, Inc.	CA	NI A	SC Affiliates, LLC	Ownership		UnitedHealth Group Incorporated		
			82-3745100				Reliant MSO, LLC	DE	NIA	Collaborative Care Holdings, LLC	Ownership		UnitedHealth Group Incorporated		
			32-0543788				Renai Health Holdings, Inc.	DE	NIA	UnitedHealth Group Ventures, LLC	Ownership		UnitedHealth Group Incorporated		
		00000	82-3161933				Renai Health IPA, LLC	DE.	NIA	Renai Health Holdings, Inc.	Ownership	100.000	UnitedHealth Group Incorporated		
			82-3130872				Renai Health Management. LLC	DE	NIA	Renai Health Holdings, Inc.	Ownership		UnitedHealth Group Incorporated		
			46-0758315		0001748631		River Valley ASC, LLC	CO	NIA.	SCA-River Valley, LLC	Ownership		UnitedHealth Group Incorporated		2
			32-0500242				Riverside Medical Management, LLC	DE	NI A	ProHEALTH Medical Management, LLC	Ownership		UnitedHealth Group Incorporated		
			02 0000212				Rocky Mountain Health Maintenance			The Energy more an indiagonetic, EEe	canor on p				
0707 United	lealth Group Incorporated	95482	84-0614905				Organization, Incorporated	CO	IA	United HealthCare Services, Inc.	Ownership	100,000	UnitedHealth Group Incorporated		
	warth droup moorporated						Rocky Mountain Health Management Corporation			Rocky Mountain Health Maintenance	omiorantp		on concartin or oup moor por a cou		
			84-1009248	1	0001525331		nooky muuntani neartii manayement ourporation	CO	NIA	Organization, Incorporated	Ownership.	100 000	UnitedHealth Group Incorporated	1	
			04-1009240		0001525551			00	NIA		ownership		on teunearth droup moorporateu		
0707 UnitedH	hallah Onen laana sasaad	47004	84-1224718				Rocky Mountain HealthCare Options, Inc.	CO	IA	Rocky Mountain Health Maintenance Organization, Incorporated	Ownership	100.000	UnitedHealth Group Incorporated		
	lealth Group Incorporated		84-1224718												
		00000					Saden S.A.	CHL	NI A	Banmédica S.A.	Ownership		UnitedHealth Group Incorporated		
		00000					Saden S.A.	CHL	NI A	Clínica Dávila y Servicios Médicos S.A	Ownership		UnitedHealth Group Incorporated		
			74-2462470		0001332200		Salem Surgery Center, LLC	OR	NI A	Surgicare of Salem, LLC	Ownership		UnitedHealth Group Incorporated		
			45-2219585		0001522802		Salveo Specialty Pharmacy, Inc.	DE	NI A	OptumRx Administrative Services, LLC	Ownership		UnitedHealth Group Incorporated		
			27-3787593		0001699232		Sand Lake SurgiCenter, LLC	CO	NI A	SCA-Sand Lake, LLC	Ownership		UnitedHealth Group Incorporated		
			91-2127820				Santa Cruz Endoscopy Center, LLC	CA	NI A	SCA Pacific Holdings, Inc	Ownership		UnitedHealth Group Incorporated		
		00000					Santa Helena Assistência Médica S.A	BRA	NI A	Elual Participações S.A	Ownership		UnitedHealth Group Incorporated		
										Amil Assistência Médica Internacional S.A.					
		00000					Santa Helena Assistência Médica S.A	BRA	NI A		Ownership		UnitedHealth Group Incorporated		
										Amil Assistência Médica Internacional S.A.					
		00000					Santos Administração e Participações S.A	BRA	NI A		Ownership		UnitedHealth Group Incorporated		
		00000	27-4028885				Savvysherpa Administrative Services, LLC	MN	NI A	Savvysherpa, LLC	Ownership		UnitedHealth Group Incorporated		
		00000					Savvysherpa Asia, Inc	PHL	NI A	Savvysherpa, LLC	Ownership		UnitedHealth Group Incorporated		
		00000	41-1934238				Savvysherpa, LLC	DE	NIA	United HealthCare Services, Inc.	Ownership		UnitedHealth Group Incorporated		
			62-1149229				SC Affiliates, LLC	DE	NIA	Surgical Care Affiliates, LLC	Ownership	100.000	UnitedHealth Group Incorporated		
			47-5537316				SCA Athens. LLC	DE	NIA	SC Affiliates, LLC	Ownership		UnitedHealth Group Incorporated		
		00000	47-5014406				SCA Austin Holdings, LLC	DE	NIA	SC Affiliates, LLC	Ownership		UnitedHealth Group Incorporated		
			47-5051685				SCA Austin Medical Center Holdings, LLC	DE	NIA	SCA Austin Holdings, LLC	Ownership		UnitedHealth Group Incorporated		
			45-4230864				SCA BOSC Holdings, LLC	DE	NIA	National Surgery Centers, LLC	Ownership		UnitedHealth Group Incorporated		
		00000	45-4230864				SCA BOSC Holdings, LLC	DE	NIA	SC Affiliates. LLC	Ownership		UnitedHealth Group Incorporated		
			45-4230864				SCA BOSC Holdings, LLC	DE	NIA	SunSurgery, LLC	Ownership		UnitedHealth Group Incorporated		
			45-4230864				SCA BOSC Holdings, LLC	DE	NIA.	Surgery Center Holding, LLC	Ownership		UnitedHealth Group Incorporated		
			47-2110605				SCA California Surgical Holdings, LLC		NIA	National Surgery Centers, LLC	Ownership		UnitedHealth Group Incorporated		1
			47-3916468				SCA Capital, LLC	DE	NIA	Surgical Care Affiliates, LLC	Ownership		UnitedHealth Group Incorporated		
			47-3916468				SCA Capital, LLC	DE	NIA NIA	SCA Austin Holdings, LLC	Ownership		UnitedHealth Group Incorporated		
			47-5030792 04-3170801				SCA Cedar Park Holdings, LLC SCA Danbury Surgical Center. LLC	DE	NIA NIA	SunSurgery, LLC	Ownership				2
					0000914920								UnitedHealth Group Incorporated		
			62-1535981		0000914920		SCA Development, LLC		NIA	SC Affiliates, LLC	Ownership		UnitedHealth Group Incorporated		
			98-1372069				SCA eCode Solutions Private Limited	IND	NIA	eCode Solutions, LLC	Ownership		UnitedHealth Group Incorporated	·	
			45-4230987				SCA EHSC Holdings, LLC	DE	NIA	National Surgery Centers, LLC	Ownership		UnitedHealth Group Incorporated		
		00000	45-4230987				SCA EHSC Holdings, LLC	DE	NIA	SC Affiliates, LLC	Ownership		UnitedHealth Group Incorporated		
		00000	45-4230987				SCA EHSC Holdings, LLC	DE	NIA	SunSurgery, LLC	Ownership		UnitedHealth Group Incorporated		
		00000	45-4230987				SCA EHSC Holdings, LLC	DE	NI A	Surgery Center Holding, LLC	Ownership		UnitedHealth Group Incorporated		
			47-5512838				SCA EWASC Holdings, LLC	DE	NI A	National Surgery Centers, LLC	Ownership		UnitedHealth Group Incorporated		
			47-5512838				SCA EWASC Holdings, LLC	DE	NI A	SC Affiliates, LLC	Ownership		UnitedHealth Group Incorporated		
		00000	47-5512838				SCA EWASC Holdings, LLC	DE	NIA	SunSurgery, LLC	Ownership		UnitedHealth Group Incorporated		
		00000	47-5512838			· · · · · · · · · · · · · · · · · · ·	SCA EWASC Holdings, LLC	DE	NI A	Surgery Center Holding, LLC	Ownership		UnitedHealth Group Incorporated		
			47-5064834				SCA Hays Holdings, LLC	DE	NIA	SCA Austin Holdings, LLC	Ownership		UnitedHealth Group Incorporated		
			36-4869243				SCA HoldCo, Inc.	DE	NIA	Collaborative Care Holdings, LLC	Ownership		UnitedHealth Group Incorporated		1
		00000	27-1664837				SCA Holding Company, Inc.	DE	NIA	SCA Surgery Holdings, LLC	Ownership		UnitedHealth Group Incorporated		
			47-1256943				SCA Holdings, Inc.	IN	NIA	National Surgery Centers, LLC	Ownership		UnitedHealth Group Incorporated		
		00000	141-1200943	.1			IOUN HUIUIIUS. IIIC.	I IN	LINI A	INALIUIAI SULVEIV CEILEIS, LLC			IUNITEUREATTI UTOUD THCOTDOTATED		

1	2	3	4	5	6	7	8	9	10	11	12	13	14	15	16
											Туре	lf			
											of Control	Control			
											(Ownership,	is		ls an	
						Name of Securities			Relation-		Board,	Owner-		SCA	
						Exchange		Domi-	ship		Management,	ship		Filing	
		NAIC				if Publicly Traded	Names of	ciliary	to		Attorney-in-Fact,	Provide		Re-	
Crown		-		Federal		(U.S. or	Parent, Subsidiaries			Directly Controlled by	Influence,	Percen-	Liltimate Controlling	quired?	,
Group	One North	Company	ID	RSSD	CIK	(0.5. of International)	Or Affiliates	Loca-	Reporting	Directly Controlled by (Name of Entity/Person)	Other)		Ultimate Controlling	(Y/N)	*
Code	Group Name	Code	Number	RSSD	CIK			tion	Entity		•	tage	Entity(ies)/Person(s)	(Y/N)	
		00000	35-2442147				CA Idaho Holdings, LLC	DE	NIA	National Surgery Centers, LLC	Ownership		UnitedHealth Group Incorporated		
			45-4240475				CA IEC Holdings, LLC	DE	NIA NIA	National Surgery Centers, LLC	Ownership		UnitedHealth Group Incorporated		
			45-4240475				CA IEC Holdings, LLC	DE DE		SC Affiliates, LLC	Ownership		UnitedHealth Group Incorporated		
			45-4240475				CA IEC Holdings, LLC		NIA	SunSurgery, LLC	Ownership		UnitedHealth Group Incorporated		
			45-2684108				CA IEC Holdings, LLC CA Indiana Holdings, LLC		NIA	Surgery Center Holding, LLC National Surgery Centers, LLC	Ownership Ownership		UnitedHealth Group Incorporated UnitedHealth Group Incorporated		
			45-2684108				CA Indiana Holdings, LLC CA Indiana Holdings, LLC		NIA	SC Affiliates. LLC	Ownership Ownership		UnitedHealth Group Incorporated		
			45-2684108				CA Indiana Holdings, LLC CA Indiana Holdings, LLC		NIA.	SunSurgery, LLC	Ownership		UnitedHealth Group Incorporated		
			45-2684108				CA Indiana Holdings, LLC CA Indiana Holdings, LLC		NIA NIA	Surgery Center Holding, LLC	Ownership Ownership		UnitedHealth Group Incorporated		
			81-3329679				CA International, LLC		NIA.	SC Affiliates, LLC	Ownership		UnitedHealth Group Incorporated		
			20-8116987				CA Nashville ASC. LLC		NIA	Nashville-SCA Surgery Centers, Inc.	Ownership Ownership		UnitedHealth Group Incorporated		
			20-8116987				CA Nashville ASC, LLC		NIA	SC Affiliates, LLC	Ownership		UnitedHealth Group Incorporated		1
			62-1505276				CA of Clarksville, Inc.		NIA	Surgical Health, LLC	Ownership		UnitedHealth Group Incorporated		
			27-1707364				CA Pacific Holdings, Inc.		NIA	SC Affiliates, LLC	Ownership		UnitedHealth Group Incorporated		
			46-1686425				CA Pennsylvania Holdings, LLC	DE	NIA	Surgery Center Holding, LLC	Ownership		UnitedHealth Group Incorporated		
			40-1000423				CA Premier Surgery Center of Louisville, L			Surgery center norunig, LLC	ownership		on tealearth or oup meorporated		
		00000	72-1386840			5	owneed and a subserve of the constraints, the	DE	NI A	SC Affiliates, LLC	Ownership		UnitedHealth Group Incorporated		
			81-5211225		0001723704	(CA Rockledge JV, LLC		NIA	SCA-Merritt. LLC	Ownership		UnitedHealth Group Incorporated		2
			45-4252645		0001123104		CA ROCS Holdings, LLC	DE	NIA	National Surgery Centers, LLC	Ownership		UnitedHealth Group Incorporated		····· <i>·</i> ·····
			45-4252645				CA ROCS Holdings, LLC	DL	NIA	SC Affiliates. LLC	Ownership		UnitedHealth Group Incorporated		
			45-4252645				CA ROCS Holdings, LLC		NIA	SunSurgery, LLC	Ownership		UnitedHealth Group Incorporated		
			45-4252645				CA ROCS Holdings, LLC		NIA	Surgery Center Holding, LLC	Ownership		UnitedHealth Group Incorporated		
			47-4928368				CA Southwestern PA. LLC		NIA	SC Affiliates. LLC	Ownership		UnitedHealth Group Incorporated		
			47-3165040				CA Specialists of Florida, LLC		NIA	SCA Surgery Holdings, LLC	Ownership		UnitedHealth Group Incorporated		
			46-4898819				CA SSC Holdings, LLC		NIA	National Surgery Centers, LLC	Ownership		UnitedHealth Group Incorporated		
			46-4898819				CA SSC Holdings, LLC		NIA.	SC Affiliates, LLC	Ownership		UnitedHealth Group Incorporated		
			46-4898819				CA SSC Holdings, LLC	DE	NIA	SunSurgery, LLC	Ownership		UnitedHealth Group Incorporated		
		00000	46-4898819				CA SSC Holdings, LLC	DE	NIA	Surgery Center Holding, LLC	Ownership		UnitedHealth Group Incorporated		
		00000	45-4266502				CA SSSC Holdings, LLC	DE	NIA	National Surgery Centers, LLC	Ownership		UnitedHealth Group Incorporated		
		00000	45-4266502				CA SSSC Holdings, LLC		NIA.	SC Affiliates, LLC	Ownership		UnitedHealth Group Incorporated		
			45-4266502				CA SSSC Holdings, LLC	DE	NIA	SunSurgery, LLC	Ownership		UnitedHealth Group Incorporated		
			45-4266502				CA SSSC Holdings, LLC	DE	NI A	Surgery Center Holding, LLC	Ownership		UnitedHealth Group Incorporated		
			47-5038680				CA Stonegate Holdings, LLC	DE	NI A	SCA Austin Holdings, LLC	Ownership		UnitedHealth Group Incorporated		
			63-1286887			<u></u>	CA Surgery Center of Cullman, LLC	DE	NIA	SC Affiliates, LLC	Ownership	100.000	UnitedHealth Group Incorporated		
			26-2602268				CA Surgery Holdings, LLC	DE	NI A	Surgical Care Affiliates, LLC	Ownership		UnitedHealth Group Incorporated		
			46-4774546				CA Surgery Partners, LLC	FL	NI A	National Surgery Centers, LLC	Ownership		UnitedHealth Group Incorporated		
			75-2501088			٤	CA Surgicare of Laguna Hills, LLC	DE	NI A	Surgery Center Holding, LLC	Ownership		UnitedHealth Group Incorporated		
			27-2096767			۶	CA Teammate Support Network	AL	NI A	Surgical Care Affiliates, LLC	Ownership		UnitedHealth Group Incorporated		
			74-2555097				CA-Albuquerque Surgery Properties, Inc		NI A	SC Affiliates, LLC	Ownership		UnitedHealth Group Incorporated		
			47-1807383				CA-Alliance, LLC	DE	NI A	SCA Surgery Holdings, LLC	Ownership		UnitedHealth Group Incorporated		
			82-4763869				CA-Anne Arundel, LLC	CA	NIA	SC Affiliates, LLC	Ownership		UnitedHealth Group Incorporated		
			82-3857984				CA-Bethesda, LLC	TN	NI A	SC Affiliates, LLC	Ownership		UnitedHealth Group Incorporated		
			62-1530120				CA-Blue Ridge, LLC	DE	NI A	SC Affiliates, LLC	Ownership		UnitedHealth Group Incorporated		
			83-1528858				CA-Bonita Springs, LLC	FL	NI A	SC Affiliates, LLC	Ownership		UnitedHealth Group Incorporated		
			82-1980137				CA-Brandon, LLC	AL	NIA	SC Affiliates, LLC	Ownership		UnitedHealth Group Incorporated		
			81-3336088				CA-Brazil, LLC	CA	NI A	SC Affiliates, LLC	Ownership		UnitedHealth Group Incorporated		
			83-1094012				CA-Castle Rock, LLC	DE	NIA	SC Affiliates, LLC	Ownership		UnitedHealth Group Incorporated		
			47-1535510		0001716716		CA-Central Florida, LLC	FL	NI A	SC Affiliates, LLC	Ownership		UnitedHealth Group Incorporated		
			58-1709758				CA-Charleston, LLC	DE	NI A	SCA Surgery Holdings, LLC	Ownership		UnitedHealth Group Incorporated		
			82-4511713				CA-Chatham, LLC	DE	NI A	SC Affiliates, LLC	Ownership		UnitedHealth Group Incorporated		
			83-1093626				CA-Cherry Creek, LLC	DE	NI A	SC Affiliates, LLC	Ownership		UnitedHealth Group Incorporated		
			81-3301058				CA-Chevy Chase, LLC	DE	NI A	SC Affiliates, LLC	Ownership		UnitedHealth Group Incorporated		
			62-1516306				CA-Citrus, Inc	TN	NIA	SC Affiliates, LLC	Ownership		UnitedHealth Group Incorporated		
· ·			93-1047471				CA-Colorado Springs, LLC	DE	NIA	SC Affiliates, LLC	Ownership		UnitedHealth Group Incorporated		

	· · · · · · · · · · · · · · · · · · ·			1		· · · · · · · · · · · · · · · · · · ·		1								
1	2	3	4	5	6	7	8	9	10	11	12	13		14	15	16
						1					Туре	lf				
	1					1					of Control	Control				
	1					1					(Ownership,	is			ls an	
	1								Deterior							
	1					Name of Securities			Relation-		Board,	Owner-			SCA	
	1					Exchange		Domi-	ship		Management,	ship			Filing	
	1	NAIC				if Publicly Traded	Names of	ciliary	to		Attorney-in-Fact,	Provide			Re-	
Group	1	Company	ID	Federal		(U.Ś. or	Parent, Subsidi	iaries Loca-	Reporting	Directly Controlled by	Influence,	Percen-	Ultima	te Controlling	auired?	,
Code	Group Name	Code	Number	RSSD	CIK	International)	Or Affiliates		Entity	(Name of Entity/Person)	Other)	tage		es)/Person(s)	(Y/N)	*
0000			Hambol	TROOD	0		-Columbia, LLC		NIA	SC Affiliates, LLC	Ownership			oup Incorporated		-
			47-4028383				-Davenport, LLC		NIA	SC Affiliates, LLC	Ownership			oup Incorporated		
			82-1470227				-Davenport, LLC -Derry, LLC		NIA.	SC Affiliates, LLC	Ownership Ownership			oup Incorporated		
			81-3734814				-Doral, LLC	DE	NI A	SC Affiliates, LLC	Ownership			oup Incorporated		
			83-1093886				-DRY CREEK, LLC	NM	NIA	SC Affiliates, LLC	Ownership			oup Incorporated		
			83-1102015				-DTC Holdings, LLC	DE	NI A	SC Affiliates, LLC	Ownership			oup Incorporated		
			81-1594261				-Dublin, LLC	DE	NIA	SC Affiliates, LLC	Ownership			oup Incorporated		
		00000	82-2251731				-Edmond, LLC	DE	NIA	SC Affiliates, LLC	Ownership			oup Incorporated		
							-Emmaus Holdings, LLC	DE	NIA	SC Affiliates, LLC	Ownership			oup Incorporated		
			81-3301305				Encinitas, Inc	DE	NI A	Surgical Health, LLC	Ownership			oup Incorporated		
		00000	62-1541235				-Eugene, Inc	TN	NIA	SC Affiliates, LLC	Ownership			oup Incorporated		
							-First Coast, LLC	DE	NI A	SC Affiliates, LLC	Ownership			oup Incorporated		
		00000	62-1551099				-Florence, LLC	DE	NI A	SC Affiliates, LLC	Ownership			oup Incorporated		
		00000	62-1502719				-Fort Walton, Inc	TN	NI A	SC Affiliates, LLC	Ownership			oup Incorporated		
		00000	47-3641516			SCA-	-Franklin, LLC	DE	NI A	SC Affiliates, LLC	Ownership		UnitedHealth Gr	oup Incorporated		
			81-2727879			SCA-	-Frederick, LLC	DE	NIA	SC Affiliates, LLC	Ownership		UnitedHealth Gr	oup Incorporated		
	J	00000	82-3535257			SCA-	-Freeway Holdings, LLC	DE	NI A	SC Affiliates, LLC	Ownership	100.000	UnitedHealth Gr	oup Incorporated		
			93-1067967				-Ft. Myers, LLC		NIA	SC Affiliates, LLC	Ownership			oup Incorporated		
			62-1547690				-Gainesville. LLC	DE	NIA	SC Affiliates, LLC	Ownership			oup Incorporated	-	
	1		81-1956407				-Gladiolus, LLC		NIA	SC Affiliates, LLC	Ownership			oup Incorporated		
	1		82-1438326				-GRANTS PASS. LLC		NIA	SC Affiliates, LLC	Ownership			oup Incorporated		
			81-2376695				-Grove Place, LLC		NIA	SC Affiliates, LLC	Ownership			oup Incorporated		
			47-3466283				-Hagerstown, LLC		NIA	SC Affiliates. LLC	Ownership			oup Incorporated		
		00000	81-4605501				-Hamden, LLC	DE	NIA	SC Affiliates, LLC	Ownership			up Incorporated		
			47-5229514				-Hilton Head, LLC		NIA	SC Affiliates, LLC	Ownership			oup Incorporated		
			62-1506650				-Honolulu, LLC		NIA	SC Affiliates, LLC	Ownership			oup Incorporated		
			81-3445356				-Houston Executive, LLC		NIA	SCA Pacific Holdings, Inc.	Ownership			oup Incorporated		
		00000	81-4905342				Holdinas. LLC		NIA	SCA HoldCo. Inc.	Ownership			oup Incorporated		
	1 (81-1666861				-Illinois, LLC		NIA	SCA Surgery Holdings, LLC	Ownership			oup Incorporated		
			47-3930052				-IT Holdings, LLC		NIA	SC Affiliates, LLC	Ownership			oup Incorporated		
			83-1102109				-Kissing Camels Holdings,		NIA	SC Affiliates, LLC	Ownership			oup Incorporated		
		00000	81-4292506				-Main Street, LLC	LLCDE DE	NIA	SC Affiliates, LLC	Ownership Ownership			oup Incorporated		
			47-1751165				-Marina del Rev. LLC		NIA NIA	SC Affiliates, LLC	Ownership			oup Incorporated		
							-MC VBP, Inc		NIA	SC Affiliates, LLC	Ownership					
			81-1367813											oup Incorporated		
			62-1184188				-Mecklenburg Development (NI A	SC Affiliates, LLC	Ownership			oup Incorporated		
			81-4616104				-Memorial City, LLC	DE	NIA	SC Affiliates, LLC	Ownership			oup Incorporated		
			81-1771410				-Merritt, LLC	DE	NI A	SC Affiliates, LLC	Ownership			oup Incorporated		
	1		82-2455773				-Midlands, LLC	DE	NI A	SC Affiliates, LLC	Ownership			oup Incorporated		
			81-2976543				-Midway Management, LLC	DE	NI A	SC Affiliates, LLC	Ownership			oup Incorporated		
			83-1093787				-Mile High Holdings, LLC .		NI A	SC Affiliates, LLC	Ownership			oup Incorporated		
			80-0070617				-Mobile, LLC	DE	NI A	SC Affiliates, LLC	Ownership			oup Incorporated		
			81-1320467				-Mokena Properties, LLC	DE	NI A	SCA-Mokena, LLC	Ownership			oup Incorporated		
			81-1065674				-Mokena, LLC	DE	NI A	SC Affiliates, LLC	Ownership			oup Incorporated		
		00000	62-1506655				-Mt. Pleasant, LLC	DE	NI A	SC Affiliates, LLC	Ownership			oup Incorporated		
			81-2850365				-Naperville, LLC	DE	NIA	SC Affiliates, LLC	Ownership			oup Incorporated		
		00000	82-3002171				-Naples, LLC	DE	NI A	SC Affiliates, LLC	Ownership			oup Incorporated		
			81-1347328				-ND VBP, Inc	DE	NI A	SC Affiliates, LLC	Ownership		UnitedHealth Gr	oup Incorporated		
		00000	47-4418919			SCA-'	-New Jersey, LLC	DE	NI A	SC Affiliates, LLC	Ownership		UnitedHealth Gr	up Incorporated		
			47-1760663				-Newport Beach, LLC	CA	NIA	SC Affiliates, LLC	Ownership			oup Incorporated		
							nner Centromed S.A.		NI A	Administradora Médica Centromed S.A.	Ownership			oup Incorporated		
			62-1589343				-Northeast Georgia Health		NIA	SCA-Gainesville, LLC	Ownership			oup Incorporated		2
			81-3445510				-Palm Beach MSO Holdings,		NIA	SunSurgery, LLC	Ownership			oup Incorporated	-	
		00000	82-3050836				-Palm Beach, LLC	DE	NIA	SC Affiliates, LLC	Ownership			oup Incorporated	-	
			62-1538850				-Paoli, LLC	DE	NIA	SC Affiliates. LLC	Ownership			up Incorporated		
			- 02 1000000				. uvii, LLV			00 ATTTTAT00, LL0	omoron p			ap moorporated		

1	2	3	4	5	6	7	8	9	10	11	12	13	14	15	16
											Туре	lf			1 1
											of Control	Control			1 1
											(Ownership,			ls an	1 1
												is			1 1
						Name of Securities			Relation-		Board,	Owner-		SCA	1 1
						Exchange		Domi-	ship		Management,	ship		Filing	
		NAIC				if Publicly Traded	Names of	ciliary	to		Attorney-in-Fact,	Provide		Re-	1 1
Group		Company	ID	Federal		(U.S. or	Parent, Subsidiaries	Loca-	Reporting	Directly Controlled by	Influence,	Percen-	Ultimate Controlling	quired?	. /
Code	Group Name	Code	Number	RSSD	CIK	International)	Or Affiliates	tion	Entity	(Name of Entity/Person)	Other)	tage	Entity(ies)/Person(s)	(Y/N)	*
Code	Gloup Maille			ROOD	UK	International)					••.)	0		(1/N)	╞────┦
		00000	47-2785908				SCA-Phoenix, LLC	DE	NIA	SC Affiliates, LLC	Ownership		UnitedHealth Group Incorporated		
		00000	47-1620189				SCA-Pocono, LLC	DE	NI A	SC Affiliates, LLC	Ownership		UnitedHealth Group Incorporated		
		00000	81-4139195				SCA-PORTLAND, LLC	DE	NI A	SC Affiliates, LLC	Ownership		UnitedHealth Group Incorporated		
			81-4304317				SCA-River Valley, LLC	DE	NI A	SC Affiliates, LLC	Ownership		UnitedHealth Group Incorporated		
			47-1647512				SCA-Rockville, LLC	FL	NIA	SC Affiliates, LLC	Ownership		UnitedHealth Group Incorporated		
			81-2963561				SCA-San Diego, Inc.	DE	NI A	Surgical Health, LLC	Ownership		UnitedHealth Group Incorporated		
		00000	94-3138088				SCA-San Luis Obispo, LLC	DE	NIA	SC Affiliates, LLC	Ownership	100,000	UnitedHealth Group Incorporated		
			47-1685878				SCA-Sand Lake, LLC		NIA	SC Affiliates, LLC	Ownership	100.000	UnitedHealth Group Incorporated		1 1
			82-3836843				SCA-Sandusky, LLC	DE	NIA	SC Affiliates, LLC	Ownership		UnitedHealth Group Incorporated		
			88-0185362				SCA-Santa Rosa, Inc.	NV	NIA	SC Affiliates, LLC	Ownership	100.000	UnitedHealth Group Incorporated		1
			62-1179532		0001393275		SCA-Shelby Development Corp.		NIA	SC Affiliates, LLC	Ownership		UnitedHealth Group Incorporated		1
			81-3300613	-	0001000210		SCA-Somerset. LLC		NIA	SCA Surgery Holdings, LLC	Ownership		UnitedHealth Group Incorporated		· · · · · · · · · · · · · · · · · · ·
			81-3300613				SCA-South Carolina. LLC		NIA NIA	SCA Surgery Holdings, LLC			UnitedHealth Group Incorporated		· · · · · · · · · · · · · · · · · · ·
			81-42/593/ 22-3117714				SCA-South Carolina, LLC SCA-South Jersev. LLC	DE	NIA	SC Affiliates, LLC	Ownership		UnitedHealth Group Incorporated		·+
		00000	22-311//14				SCA-South Jersey, LLC	UE	NIA		Ownership		UnitedHealth Group Incorporated		
										National Surgery Centers-Santa Monica, LLC					1 1
			20-3148262				SCA-Sovereign Santa Monica, LLC	DE	NI A		Ownership		UnitedHealth Group Incorporated		
		0000Q	47-2676325				SCA-Sparta, LLC	DE	NI A	SC Affiliates, LLC	Ownership		UnitedHealth Group Incorporated		
		00000	82-4499088				SCA-Spartanburg Holdings, LLC	DE	NIA	SC Affiliates, LLC	Ownership		UnitedHealth Group Incorporated		
		00000	47-4106989				SCA-St. Louis, LLC	MO	NI A	Surgical Health, LLC	Ownership		UnitedHealth Group Incorporated		
			82-3270591				SCA-St. Lucie, LLC	DE	NIA	SC Affiliates, LLC	Ownership		UnitedHealth Group Incorporated		
			81-4371453				SCA-SurgiCare, LLC	IL	NIA	SC Affiliates, LLC	Ownership		UnitedHealth Group Incorporated		1 1
			81-2455241				SCA-Swiftpath, LLC	DE	NIA	SC Affiliates, LLC	Ownership.		UnitedHealth Group Incorporated		1
			0. 2.002				SCA-Tucson Holdings, LLC		NIA	SC Affiliates, LLC	Ownership		UnitedHealth Group Incorporated		
			82-1987225				SCA-VERTA, LLC	DE	NIA	SC Affiliates, LLC	Ownership	100.000	UnitedHealth Group Incorporated		
			82-2294882				SCA-VEINA, EEC		NIA	SC Affiliates, LLC	Ownership		UnitedHealth Group Incorporated		
			82-1449412				SCA-Wake Forest, LLC		NIA	SC Affiliates, LLC					
											Ownership		UnitedHealth Group Incorporated		
			82-3689825				SCA-Westover Hills, LLC	DE	NI A	SC Affiliates, LLC	Ownership		UnitedHealth Group Incorporated		
		00000					SCA-Wilmington, LLC	DE	NI A	SC Affiliates, LLC	Ownership		UnitedHealth Group Incorporated		
			47-2890788				SCA-Wilson, LLC	DE	NI A	SCA Surgery Holdings, LLC	Ownership		UnitedHealth Group Incorporated		
			81-1159878				SCA-Winchester, LLC	DE	NIA	SC Affiliates, LLC	Ownership		UnitedHealth Group Incorporated		
			62-1525777				SCA-Winter Park, Inc	TN	NI A	SC Affiliates, LLC	Ownership		UnitedHealth Group Incorporated		
			82-3528300				SCA-Woodlands Holdings, LLC	DE	NIA	SC Affiliates, LLC	Ownership		UnitedHealth Group Incorporated		
			27-2635371		0001507754		SCP Specialty Infusion, LLC	DE	NI A	BriovaRx Infusion Services, Inc.	Ownership		UnitedHealth Group Incorporated		
		00000	98-1097822				ScriptSwitch Limited	GBR	NIA	Optum UK Solutions Group Limited	Ownership		UnitedHealth Group Incorporated		
										Amil Assistência Médica Internacional S.A.					
			98-1202716	1			Seisa Serviços Integrados de Saúde Ltda.	BRA	NIA		Ownership	100.000	UnitedHealth Group Incorporated	1	1 1
			00 12021 10				condu convição introgrados de cadae Etda			Cemed Care - Empresa de Atendimento Clínico					
			98-1202716				Seisa Serviços Integrados de Saúde Ltda	BRA	NIA	Geral Ltda.	Ownership		UnitedHealth Group Incorporated		
			42-1709357		0001401010				NIA	SCA SSC Holdings, LLC	Ownership Ownership				
					0001421210		Senate Street Surgery Center, LLC	IN					UnitedHealth Group Incorporated		2
		00000	27-1533951		0001487203		Serquinox Holdings LLC	DE	NI A	BriovaRx Infusion Services, Inc	Ownership	100.000	UnitedHealth Group Incorporated		
							Servicios de Entrenamiento en Competencias								1 1
		00000					Clínicas Ltda	CHL	NI A	Clínica Santa María S.A	Ownership		UnitedHealth Group Incorporated		·
							Servicios de Entrenamiento en Competencias								1 1
		00000					Clínicas Ltda	CHL	NI A	Sociedad de Inversiones Santa María S.A	Ownership		UnitedHealth Group Incorporated		
							Servicios Integrados de Salud Ltda.	CHL	NI A	Clínica Dávila y Servicios Médicos S.A	Ownership		UnitedHealth Group Incorporated		
		00000					Servicios Integrados de Salud Ltda	CHL	NI A	Clínica Santa María S.A	Ownership		UnitedHealth Group Incorporated		
							Servicios Médicos Amed Quilpué S.A.	CHL	NIA	Centromed Quilpué S.A.	Ownership.		UnitedHealth Group Incorporated		
							Servicios Médicos Amed Quilpué S.A.	CHL	NIA	Laboratorios Médicos Amed Quilpué S.A	Ownership		UnitedHealth Group Incorporated		
		00000					Servicios Médicos Bío Bío Limitada	CHL	NIA	Clínica Bío Bío S.A.	Ownership		UnitedHealth Group Incorporated		11
							Servicios Médicos Bío Bío Limitada		NIA	Saden S.A.	Ownership		UnitedHealth Group Incorporated		
							Servicios Médicos Ciudad del Mar Ltda.	CHL	NIA	Clínica Ciudad del Mar S.A.	Ownership		UnitedHealth Group Incorporated		
							Servicios Médicos Ciudad del Mar Ltda		NIA	Saden S.A.	Ownership		UnitedHealth Group Incorporated		
									NIA NIA						4
1		00000					Servicios Médicos Santa María Limitada Servicios Médicos Santa María Limitada	CHL	NIA NIA	Sociedad de Inversiones Santa María S.A Clínica Santa María S.A	Ownership Ownership		UnitedHealth Group Incorporated UnitedHealth Group Incorporated		-+
		00000													

1	2	3	1	5	6	7	8	0	10	11	12	13	14	15	16
	2	5	-	5	0	'	8	3	10	11	Type	If	14	15	10
											of Control	Control			
											(Ownership,	is		ls an	
					Na	me of Securities			Relation-		Board,	Owner-		SCA	
						Exchange		Domi-	ship		Management,	ship		Filing	
		NAIC			if I	Publicly Traded	Names of	ciliary	to		Attorney-in-Fact,	Provide		Re-	
Group		Company	ID	Federal		(U.S. or	Parent, Subsidiaries	Loca-	Reporting	Directly Controlled by	Influence.	Percen-	Ultimate Controlling	quired	2
Code	Group Name	Code	Number	RSSD	CIK	International)	Or Affiliates	tion	Entity	(Name of Entity/Person)	Other)	tage	Entity(ies)/Person(s)	(Y/N)	
oouc	Cloup Maine	00000	Number	ROOD		international	Servicios Médicos Vespucio Ltda.	CHL	NIA	Clínica Vespucio S.A.	Ownership	99.000	UnitedHealth Group Incorporated	(1/13)	·
							Servicios Médicos Vespucio Ltda.		NIA	Saden S.A.	Ownership	1.000	UnitedHealth Group Incorporated		
			45-4233576				SharedClarity LLC		NIA	United HealthCare Services, Inc.	Ownership	100.000	UnitedHealth Group Incorporated		
			58-1978974				SHC Atlanta. LLC	DE	NIA	Surgical Health. LLC	Ownership	100.000	UnitedHealth Group Incorporated		
			58-2013443				SHC Austin, Inc.	DE TX	NIA	Surgical Health, LLC	Ownership	100.000	UnitedHealth Group Incorporated		
			58-2062812				SHC Hawthorn, Inc.	IL	NIA	Surgical Health, LLC	Ownership	100.000	UnitedHealth Group Incorporated		
			58-2101924				SHC Melbourne, Inc.	FL	NIA	Surgical Health, LLC	Ownership	100.000	UnitedHealth Group Incorporated		
			62-1223273				Shelby Surgery Properties, Inc.	TN		SC Affiliates. LLC	Ownership.	100.000	UnitedHealth Group Incorporated		
			02-1223213				Sierra Health and Life Insurance Company.		NIA	SU ATTITIATES, LLU	owner simp		on teunearth group moorporateu		
	UnitedHealth Group Incorporated	71420	94-0734860				Inc.	NV	IA	Sierra Health Services. Inc.	Ownership	100.000	UnitedHealth Group Incorporated		
	on teunearth droup incorporated		94-0734860 88-0200415		0000754009		Sierra Health Services, Inc.	NV NV		UnitedHealthcare, Inc.	Ownership	100.000	UnitedHealth Group Incorporated		
			88-0254322				Sierra Health-Care Options, Inc.	NV	NIA	Sierra Health Services, Inc.	Ownership	100.000	UnitedHealth Group Incorporated	-	
			88-0254322					NV	NIA NIA	Sierra Health Services, Inc			UnitedHealth Group Incorporated		
			88-0385705				Sierra Home Medical Products, Inc Sierra Nevada Administrators, Inc	NV	NIA NIA	Sierra Health Services, Inc	Ownership Ownership	100.000	UnitedHealth Group Incorporated UnitedHealth Group Incorporated	-	
			00-0204302				Sierra Nevada Administrators, Inc Sistema de Administración Hospitalaria S.A.C.	INV	INTA	STETTA REALLI SELVICES, INC.	ownersnip		on rednearth group incorporated		
		00000					Sistema de Administración Mospitalaria S.A.C.	PER	NIA	Pacífico S.A. Entidad Prestadora de Salud	Ownership		UnitedHealth Group Incorporated		4
							Orbert Orster Midler Her iteles O A								
							Sobam - Centro Médico Hospitalar S.A.	BRA 	NI A	Santa Helena Assistência Médica S.A Clínica Santa María S.A.	Ownership		UnitedHealth Group Incorporated		
		00000					Sociedad de Inversiones Santa María S.A		NI A		Ownership		UnitedHealth Group Incorporated		
		00000					Sociedad de Inversiones Santa María S.A	CHL	NI A	Clínica Dávila y Servicios Médicos S.A	Ownership	0.257	UnitedHealth Group Incorporated		
							Sociedad Editorial para la Ciencia Limitada.					70.000			
								COL	NI A	Banmédica S.A.	Ownership		UnitedHealth Group Incorporated		2
			20-8433398		0001395142		Somerset Outpatient Surgery, L.L.C.	NJ	NIA	SCA-Somerset, LLC	Ownership		UnitedHealth Group Incorporated		2
		00000	88-0201420				Southwest Medical Associates, Inc.	NV	NI A	Sierra Health Services, Inc	Ownership	100.000	UnitedHealth Group Incorporated		
			38-2609888				Southwest Michigan Health Network Inc.	MI	NIA	UnitedHealthcare, Inc.	Ownership	100.000	UnitedHealth Group Incorporated		
			36-4369359		0001735065		Southwest Surgery Center, LLC	IL	NI A	SCA-Mokena, LLC	Ownership		UnitedHealth Group Incorporated		2
			75-2516426		0001678554		Space Coast Surgical Center, Ltd	FL	NIA	SCA Rockledge JV, LLC	Ownership		UnitedHealth Group Incorporated		
			55-0790742		0001689380		Specialists in Urology Surgery Center, LLC	FL	NI A	SCA Specialists of Florida, LLC	Ownership		UnitedHealth Group Incorporated		
			25-1868213		0001428882		Specialized Pharmaceuticals, Inc.	PA	NIA	QoL Acquisition Holdings Corp	Ownership		UnitedHealth Group Incorporated		
			41-1921983				Specialty Benefits, LLC	DE	NI A	United HealthCare Services, Inc	Ownership		UnitedHealth Group Incorporated		
			20-3412545		0001345138		Specialty Surgical Center, LLC	NJ	NI A	SCA-Sparta, LLC	Ownership		UnitedHealth Group Incorporated		
			71-0886811				Spectera of New York, IPA, Inc	NY	NI A	Spectera, Inc.	Ownership		UnitedHealth Group Incorporated		
			52-1260282				Spectera, Inc.	MD	NIA	Specialty Benefits, LLC	Ownership	100.000	UnitedHealth Group Incorporated		
			81-1387232				SPINETRACK 20/20, Inc.	CA	NI A	SCA-ND VBP, Inc.	Ownership		UnitedHealth Group Incorporated		
							Sports and Spinal Physical Therapy, Inc	DC	NI A	Orthology, Inc	Ownership	100.000	UnitedHealth Group Incorporated		
			46-5587702				Spotlite, Inc.	DE	NI A	Rally Health, Inc	Ownership		UnitedHealth Group Incorporated	-	
			62-1770924				SRPS, LLC	DE	NIA	Progressive Enterprises Holdings, Inc	Ownership	100.000	UnitedHealth Group Incorporated	.	
			41-1348916				St. Cloud Surgical Center, LLC	DE	NI A	Surgery Center Holding, LLC	Ownership	100.000	UnitedHealth Group Incorporated	-	
			20-1211544				Stonegate Surgery Center, L.P.	TX	NI A	SCA Stonegate Holdings, LLC	Ownership		UnitedHealth Group Incorporated	.	
			27-2944223				Streamlines Health, LLC	MN	NI A	Savvysherpa, LLC	Ownership	100.000	UnitedHealth Group Incorporated	-	
			06-1082848				SunSurgery, LLC	DE	NI A	Surgical Care Affiliates, LLC	Ownership		UnitedHealth Group Incorporated	.	
			82-5207693				Surgery Center at Kissing Camels, LLC	DE	NIA	SCA-Kissing Camels Holdings, LLC	Ownership		UnitedHealth Group Incorporated		1
			62-1739361				Surgery Center Holding, LLC	DE	NI A	Surgical Care Affiliates, LLC	Ownership		UnitedHealth Group Incorporated	-	
			45-0581955				Surgery Center of Athens, LLC	GA	NIA	Athens ASC Holdings, LLC	Ownership		UnitedHealth Group Incorporated		
			62-1509341				Surgery Center of Boca Raton, Inc	FL	NI A	Surgical Health, LLC	Ownership		UnitedHealth Group Incorporated	.	
			62-1506370		0001359745		Surgery Center of Clarksville, L.P	TN	NI A	Surgical Health, LLC	Ownership		UnitedHealth Group Incorporated		1
			63-1214140				Surgery Center of Colorado Springs, LLC	DE	NI A	SC Affiliates, LLC	Ownership		UnitedHealth Group Incorporated		
			72-1349752		0001333861		Surgery Center of Easton, LLC	DE		SC Affiliates, LLC	Ownership		UnitedHealth Group Incorporated		
		0000Ω	63-1212213				Surgery Center of Ellicott City, Inc	DE	NI A	SC Affiliates, LLC	Ownership		UnitedHealth Group Incorporated		
			62-1179539				Surgery Center of Lexington, LLC	DE	NI A	SC Affiliates, LLC	Ownership		UnitedHealth Group Incorporated		
			62-1179537				Surgery Center of Louisville, LLC	DE	NI A	SC Affiliates, LLC	Ownership		UnitedHealth Group Incorporated		
			63-1231944				Surgery Center of Maui, LLC	DE	NI A	SC Affiliates, LLC	Ownership		UnitedHealth Group Incorporated		
		00000	63-1194204				Surgery Center of Muskogee, LLC	DE	NI A	SC Affiliates, LLC	Ownership		UnitedHealth Group Incorporated		
1 1			11-3701564		0001294858		Surgery Center of Rockville, L.L.C.	MD	NIA	SCA-Rockville, LLC	Ownership	59.000	UnitedHealth Group Incorporated		
		00000	63-1212214	1			Surgery Center of Southern Pines, LLC	DE	NIA	Surgery Center Holding, LLC	Ownership	100.000	UnitedHealth Group Incorporated	1	1

-															
1	2	3	4	5	6	7	8	9	10	11	12	13	14	15	16
											Туре	lf			
											of Control	Control			
											(Ownership,	is		ls an	
						Name of Securities			Relation-		Board,	Owner-		SCA	
								D:							
						Exchange		Domi-	ship		Management,	ship		Filing	
		NAIC				if Publicly Traded	Names of	ciliary	to		Attorney-in-Fact,	Provide		Re-	
Group		Company	ID	Federal		(U.Ś. or	Parent, Subsidiaries	Loca-	Reporting	Directly Controlled by	Influence,	Percen-	Ultimate Controlling	quired?	,
Code	Group Name	Code	Number	RSSD	CIK	International)	Or Affiliates	tion	Entity	(Name of Entity/Person)	Other)	tage	Entity(ies)/Person(s)	(Y/N)	*
Code	Group Name			K99D	CIK	international)					e allei /			(T/N)	
			63-1178497				Surgery Center of Spokane, LLC	CA	NI A	SC Affiliates, LLC	Ownership	100.000	UnitedHealth Group Incorporated		
			63-1184216				Surgery Center of Summerlin, LLC	DE	NI A	SC Affiliates. LLC	Ownership	100.000	UnitedHealth Group Incorporated		
			82-3448050				Surgery Center of The Woodlands, LLC	SC	NIA	SCA-Woodlands Holdings, LLC	Ownership	55.510	UnitedHealth Group Incorporated		2
			62-1491963				Surgery Center of Vero Beach. Inc.	TN	NIA	Surgical Health. LLC	Ownership	100.000	UnitedHealth Group Incorporated		
			02-1431303				Surgery Center of Wilmington Properties. LLC			Surgical hearth, LLC	owner simp		on teanearth aroup meorporated		
							Surgery center of withington Properties, LLC								
								MN	NI A	Surgery Center of Wilmington, LLC	Ownership		UnitedHealth Group Incorporated		
							Surgery Center of Wilmington, LLC	CO	NIA	SCA-Wilmington, LLC	Ownership	100.000	UnitedHealth Group Incorporated		
			26-1767806				Surgery Center of Wilson, LLC	NC	NIA	SCA-Wilson, LLC	Ownership		UnitedHealth Group Incorporated		
			42-1166764				Surgery Centers of Des Moines, LLC	IA		Surgery Center Holding, LLC	Ownership	51.000	UnitedHealth Group Incorporated		7
			12 1100101				Surgery Centers of Des Moines, Ltd., an Iowa			ourgery conter norunig, ELC	owner enrp				
		00000	00.0500500		0004044047			05			a 1.	05 750			•
		00000	36-3562598		0001214047		Limited Partnership	DE		Surgery Centers of Des Moines, LLC	Ownership		UnitedHealth Group Incorporated	.	
		00000	68-0282268				Surgery Centers-West Holdings, LLC	DE	NI A	Surgical Care Affiliates, LLC	Ownership		UnitedHealth Group Incorporated		
							Surgical Care Affiliates Political Action				1		1		
			33-1187498				Committee	AL	NIA	Surgical Care Affiliates, LLC	Ownership.	100.000	UnitedHealth Group Incorporated	1	1
			20-8922307		0001411574		Surgical Care Affiliates, LLC	DE		SCAI Holdings, LLC	Ownership	100.000	UnitedHealth Group Incorporated		
			46-2971080		0001411574										
		00000	46-29/1080				Surgical Care Partners of Melbourne, LLC	DE	NI A	SHC Melbourne, Inc	Ownership		UnitedHealth Group Incorporated		
							Surgical Center of South Jersey, Limited								
			22-2709324				Partnership	NJ	NIA	SCA-South Jersey, LLC	Ownership	60.620	UnitedHealth Group Incorporated		
			63-1138507				Surgical Center of Tuscaloosa Holdings, LLC	AL	NI A	Surgical Care Affiliates, LLC	Ownership	100.000	UnitedHealth Group Incorporated		
			58-1997354				Surgical Health of Orlando, Inc.	FL		Surgical Health, LLC	Ownership	100.000	UnitedHealth Group Incorporated		
			58-1941168				Surgical Health. LLC	DE			Ownership	100.000	UnitedHealth Group Incorporated		
										Surgical Care Affiliates, LLC					
			26-5429310				Surgical Holdings, Inc	DE		Surgical Care Affiliates, LLC	Ownership	100.000	UnitedHealth Group Incorporated		
			27-0168681				Surgical Hospital Holdings of Oklahoma, LLC .	DE	NI A	SCA Surgery Holdings, LLC	Ownership	100.000	UnitedHealth Group Incorporated		
			75-2157730				Surgicare of Belleville, LLC	DE	NIA	Surgery Center Holding, LLC	Ownership	100.000	UnitedHealth Group Incorporated		
			64-0629000		0001141491		Surgicare of Jackson, LLC	DE	NIA	Surgery Center Holding, LLC	Ownership	100.000	UnitedHealth Group Incorporated		
			75-2287141		0001141401		Surgicare of Joliet, Inc.	IL		Surgery Center Holding, LLC	Ownership.	100.000	UnitedHealth Group Incorporated		
		00000	75-2501191				Surgicare of La Veta, Inc	CA	NI A	Surgery Centers-West Holdings, LLC	Ownership		UnitedHealth Group Incorporated		
							Surgicare of La Veta, Ltd., a California								
			75-2507129		0001210104		Limited Partnership	CO	NIA	Surgery Centers-West Holdings, LLC	Ownership	100.000	UnitedHealth Group Incorporated		
		00000	41-1437636		0001141489		Surgicare of Minneapolis, LLC	DE	NIA	Surgery Center Holding, LLC	Ownership	100.000	UnitedHealth Group Incorporated		
			75-2459713		0001108533		Surgicare of Mobile, LLC	DE		Surgery Center Holding, LLC	Ownership	100.000	UnitedHealth Group Incorporated		
					0001106555										
			75-2448926				Surgicare of Oceanside, Inc.	CA	NIA	Surgery Center Holding, LLC	Ownership	100.000	UnitedHealth Group Incorporated	-	
			75-2184730				Surgicare of Owensboro, LLC	DE		Surgery Center Holding, LLC	Ownership		UnitedHealth Group Incorporated		
			75-2200171				Surgicare of Salem, LLC	DE	NIA	Surgery Center Holding, LLC	Ownership	100.000	UnitedHealth Group Incorporated	.	
I			35-1975122				Surgicare, LLC	NC	NI A	SCA-Surgicare, LLC	Ownership	53.684	UnitedHealth Group Incorporated		2
			95-3329855				Surgicenters of Southern California, Inc	CA		Surgery Center Holding, LLC	Ownership	100.000	UnitedHealth Group Incorporated		
			46-1536748				Symphonix Health Holdings, LLC	DE		United HealthCare Services. Inc.	Ownership.	100.000	UnitedHealth Group Incorporated		1
0707															
0707	UnitedHealth Group Incorporated						Symphonix Health Insurance, Inc	IL	IA	Symphonix Health Holdings, LLC	Ownership	100.000	UnitedHealth Group Incorporated	.	
			47-4751035				TeamMD Holdings, Inc	DE	NI A	AmeriChoice Corporation	Ownership		UnitedHealth Group Incorporated		
			47-4850893				TeamMD lowa, Inc.	DE	NI A	TeamMD Holdings, Inc.	Ownership	100.000	UnitedHealth Group Incorporated		
		00000	35-2584893				TeamMD Physicians of Texas, Inc.	TX	NIA	TeamMD Holdings, Inc.	Ownership	100.000	UnitedHealth Group Incorporated		
							Tecnologías de Información en Salud S.A.		NIA	Clínica Dávila v Servicios Médicos S.A	Ownership	50.000	UnitedHealth Group Incorporated		1
			1						NIA			50.000		-	1
							Tecnologías de Información en Salud S.A.	CHL		Clínica Santa María S.A	Ownership		UnitedHealth Group Incorporated		
		00000	+				The Advisory Board (Chile) SpA	CHL		The Advisory Board Company	Ownership	100.000	UnitedHealth Group Incorporated	-	
			52-1468699				The Advisory Board Company	DE	NI A	OptumInsight, Inc	Ownership	100.000	UnitedHealth Group Incorporated		
			56-1970224		0001284028		The Lewin Group. Inc.	NC	NI A	Optum Public Sector Solutions. Inc.	Ownership	100.000	UnitedHealth Group Incorporated		
							The Outpatient Surgery Center of Hilton Head,			· · · · · · · · · · · · · · · · · · ·	· · · ·			1	1
		00000	61 1400045				LLC	IN	NI A	SCA Hilton Hood IIC	Ownorship	50,000	United Health Group Incomposited	1	4
		00000	61-1409045					IN	NI A	SCA-Hilton Head, LLC	Ownership	50.000	UnitedHealth Group Incorporated	-	· · · · · · · · · · · · · · ·
			72-1349755				The Surgery Center of Easton, L.P.	TN		Surgery Center of Easton, LLC	Ownership	57.000	UnitedHealth Group Incorporated		2
			06-1552689				The Surgical Center of Connecticut, LLC	CT	NI A	SCA-Main Street, LLC	Ownership		UnitedHealth Group Incorporated		
							THE SURGICAL CENTER OF THE TREASURE COAST.							1	1
		00000	37-1446353				L.L.C.	TX	NIA	SCA-St. Lucie, LLC	Ownership	51.000	UnitedHealth Group Incorporated	1	
					0001404000			IA							
			26-1479919		0001424093 0001464001		Thomas Johnson Surgery Center, LLC Thousand Oaks Endoscopy Center, LLC	MD	NIA NIA	SCA-Frederick, LLC Endoscopy Center Affiliates, Inc	Ownership Ownership	65.000 56.400	UnitedHealth Group Incorporated UnitedHealth Group Incorporated	-	
		00000													

1	2	3	4	5	6	7	8	9	10	11	12	13	14	15	16
											Туре	lf			
											of Control	Control			
											(Ownership,	is		ls an	
									Deletion					SCA	
						Name of Securities		. .	Relation-		Board,	Owner-			
						Exchange		Domi-	ship		Management,	ship		Filing	
		NAIC				if Publicly Traded	Names of	ciliary	to		Attorney-in-Fact,	Provide		Re-	
Group		Company	ID	Federal		(U.S. or	Parent, Subsidiaries	Loca-	Reporting	Directly Controlled by	Influence,	Percen-	Ultimate Controlling	quired?	2
Code	Group Name	Code	Number	RSSD	CIK	International)	Or Affiliates	tion	Éntity	(Name of Entity/Person)	Other)	tage	Entity(ies)/Person(s)	(Y/N)	*
		00000	25-1825549				Three Rivers Holdings, Inc.	DE	NIA	AmeriChoice Corporation	Ownership		UnitedHealth Group Incorporated	()	-
			63-1194203		0001463990		Three Rivers Surgical Care, L.P.	TN	NIA	Muskogee Surgical Investors, LLC	Ownership	51.000	UnitedHealth Group Incorporated		2
			00 1104200		0001400000		TMC-SCA JV, LLC	DE	NIA	muskogee ourgrear investors, LEC	Ownership		UnitedHealth Group Incorporated		
			59-3143128				Tmesys, LLC	FL	NIA	PMSI Holdings, LLC	Ownership		UnitedHealth Group Incorporated		
							Thesys, LLC	! 6		Esho — Empresa de Serviços Hospitalares	owner simp		on tealearth aroup moorporated		
		00000	98-1287904				Topimagem Diagnóstico por Imagem Ltda	BRA	NIA	S.A.	Ownership		UnitedHealth Group Incorporated		2
			83-1528858		0001754456		Trails Edge Surgery Center, LLC	FL	NIA	SCA-Bonita Springs. LLC	Ownership		UnitedHealth Group Incorporated		
			52-1431155		0001/04400		Travel Express Incorporated	FL	NIA NIA	FrontierMEDEX. Inc.	Ownership		UnitedHealth Group Incorporated		
			47-5088596				TriMed, LLC	UT	NIA	National MedTrans, LLC	Ownership		UnitedHealth Group Incorporated	.	
			46-5530255				Trio Motion, LLC	DE	NI A	Savvysherpa, LLC	Ownership		UnitedHealth Group Incorporated		
			82-4692800				Tucson Arizona Surgical Center, LLC	TX	NIA	SCA-Tucson Holdings, LLC	Ownership		UnitedHealth Group Incorporated		
			94-3077084				U.S. Behavioral Health Plan, California	CA	IA	United Behavioral Health	Ownership		UnitedHealth Group Incorporated		
			98-1388279				UHC Finance (Ireland) Unlimited Company	IRL	NIA	UnitedHealthcare Europe S.á r.I.	Ownership		UnitedHealth Group Incorporated	.	
			98-1113428				UHC Global Health Services BC Ltd	CAN	NI A	UnitedHealthcare Global Canada Limited	Ownership		UnitedHealth Group Incorporated		
			41-1913059				UHC International Services, Inc	DE	NI A	UnitedHealth Group Incorporated	Ownership		UnitedHealth Group Incorporated		
			95-2931460		0001225831		UHC of California	CA	IA	United HealthCare Services, Inc.	Ownership		UnitedHealth Group Incorporated		
		00000	82-3143073				UHCFI LLC	DE	NI A	OptumRx, Inc.	Ownership		UnitedHealth Group Incorporated		
										UnitedHealthcare Global Medical (UK)					
		00000	98-1103713				UHCG - FZE	ARE	NI A	Limited	Ownership		UnitedHealth Group Incorporated		
		00000	98-1372063				UHCG Holdings (Ireland) Limited	IRL	NIA	United HealthCare Services, Inc.	Ownership		UnitedHealth Group Incorporated		
			98-1372064				UHCG Services (Ireland) Limited	IRL	NIA	UHCG Holdings (Ireland) Limited	Ownership		UnitedHealth Group Incorporated		
										Polar II Fundo de Investimento em					
			98-1122490				UHG Brasil Participações S.A	BRA	NIA	Participações Multiestrategia	Ownership	100.000	UnitedHealth Group Incorporated		
			41-1921008				UHIC Holdings, Inc.	DE	NIA	United HealthCare Services, Inc.	Ownership		UnitedHealth Group Incorporated		
			39-1995276				UMR. Inc.	DE	NIA	United HealthCare Services, Inc.	Ownership		UnitedHealth Group Incorporated		
			05 1555270				Unidad Médica Diagnóstico S.A.	COL	NIA	Colmedica Medicina Prepagada	Ownership		UnitedHealth Group Incorporated		
							Unidad Médica Diagnóstico S.A.	COL	NIA	Banmédica Colombia SpA	Ownership		UnitedHealth Group Incorporated		2
0707UnitedH	ealth Group Incorporated		52-1996029				Unimerica Insurance Company		IA	OptumHealth Holdings, LLC	Ownership		UnitedHealth Group Incorporated		
	learth droup meerperated	91528	. 52-1330023				Unimerica Life Insurance Company of New York	" 1		optumiearth horungs, LLo	owner simp		on tealearth aroup meerporated		
0707 United	ealth Group Incorporated	11596	01-0637149				offinerica Life filsurance company of New York	NY	IA	UnitedHealthcare Insurance Company	Ownership	100,000	UnitedHealth Group Incorporated		
UIII Lear	learth Group Theorporated		25-1877716				Unison Administrative Services, LLC	PA		Three Rivers Holdings, Inc.	Ownership		UnitedHealth Group Incorporated		
			20-5917714				Unison Health Plan of Delaware, Inc.	DE	IA	Three Rivers Holdings, Inc.	Ownership		UnitedHealth Group Incorporated		
		00000	94-2649097				United Behavioral Health	CA	NI A	OptumHealth Holdings, LLC	Ownership		UnitedHealth Group Incorporated		
				1	1		United Behavioral Health of New York, I.P.A.,					400.007			
		00000	41-1868911				Inc	NY	NI A	United Behavioral Health	Ownership		UnitedHealth Group Incorporated		
			41-1941615				United Health Foundation	MN	NIA	UnitedHealth Group Incorporated	Ownership		UnitedHealth Group Incorporated	.	
		00000	41-1289245	3410132	0001310133		United HealthCare Services, Inc.	MN	UIP	UnitedHealth Group Incorporated	Ownership		UnitedHealth Group Incorporated		
							United Resource Networks IPA of New York,								
			30-0318238				Inc	NY	NI A	OptumHealth Care Solutions, LLC	Ownership		UnitedHealth Group Incorporated		
			01-0538317				UnitedHealth Advisors, LLC	ME	NI A	United HealthCare Services, Inc.	Ownership		UnitedHealth Group Incorporated		
		00000	41-1321939	4665014	0000731766	New York Stock Exchange	UnitedHealth Group Incorporated	DE	UIP						
							UnitedHealth Group International Finance								
			98-1422474				(Ireland) Unlimited Company	IRL	NI A	UnitedHealthcare Europe S.á r.I.	Ownership		UnitedHealth Group Incorporated		
		00000	98-1079826				UnitedHealth Group International GP	CYM	NI A	UnitedHealth Group Incorporated	Ownership		UnitedHealth Group Incorporated		
			98-1080118				UnitedHealth Group International L.P.	CYM	NIA	UnitedHealth Group Incorporated	Ownership		UnitedHealth Group Incorporated		
]			98-1080118				UnitedHealth Group International L.P.	CYM	NIA	FMG Holdings. LLC	Ownership		UnitedHealth Group Incorporated		
			98-1080118				UnitedHealth Group International L.P.	CYM	NIA	Hygeia Corporation	Ownership		UnitedHealth Group Incorporated		1
			46-3311984				UnitedHealth Group Ventures, LLC	DE	NIA	UnitedHealth Group Incorporated	Ownership		UnitedHealth Group Incorporated		
			41-1917398				UnitedHealth International, Inc.	DE	NIA	UnitedHealth Group Incorporated	Ownership		UnitedHealth Group Incorporated		-
							UnitedHealth Military & Veterans Services,			on tourour in or oup moor poratou	omoron p				
			26-2574977				LLC	DE	NIA	United HealthCare Services, Inc.	Ownership	100,000	UnitedHealth Group Incorporated	1	1
			98-0559902				UnitedHealth UK Limited		NIA	Optum Solutions UK Holdings Limited	Ownership		UnitedHealth Group Incorporated	·	
0707	ealth Group Incorporated		33-0115163		0001225840			арн ТХ	NIA IA	United HealthCare Services. Inc.		100.000	United Health Group Incorporated		
0707 United	nearth Group Incorporated		boiciiu		0001220840		UnitedHealthcare Benefits of Texas, Inc	I Å	IA	United mealthcare Services, Inc.	Ownership		UnitedHealth Group Incorporated	.	

4	0	0	4	-	0	7	0	0	10	14	10	40	44	45	40
1	2	3	4	5	6	/	8	9	10	11	_12	13	14	15	16
											Туре	lf			
											of Control	Control			
											(Ownership,	is		ls an	
						Name of Securities			Relation-		Board.	Owner-		SCA	
								D							
						Exchange		Domi-	ship		Management,	ship		Filing	
		NAIC				if Publicly Traded	Names of	ciliary	to		Attorney-in-Fact,	Provide		Re-	
Group		Company	ID	Federal		(U.S. or	Parent, Subsidiaries	Loca-	Reporting	Directly Controlled by	Influence,	Percen-	Ultimate Controlling	quired?	
Code	Group Name	Code	Number	RSSD	CIK	International)	Or Affiliates	tion	Entity	(Name of Entity/Person)	Other)	tage	Entity(ies)/Person(s)	(Y/N)	*
							UnitedHealthcare Benefits Plan of California			(**************************************	0.000			()	1
		00000	47-3221444				on tealeartheare benefits than of barrionna	CA	IA	United HealthCare Services, Inc	Ownership	100.000	UnitedHealth Group Incorporated		
			47-322 1444				UnitedHealthcare Community Plan of	UA	······	United Hearthoare Services, Inc.	ownership		on teunearth group meorporated		
		00000	40 4040775				· · · · · · · · · · · · · · · · · · ·		IA	The international Address of the second	0	100,000	Heiteralle Like Onen Lance and		
		00000	46-4348775				California, Inc.	CA	IA	United HealthCare Services, Inc	Ownership		. UnitedHealth Group Incorporated		-
							UnitedHealthcare Community Plan of Georgia,								
	UnitedHealth Group Incorporated		26-2688274				Inc	GA	IA	AmeriChoice Corporation	Ownership		UnitedHealth Group Incorporated		
							UnitedHealthcare Community Plan of Ohio, Inc.	-							
	UnitedHealth Group Incorporated		56-2451429					OH	IA	Three Rivers Holdings, Inc	Ownership		UnitedHealth Group Incorporated		
							UnitedHealthcare Community Plan of Texas,							1	
	UnitedHealth Group Incorporated	11141	91-2008361				L.L.C	TX	IA	Ovations, Inc	Ownership	100.000	UnitedHealth Group Incorporated		
	UnitedHealth Group Incorporated		38-3204052				UnitedHealthcare Community Plan, Inc.	MI	IA	AmeriChoice Corporation	Ownership	100.000	UnitedHealth Group Incorporated	.	
							UnitedHealthcare Consulting & Assistance					1			
1			98-1200034				Service (Beijing) Co., Ltd.	CHN	NIA	UnitedHealthcare International B.V	Ownership	100.000	UnitedHealth Group Incorporated		1
		00000	98-1199879				UnitedHealthcare Europe S.á r.l.	LUX	NIA	UnitedHealthcare International I S.á r.I.	Ownership	100.000	UnitedHealth Group Incorporated		1
			98-1104429				UnitedHealthcare Global Canada Limited	CAN		UnitedHealthcare International B.V.	Ownership	100.000	UnitedHealth Group Incorporated		
			30-1104423				UnitedHealthcare Global Medical (UK) Limited			on teolear thear e international i D.V.	ownersinp		on teanearth aroup meorporated		
			98-1029201				Unitedhearthcare Grobal Medical (UK) Limited		NIA	UnitedHealthcare International B.V	0	_100.000	UnitedHealth Group Incorporated		
											Ownership				
			98-1099116				UnitedHealthcare India Private Limited	IND	NIA	UnitedHealthcare International II B.V	Ownership	99.999	UnitedHealth Group Incorporated		
		00000	98-1099116				UnitedHealthcare India Private Limited	IND	NIA	UnitedHealth International, Inc	Ownership	0.001	UnitedHealth Group Incorporated		
	UnitedHealth Group Incorporated	79413	36-2739571				UnitedHealthcare Insurance Company	CT	IA	UHIC Holdings, Inc	Ownership	100.000	UnitedHealth Group Incorporated		
							UnitedHealthcare Insurance Company of								
	UnitedHealth Group Incorporated	60318	36-3800349				Illinois	IL	IA	UnitedHealthcare Insurance Company	Ownership	100.000	UnitedHealth Group Incorporated		
							UnitedHealthcare Insurance Company of New								
	UnitedHealth Group Incorporated		11-3283886				York	NY	IIA	UnitedHealthcare Insurance Company	Ownership	100.000	UnitedHealth Group Incorporated		
							UnitedHealthcare Insurance Company of the			UnitedHealthcare Services Company of the					
0707	UnitedHealth Group Incorporated	12231	20-1902768				River Valley	П	IA	River Valley, Inc.	Ownership	100.000	UnitedHealth Group Incorporated		
	en tealearth areap moorperated		20 1002/00				UnitedHealthcare Insurance Designated								
		00000	98-1372065				Activity Company	IRL	NIA	UHCG Holdings (Ireland) Limited	Ownership	100.000	UnitedHealth Group Incorporated		
			86-0618309				UnitedHealthcare Integrated Services, Inc		NIA	Ovations. Inc.	Ownership	100.000	UnitedHealth Group Incorporated		
			41-1988797				UnitedHealthcare International Asia, LLC		NIA	UnitedHealth Group Incorporated	Ownership	100.000	UnitedHealth Group Incorporated		
			98-1100512				UnitedHealthcare International B.V.		NIA	UnitedHealth Group International L.P.	Ownership	100.000			-
			98-1100512				UnitedHealthcare International I B.V.	NLD	NIA		Ownersnip		UnitedHealth Group Incorporated		
										UnitedHealthcare International VI S.à r.I.					
		00000	98-1079595				UnitedHealthcare International S.á r.I	LUX	NIA		Ownership	100.000	UnitedHealth Group Incorporated	-	
		00000	98-1100980				UnitedHealthcare International II B.V.	NLD	NIA	OptumHealth International B.V.	Ownership	100.000	UnitedHealth Group Incorporated		
								1		UnitedHealthcare International VI S.à r.I.					1
		00000	98-1079459				UnitedHealthcare International II S.á r.I	LUX	NI A		Ownership	100.000	UnitedHealth Group Incorporated	.	
		00000	98-1340853				UnitedHealthcare International III B.V		NI A	UnitedHealthcare Europe S.á r.I	Ownership		UnitedHealth Group Incorporated		
		00000	98-1077436				UnitedHealthcare International III S.á r.l	LUX	NI A	Optum Services (Ireland) Limited	Ownership	100.000	UnitedHealth Group Incorporated		
			98-1372054				UnitedHealthcare International IV B.V	NLD	NI A	UnitedHealthcare International V S.á r.l	Ownership	100.000	UnitedHealth Group Incorporated		
		00000	98-1080926				UnitedHealthcare International IV S.á r.l.	LUX	NI A	UnitedHealthcare International IV B.V	Ownership	100.000	UnitedHealth Group Incorporated		
										UnitedHealth Group International Finance					
			98-1387355				UnitedHealthcare International IX S.à r.l	LUX	NIA	(Ireland) Unlimited Company	Ownership	_100.000	UnitedHealth Group Incorporated		1
							in combar diour o in contactionar in 0.4 1.1.			UnitedHealthcare International III S.á r.I.				-	1
		00000	98-1257473				UnitedHealthcare International V S.á r.l	LUX	NIA	on tourour thour o international ill 0.4 1.1.	Ownership	100.000	UnitedHealth Group Incorporated	1	
			98-1257475				UnitedHealthcare International VI S.a r.l	LUX	NIA	UnitedHealth Group International L.P.	Ownership	100.000	UnitedHealth Group Incorporated	-	1
		00000	98-1372060				UnitedHealthcare International VII S.à r.l.	LUX	NI A	UnitedHealth Group International L.P	Ownership	100.000	. UnitedHealth Group Incorporated	-	+
1							UnitedHealthcare International VIII S.à r.l.					100			1
		00000	98-1372062					LUX	NI A	UnitedHealthcare International V S.á r.l	Ownership	100.000	UnitedHealth Group Incorporated	-	
							UnitedHealthcare International X S.à r.l	LUX	NI A	UnitedHealthcare International V S.á r.I	Ownership	100.000	UnitedHealth Group Incorporated		
	UnitedHealth Group Incorporated	97179	86-0207231				UnitedHealthcare Life Insurance Company		IA	Golden Rule Financial Corporation	Ownership		UnitedHealth Group Incorporated		
	UnitedHealth Group Incorporated	95784	63-0899562				UnitedHealthcare of Alabama, Inc.		IA	UnitedHealthcare, Inc.	Ownership	100.000	UnitedHealth Group Incorporated		
	UnitedHealth Group Incorporated	96016	86-0507074				UnitedHealthcare of Arizona, Inc		IA	UnitedHealthcare, Inc	Ownership	100.000	UnitedHealth Group Incorporated		
	UnitedHealth Group Incorporated		63-1036819				UnitedHealthcare of Arkansas, Inc.	AZ AR	ΙΑ	UnitedHealthcare, Inc.	Ownership	_100.000	UnitedHealth Group Incorporated		
	UnitedHealth Group Incorporated	95090	84-1004639				UnitedHealthcare of Colorado, Inc.	CO.	IA	UnitedHealthcare, Inc.	Ownership	100.000	UnitedHealth Group Incorporated		
	en toaloarti aloup morporatou						internet induce of orfordade, file.			an tourout thour of the terror			an toaloartin aroup moorporatou		

Code Group Name Code Number RSSD CIK International Or Allistes tion Entry (Name of Entry/Person) Other) tage Entry 0707 bit default for our home of Entry 0.000 b	14 mate Controlling ty(ies)/Person(s) Group Incorporated Group Incorporated	15 Is an SCA Filing Re- quired? (Y/N)	16 *
Group Company UD Federal Name of Securities (Company, UD, Code Name of Securities (Ph 000) yr fred (Ph 0000) yr fred (Ph 000) yr fred (Ph 0000) yr fred (Ph 000) yr fred (ty(ies)/Person(s) Group Incorporated Group I	SCA Filing Re- quired?	
Group NARC Federal Name of Securities Names of Public/Traded <	ty(ies)/Person(s) Group Incorporated Group I	SCA Filing Re- quired?	
Group NAIC Component NAIC Component Name of Securities Exchange (FPUBIcy Taded U.S. or international) Names of Parent, Subsidiaries (D.C. Affiliates (D.C. Affiliates (D.C	ty(ies)/Person(s) Group Incorporated Group I	SCA Filing Re- quired?	
Bit Corp NAIC Discharge Excharge Excharge Discharge Discharge Bit Amagement, (US, or Provide (US, or Discharge Bit Discharge Amagement, (US, or Provide (US, or Discharge Bit	ty(ies)/Person(s) Group Incorporated Group I	Filing Re- quired?	
Group Code NALC Group Name Provide Code If Publicly Traded (U.S. or Participation) Names of Participation Ioin Code Attornsyn-Fact, Participation Provide Uit Provide Uit 000 Uitedshilt frage Interparted 5584 551356 - -	ty(ies)/Person(s) Group Incorporated Group I	Re- quired?	
Group Name Company DD Federal U.S. or Parent, Subsidiaries Loca ² Reporting Directly Controlled by (Name of Entity/Person) Other and Other and Subsidiaries Directly (Name of Entity/Person) Other and Other and Subsidiaries Other and Directly (Name of Entity/Person) Other andity/Person of Directly (Nam	ty(ies)/Person(s) Group Incorporated Group I	Re- quired?	
Group Name Company DD Federal U.S. or Parent, Subsidiaries Loca ² Reporting Directly Controlled by (Name of Entity/Person) Other and Other and Subsidiaries Directly (Name of Entity/Person) Other and Other and Subsidiaries Other and Directly (Name of Entity/Person) Other andity/Person of Directly (Nam	ty(ies)/Person(s) Group Incorporated Group I	quired?	
Code Group Name Code Number RSSD CiK International) Or Antibilities tion Entry (Name of EntryPerson) Other) tage International 0707 interfault filt range incerported 9888 98-58584 0 interfault filter of Entry incerported 98.4 10.1000 0 0 10.1000 0 10.1000 0 10.1000 0 10.1000 0 10.1000 0 10.1000 0 10.1000 0 10.1000 0 10.1000 0 10.1000 0 10.1000 0 10.1000 0 10.10000 10.10000 10.	ty(ies)/Person(s) Group Incorporated Group I		
D707 Introduct Inforce Introd	Group Incorporated Group Incorporated		
10/170 Unitedes th from (norporated) 5950 38-455544 Unitedes that are of line in its inc. LL M. Unitedes that are of line ins. Inc. Onership 100.00 Unitedes that are of line ins. Inc. Onership 100.00 Unitedes that are of line ins. Int. LL M. Unitedes that are of line ins. Int. M. Unitedes that are of line ins. Int. M. Unitedes that are of line ins. Int. M. Unitedes that are of line ins. M.	Group Incorporated Group Incorporated		
10707 bit Idea II farge Incorporated 9977 38-382014 bit Idea II farge Incorporated 9964 62-10036 bit Idea II farge Incorporated 9976 bit Idea II farge Incor	Group Incorporated Group Incorporated		
10707 Distriction 9644 62-120306 Unitediation of the structure, Ltd. X/K Lit. Distriction 94.18 Unitediation of the structure, Ltd. X/K Lit. Distriction 94.18 Unitediation of the structure, Ltd. X/K Lit. Distriction 94.18 Unitediation of the structure, Ltd. X/K Lit. Distriction 94.18 Unitediation of the structure, Ltd. X/K Lit. Distriction of the structure, Ltd. Unitediation of the structure, Ltd. Unitediation of the structure, Ltd. X/K Lit. Distriction of the structure, Ltd. Unitediation of the structure, Ltd. X/K Lit. Distriction of the structure, Ltd. Unitediation of the structure, Ltd. X/K Lit. Distriction of the structure, Ltd. Unitediation of the structure, Ltd. Unitediation of the structure, Ltd. X/K Lit. Distriction of the structure, Ltd. Unitediation of the structure, Ltd. X/K Lit. Distriction of the structure, Ltd. Unitediation of the structure, Ltd. X/K Lit. Distriction of the structure, Ltd. Unitediation of the structure, Ltd. X/K Lit. Distriction of the structure, Ltd. Districioo of the structure, Ltd.	Group Incorporated Group Incorporated		
0/070 bit ideks it florarge incorporated 66444 6c-1240316 bit ideks it florarge incorporated 0/070 bit ideks it florarge incorporated 0/0700 bit ideks it flora	Group Incorporated Group Incorporated		
0.0707 Unitedes th Group Incorporated 99833 72-107008 Unitedes th Group Incorporated 0.0007 Unitedes th Group Incorporate	Group Incorporated Group Incorporated		8
D070 Unit befash 1 for organ comportated	Group Incorporated Group Incorporated Group Incorporated Group Incorporated Group Incorporated Group Incorporated Group Incorporated Group Incorporated Group Incorporated Group Incorporated		
D707 UniteHealt fhorage Incorporated 35748 000.000 UniteHealt fhorage Incorporated 000.000 UniteHealt fhorage Incorporated 000.000 UniteHealt florage Incorporated 000.0	Group Incorporated Group Incorporated Group Incorporated Group Incorporated Group Incorporated Group Incorporated Group Incorporated Group Incorporated Group Incorporated		
D707 UnitedHa It frage Incorporated 9208 Omeration	Group Incorporated Group Incorporated Group Incorporated Group Incorporated Group Incorporated Group Incorporated Group Incorporated Group Incorporated		
D707 UnitedHealt Brauge Incorporated 9508 06-1172891 0000 UnitedHealt Brauge Incorporated 00000 UnitedHealt Brauge Incorporated 000000 UnitedH	Group Incorporated Group Incorporated Group Incorporated Group Incorporated Group Incorporated Group Incorporated Group Incorporated		
0/070 UnitedHeal th Group Incorporated 0.56143 6.56-44610.0 Inc. Inc	Group Incorporated Group Incorporated Group Incorporated Group Incorporated Group Incorporated Group Incorporated		
0/070 UnitedHeal th Group Incorporated 0.56143 6.56-44610.0 Inc. Inc	Group Incorporated Group Incorporated Group Incorporated Group Incorporated Group Incorporated Group Incorporated		
D707 UnitedReal In Group Incorporated 99168 31-1142815	Group Incorporated Group Incorporated Group Incorporated Group Incorporated Group Incorporated		
0707 United#aith Group Incorporated 98903 33-015166 100.000 United#aith Group Incorporated 98903 33-008819 0001/25824 United#aith Group Incorporated 0.0K I.A. United#aith Group Incorporated 98903 100.000 United#aith Group Incorporated 99008 100.000 United#aith Group Incorporated 99008 0.001225824 United#aith Group Incorporated 0.0K I.A. United#aith Group Incorporated 0.001225824 United#aith Group Incorporated 0.00125824 United#aith Group Incorporated 0.0000 United#aith Group Incorporated 0.0000 United#aith Group Incorporated 0.0000	Group Incorporated Group Incorporated Group Incorporated Group Incorporated Group Incorporated		
1.0707 UnitedHealth Group Incorporated 95898 100.000 UnitedHealth Group Incorporated 95765 95-9339697 100.000 UnitedHealth Group Incorporated 95025 52-1130183 UnitedHealth Group Incorporated 95025 52-1130183 UnitedHealth Group Incorporated 95025 100.000 UnitedHealth Group Incorporated 95035 100.000 UnitedHealth Group Incorporated 95035 100.000 UnitedHealth Group Incorporated 95035 100.000 UnitedHealth Group Incorporated 95036 100.000 UnitedHealth Group Incorporated 95036 100.000 UnitedHealth Group Incorporated 950378 100.000 UnitedHealth Group Incorporated 95070 30-1555888 100.000 UnitedHealth Group Incorporated 95770 30-1555888 100.000 UnitedHealth Group Incorporated 95770 30-1555888 100.000 UnitedHealth Group Inc	Group Incorporated Group Incorporated Group Incorporated Group Incorporated		
D707 UnitedHealth Group Incorporated 95220 25-776868 100.000 UnitedHealth Group Incorporated 95765 95-3339897 100.000 UnitedHealth Group Incorporated 95761 47-0676824 UnitedHealth Group Incorporated 95631 47-1488663 100.000 UnitedHealth Group Incorporated 95831 47-1488663 100.000 UnitedHealth Group Incorporated 95631 47-1488663 100.000 UnitedHealth Group Incorporated 95637 36-3379945 0001225843 UnitedHealth Group Incorporated 95637 36-3379945 100.000 UnitedHealth Group Incorporated 96378 36-3379945 100.000 UnitedHealth Group Incorporated 96378 36-3379945 100.000 UnitedHealth Group Incor	Group Incorporated Group Incorporated Group Incorporated		1
D707 UnitedHealth Group Incorporated 95785 95-9339697 100.000 UnitedHealth Group Incorporated 00000 UnitedHealth Group Incorporated 000000	Group Incorporated Group Incorporated		
1.0707 UnitedHealth Group Incorporated 95025 52-1130183 100.000 UnitedHealth Group Incorporated 95591 47-0676824 100.000 UnitedHealth Group Incorporated 95591 47-0676824 100.000 UnitedHealth Group Incorporated 96385 43-1361841 100.000 UnitedHealth Group Incorporated 96385 100.000 UnitedHealth Group Incorporated 95710 39-1555888 100.000 UnitedHealth Group Incorporated 95378 100.000 UnitedHealth Group Incorporated UnitedHealth Group In	Group Incorporated	- [[
.0707 UnitedHealth Group Incorporated .95591 47-0676824 UnitedHealth Group Incorporated			
1.0707 UnitedHealth Group Incorporated 96385 43-1361841	Group Incorporated		
0707 UnitedHealth Group Incorporated 95501 41-1488563	Group Incorporated		
	Group Incorporated		
	Group incorporated		
	0		
UnitedHealthcare Services Company of the UnitedHealthcare, Inc. Ownership. 100.000 UnitedHealthcare, Inc. 00000 01-0518346			
Image: Second	Group Incorporated		
	Group Incorporated		2
	Group Incorporated		
	Group Incorporated		
00000 20-8048861 USID Administrative Services. L.L.C. TX NIA USID Inc. Ownership 100 000 UnitedHealth	Group Incorporated		
	Group Incorporated	- [[
	Group Incorporated		2
	Group Incorporated		
	Group Incorporated		
	Group Incorporated	[1
	Group Incorporated	[
	Group Incorporated	[
			4
	Group Incorporated		
Wauwatosa Surgery Center, Limited Partnership			_
		[2
	Group Incorporated	[2
	Group Incorporated		
	Group Incorporated Group Incorporated	[1
	Group Incorporated Group Incorporated Group Incorporated		

1	2	3	4	5	6	7	8	9	10	11	12	13	14	15	16
											Туре	lf			
											of Control	Control			
											(Ownership,	is		ls an	
						Name of Securities			Relation-		Board,	Owner-		SCA	
						Exchange		Domi-	ship		Management,	ship		Filing	
		NAIC				if Publicly Traded	Names of	ciliary	to		Attorney-in-Fact,	Provide		Re-	
Group		Company	ID	Federal		(U.Ś. or	Parent, Subsidiaries	Loca-	Reporting	Directly Controlled by	Influence,	Percen-	Ultimate Controlling	quired?	
Code	Group Name	Code	Number	RSSD	CIK	International)	Or Affiliates	tion	Entity	(Name of Entity/Person)	Other)	tage	Entity(ies)/Person(s)	(Y/N)	*
			41-2250215				WellMed Networks - DFW, Inc.	TX	NIA	WellMed Medical Management, Inc.	Ownership		UnitedHealth Group Incorporated		2
		00000	27-2809113				West Coast Endoscopy Holdings, LLC	DE	NI A	SCA Surgery Holdings, LLC	Ownership		UnitedHealth Group Incorporated		
							Western Connecticut Orthopedic Surgical								
		00000	06-1521999		0001733942		Center, LLC	CA			Ownership		UnitedHealth Group Incorporated		2
		00000	45-0636596		0001525161		WESTMED Practice Partners LLC	DE		Collaborative Care Holdings, LLC	Ownership		UnitedHealth Group Incorporated		
		00000					Wilmington ASC, LLC	CA		SCA-Wilmington, LLC	Ownership		UnitedHealth Group Incorporated		
		00000	46-5548304				Winchester Endoscopy, LLC	IL		SCA-Winchester, LLC	Ownership		UnitedHealth Group Incorporated		2
			62-1587564				Winter Park, LLC	TN		SCA-Winter Park, Inc	Ownership		UnitedHealth Group Incorporated		2
			52-2102846		0001314524		XLHealth Corporation	MD		United HealthCare Services, Inc	Ownership		UnitedHealth Group Incorporated		
			98-1107695				XLHealth Corporation India Private Limited			XLHealth Corporation	Ownership		UnitedHealth Group Incorporated		2
		00000	98-1107695				XLHealth Corporation India Private Limited	IND	NI A	UnitedHealth International, Inc.	Ownership	0.010	UnitedHealth Group Incorporated		2
							Your Health Options Insurance Services, Inc.								1
		00000	11-3764012					CA	NI A	PrimeCare Medical Network, Inc.	Ownership		UnitedHealth Group Incorporated		
				1				1							

Asterisk	Explanation
	TBD - Majority and/or Minority or additional shareholder information will be disclosed in a future reporting period.
2	The remaining percentage is owned by either: 1) non-affiliated entity(ies), 2) external shareholders, 3) outside investors or 4) multiple sources.
3	The remaining percentage is owned by Company Officers and/or Directors.
4	The remaining percentage is owned by the former controlling shareholders.
5	The remaining 0.327989% are owned by external shareholders and 0.014621% are owned by Treasury Shares
6	Currently undergoing a liquidation procedure
	Surgery Center of Des Moines, LLC holds a 51% general partnership interest and a 14.85% limited partnership interest in Surgery Centers of Des Moines, Ltd., an IA Limited Partnership
8	The general partnership interest of 89.77% is held by United HealthCare Services, Inc. (UHS) and 10.23% is held by UnitedHealthcare, Inc. (UHC). UHS also holds 100% of the limited partnership interests. When combining general and limited partner interests, UHS owns 94.18% and UHC owns 5.82%.

SUPPLEMENTAL EXHIBITS AND SCHEDULES INTERROGATORIES

The following supplemental reports are required to be filed as part of your statement filing. However, in the event that your company does not transact the type of business for which the special report must be filed, your response of NO to the specific interrogatory will be accepted in lieu of filing a "NONE" report and a bar code will be printed below. If the supplement is required of your company but is not being filed for whatever reason enter SEE EXPLANATION and provide an explanation following the interrogatory questions.

Response

1. Will the Medicare Part D Coverage Supplement be filed with the state of domicile and the NAIC with this statement? ...

NO

Explanation:

1. The Company does not offer stand-alone Medicare Part D product.

Bar Code:

1. Medicare Part D Coverage Supplement [Document Identifier 365]



STATEMENT AS OF SEPTEMBER 30, 2018 OF THE UnitedHealthcare Plan of the River Valley, Inc. **OVERFLOW PAGE FOR WRITE-INS**

Addition	al Write-ins for Assets Line 25				
			Current Statement Date		4
		1	2	3	
				Net Admitted Assets	Prior Year Net
		Assets	Nonadmitted Assets	(Cols. 1 - 2)	Admitted Assets
2504.	Service Fee Billing	6, 193		0	0
2597.	Summary of remaining write-ins for Line 25 from overflow page	6,193	6,193	0	0

SCHEDULE A - VERIFICATION Real Estate

		1	2
			Prior Year Ended
		Year to Date	December 31
1.	Book/adjusted carrying value, December 31 of prior year		
2.	Cost of acquired:		
	2.1 Actual cost at time of acquisition		
	2.2 Additional investment made after acquisition		
3.	Current year change in encumbrances		
4.	Total gain (loss) on disposals		
5.	Deduct amounts received on disposals		
6.	Total foreign exchange change in book/adjusted or rying and a sum and a		
7.	Deduct current year's other than temporary impairment recognized		
8.	Deduct current year's depreciation		
9.	Book/adjusted carrying value at the end of current period (Lines 1+2+3+4-5+6-7-8)		
10.	Deduct total nonadmitted amounts		
11.	Statement value at end of current period (Line 9 minus Line 10)		

SCHEDULE B - VERIFICATION

	Mortgage Loans	1	2
			Prior Year Ended
		Year to Date	December 31
1.	Book value/recorded investment excluding accrued interest, December 31 of prior year		
2.	Cost of acquired:		
	2.1 Actual cost at time of acquisition		
	2.2 Additional investment made after acquisition		
3.	Capitalized deferred interest and other		
4.	Accrual of discount		
5.	Unrealized valuation increase (decrease)		
6.	Total gain (loss) on disposals		
7.	Deduct amounts received on disposals		
8.	Deduct amortization of premium and mortgage in est plan and mitma ees		
9.	Total foreign exchange change in book value/recorded involument exchange accrued interest		
10.	Deduct current year's other than temporary impairment recognized		
11.	Book value/recorded investment excluding accrued interest at end of current period (Lines 1+2+3+4+5+6-7-8+9-10)		
12.	Total valuation allowance		
13.	Subtotal (Line 11 plus Line 12)		
14.	Deduct total nonadmitted amounts		
15.	Statement value at end of current period (Line 13 minus Line 14)		

SCHEDULE BA - VERIFICATION

	Other Long-Term Invested Assets		
		1	2
			Prior Year Ended
		Year to Date	December 31
1.	Book/adjusted carrying value, December 31 of prior year	13,660,076	
2.	Cost of acquired:		
	2.1 Actual cost at time of acquisition	0	0
	2.2 Additional investment made after acquisition	0	0
3.	Capitalized deferred interest and other	0	0
4.	Accrual of discount	0	0
5.	Unrealized valuation increase (decrease)	0	0
6.	Total gain (loss) on disposals	0	0
7.	Deduct amounts received on disposals	0	2,424
8.	Deduct amortization of premium and depreciation	1,404,750	2,090,282
9.	Total foreign exchange change in book/adjusted carrying value		0
10.	Deduct current year's other than temporary impairment recognized	0	0
11.	Book/adjusted carrying value at end of current period (Lines 1+2+3+4+5+6-7-8+9-10)		
12.	Deduct total nonadmitted amounts	0	0
13.	Statement value at end of current period (Line 11 minus Line 12)	12,255,326	13,660,076

SCHEDULE D - VERIFICATION

Bonds and Stocks

		1	2
			Prior Year Ended
		Year to Date	December 31
1.	Book/adjusted carrying value of bonds and stocks, December 31 of prior year		
2.	Cost of bonds and stocks acquired		
3.	Accrual of discount		
4.	Unrealized valuation increase (decrease)	0	0
5.	Total gain (loss) on disposals	(165,600)	
6.	Deduct consideration for bonds and stocks disposed of		
7.	Deduct amortization of premium	4,740,450	8,629,935
8.	Total foreign exchange change in book/adjusted carrying value	0	0
9.	Deduct current year's other than temporary impairment recognized		0
10.	Total investment income recognized as a result of prepayment penalties and/or acceleration fees	0	0
11.	Book/adjusted carrying value at end of current period (Lines 1+2+3+4+5-6-7+8-9+10)		
12.	Deduct total nonadmitted amounts	0	0
13.	Statement value at end of current period (Line 11 minus Line 12)	585,227,392	577,108,274

SCHEDULE D - PART 1B

Showing the Acquisitions, Dispositions and Non-Trading Activity During the Current Quarter for all Bonds and Preferred Stock by NAIC Designation

During (1	2		4	5	6	7	8
	Book/Adjusted	_	-		Book/Adjusted	Book/Adjusted	Book/Adjusted	Book/Adjusted
	Carrying Value	Acquisitions	Dispositions	Non-Trading Activity	Carrying Value	Carrying Value	Carrying Value	Carrying Value
NAIC Designation	Beginning of Current Quarter	During Current Quarter	During Current Quarter	During Current Quarter	End of First Quarter	End of Second Quarter	End of Third Quarter	December 31 Prior Year
NAIC Designation					FIISI Quallel	Second Quarter		FIIUI Teal
BONDS								
1. NAIC 1 (a)		1,697,360,652				540.035.998		
2. NAIC 2 (a)				. , ,				
3. NAIC 3 (a)		0	U					0
4. NAIC 4 (a)	0	0	0		0	0		0
5. NAIC 5 (a)	0	0	0	0	0	0	0	0
6. NAIC 6 (a)		0	0	0	0	0	0	0
7. Total Bonds	609,404,071	1,702,777,970	1,700,456,332	(1,179,894)	598,527,018	609,404,071	610,545,815	607,928,897
PREFERRED STOCK								
8. NAIC 1	0	0	0	0	0	0	0	0
9. NAIC 2	0	0	0	0	0	0	0	0
10. NAIC 3	0	0	0	0	0	0	0	0
11. NAIC 4	0	0	0	0	0	0	0	0
12. NAIC 5	0	0	0	0	0	0	0	0
13. NAIC 6	0		0		0	0		
	. 0	0	0	0	0	0	0	0
14. Total Preferred Stock		0	1 700 450 000	0	Ű		0	U
15. Total Bonds and Preferred Stock	609,404,071	1,702,777,970	1,700,456,332	(1,179,894)	598,527,018	609,404,071	610,545,815	607,928,897

(a) Book/Adjusted Carrying Value column for the end of the current reporting period includes the following amount of short-term and cash equivalent bonds by NAIC designation:

SCHEDULE DA - PART 1

	Short-Te	erm Investments			
	1	2	3	4	5
	Book/Adjusted Carrying Value	Par Value	Actual Cost	Interest Collected Year-to-Date	Paid for Accrued Interest Year-to-Date
9199999 Totals	25,318,423	XXX	25,326,755	131,953	33,011

SCHEDULE DA - VERIFICATION Short-Term Investments

	Short-renn investments	1	2
		Year To Date	Prior Year Ended December 31
1.	Book/adjusted carrying value, December 31 of prior year	25,322,173	
2.	Cost of short-term investments acquired		
3.	Accrual of discount		
4.	Unrealized valuation increase (decrease)	0	0
5.	Total gain (loss) on disposals	(343)	0
6.	Deduct consideration received on disposals	4,872,879,768	7,387,919,970
7.	Deduct amortization of premium	114,027	
8.	Total foreign exchange change in book/adjusted carrying value	0	0
9.	Deduct current year's other than temporary impairment recognized	0	0
10.	Book/adjusted carrying value at end of current period (Lines 1+2+3+4+5-6-7+8-9)		
11.	Deduct total nonadmitted amounts	0	0
12.	Statement value at end of current period (Line 10 minus Line 11)	25,318,423	25,322,173

Schedule DB - Part A - Verification - Options, Caps, Floors, Collars, Swaps and Forwards **NONE**

Schedule DB - Part B - Verification - Futures Contracts **NONE**

Schedule DB - Part C - Section 1 - Replication (Synthetic Asset) Transactions (RSATs) Open **NONE**

Schedule DB-Part C-Section 2-Reconciliation of Replication (Synthetic Asset) Transactions Open **NONE**

Schedule DB - Verification - Book/Adjusted Carrying Value, Fair Value and Potential Exposure of Derivatives

ΝΟΝΕ

SCHEDULE E - PART 2 - VERIFICATION (Cash Equivalents)

		1	2
		Year To Date	Prior Year Ended December 31
1.	Book/adjusted carrying value, December 31 of prior year	136,578,552	7,924,332
2.	Cost of cash equivalents acquired	3,972,173,970	
3.	Accrual of discount	2,186	
4.	Unrealized valuation increase (decrease)	3,438	(2,995)
5.	Total gain (loss) on disposals	0	0
6.	Deduct consideration received on disposals	4,007,991,874	9, 125,000
7.	Deduct amortization of premium	1 , 163	512
8.	Total foreign exchange change in book/adjusted carrying value	0	0
9.	Deduct current year's other than temporary impairment recognized	0	0
10.	Book/adjusted carrying value at end of current period (Lines 1+2+3+4+5-6-7+8-9)	100,765,109	136,578,552
11.	Deduct total nonadmitted amounts	0	0
12.	Statement value at end of current period (Line 10 minus Line 11)	100,765,109	136,578,552

Schedule A - Part 2 - Real Estate Acquired and Additions Made

ΝΟΝΕ

Schedule A - Part 3 - Real Estate Disposed **NONE**

Schedule B - Part 2 - Mortgage Loans Acquired and Additions Made **NONE**

Schedule B - Part 3 - Mortgage Loans Disposed, Transferred or Repaid **NONE**

SCHEDULE BA - PART 2

Showing Other Long-Term Invested Assets ACQUIRED AND ADDITIONS MADE During the Current Quarter

1	2	Location		5	6	7	8	9	10	11	12	13
		3	4								Commitment	
						Date	Туре	Actual Cost	Additional		for	
CUSIP				Name of Vendor	NAIC	Originally	and	at Time of	Investment Made	Amount of	Additional	Percentage of
Identification	Name or Description	City	State	or General Partner	Designation	Acquired	Strategy	Acquisition	After Acquisition	Encumbrances	Investment	Ownership
							+					
4699999 - Tota	ls											XXX

SCHEDUL	.E BA -	PART 3
---------	---------	--------

Showing Other Long-Term Invested Assets DISPOSED, Transferred or Repaid During the Current Quarter

1	2	2 <u>Location</u> 5 6							Change i	in Book/Adjus	sted Carry	ing Value		15	16	17	18	19	20
		3	4					9	10	11	12	13	14						
							Book/			Current				Book/					
							Adjusted			Year's		Total	Total	Adjusted					
							Carrying		Current	Other		Change in		Carrying					
							Value		Year's	Than	Capital-	Book/	Exchange	Value		Foreign			
							Less	Unrealized		Temporary	ized	Adjusted	Change in	Less		Exchange			
							Encum-		ciation) or		Deferred	Carrying	Book/	Encum-		Gain	Realized	Total	
					Date		brances,	Increase	(Amorti-	ment	Interest	Value	Adjusted	brances		(Loss)	Gain	Gain	Invest-
CUSIP				Name of Purchaser or	Originally	Disposal	Prior	(De-	zation)/	Recog-	and	(9+10-	Carrying	on	Consid-	on on			ment
Identification	Name or Description	City	State	Nature of Disposal	Acquired	Date	Year		Accretion	nized	Other	11+12)	Value	Disposal	eration		Disposal		Income
	US Bancorp Guar Fed LIHTC Fd 2012-5 Prv P	ony		Paydown	07/02/2012		178,913	0	(178,913)	0	00	(178,913)	0		0		0		0
0399999. Tra	nsportation Equipment - Unaffiliated			ι ε	•		178,913	0	(178,913)	0	0	(178,913)	0	0	0	0	0	0	0
	Enterprise N Guar Fed LIHTC PrvPic CS		US	Paydown	08/27/2013		289,337	Q	(289,337)	0	0	(289,337)	0	0	0	0	0	Q	0
3399999. Nor	-Guaranteed Federal Low Income Ho	ousing Tax Credit - Unaffil	iated			•	289,337	0	(289,337)	0	0	(289,337)	0	0	0	0	0	0	0
4499999. Tota	al - Unaffiliated						468,250	0	(468,250)	0	0	(468,250)	0	0	0	0	0	0	0
4599999. Tota	al - Affiliated						0	0	0	0	0	0	0	0	0	0	0	0	0
					·····														
							+												
						1	1												
						Ι	I												
4699999 - To	tals						468,250	0	(468,250)	0	0	(468,250)	0	0	0	0	0	0	0

SCHEDULE D - PART 3

Show All Long-Term Bonds and Stock Acquired During the Current Quarter

1	2	3	4		6	7	8	9	10 NAIC Desig-
CUSIP		Funda	Date		Number of Shares of			Paid for Accrued Interest and	nation or Market Indicator
Identification	Description	Foreign	Acquired	Name of Vendor	Stock	Actual Cost	Par Value	Dividends	(a)
912828-2B-5 912828-2G-4	US Treasury Note 0.750% 08/15/19 US Treasury Note 0.875% 09/15/19		07/31/2018 .08/31/2018	Harris Nesbitt Corp					1
912828-4N-7	US Treasury Note 2.875% 05/15/28			Nomura Securities		2.392.113	2.410.000		1
912828-4V-9	US Treasury Bill 2.875% 08/15/28			Merrill Lynch		2,408,752	2,450,000	7.082	1
912828-D8-0	US Treasury Bill 1.625% 08/31/19			Toronto Dominion Sec		792.688	800.000		
912828-T5-9	US Treasury Note 1.000% 10/15/19			Nomura Securities				4,787	
912828-U3-2	US Treasury Note 1.000% 11/15/19			CitiGroup					1
0599999. Sub	total - Bonds - U.S. Governments					8,984,227	9,110,000	40,137	
3138EN-QA-0	_ FNMA Pool FN A15848 MBS		09/06/2018	Goldman Sachs		1,447,527	1,410,179	1,880	
3138WK-3E-3	FNMA Pool FN AS9796 MBS 3.500% 06/01/47			Goldman Sachs		1,460,791		1,711	
	total - Bonds - U.S. Special Revenues					2,908,318	2,877,159	3,591	
02005A-GZ-5	. ALLY MASTER OWNE AMOT 2018-3 A ABS 2.478% 07/15/22			Barclays Group Inc.				0	
02665W-CG-4	AMERICAN HONDA F Corp Note Non Call 2.594% 06/16/20		07/11/2018						1FE
03066L-AB-4 035242-AP-1	AmeriCredit Auto AMCAR 2018-2 A2A ABS 2.860% 11/18/21 ABIBB-CALL04/18 Corp Note Call MW 3.650% 02/01/26			Deutsche Bank Morgan Stanley					1FE 2FE
035242-AP-1 05565E-BD-6				Goldman Sachs					2FE
06050T-MH-2	BANK OF AMERICA Corp Note Call 2.561% 08/28/20			Merrill Lynch					
14314R-AC-6	CarMax Auto Owne CARMX 2017-4 A3 ABS 2.110% 10/17/22		07/19/2018	Merrill Lynch		2,465,064	2,503,000		
149130-2P-3	CATERPILLAR FINL Corp Note Non Call 2.597% 09/07/21			Barclays Group Inc.					1FE
165183-BN-3	Chesapeake Fundi CFII 2018-2A A1 ABS Prv PIc 3.230% 08/15/30			Mitsubishi Bank LTD		3.679.575	3,680,000		1FE
172967-KX-8	CITIGROUP INC Corp Note Call 3.751% 09/01/23		07/10/2018	Mizuho Investor Sec Co			1,175,000	4,992	
17325F-AR-9	. CITIBANK NA Corp Note Call 2.917% 07/23/21		07/16/2018	CitiGroup				0	1FE
29373F-AB-0	Enterprise Fleet EFF 2018-2 A2 ABS Prv Plc 3.140% 02/20/24		07/25/2018	JP Morgan Chase					1FE
29379V-AZ-6	. ENTERPRISE PRODU Corp Note Call MW 3.350% 03/15/23			Barclays Group Inc		1,206,055			
34528F-AD-0	Ford Credit Auto FORDO 2018-A A3 3.030% 11/15/22			HSBC Securities Inc					
34528Q-FY-5				CitiGroup					
34530U-AA-9	- Ford Credit Auto FORDR 2016-1 A ABS Prv Pic 2.310% 08/15/27		07/31/2018	Wachovia Bank		1,711,240	1,750,000		
36256G-AD-1 40428H-PN-6	GM Financial Aut GMALT 2018-3 A3 ABS 3.180% 06/21/21 HSBC USA INC Corp Note Non Call 2.375% 11/13/19			RBC Capital Markets HSBC Securities Inc					1FE
40428H-PN-6	. Hodd Auto Recei HAROT 2018–3 A3 ABS 2.950% 08/22/22			Merrill Lynch			2.400.000		1FE
446438-RU-9	HUNTINGTON NATL Corp Note Call 2.375% 03/10/20		08/22/2018	Pershing		350.287		3.830	
50117P-AC-3	Kubota Credit Ow KCOT 2018-1A A3 ABS Prv Pic 3.100% 08/15/22			RBC Capital Markets		.2,251,143	2,250,000		
59217G-CQ-0	MET LIFE GLOB Corp Note Non Call PRV PLC 2.510% 09/07/20			Nerrill Lynch		800,000	800,000		1FE
61744Y-AG-3	MORGAN STANLEY Corp Note Call 3.563% 05/08/24			Merrill Lynch		1, 148, 556	1,130,000		1FE
64952W-BY-8	NEW YORK LIFE GL Corp Note Non Call Prv Pic 1.950% 02/11/20		08/21/2018	Market Axess					
64952W-CZ-4	NEW YORK LIFE GL Corp Note Non Call PRV PLC 2.661% 08/06/21			Goldman Sachs					1FE
78355H-JX-8	RYDER SYSTEM INC Corp Note Call MW 2.450% 09/03/19			Goldman Sachs					
80285M-AE-9	Santander Drive SDART 2018-4 A3 ABS 3.010% 03/15/22			RBC Capital Markets					1FE
808513-AV-7	CHARLES SCHWAB Corp Note Call 2.632% 05/21/21		08/31/2018	Market Axess					1FE
89231A-AB-7 90331H-NW-9	- Toyota Auto Rece TAOT 2018-C A2A ABS 2.770% 08/16/21 US BANK NA OHIO Corp Note Call 2.592% 07/24/20			CitiGroup					1FE
9033 IH-INI-9	. US BANK NA UHIO COPP NOTE CATT 2.392% 07/24/20 			Goldman Sachs					
98163E-AB-2	World Omni Auto WOART 2018-C A2 ABS 2.800% 01/18/22			Mitsubishi Bank LTD			3,445,000	2,040	
136452-AE-9	Canadian Pacer A CPART 2017-1A A4 ABS Prv Pic 2,286% 01/19/22	A		BNP Paribar Securities Corp		1.577.500	1,600,000		
05565Q-CP-1	BP CAPITAL PLC Corp Note MW 3.814% 02/10/24	D		SG Cowen and Company		1,214,976			
68784X-AD-8	OSCAR US Funding OSCAR 2018-2A A3 ABS Prv PIc 3.390% 09/12/22	D		Mizuho Investor Sec Co		2,269,890	2,270,000		1FE
3899999. Sub	total - Bonds - Industrial and Miscellaneous (Unaffiliated)					52,201,348	52,312,000	103,164	XXX
8399997. Tota	al - Bonds - Part 3					64,093,893	64,299,159	146.892	XXX
8399998, Tota	al - Bonds - Part 5					XXX	XXX	XXX	XXX
8399999. Tota						64,093,893	64,299,159	146.892	XXX
	al - Preferred Stocks - Part 3					04,000,000	XXX	0,002	XXX
	al - Preferred Stocks - Part 5					XXX	XXX	XXX	XXX
	al - Preferred Stocks - Part 5					^^^^	XXX	0	
						0	XXX	· ·	
	al - Common Stocks - Part 3					0		0	
	al - Common Stocks - Part 5					XXX	XXX	XXX	XXX
9799999. Tota	al - Common Stocks					0	XXX	0	XXX

SCHEDULE D - PART 3

Show All Long-Term Bonds and Stock Acquired During the Current Quarter

1	2	3	4	5	6	7	8	9	10
									NAIC Desig-
									nation or
					Number of			Paid for Accrued	Market
CUSIP			Date		Shares of			Interest and	nation or Market Indicator
Identification	Description	Foreign	Acquired	Name of Vendor	Stock	Actual Cost	Par Value	Dividends	(a)
9899999. Total	- Preferred and Common Stocks					0	XXX	(0 XXX
9999999 - Tota	ls					64,093,893	XXX	146,89	2 XXX

(a) For all common stock bearing the NAIC market indicator "U" provide: the number of such issues

SCHEDULE D - PART 4

Show All Long-Term Bonds and Stock Sold, Redeemed or Otherwise Disposed of During the Current Quarter

1 2 3 4 5 6 7 8 9 10			,	ig-reini bonus anu 3	I	-		
List Fin Depart Name Scote Fin Depart Name Scote Scote Corrent Corrent <t< td=""><td>Change In Book/Adjusted Carrying Value</td><td>10</td><td>9</td><td>7 8</td><td>5 6</td><td>4</td><td>2</td><td>1</td></t<>	Change In Book/Adjusted Carrying Value	10	9	7 8	5 6	4	2	1
CLSP For Disprov Name Sector State Sector Current Control Control Proving Aduata Location For Disprov Name State Control Name State	11 12 13 14							
Link Link <thlink< th=""> Link Link <thl< td=""><td></td><td></td><td></td><td></td><td></td><td></td><td></td><td></td></thl<></thlink<>								
CUSP For Database Parts of the formation of the formatio of the formation of the formatio of the formation of the forma	Total							
LUBR For the control	Current Change in E							
CUSP Pro- Discretion Discretion Pro- instruct Discretion Operation Discretion Discretion <thdiscretion< th=""> <thdiscretion< th=""> Discreti</thdiscretion<></thdiscretion<>	5							
Description Feb Description Feb Description Feb Description Ender (1) Books (1) Description Description <thdescription< th=""> <thdescription< th=""></thdescription<></thdescription<>	Year's Book/ Ex							
Logic Processing Logic of transmit Number of States Description (1) Fragment (1) Transmit (1) Transmit (1) Transmit (1) Description (1) Description (1) <thde< td=""><td>Current Other Than Adjusted Ch</td><td>Prior Year</td><td></td><td></td><td></td><td></td><td></td><td></td></thde<>	Current Other Than Adjusted Ch	Prior Year						
LOSP Decryption Res bin of concest state of concest								
Ideals For Display For Display Forces/I Consol	Unrealized Year's Temporary Carrying	Book/ L						
Ideals For Display For Display Forces/I Consol	Valuation (Amor- Impairment Value /A	Adjusted N			Number of			CUSIP
Internation Description By Date Description Provide Description Provide Description Provide Description Provide Description Descripion Description Description <td></td> <td></td> <td></td> <td>a</td> <td></td> <td>D¹</td> <td>-</td> <td></td>				a		D ¹	-	
Bit Day 1877 of Bit Day 1877 of Bit Day 1976 Bit Day 1977 of Bit Day 1977 Bit Day 1977 of Bit Day	Increase/ tization)/ Recog- (11 + 12 - C	Carrying	Actual	Consid-	Name Shares of	 Disposal 		Ident-
Number 1 State 1 <	(Decrease) Accretion nized 13)	Value (I	e Cost	eration Par Value	of Purchaser Stock	Date	Description	ication
Internet bit A point dots? MAD CODE MAD	(Decrease) Accretion mized 15)	`						
1998.04.1 0 0 0 0	0							
10800000 2.000000 10000000 10000000 10000000 1000000000000000000000000000000000000	0 2.647 0 2.647	5	,00	800.000 800.00	Maturity		US Treasury Note 0.750% 08/31/18	2828-20-3
10800000 2.000000 10000000 10000000 10000000 1000000000000000000000000000000000000	0 2 094 0 2 094	3 797 906	100 795 813	800,000 800,00	Maturity	07/31/2018	US Treasury Note 0.750% 07/31/18	2828-56-8
1308-07 2.778.01 1.85.00					maturity			
JBUC PART OF 15 MAR 18 TO NALL 3000 BUT (11) BUT (11) <td></td> <td></td> <td></td> <td></td> <td></td> <td></td> <td></td> <td></td>								
JBUC PART OF 15 MAR 18 TO NALL 3000 BUT (11) BUT (11) <td>0 (34,759) 0 (34,759)</td> <td>9 1.765.092</td> <td>1.961.009</td> <td>1,725,240 1,650,00</td> <td>Goldman Sachs</td> <td>07/20/2018</td> <td>CALIFORNIA ST GO Non Call 5.000% 11/01/19</td> <td>063B-KK-7</td>	0 (34,759) 0 (34,759)	9 1.765.092	1.961.009	1,725,240 1,650,00	Goldman Sachs	07/20/2018	CALIFORNIA ST GO Non Call 5.000% 11/01/19	063B-KK-7
P270-047 Light of Control Light of								
17799999 Subbol 0.05 / 20 7.26 / 20 7.								
Jongson GPT (6: 0.06 km c) 1: 5000; (0):10 ZPZ (00); Light (km c); Light (km c);<		0	.00		/			
Josephol Profile OF IS & Bin All 1 S 300, 2007.00 Or 20200 Intel for large leg. 1,99,100 1,99,20 <th< td=""><td>0 (135 792) 0 (135 792)</td><td>3 7 436 903</td><td>00 8 147 783</td><td>7 291 380 7 005 00</td><td>ions</td><td>and Possessio</td><td>Subtotal - Bonds - U.S. States, Territories</td><td>999999. 5</td></th<>	0 (135 792) 0 (135 792)	3 7 436 903	00 8 147 783	7 291 380 7 005 00	ions	and Possessio	Subtotal - Bonds - U.S. States, Territories	999999. 5
Jambel All Unit Bar Str. Str. Str. Str. Str. Str. Str. Str		0 1,400,000	00 0,141,100	7,201,000 7,000,00				00000.0
Description Diff Num 2 for bial 1 5000 (971200) Operating Num 2 (116 for bial 1 5000) (971200) Operating Num 2 (116 for bial 1 5000) (971200) <thoperating (116="" 2="" f<="" num="" td=""><td></td><td></td><td></td><td></td><td></td><td></td><td>FURSTIN UNIT GA GU NON GATT 5.000% 02/01/20</td><td></td></thoperating>							FURSTIN UNIT GA GU NON GATT 5.000% 02/01/20	
Jamob No		0	.00	1,051,1/01,000,00	Barclays Group Inc	0//25/2018		16604-HN-4
Jamob No							KATY TX INDEP SC GO Non Call 5.000%	
Builder 1 Builder 1 South 1 South 2 2,100,20 2,200,20	0 (44 030) 0 (44 030)	6 2 376 927	00 2 //9 636	2 333 113 2 225 00	Mesirow Financial	08/16/2018		6063_VR_3
genetic-> Image: Control on the control o		0						0000 10 0
2249999 Subtrail: Control: Subtrail: Control: Subtrail: Control: Subtrail: Control: Subtrail: Subtrai: Subtrai: Subtra								
Subset 4-1 Subset4		82,769,784	/003,046,148 _	2,702,7972,575,00	Loop Capital Markets		02/15/20	31664-CP-2
Subset 4-1 Subset4	0 (101 001) 0 (101 001)	4 6 001 000	100 6 693 004	6 007 000 E 000 00	Territories and Possessions	as of States	Subtotal Bonds IIS Political Subdivis	
1304-047 5000 000719 0071200 Berlarge frage frage 2.080 700 2.00 700 2.00 700 2.00 700 2.00 700 2.00 700 2.00 700 2.00 700 2.00 700 2.00 700 2.00 700 2.00 700 2.00 700 2.00 700 2.00 700 <td>0 (121,001) 0 (121,001)</td> <td>4 0,221,000</td> <td>00 0,002,024</td> <td>0,007,000 5,000,00</td> <td>Territories and Possessions</td> <td>is of States,</td> <td></td> <td>999999. 0</td>	0 (121,001) 0 (121,001)	4 0,221,000	00 0,002,024	0,007,000 5,000,00	Territories and Possessions	is of States,		999999. 0
BERT 14 Ki 15 me 14 Ki 15 me 14 Ki 15 me 14 Ki 15 me								
BERT 14 Ki 15 me 14 Ki 15 me 14 Ki 15 me 14 Ki 15 me	0 (46.520) 0 (46.520)	5 2.137.556	2.613.525	2.089.795 2.075.00	Barclays Group Inc.	07/20/2018	5.000% 10/01/18	034A-BA-7
22002 bit 07/17/8 Lttrity 3.660.00 4.77.26 3.77.26 3.77.26 0 (68.93) 0 0.800.00 0								
31878-7-6 FUL Try J. 1968 185 5.500. (JUV)? (Bo) 1001/2 (Bo) 1001	0 (00 000)	0 740 000	4 007 040	0.050.000 0.050.00	N A 14	07/04/0040		0700 70 0
33874-01 PLUC Pol. 30284 B6 6.0001 100/12 0.001/201 <td></td> <td></td> <td></td> <td></td> <td></td> <td></td> <td></td> <td></td>								
3)328-4-7 PLUK Pol. US30 IBS 6.000. 100/121 0.001/2018 Prodom 1.733 1.738 1.734 0.717 0 (7) 0 (7) 0<		31,951		1,9541,9F	Paydown		FHLMC Pool J01690 MBS 5.500% 04/01/21	128PC-2X-9
3)328-4-7 PLUK Pol. US30 IBS 6.000. 100/121 0.001/2018 Prodom 1.733 1.738 1.734 0.717 0 (7) 0 (7) 0<	0 (20) 0 (20)	0 4 043	123 4 090	4 023 4 02	Pavdown	09/01/2018	EHLINC Pool J03526 MBS 6 000% 10/01/21	28PF-4K-1
3328-P-7 Pulk Peri JSS2 MS 5 500 60/102 (90/1298) Pydom 13.269 3.469 3.366 0 (77)<								
33297-4-2 PLUE Poil JSME 65 4.000 (001/28) Psydom 3.784 0								
3138***-6 Pulk Pel J1552** 64 200 (6/01/20) Paylon 3.54 3.84 3.84 3.812 3.74 0 0 5.384 0 <th< td=""><td></td><td></td><td></td><td></td><td></td><td></td><td></td><td></td></th<>								
3328*0-7-3-9 PLUC Pol 102584 L63 4.500 (00/17/3 Psychon 6.668 6.619 6.451 6.547 0		5	/83		Paydown		FHLMC Pool J15146 MBS 4.500% 04/01/26	128PU-WF-5
3328*0-7-3-9 PLUC Pol 102584 L63 4.500 (00/17/3 Psychon 6.668 6.619 6.451 6.547 0	0 (165) 0 (165)	2 3 749	84 3.812	3 584 3 58	Paydown	09/01/2018	EHLMC Pool .115427 MBS 4 500% 05/01/26	128PV-44-2
Pickle PH 105 Cit S2 R86 7.95% (1/1/21) Bef/dom					.,			
31266-7-3		10,347	000,451	0,000	rayuowii			12051-53-9
33282-9-2 Full Evol 2000 (80/1/38 60/01/2018 Pyelos 515 555 556 556 556 556 556 557 556 0 0 21 60/01/2018 31282-4-7 FLUC Fool 00356 (86 3 000) 11/01/2 60/01/2018 Pyelos 4.348 4.368 4.372 0 36 0 4.348 0 0 0 100/12/3 31282-4-5 FLUC Fool 00356 (86 1/1/24 C9/01/2018 Pyelos 516 0							FHLMC FHR 1105 CIS EZ HMBS 7.950% 07/01/21	
3.1222-14-0 Fulk Dev 010255 483 3.000 11/01/42 0.001/107108 Paydom 4.2419 9.2960 11/01/201 9.84 0.001 0.001/107108 Paydom 4.36 4.36 4.360 4.312 0.0 8.8 5.000 5.001/107108 Paydom 0.0 0.515 5.001 7.001/141 0.001/12018 Paydom 7.002 15.921 1.10 4.368 4.368 0.0 0.0 0.515 0.0 0.0 0.515 0.0 0.0 0.0 0.516 0.001/101 0.0		0		0	Paydown			2906-FZ-8
3.1222-14-0 Fulk Dev 010255 483 3.000 11/01/42 0.001/107108 Paydom 4.2419 9.2960 11/01/201 9.84 0.001 0.001/107108 Paydom 4.36 4.36 4.360 4.312 0.0 8.8 5.000 5.001/107108 Paydom 0.0 0.515 5.001 7.001/141 0.001/12018 Paydom 7.002 15.921 1.10 4.368 4.368 0.0 0.0 0.515 0.0 0.0 0.515 0.0 0.0 0.0 0.516 0.001/101 0.0	0 (9) 0 (9)	5 524	i15 525	515 51	Paydown	09/01/2018	EHLMC Pool A80782 MBS 6 000% 08/01/38	12926-2P-2
312224-20 Pulk Period 191262 M85 5.000 05/01/20 Q0/01/2018 Paydon 110 49.48 4.480 4.432 0 .604 0 4.486 0 0.0 0 0.0								
31328-8-7 FHLL® pol 00073 US 4 5.00% (77/1/41 0 (90/1/2018 Paydom 110.40 110.40 110.40 110.40 0 0 3.007 707/1/2018 31328-4-50 FHLL® pol 00085 US 8.3 00% (80/1/42) 0.69/1/2018 Paydom 75.92 17.00 10.40 1 10.40 0 0 0 3.007 72/1/42 31328-4-50 FHLL® pol 010305 US 8.3 300% (80/1/42) 0.69/1/2018 Paydom 75.91 75.167 5.40 0 12.268 0 12.683 0 4.6597 0 0 0 0 0.00 0.								
131207-FD FHLD Prot 00882 UBS 3.500, 80/01/42 0.90/01/218 Paydom 15,922 17,020 16,941 0 (1,018) 0 (1,018) 0 1,010 1,010 0 333 0.90/01/218 Paydom 5,922 17,020 16,941 0 (1,018) 0 <t< td=""><td></td><td></td><td></td><td></td><td>.,</td><td></td><td></td><td></td></t<>					.,			
3122Pu-DE-5 PHUC Poil 03888 HES 3.0001 12/01/42 0.00/12/018 Paydom 44.557 447.96 497.66 0.0 0.2(253) 0.0 12/01/20 3132Pu-H-1 PHUC Poil 03938 HES 3.0001 12/01/42 0.00/12/018 Paydom 28.463 28.463 26.463 27.411 27.388 0.0 0.2(251) 0.0 26.463 0.0 <td< td=""><td></td><td>9</td><td>,90119,589</td><td></td><td>Paydown</td><td></td><td>FHLMC Pool Q02073 MBS 4.500% 07/01/41</td><td>132GF-JS-7</td></td<>		9	,90119,589		Paydown		FHLMC Pool Q02073 MBS 4.500% 07/01/41	132GF-JS-7
3122Pu-DE-5 PHUC Poil 03888 HES 3.0001 12/01/42 0.00/12/018 Paydom 44.557 447.96 497.66 0.0 0.2(253) 0.0 12/01/20 3132Pu-H-1 PHUC Poil 03938 HES 3.0001 12/01/42 0.00/12/018 Paydom 28.463 28.463 26.463 27.411 27.388 0.0 0.2(251) 0.0 26.463 0.0 <td< td=""><td>0 (1.018) 0 (1.018)</td><td>0 16.941</td><td>122 17.020</td><td>15.922 15.92</td><td>Paydown</td><td>09/01/2018</td><td></td><td></td></td<>	0 (1.018) 0 (1.018)	0 16.941	122 17.020	15.922 15.92	Paydown	09/01/2018		
313224-H-1 PHUC Pool (13979 MBS 3.000% 12/01/42 0.09/01/2018 Paydom 5.187 5.187 5.430 5.431 0 (226) 0 5.187 0 0 0 1102/14-19 31324-H-1 PHUC Pool (13987 MBS 3.000% 12/01/42 0.09/01/2018 Paydom 26.463 27.451 27.388 0 (355) 0 (355) 0 26.463 0 <					.,			
131224-PP-0 PHUK Prol 013036 MB 3.5005 06/01/42 0 0 0 6.681 0.60/01/20 313242-PP-3 PHUK Prol 013036 MB 3.5005 11/01/44 0.90/01/2018 Paydom 3.664 3.643 0 0.2855 0 0 0.681 0.00/01/2018 Paydom 3.605 3.646 3.8942 0 (.2311) 0 0.2311 0 0 0.885 0 0 0.895 0 0 0.895 0 0 0.895 0 0 0.895 0 0 0.895 0 0 0.895 0 0 0.895 0 0 0.895 0 0 0 1.895 0.00 0 1.895 0 0 0 0.895 0 0 0 0 1.895 0.00 0 0.895 0								
313224-VC-2 FHAIC Pool (22911 H8) 3.0001 1/10/12/08 Paydom 46.050 .49.453 .49.361 0 (2.311) 0 46.050 0 0 .911002 313224-BF-3 FHAIC Pool (20074 H8) 3.5001 1/01/14/2 .09/01/2018 Paydom .2966 .3153 .3448 0 .(181) 0 .1881 0								
313224-VC-2 FHAIC Pool (22911 H8) 3.0001 1/10/12/08 Paydom 46.050 .49.453 .49.361 0 (2.311) 0 46.050 0 0 .911002 313224-BF-3 FHAIC Pool (20074 H8) 3.5001 1/01/14/2 .09/01/2018 Paydom .2966 .3153 .3448 0 .(181) 0 .1881 0								
131222-08-3 FML Pool (20007 HB8 3.5005 H/0/1/44 .09/01/2018 Paydom		3 48.361	48.453		Pavdown		FHLMC Pool Q29911 MBS 3.500% 11/01/44	132MA-VC-2
133220H-F-3 FHLU Pool G31780 MBS 4.000% 40/01/45 09/01/2018 Paydom 4.2,966 2,966 3.153 3.148 0 (.181) 0 (.181) 0 2.986 0 </td <td></td> <td></td> <td></td> <td></td> <td></td> <td></td> <td></td> <td></td>								
1.31322N-XX-2 PLIUC Pool 02243 MES 4.000% 40/10/45 0.90/10/2018 Paydom 4.825 4.825 5.125 5.118 0 (599) 0 2.2923 0.00% 0.90/12/2018 Paydom 0.00%								
1338AH-CF-8 FMA FNR 2015-22 HT RIES 3,0005 04/25/45 09/01/2018 Paydom 22,923 22,923 23,865 23,523 0 (569) 0 22,923 0 0 4,57 04/25/202 .3137BP-VII-8 FHLM FNR X152 A1 CMBS 2.800% 05/25/30 0.90/01/2018 Paydom 6,815 6,915 6,925 0 (110) 0 6,815 0 0 0.572 .3138AP-DP-0 FNMA Pool AH996 MBS 4.000% 05/25/30 0.90/01/2018 Paydom 443,818 443,818 443,818 443,818 478,977 476,543 0 (306) 0 0 0 10,990 0 0.90 0 0.90 0 0.90 0 0.90 0 0.90 0 0 0 0 0 0 0 0 0 0 0 0.90 0								
1313BP-IN-B FHLLC FMIS K152 A1 OLBS 2.830% 05/25/30 0.90/1/2018 Paydom 6.815 6.815 6.951 6.925 0 (110) 0 6.815 0 0 0 128 05/25/20 3138AP-DP-0 FNMA Pool AH094 MBS 4.000% 15/1/42 0.09/1/2018 Paydom 6.832 6.719 6.685 0 0.306 0 0.306 0 0.0 0 1.20/1/200 1.20/1/200 1.20/1/200 0								
1313BP-IN-B FHLLC FMIS K152 A1 OLBS 2.830% 05/25/30 0.90/1/2018 Paydom 6.815 6.815 6.951 6.925 0 (110) 0 6.815 0 0 0 128 05/25/20 3138AP-DP-0 FNMA Pool AH094 MBS 4.000% 15/1/42 0.09/1/2018 Paydom 6.832 6.719 6.685 0 0.306 0 0.306 0 0.0 0 1.20/1/200 1.20/1/200 1.20/1/200 0		5	323		Paydown		FNMA FNR 2015-22 HT RMBS 3.000% 04/25/45	36AN-GF-8
		1 6 925						
3138/P-DP-0 FNMA Pool A1919 MBS 4.000% 05/01/42 09/01/2018 Paydom								
3138AT-CX-6 FNMA Pool AJ1885 MBS 3.00% 03/01/42 09/01/2018 Paydown								
3138AII-EN-9 FNMA Pool A.44640 MBS 4.000% 1/0/1/41 09/01/2018 Paydown 0	0				Paydown			
3138AII-EN-9 FNMA Pool A.44640 MBS 4.000% 1/0/1/41 09/01/2018 Paydown 0		8	.83		Paydown		FNMA Pool AJ1885 MBS 3.000% 03/01/42	38AT-CX-6
3138E9-W+7 FNMA Pool AK5211 MBS 3.000% 04/01/27 .09/01/2018 Paydon 121,167 .121,167								
3138EE-7J-2 FNMA Pool AK9896 MBS 3.50% 07/01/2018 Paydown 5,772 5,772 6,159 6,131 0 (.359) 0 5,772 0 0 0 1.35 07/01/20 3138EH-LE-7 FNMA Pool AL5724 MBS 4.50% 10/01/44 0.9/01/2018 Paydown 41.458 41.458 45.098 45.008 0 (.3550) 0 41.458 0 1.00/01/20 3138ED-K8-4 FNMA Pool AL5751 MBS 3.50% 10/01/44 0.9/01/2018 Paydown 25.738 27.738 27.748 0 0 0 1.80 1.00/01/20 3138ED-K8-4 FNMA Pool AL9751 MBS 3.50% 10/01/45 0.9/01/2018 Paydown 25.738 27.738 27.748 0 0 0 0 1.00/01/20 3138ED-K8-4 FNMA Pool AL9151 MBS 3.50% 10/01/45 0.9/01/2018 Paydown 25.738 27.738 27.748 0 0 0 0 0.581 10/01/20 3138EH-K3-2 FNMA Pool AP1613 MBS 3.50% 07/01/42 0.9/01/2018 Paydown 5.819 0 0 0 0 <					.,			
3138EN-LE-7 FNMA Pool AL5724 MBS 4.50% 10/01/44 09/01/2018 Paydown					.,			
					Paydown			
		8	45.098		Paydown		FNMA Pool AL5724 MBS 4.500% 10/01/44	38EN-LE-7
3138ER-FX-3 FNMA Pool AL9181 MBS 3.00% 10/01/46 09/01/2018 Paydown								
3138/H4-E3-2 FNMA Pool AP1053 MBS 3.500% 07/01/42 09/01/2018 Paydown 5,819 0 363 0 363 0								
3138M4-TC-6 FNMA Pool AP1446 MBS 3.50% 08/01/42 09/01/2018 Paydown 4,029 4,029 4,310 4,290 0 (261) 0 (261) 0 0 4,029 0 0 0 94 08/01/20 3138M7-6J-9 FNMA Pool AP4472 MBS 3.50% 08/01/42 09/01/2018 Paydown 769 769 821 817 0 (48) 0 (48) 0 (48) 0 0 0 18 08/01/20 3138M9-3C-3 FNMA Pool AP6194 MBS 3.50% 08/01/42 09/01/2018 Paydown 2,032 2,032 2,179 2,168 0 (137) 0 (137) 0 2,032 0 0 0 0 0 4,029 0 0 0 4,029 0 0 0 0 4,029 0 0 0 0 0 0 0 0 0 0 0 0 0 0 0 0 0 0								
3138M7-6J-9 FNMA Pool AP4472 MBS 3.50% 08/01/42 09/01/2018 Paydown 769 00 18 08/01/42 09/01/2018 Paydown 2,032 2,032 2,179 2,168 0 (.137) 0 (.137) 0 2,032 0 0 0 18 0.08/01/42					.,			
3138M7-6J-9 FNMA Pool AP4472 MBS 3.50% 08/01/42 09/01/2018 Paydown 769 00 18 08/01/42 09/01/2018 Paydown 2,032 2,032 2,179 2,168 0 (.137) 0 (.137) 0 2,032 0 0 0 18 0.08/01/42		0 4,290	J294,310	4,029 4.07	Paydown	09/01/2018	FNMA Pool AP1446 MBS 3.500% 08/01/42	38M4-TC-6
			/69 821	769 76	Paydown	09/01/2018		38//7-6.1-9
L 3138/9-VP-3 LENIA POOLAP5021 MSS 3.000% 04/01/43 L L 09/01/2018 LPavdown L L 46.663 L 46.663 L 4/.815 L								
3138//K-VC-7 FINA Pool A04210 MBS 3.000% 11/01/420/0/01/2018 Paydown14,96415,76315,7650 0(741)0 0 00 0 00 0 00 0 00 0 0 0 0 0 0 0 0 0 0 0 0 0 0 0 0 0 0 0		315,705	64		Paydown	09/01/2018	FNMA Pool AQ4210 MBS 3.000% 11/01/42	38MK-VC-7
								*

SCHEDULE D - PART 4

Show All Long-Term Bonds and Stock Sold, Redeemed or Otherwise Disposed of During the Current Quarter

1 2 3 4 5 6 7 8 9 10 10 10 17 18 19 20 21 100 0.03P Forture Compatibility Fortu		-			-	1	-		,		1		0									
Line Line <thlin< th=""> Line Line L</thlin<>	1	2	3	4	5	6	7	8	9	10	Cr	nange In Boo	k/Adjusted	Carrying Va	lue	16	17	18	19	20	21	22
Line Line <thlin< th=""> Line Line L</thlin<>											11	12	13	14	15							
Line Part Part Part Part Part Part Part Part												. –		Total	Total							NAIC
CLUP Provide P													_									
Light Prof. Prof. <th< td=""><td></td><td></td><td></td><td></td><td></td><td></td><td></td><td></td><td></td><td></td><td></td><td></td><td>Current</td><td>Change in</td><td>Foreign</td><td></td><td></td><td></td><td></td><td></td><td></td><td>Desig-</td></th<>													Current	Change in	Foreign							Desig-
Light Prof. Prof. <th< td=""><td></td><td></td><td></td><td></td><td></td><td></td><td></td><td></td><td></td><td></td><td></td><td></td><td>Vear's</td><td>Book/</td><td>Evchange</td><td>Book/</td><td></td><td></td><td></td><td>Bond</td><td></td><td>nation</td></th<>													Vear's	Book/	Evchange	Book/				Bond		nation
Lunder Border Norte of OPU-Table Norte of OPU-Table Border Carron Border Border<										D. S. Market		• •					F				01.1.1	
LUBP Perturbation Description Perturbation										Prior Year		Current	Other Than	Adjusted	Change in	Adjusted	⊢oreign			Interest/	Stated	or
LUBP Perturbation Description Perturbation										Book/	Unrealized	Year's	Temporary	Carrying	Book	Carrving	Exchange	Realized		Stock	Con-	Market
Jest Free Disposite Name Plane of Control Plane of Contro	CLICID					Number of								. , , ,			0		Total Cain			
Interfer Description Open Interfer Propertion Case of the properion Case of the properin																						
Internet Description oppose Description oppose Paral Cription Cription Control Paral Cription Cription Control Paral Cription Paral Cription Paral Para Paral Para <	Ident-		For-	Disposal	Name	Shares of	Consid-		Actual	Carrying	Increase/	tization)/	Recoa-	(11 + 12 -	Carrving	Disposal	(Loss) on	(Loss) on	(Loss) on	Received	Maturity	dicator
$ \begin{array}{c c c c c c c c c c c c c c c c c c c $	ification	Description	aian	Data	of Purchaser	Stock	eration	Par Value	Cost							Date		Disposal	Disposal	DuringVear	Date	(2)
$ \begin{array}{c c c c c c c c c c c c c c c c c c c $			eigii			OLUCK					(Declease)		TIIZEU	- 1	value		Disposal	Disposal	ызроза	Ū		(a)
James P Normal Sections Normal Sections <td></td> <td>0</td> <td></td> <td>0</td> <td></td> <td>0</td> <td></td> <td>0</td> <td>0</td> <td>0</td> <td></td> <td></td> <td>1</td>											0		0		0		0	0	0			1
Jame P- Number All Difference State All Difference<				09/01/2018	Paydown			2,301		2,408	0	(106)	0		0		0	0	0		12/01/2042	1
Jamps A. Har hol strift if a 500 strif	3138WC-F3-2	FNMA Pool AS2885 MBS 3.500% 07/01/44		09/01/2018	Paydown				63,788		0	(1,484)	0	(1,484)	0		0	0	0			1
And Part All and Part				09/01/2018	Pavdown		14 741	14 741	15 557	15 534	0	(793)	0	(793)	0	14 741	0	0	0	324	04/01/2046	1
James C. Mar. Sci. USA: W. B. Sci. USA: W. S. Mar. J. Soc. M. Sci. USA: W. Sci. US											0		0		0	2 456	0	0	0	7/		1
Start 6 No. The Start 6 Start 7											0		0		0		0	0	0			4
$ \begin{array}{c c c c c c c c c c c c c c c c c c c $											0		0		0		0	0	0			L
$ \begin{array}{c c c c c c c c c c c c c c c c c c c $											0		0		0		0	0	0			1
Same Part All Network (S) Network (S) Note of the Vert (S) Note Vert (S)	3138YA-FD-2	FNMA Pool AX8263 MBS 4.000% 12/01/44			Paydown						0		0		0		0	0	0		12/01/2044	1
Same Part All Network (S) Network (S) Note of the Vert (S) Note Vert (S)			l	09/01/2018	Paydown						0	(630)	0	(630)	0		0	0	0		11/01/2044	1
Jasker - Like For Strike Bar 2, Kell CY 1627 Applier 7, 164 7, 268 7, 268 7, 268					Pavdown								0		0		0		0	1.724		1
SetUP: Nume <											n		۵. ۱		0		0	n	0			1
1110-14-10 New 1650-08 5000 601/20 6001/201 6001/201 6001/201 6001/201 6001/201 6001/201 110 6001/201											·0	(04)	0		0		0	0				1
Laborator Part And 2000 B South 200 B </td <td></td> <td></td> <td> </td> <td></td> <td></td> <td> </td> <td></td> <td></td> <td></td> <td></td> <td></td> <td></td> <td>0</td> <td></td> <td>0</td> <td></td> <td>0</td> <td>0</td> <td></td> <td>د </td> <td></td> <td>·····</td>													0		0		0	0		د 		·····
1 Marke of Loss Number Number of Loss Number Number Number Number Number of Loss Number											0		0		0		0	0	0			1
LND:-W-T Number Loss 1000 MU/Weig LOSS Weight South South MU/Weight South MU/Weight South MU/Weight South MU/Weight South South South MU/Weight South South South MU/Weight South South South MU/Weight South South MU/Weight South South MU/Weight South South MU/Weight South S					Paydown						0		0		0		0	0	0			1
Light-Ge Part Poil South (Unit/All Operation of the second of the se	3140E0-6Q-3	FNMA Pool AZ8078 MBS 3.500% 08/01/45		09/01/2018	Paydown		14,316			.14,861	0	(545)	0	(545)	0	14,316	0	0	0			1
Light-Ge Part Poil South (Unit/All Operation of the second of the se	3140FW-AM-7	ENMA Pool BC1811 MBS 3 000% 04/01/46		09/01/2018	Pavdown		6 745	6 745	6 999	6 993	0	(248)	0	(248)	0	6 745	0	0	0	135	04/01/2046	1
Lingt-reg Park Poil Ball III Ball State Stat											0		0		0		0	0	0			1
Lifted-prime Prime 2.00 3.01 3.96 0 (20) -0 -0 0 <th0< th=""> 0 0 <th0< th=""> <th0< <="" td=""><td></td><td></td><td></td><td></td><td></td><td></td><td></td><td></td><td></td><td></td><td>0</td><td></td><td>0</td><td></td><td>0</td><td></td><td>0</td><td>0</td><td>0</td><td></td><td></td><td>4</td></th0<></th0<></th0<>											0		0		0		0	0	0			4
14/29-36 PMA (m) TOP (m) <											0		0		0		0	0	0			I
Lings-err Part of the set 4.000 (2017) Output of the set 4.000 (2017)											0		0		0		0	0	0			1
Listication Paire 1,17 1,17 1,17 1,17 1,17 0 5 0 4 00/12/21 1 Listication Paire 0.00	3140F9-RX-5	FNMA Pool BD2301 MBS 3.000% 06/01/46		09/01/2018	Paydown						0	(6,554)	0	(6,554)	0		0	0	0		06/01/2046	1
Link Park Park <th< td=""><td></td><td>FNMA Pool BH1725 MBS 4.000% 06/01/47</td><td></td><td>09/01/2018</td><td>Pavdown</td><td></td><td>4.789</td><td>4.789</td><td>5.058</td><td>.5.056</td><td>0</td><td>(267)</td><td>0</td><td>(267)</td><td>0</td><td>4.789</td><td>0</td><td>0</td><td>0</td><td></td><td></td><td>1</td></th<>		FNMA Pool BH1725 MBS 4.000% 06/01/47		09/01/2018	Pavdown		4.789	4.789	5.058	.5.056	0	(267)	0	(267)	0	4.789	0	0	0			1
14147-34 PMM Ford 95701 MB 5 5.000 H0/124 00/11/24 PMM Ford 9570 MB 5 5.000 H0/124 00/11/24 PMM Ford 9570 MB 5 5.000 H0/124 00/11/24 PMM Ford 9570 MB 5 5.000 H0/124 00	31410X-VB-4	ENMA Pool 900724 MBS 5 500% 08/01/21		09/01/2018	Paydown		1 147	1 147	1 147	1 145	0		0	2	0	1 147	0	0	0	40	08/01/2021	1
1144-4-4 NR. Pol (5480) 085 5.000. 60/1720. (00)17035 prime 9.76 9.76 9.44 9.45 0 (38) 0 (38) 0 9.78 0 0											0		0	(117)	0		0	0	0	242		1
13146-36 PRIX Pol (55): US 5.000 (0)(1)(2)(2) (0)(1)(2)(2) (0)(1)(2)(2) (0)(1)(2)(2) (1)(2)											0		0		0		0	0	0			4
14147-75-7 Num Peol J AND Peol											0		0		0		0	0	0			·
StMP-ric-F Num Poil 48022 485 4.0000, 100/1/39 Conversion Physion Pi2 389 Out 462 Out					Paydown						0		0		0		0	0	0			1
134174-72-2 PMR Pot J 4842 ABS 4 000 1/201/41 09017/2018 Psychem 2,380 0,180 0,115 0 1,4855 0 1,805 0 <td< td=""><td>31416T-2S-7</td><td>FNMA Pool AA9784 MBS 5.000% 07/01/24</td><td></td><td>09/01/2018</td><td>Paydown</td><td></td><td></td><td></td><td></td><td></td><td>0</td><td>(300)</td><td>0</td><td>(300)</td><td>0</td><td></td><td>0</td><td>0</td><td>0</td><td></td><td>07/01/2024</td><td>1</td></td<>	31416T-2S-7	FNMA Pool AA9784 MBS 5.000% 07/01/24		09/01/2018	Paydown						0	(300)	0	(300)	0		0	0	0		07/01/2024	1
134174-72-2 PMR Pot J 4842 ABS 4 000 1/201/41 09017/2018 Psychem 2,380 0,180 0,115 0 1,4855 0 1,805 0 <td< td=""><td>31416V-Y6-5</td><td>ENMA Pool AB0732 MBS 4 000% 06/01/39</td><td></td><td>09/01/2018</td><td>Pavdown</td><td></td><td>192 369</td><td>192 369</td><td>204 452</td><td>204 291</td><td>0</td><td>(11,921)</td><td>0</td><td>(11.921)</td><td>0</td><td>192 369</td><td>0</td><td>0</td><td>0</td><td>4 674</td><td>06/01/2039</td><td>1</td></td<>	31416V-Y6-5	ENMA Pool AB0732 MBS 4 000% 06/01/39		09/01/2018	Pavdown		192 369	192 369	204 452	204 291	0	(11,921)	0	(11.921)	0	192 369	0	0	0	4 674	06/01/2039	1
14/167/12 Puik Poil #6568 165 3 0.00 607/143 0.00 0/17/2018 Paysion 93.01 9.777 19.75 0 0 39.01 0 0 39.84 66/07/2014 1 4480-V2 Million V2 Anno Poil Mock 16 5.000 60/01/2018 Factor 1					.,						0		0		0		0	0	0	786		1
13148;-V-7 Pilk Poil Miss2 WS 3.500; (UV)V49 09/01/2018 Pirdon 22.608 22.608 20.605 0 4 0 4.4 0 4.4 0 2.608 0 0 0.9											0		0		0		0	0	0			4
BaseBase K-S Good Or 1/2 But if Y 1 200,00 1, 200,00 0 1, 200,00 0 1, 200,00 0 0, 0											0	(403)	0	(403)	0		0	0	0			·
4.4889-K-3 09/01/18 0.9/01/1201 Illuturi ly 1.200,000 1.200,000 0 (21,000) 0 1.200,000 0 0.9/01/2016 IFE .48892-K1-9 0.9/01/18 5.000 0.9/01/2016 Torento Dominion See 2.217,152 2.217,500 2.257,009 2.266,270 0 (46,012) 0 2.280,805 0 (1,107) (1,				09/01/2018	Paydown					0	0	4	0	4	0		0	0	0		04/01/2048	1
Bescher: UNARKS ST EVF IF Re Bend Mn Call 5.0005 06/10/2018 Format Duminion Sec 2.27, fs2 2.77, fs3 0.0 1.71, fs3																						
Assests Car FI Re Bed Min Call 5.000; 06/07/2018 Toront Dominion Sec 2.217, 152 2.175,000 2.266,270 0.0 1.480,012 0.0 1.107 (11,107)	484890-KK-3	09/01/18		09/01/2018	Maturity		1,200,000	1,200,000	1,353,336	1,221,000	0	(21,000)	0	(21,000)	0	1,200,000	0	0	0		09/01/2018	1FE
488/29:CF-9 0/01/19 0/01/2018 Toronto Dominion Sec. 2.217,152 2.175,000 2.578,049 2.268,270 0 (48,012) 0 (48,012) 0 (48,012) 0 (11,07) (11,107)		KANSAS ST DEV EL Bey Bond Non Call 5 000%			,																	
Space Wisscussure Space				09/10/2019	Toronto Dominion Soc		2 217 152	2 175 000	2 579 040	2 266 270	0	(49, 012)	0	(49,012)	0	2 219 259	0	(1 107)	(1 107)	102 615	02/01/2010	100
L578002-80-24 01/01/20 0.001 Hor 2011 South & Stringfellow 2.351,273 2.250,000 2.467,770 2.355,963 0 .(45,966) 0 2.350,057 0 1.1215 1	403425-01-5				TOTOTICO DOMITITOR SEC			2, 175,000			0		0		0		0	(1,107)	(1,107)			II L
MassAugustTS ST Pare Bond Non Call 5.0005 Or720/2018 RBC Capital Markets 2,124,240 2,000,000 2,386,300 2,165,880 0 (.37,741) 0 2,128,138 0 (.3,889) 6.4,44 0.6/01/202 FE 59477-%12 59477-%2 0 0.7/01/21 c 0.0000 1,250,000 1,250,000 0 0.2,766) 0 1.270,766 0 1.270,766 0 1.270,766 0 1.270,766 0 1.270,766 0 1.270,766 0 1.270,766 0 1.270,766 0 1.270,766 0 1.270,766 0 1.270,766 0 1.270,766 0 1.270,766 0 1.270,766 0 1.280,000 0 0 0 0 0 0.701/2018 FE Mit With With With With With With With Wi	570000 00 0						0.054.070	0.050.000	0 107 710	0 005 000		(15,000)		(15 000)		0.050.057		4.045	4 945	107 010		
L5760H-M-He 06/07/20 07/20/201 R6C Capital Markets 2,124,240 2,000,000 2,386,800 .(3,771) 0 .(3,771) 0 2,128,138 0	5/6002-BC-2			08/16/2018 _	Scott & Stringfellow		2,351,2/3	2,250,000			0	(45,906)	0	(45,906)	0		0	1,215	1,215		01/01/2020	IFE
Julk High St File Rev Bond Cont Call 5.000% O7/01/2018 Call 100.0000 1.250,000 <td></td> <td></td> <td>1</td> <td></td> <td>1</td> <td></td> <td></td> <td></td> <td></td> <td></td> <td>1</td> <td></td> <td></td> <td>1</td> <td></td> <td></td> <td></td> <td></td> <td></td> <td></td> <td></td> <td></td>			1		1						1			1								
Julk High St File Rev Bond Cont Call 5.000% O7/01/2018 Call 100.0000 1.250,000 <td>57604T-AM-8</td> <td>06/01/20</td> <td> </td> <td>07/20/2018</td> <td>RBC Capital Markets</td> <td> </td> <td>2, 124, 240</td> <td>2,000,000</td> <td>2,396,300</td> <td>2, 165, 880</td> <td>0</td> <td>(37,741)</td> <td>0</td> <td>(37,741)</td> <td>0</td> <td></td> <td>0</td> <td>(3,898)</td> <td>(3,898)</td> <td></td> <td>06/01/2020</td> <td>1FE</td>	57604T-AM-8	06/01/20		07/20/2018	RBC Capital Markets		2, 124, 240	2,000,000	2,396,300	2, 165, 880	0	(37,741)	0	(37,741)	0		0	(3,898)	(3,898)		06/01/2020	1FE
59447P-N2-2 07/01/21		MICHIGAN ST FIN Rev Bond Cont Call 5.000%												,								
NEW YORK ST DORI Rev Mont St DORI<	59447P_NG_2			07/01/2018	Call 100 0000		1 250 000	1 250 000	1 485 950	1 270 766	٥	(20.766)	٥	(20.766)	n	1 250 000	n	n	n	62 500	07/01/2021	1FF
					100.0000			1,200,000					0			1,200,000						
NEW YORK ST UDRA RV Bond Non Call 5.000%				07/01/0040	Wa 4		0.005.000	0 005 000	0 040 000	0 050 700	_	(04 700)	~	(04 700)	_	0 005 000	~	_	~	110 050	07/01/0010	100
64990A-CM-5 03/15/20				07/01/2018	Maturity						0		0	(34,763)	0		0	0	0		0//01/2018	1FE
New Name New Nam New Nam New Name <																						
New Yorks of URBA Rev Bond Non Call 5.000% D7/25/2018 Barclays Group Inc. A, 4093, 120 A, 671,000 A, 152,879 D C77,598 D	64990A-CM-5	03/15/20		08/17/2018	CitiGroup		1,578,765	1,500,000	1,797,720	1,623,789	0	(35,296)	0	(35,296)	0		0	(9,728)	(9,728)		03/15/2020	1FE
		NEW YORK ST URBA Rev Bond Non Call 5.000%																				
				07/25/2018	Barclays Group Inc		4 093 120	4 000 000	4 671 000	4 152 879	0	(71 598)	0	(71 598)	0	4 081 281	0	11 839	11 839	173 333	03/15/2019	1FF
					barorays aroup mo				4,011,000							4,001,201						
B49103-AF-3 SPOKANE WA WATR Rev Bond Non Call 5.000% 07/25/2018 Goldman Sachs 3,707,578 3,445,000 4,103,546 3,773,101 0 (62,721) 0 3,710,380 0 (2,802) (2,802) (12,919) 12/01/200 IFE. 3199999. Subtal - Bonds - U.S. Special Revenues 29,887,211 29,155,377 33,913,764 30,490,881 0 (630,937) 0 29,882,544 0 (5,334) 1,271,310 XXX XXX				00 /40 /00 40	B 4 4 8 4		4 454 044	4 440 000	4 000 005	4 470 000		(00.775)	0	(00.775)	0	4 454 504	•	000	000	00.007	04 (04 (0040	455
				08/13/2018 _	naymoriu James & Assoc		1, 154,911			1, 1/8,298	0		0		0		0				01/01/2019	IFE
3199999. Subtatal - Bonds - U.S. Special Revenues 29,887,211 29,155,377 33,913,764 30,490,881 0 (630,937) 0 29,892,544 0 (5,334) (5,334) (5,334) (7,71,310) XXX XXX			1		1						1											
Americicedit Auto AMICAR 2014-2 C ABS 2.180%	849103-AF-3	12/01/20		07/25/2018	Goldman Sachs		3,707,578		4, 103, 546	3,773,101	0		0	(62,721)	0	3,710,380	0	(2,802)	(2,802)		12/01/2020	1FE
Americicedit Auto AMICAR 2014-2 C ABS 2.180%	3199999	Subtotal - Bonds - U.S. Special Reven					29 887 211	29 155 377	33 913 764	30 490 881	٥	(630 937)	٥	(630 037)	٥	29 892 544	٥	(5.334)	(5.334)	1 271 310	XXX	XXX
			1000		T		20,001,211	20, 100,011	00,010,704	00,001	U	(000,007)	0	(000,307)	0	20,002,044	U	(0,004)	(0,004)	1,211,010	////	////
BRANCH BKG & TR Corp Note Call 2.300% 10/15/18																						
				09/08/2018	Paydown			717,267	717,143	717,240	0		0	27	0		0	0	0	10 , 439	06/08/2020	1⊦E
		BRANCH BKG & TR Corp Note Call 2.300%																				
BERKSHIRE HATHILY Corp Note MW 1.150%	07330N-AD-7	10/15/18		09/15/2018	Call 100.0000		750.000	750.000	755.633	752.690		(2.690)	0	(2.690)	0	750.000	0	0	0	15.813	10/15/2018	1FE
						[,			[(=,:00)		(_, 500)								
				09/15/2019	Maturity		156 000	156 000	155 001	155 004	0	c	0	6	0	156 000	0	0	0	1 704	09/15/2019	100
	70-010-DY-2	00/ IJ/ I0		00/10/2018	maturity							0		0			0			1,794	00/10/2018	н с

SCHEDULE D - PART 4

Show All Long-Term Bonds and Stock Sold, Redeemed or Otherwise Disposed of During the Current Quarter

1	2	3	4		5	6	7	8	9	10			ok/Adjusted			16	17	18	19	20	21	22
1	Z	3	-+		5	0	1	0	9	10	11	12	13	14	15	10	17	10	15	20	21	22
												12	15	Total	Total							NAIC
													Current	Change in	Foreign							Desig-
															0	Book/				Bond		nation
										DrienVeen			Year's	Book/	Exchange		Familian				Ototo d	
										Prior Year		Current	Other Than	Adjusted	Change in	Adjusted	Foreign	Dealised		Interest/	Stated	or
										Book/	Unrealized	Year's	Temporary	Carrying	Book	Carrying	Exchange		T () O (Stock	Con-	Market
CUSIP		_	<u>.</u>			Number of	a			Adjusted	Valuation	(Amor-	Impairment	Value	/Adjusted	Value at	Gain	Gain	Total Gain	Dividends	tractual	In-
Ident-		For-	Disposal			Shares of	Consid-		Actual	Carrying	Increase/	tization)/	Recog-	(11 + 12 -	Carrying	Disposal	(Loss) on	(Loss) on	(Loss) on	Received	Maturity	dicator
ification	Description	eign	Date	of P	urchaser	Stock	eration	Par Value	Cost	Value	(Decrease)	Accretion	nized	13)	Value	Date	Disposal	Disposal	Disposal	DuringYear	Date	(a)
1050414 44 0	COMM MORTGAGE TR COMM 2014 CR16 A1 CMBS		00/04/0040	D 1			005 507	005 507	005 500	005 544		70		70		005 507				0.000	00 (40 (00 40	4514
12591V-AA-9	1.445% 02/10/19 CITIGROUP COMMERCIAL MORTGAGE CGCMT 2014-GC23		09/01/2018	Paydown							0		0	76	0	235,587	0	0	0	2,262	02/10/2019 .	. IFM
17322V-AR-7	A2 CMBS 2.851% 07/10/47			Paydown			153,493	153,493	158,095	154,897	0	(1,404)	0	(1,404)	0	153,493	0	0	0	2,920	.07/10/2047	1EM
	CITIGROUP COMMER CGCMT 2017-C4 A1 CMBS						100,100	100,100														
17326F-AA-5	2.121% 10/12/50		09/01/2018	Paydown							0	0	0	0	0		0	0	0		10/12/2050 .	. 1FM
	DAIMLER FINANCE Corp Note MW Prv Pic 2.375%																					
	08/01/18		08/01/2018	Maturity _					633,750	626,144	0	(1,144)	0	(1,144)	0		0	0	0	14,844	08/01/2018 .	. 1FE
	Drive Auto Recei DRIVE 2016-CA B ABS Prv Plc 2.370% 11/16/20		09/15/2018	Paudawa			.693.490				^	37		37	_			_				1FE
	ENERGY TRAN PTNR Corp Note MW 50BP 6.700%		U9/ I0/2018	Paydown				093,490		093,452	0	/د	0		0		0	0	0		11/10/2020 .	- IFE
	07/01/18		07/01/2018	Maturity			910.000	910.000	1,099,963	928.699	0	(18,699)	0	(18,699)	0	910.000	0	0	0	60.970	07/01/2018	2FE
	FLORIDA PWR & LT Corp Note Call 2.621%												[, , , , , , , , , , , , , , , , , ,		,000		[,,,,,,,,,,,,,,,,,,,,,,,,,,,,,,,,,,,,,,,		1
341081-FN-2	11/06/20		08/28/2018	Call	100.0000					400,000	0	0	0	0	0	400 , 000	0	0	0	7,097	11/06/2020 .	. 1FE
	GM Financial Sec GMCAR 2017-1A A2B ABS Prv			_ .							_											
	PIc 2.278% 03/16/20		09/17/2018	Paydown				241,288			0	0	0	0	0	241,288	0	0	0	3, 108	03/16/2020 .	. 1+E
	GEN ELEC CAP CRP Corp Note Non Call 2.613% 08/07/18		08/07/2018	Maturity .							0	(268)	0		0	417,000	0	0	0		08/07/2018 .	1FE
	HSBC USA INC Corp Note Non Call 2.625%			maturity .								(200)	0	(200)	0		0	0	0	0,090	00/07/2010 .	
40428H-PJ-5			09/24/2018	Maturity .							0	(1,636)	0	(1,636)	0	245.000	0	0	0	6.431		1FE
	Hyundai Auto Lea HALST 2016-B A3 ABS Prv Pic									, ,												
	1.520% 10/15/19		09/15/2018	Paydown							0	60	0	60	0		0	0	0		10/15/2019 .	. 1FE
	Kubota Credit Ow KCOT 2016-1A A3 ABS PRV PLC																					
	1.500% 07/15/20		09/15/2018	Paydown							0		0		0		0	0	0	2,919	07/15/2020 .	. 1FE
	MASSMUTUAL GLBL Corp Note Non Call Prv Pic 2.100% 08/02/18		08/02/2018	Maturity .							0	(1, 184)	0	(1, 184)	0		0	0	0		08/02/2018 .	1FE
	MET LIFE GLOB Corp Note Non Call Prv Pic		00/02/2010	maturity .								(1,104)		(1,104)					0		00/02/2010 .	
	1.350% 09/14/18		09/14/2018	Maturity .							0		0		0		0	0	0		09/14/2018 .	. 1FE
	NEW YORK LIFE GL Corp Note Prv Pic 2.517%																					
	07/06/18		07/06/2018	Maturity .							0	0	0	0	0		0	0	0		07/06/2018 .	. 1FE
	PUBLIC SERVICE E Corp Note Call MW 2.300% 09/15/18		00/15/0010	Ma. A			509,000				0	(2,450)	0	(2,450)	0	.509.000	0	0	0	11.707	00/15/0010	100
	QUALCOMM INC Corp Note Non Call 2.682%		09/15/2018	Maturity .							0	(2,450)	0	(2,450)	0		0	0	0		09/15/2018 .	. 1FE
	05/20/19		07/06/2018	Call	101.0000		265.630				0	2.630	0	2.630	0		0	0	0			1FE
	SPECTRA PARTNERS Corp Note Call MW 2.950%			Juli			200,000	200,000	200,000	200,000		2,000										
84756N-AC-3	09/25/18		09/25/2018	Maturity .					1,010,866		0	(5,789)	0	(5,789)	0		0	0	0		09/25/2018 .	_ 2FE
	TIME WARNER INC Corp Note MW 20BP 4.875%												1									
887317-AF-2			09/27/2018	Call	102.8316			475,000			0	(9,343)	0	(9,343)	0		0	·0	0		03/15/2020 .	. 2FE
	TOYOTA MTR CRED Corp Note Non Call 2.544% 08/15/18			Maturity			600.000	.600.000	.600.000	.600.000	^	^			0	.600.000	•	_	0	9.537	08/15/2018 .	100
	VERIZON COMM INC Corp Note Non Call 4.082%		00/10/2018	Maturity .							0	0	0	0	0		0		0		00/ 13/2018 _	- " ^E
	09/14/18		09/14/2018	Maturity							0	(5,598)	0	(5,598)	0		0	0	0			2FE
	World Omni Auto WOART 2017-B A2B ABS 2.258%											,		,		,				,		
	02/16/21		09/17/2018	Paydown							0	0	0	0	0		0	0	0	2,344	02/16/2021 _	. 1FE
	World Omni Auto WOART 2018-A A2 ABS 2.190%			_ .							_	_		_								
98161V-AB-6			09/15/2018	Paydown			74,770			0	0	7	0		0	74,770	0	0	0		05/17/2021 .	. 1FE
	Securitized Term SSTRT 2017-1A A3 ABS Prv Plc 1.890% 08/25/20			Pavdown			570.872	.570.872	.570.872	.570.872	0	0	0	0	0		0	0	0			1FE
	ubtotal - Bonds - Industrial and Misce	llanoo					12.017.803	12.001.723	12.334.030	11.990.316	0	(47.276)	0	(47.276)	0	12.017.803	0	0	0	280,881	XXX	XXX
	otal - Bonds - Part 4						56,883,529	55,562,155	62,669,344	57.735.293	0	(931,065)	0	(47,276)	0	56,911,592	0	(28,064)	(28,064)	2, 153, 808	XXX	XXX
	otal - Bonds - Part 4 otal - Bonds - Part 5								62,669,344 XXX	57,735,293 XXX		(931,065) XXX	-			56,911,592 XXX	-	(28,064) XXX	(28,064) XXX		XXX	XXX
							XXX	XXX			XXX		XXX	XXX	XXX		XXX			XXX		
8399999. To							56,883,529	55,562,155	62,669,344	57,735,293	0	(931,065)	0	(931,065)	0	56,911,592	0	(28,064)	(28,064)	2,153,808	XXX	XXX
	otal - Preferred Stocks - Part 4						0	XXX	0	0	0	0	0	0	0	0	-	0	0	0	XXX	XXX
	otal - Preferred Stocks - Part 5						XXX	XXX	XXX	XXX	XXX	XXX	XXX	XXX	XXX	XXX	XXX	XXX	XXX	XXX	XXX	XXX
8999999. To	otal - Preferred Stocks						0	XXX	0	0	0	0	0	0	0	0	0	0	0	0	XXX	XXX
							-	-								-						

SCHEDULE D - PART 4

Show All Long-Term Bonds and Stock Sold, Redeemed or Otherwise Disposed of During the Current Quarter

	1 2 3 4 5 6 7 8 9 10 Change In Book/Adjusted Carryin													1		1	1				1
1	2	3	4	5	6	7	8	9	10	Ch	ange In Boo	ok/Adjusted	Carrying Va	lue	16	17	18	19	20	21	22
										11	12	13	14	15							
													Total	Total							NAIC
												Current	Change in	Foreign							Desig-
												Year's	Book/	Exchange	Book/				Bond		nation
									Prior Year		Current	Other Than	Adjusted	Change in	Adjusted	Foreign			Interest/	Stated	or
									Book/	Unrealized	Year's	Temporary	Carrying	Book	Carrying	Exchange	Realized		Stock	Con-	Market
CUSIP					Number of				Adjusted	Valuation	(Amor-	Impairment	Value	/Adjusted	Value at	Gain	Gain	Total Gain	Dividends	tractual	In-
Ident-		For-	Disposal	Name	Shares of	Consid-		Actual	Carrying	Increase/	tization)/	Recog-	(11 + 12 -	Carrying	Disposal	(Loss) on	(Loss) on	(Loss) on	Received	Maturity	dicator
ification	Description	eign	Date	of Purchaser	Stock	eration	Par Value	Cost	Value	(Decrease)	Accretion	nized	13)	Value	Date	Disposal	Disposal	Disposal	DuringYear	Date	(a)
9799997. T	otal - Common Stocks - Part 4					0	XXX	0	0	0	0	0	0	0	0	0	0	0	0	XXX	XXX
9799998. T	otal - Common Stocks - Part 5					XXX	XXX	XXX	XXX	XXX	XXX	XXX	XXX	XXX	XXX	XXX	XXX	XXX	XXX	XXX	XXX
9799999. T	otal - Common Stocks					0	XXX	0	0	0	0	0	0	0	0	0	0	0	0	XXX	XXX
9899999. T	otal - Preferred and Common Stock	(S				0	XXX	0	0	0	0	0	0	0	0	0	0	0	0	XXX	XXX
9999999 - T	Fotals					56,883,529	XXX	62,669,344	57,735,293	0	(931,065)	0	(931,065)	0	56,911,592	0	(28,064)	(28,064)	2,153,808	XXX	XXX

 Schedule DB - Part A - Section 1 - Options, Caps, Floors, Collars, Swaps and Forwards Open **NONE**

> Schedule DB - Part B - Section 1 - Futures Contracts Open **NONE**

Schedule DB - Part B - Section 1B - Brokers with whom cash deposits have been made **NONE**

Schedule DB - Part D - Section 1 - Counterparty Exposure for Derivative Instruments Open **NONE**

Schedule DB - Part D-Section 2 - Collateral for Derivative Instruments Open - Pledged By **NONE**

Schedule DB - Part D-Section 2 - Collateral for Derivative Instruments Open - Pledged To **NONE**

> Schedule DL - Part 1 - Reinvested Collateral Assets Owned **NONE**

> Schedule DL - Part 2 - Reinvested Collateral Assets Owned

NONE

SCH	IED	ULE	E E - PA	RT 1 - C	ASH			
		Month	End Depository	Balances				
1		3	4	5	Book Balance at End of Each Month During Current Quarter			
		Rate of		at Current	6	7	8	*
Depository	Code	Interest	Quarter	Statement Date	First Month	Second Month	Third Month	
JP Morgan Chase New York City, New York 0199998. Deposits in 0 depositories that do not exceed the allowable limit in any one depository (See instructions) - Open Depositories	xxx	0.000	0	0	42,436,118	42,445,627	42,445,473	<u>XXX</u> XXX
0199999. Totals - Open Depositories	XXX	XXX	0	0	42,436,118	42.445.627	42,445,473	XXX
0299998. Deposits in 0 depositories that do not exceed the allowable limit in any one depository (See instructions) - Suspended Depositories	xxx		0	0	0	0	0	xxx
0299999. Totals - Suspended Depositories	XXX	XXX	0	0	0	0	0	XXX
0399999. Total Cash on Deposit	XXX	XXX	0	0	42,436,118	42,445,627	42,445,473	XXX
0499999. Cash in Company's Office			XXX		0	0	0	
0599999. Total - Cash	XXX	XXX	0	0	42,436,118	42,445,627	42,445,473	XXX

SCHEDULE E - PART 2 - CASH EQUIVALENTS

Show Investments Owned End of Current Quarter

1	2	3	4	5	6	7 Book/Adjusted	8 Amount of Interest	9 Amount Received
CUSIP	Description	Code	Date Acquired	Rate of Interest	Maturity Date	Carrying Value	Due and Accrued	During Year
0599999. Total -	- U.S. Government Bonds					0	0	(
1099999. Total -	- All Other Government Bonds					0	0	(
1799999. Total -	- U.S. States, Territories and Possessions Bonds					0	0	(
2499999. Total -	- U.S. Political Subdivisions Bonds					0	0	(
3199999. Total -	- U.S. Special Revenues Bonds					0	0	(
3899999. Total -	- Industrial and Miscellaneous (Unaffiliated) Bonds					0	0	(
4899999. Total -	- Hybrid Securities					0	0	(
5599999. Total -	- Parent, Subsidiaries and Affiliates Bonds					0	0	(
6099999. Subtot	tal - SVO Identified Funds					0	0	(
	- Issuer Obligations					0	0	(
7899999. Total -	- Residential Mortgage-Backed Securities					0	0	(
7999999. Total -	- Commercial Mortgage-Backed Securities					0	0	(
	- Other Loan-Backed and Structured Securities					0	0	(
8199999. Total -	- SVO Identified Funds					0	0	(
8399999. Total E						0	0	(
	BlackRock Liquidity Funds T-Fund Port			0.000	XXX		0	
	Goldman Sachs Treasury Obligations Fund		09/04/2018	0.000	XXX	348,970	0	
	Goldman Sachs Financial Square Federal Fund			0.000	XXX		0	
61747C-58-2 M	Morgan Stanley Institutional Liquidity Fund Treasury Port			0.000	XXX	13,846,165	0	
	Invesco AIM STIT TREASURY MMF		09/07/2018	0.000	XXX		0	
	Wells Fargo Treasury Plus MMKT Fund - Inst			0.000	XXX		0	
8599999. Subtot	tal - Exempt Money Market Mutual Funds - as Identified by the SVO					15,417,909	0	198,264
147539-67-0 D	DEUTSCHE INV MGT CASH ACCT GOV/AGENCY DWS-IST			0.000	XXX		0	
25160K-20-7 D	DEUTSCHE GOV MMKT Gov Series Ins Shares			0.000	XXX		0	
26200T-10-9 D	Dreyfus Inst Preferred Money Market			0.000	XXX		0	
26200X-20-9 D	Dreyfus Inst Pred Govt MMF-Hamilton			0.000	XXX		0	
	Goldman Sachs Government Fund			0.000	XXX		0	
	Goldman Sachs Prime Oblg Fund - Inst		09/04/2018	0.000 .	XXX	14,644,035	0	
	HSBC HSBC US GOVT MIKT-I			0.000 .	XXX		0	
	JP Morgan Prime NMF		09/04/2018	0.000 .	XXX	10,170,949	0	
4812C0-67-0 J	JP Morgan US Govt IMIKT CP			0.000 -	XXX		0	
	Worgan Stanley Institutional Liquidity Fund Government Port		09/04/2018	0.000 .	XXX		0	5,774
	Morgan Stanley Institutional Liquidity Funds Prime Port			0.000 .	XXX		0	
	Northern Inst Govt Select Port		09/28/2018	0.000 .	XXX		0	
	TUGXX US Equity US Government Money Market			0.000 .	XXX	4,329,494 257.848	0	
	Invesco AIM STIT GOVT & AGENCY-INST MMF Wells Fargo Government MMKT Fund-Inst Cls		09/04/2018	0.000 - 0.000			0	
	tal - All Other Money Market Mutual Funds			0.000			U	
0033333. 200101	lai - Ali Olitei Ivioney Iviarkel Iviuluai Funus					85,347,200	0	551,864
8899999 - Total	Cash Equivalents					100,765,109	0	750,128



October 10, 2018

STATEMENT OF ACTUARIAL OPINION

Statutory Quarterly Statement of United Healthcare Plan of the River Valley, Inc.

Medicaid Risk Business in Eastern Tennessee, Long Term Care

As of and for the Period Ended September 30, 2018

I, Jonathan Rasmussen, am a Member of the American Academy of Actuaries (Academy) and Director of Actuarial Services for United Healthcare Plan of the River Valley, Inc.'s Medicaid plans. I meet the Academy qualification standards for rendering this statement of actuarial opinion.

This statement is for United Healthcare Plan of the River Valley, Inc.'s Medicaid Long Term Care risk business in Eastern Tennessee, which had approximately 4,000 members in September 2018. This business became effective August 1, 2010.

I have examined the actuarial assumptions and methods used in determining the loss reserves listed below, as prepared for filing with regulatory officials as of September 30, 2018.

I have determined that the appropriate level for claims liability for this block of business is \$17,450,181.

Note that in the annual statement, both Medicaid and non-Medicaid businesses are combined.

My examination included such review of the actuarial assumptions and actuarial methods and of the underlying basic liability records and such tests of the actuarial calculations as I considered necessary.

In my opinion the amounts carried in the balance sheet on account of the actuarial items identified above:

- a) Are computed in accordance with presently accepted actuarial standards consistently applied and are fairly stated in accordance with sound actuarial principles;
- b) Are based on actuarial assumptions which are in accordance with or stronger than those called for in related contract provisions and are appropriate for the purpose for which the statement was prepared;
- c) Meet the requirements of the laws of the State of Tennessee;

- d) Make good and sufficient provision for all unpaid claims and other actuarial liabilities of the organization guaranteed under the terms of its contracts and agreements;
- e) Are computed on the basis of actuarial assumptions and methods consistent in all material respects with those used in computing the corresponding items in the annual statement of the preceding year-end; and
- Include provision, in the aggregate, for all actuarial reserves and related statement items which ought to be established.

The actuarial methods, considerations and analyses used in forming my opinion conform to the appropriate Standards of Practice as promulgated from time to time by the Actuarial Standards Board, whose standards form the basis of this statement of opinion.

This statement has been prepared for inclusion with United Healthcare Plan of the River Valley, Inc.'s statutory quarterly statement for filing with regulatory authorities of the State of Tennessee and is intended for no other purpose.

October 10, 2018

Jonathan Rasmussen, FSA, MAAA Director of Actuarial Services United HealthCare Community and State 9800 Health Care Lane, Minnetonka, MN 55343 (952) 931-6408 E-mail: jonathan_rasmussen@uhc.com



October 10, 2018

STATEMENT OF ACTUARIAL OPINION

Statutory Quarterly Statement of United Healthcare Plan of the River Valley, Inc.

Medicaid Risk Business in Eastern Tennessee, Excluding Long Term Care

As of and for the Period Ended September 30, 2018

I, Jonathan Rasmussen, am a Member of the American Academy of Actuaries (Academy) and Director of Actuarial Services for United Healthcare Plan of the River Valley, Inc.'s Medicaid plans. I meet the Academy qualification standards for rendering this statement of actuarial opinion.

This statement is for United Healthcare Plan of the River Valley, Inc.'s Medicaid risk business in Eastern Tennessee, which had approximately 139,600 members in September 2018. This business became effective July 1, 2009.

I have examined the actuarial assumptions and methods used in determining the loss reserves listed below, as prepared for filing with regulatory officials as of September 30, 2018.

I have determined that the appropriate level for claims liability for this block of business is \$47,333,335.

Note that in the annual statement, both Medicaid and non-Medicaid businesses are combined.

My examination included such review of the actuarial assumptions and actuarial methods and of the underlying basic liability records and such tests of the actuarial calculations as I considered necessary.

In my opinion the amounts carried in the balance sheet on account of the actuarial items identified above:

- a) Are computed in accordance with presently accepted actuarial standards consistently applied and are fairly stated in accordance with sound actuarial principles;
- b) Are based on actuarial assumptions which are in accordance with or stronger than those called for in related contract provisions and are appropriate for the purpose for which the statement was prepared;
- c) Meet the requirements of the laws of the State of Tennessee;
- d) Make good and sufficient provision for all unpaid claims and other actuarial liabilities of the organization guaranteed under the terms of its contracts and agreements;

- e) Are computed on the basis of actuarial assumptions and methods consistent in all material respects with those used in computing the corresponding items in the annual statement of the preceding year-end; and
- f) Include provision, in the aggregate, for all actuarial reserves and related statement items which ought to be established.

The actuarial methods, considerations and analyses used in forming my opinion conform to the appropriate Standards of Practice as promulgated from time to time by the Actuarial Standards Board, whose standards form the basis of this statement of opinion.

This statement has been prepared for inclusion with United Healthcare Plan of the River Valley, Inc.'s statutory quarterly statement for filing with regulatory authorities of the State of Tennessee and is intended for no other purpose.

October 10, 2018

Jonathan Rasmussen, FSA, MAAA Director of Actuarial Services United HealthCare Community and State 9800 Health Care Lane, Minnetonka, MN 55343 (952) 931-6408 E-mail: jonathan rasmussen@uhc.com



October 10, 2018

STATEMENT OF ACTUARIAL OPINION

Statutory Quarterly Statement of United Healthcare Plan of the River Valley, Inc.

Medicaid Risk Business in Middle Tennessee, Long Term Care

As of and for the Period Ended September 30, 2018

I, Jonathan Rasmussen, am a Member of the American Academy of Actuaries (Academy) and Director of Actuarial Services for United Healthcare Plan of the River Valley, Inc.'s Medicaid plans. I meet the Academy qualification standards for rendering this statement of actuarial opinion.

This statement is for United Healthcare Plan of the River Valley, Inc.'s Medicaid Long Term Care risk business in Middle Tennessee, which had 3,600 members in September 2018. This business became effective September 1, 2010.

I have examined the actuarial assumptions and methods used in determining the loss reserves listed below, as prepared for filing with regulatory officials as of September 30, 2018.

I have determined that the appropriate level for claims liability for this block of business is \$15,363,251.

Note that in the annual statement, both Medicaid and non-Medicaid businesses are combined.

My examination included such review of the actuarial assumptions and actuarial methods and of the underlying basic liability records and such tests of the actuarial calculations as I considered necessary.

In my opinion the amounts carried in the balance sheet on account of the actuarial items identified above:

- a) Are computed in accordance with presently accepted actuarial standards consistently applied and are fairly stated in accordance with sound actuarial principles;
- b) Are based on actuarial assumptions which are in accordance with or stronger than those called for in related contract provisions and are appropriate for the purpose for which the statement was prepared;
- c) Meet the requirements of the laws of the State of Tennessee;
- d) Make good and sufficient provision for all unpaid claims and other actuarial liabilities of the organization guaranteed under the terms of its contracts and agreements;

- e) Are computed on the basis of actuarial assumptions and methods consistent in all material respects with those used in computing the corresponding items in the annual statement of the preceding year-end; and
- f) Include provision, in the aggregate, for all actuarial reserves and related statement items which ought to be established.

The actuarial methods, considerations and analyses used in forming my opinion conform to the appropriate Standards of Practice as promulgated from time to time by the Actuarial Standards Board, whose standards form the basis of this statement of opinion.

This statement has been prepared for inclusion with United Healthcare Plan of the River Valley, Inc.'s statutory quarterly statement for filing with regulatory authorities of the State of Tennessee and is intended for no other purpose.

October 10, 2018

source

Jonathan Rasmussen, FSA, MAAA Director of Actuarial Services United HealthCare Community and State 9800 Health Care Lane, Minnetonka, MN 55343 (952) 931-6408 E-mail: jonathan rasmussen@uhc.com



October 10, 2018

STATEMENT OF ACTUARIAL OPINION

Statutory Quarterly Statement of United Healthcare Plan of the River Valley, Inc.

Medicaid Risk Business in Middle Tennessee, Excluding Long Term Care

As of and for the Period Ended September 30, 2018

I, Jonathan Rasmussen, am a Member of the American Academy of Actuaries (Academy) and Director of Actuarial Services for United Healthcare Plan of the River Valley, Inc.'s Medicaid plans. I meet the Academy qualification standards for rendering this statement of actuarial opinion.

This statement is for United Healthcare Plan of the River Valley, Inc.'s Medicaid risk business in Middle Tennessee, which had approximately 152,700 members in September 2018. This business became effective April 1, 2007.

I have examined the actuarial assumptions and methods used in determining the loss reserves listed below, as prepared for filing with regulatory officials as of September 30, 2018.

I have determined that the appropriate level for claims liability for this block of business is \$55,069,777.

Note that in the annual statement, both Medicaid and non-Medicaid businesses are combined.

My examination included such review of the actuarial assumptions and actuarial methods and of the underlying basic liability records and such tests of the actuarial calculations as I considered necessary.

In my opinion the amounts carried in the balance sheet on account of the actuarial items identified above:

- a) Are computed in accordance with presently accepted actuarial standards consistently applied and are fairly stated in accordance with sound actuarial principles;
- b) Are based on actuarial assumptions which are in accordance with or stronger than those called for in related contract provisions and are appropriate for the purpose for which the statement was prepared;
- c) Meet the requirements of the laws of the State of Tennessee;
- d) Make good and sufficient provision for all unpaid claims and other actuarial liabilities of the organization guaranteed under the terms of its contracts and agreements;

- e) Are computed on the basis of actuarial assumptions and methods consistent in all material respects with those used in computing the corresponding items in the annual statement of the preceding year-end; and
- f) Include provision, in the aggregate, for all actuarial reserves and related statement items which ought to be established.

The actuarial methods, considerations and analyses used in forming my opinion conform to the appropriate Standards of Practice as promulgated from time to time by the Actuarial Standards Board, whose standards form the basis of this statement of opinion.

This statement has been prepared for inclusion with United Healthcare Plan of the River Valley, Inc.'s statutory quarterly statement for filing with regulatory authorities of the State of Tennessee and is intended for no other purpose.

October 10, 2018

Jonathan Rasmussen, FSA, MAAA Director of Actuarial Services United HealthCare Community and State 9800 Health Care Lane, Minnetonka, MN 55343 (952) 931-6408 E-mail: jonathan rasmussen@uhc.com



October 10, 2018

STATEMENT OF ACTUARIAL OPINION

Statutory Quarterly Statement of United Healthcare Plan of the River Valley, Inc.

Medicaid Risk Business in Western Tennessee, Long Term Care

As of and for the Period Ended September 30, 2018

I, Jonathan Rasmussen, am a Member of the American Academy of Actuaries (Academy) and Director of Actuarial Services for United Healthcare Plan of the River Valley, Inc.'s Medicaid plans. I meet the Academy qualification standards for rendering this statement of actuarial opinion.

This statement is for United Healthcare Plan of the River Valley, Inc.'s Medicaid Long Term Care risk business in Western Tennessee, which had approximately 3,200 members in September 2018. This business became effective August 1, 2010.

I have examined the actuarial assumptions and methods used in determining the loss reserves listed below, as prepared for filing with regulatory officials as of September 30, 2018.

I have determined that the appropriate level for claims liability for this block of business is \$12,992,947.

Note that in the annual statement, both Medicaid and non-Medicaid businesses are combined.

My examination included such review of the actuarial assumptions and actuarial methods and of the underlying basic liability records and such tests of the actuarial calculations as I considered necessary.

In my opinion the amounts carried in the balance sheet on account of the actuarial items identified above:

- a) Are computed in accordance with presently accepted actuarial standards consistently applied and are fairly stated in accordance with sound actuarial principles;
- b) Are based on actuarial assumptions which are in accordance with or stronger than those called for in related contract provisions and are appropriate for the purpose for which the statement was prepared;
- c) Meet the requirements of the laws of the State of Tennessee;
- d) Make good and sufficient provision for all unpaid claims and other actuarial liabilities of the organization guaranteed under the terms of its contracts and agreements;

- e) Are computed on the basis of actuarial assumptions and methods consistent in all material respects with those used in computing the corresponding items in the annual statement of the preceding yearend; and
- Include provision, in the aggregate, for all actuarial reserves and related statement items which ought to be established.

The actuarial methods, considerations and analyses used in forming my opinion conform to the appropriate Standards of Practice as promulgated from time to time by the Actuarial Standards Board, whose standards form the basis of this statement of opinion.

This statement has been prepared for inclusion with United Healthcare Plan of the River Valley, Inc.'s statutory quarterly statement for filing with regulatory authorities of the State of Tennessee and is intended for no other purpose.

October 10, 2018

Jonathan Rasmussen, FSA, MAAA Director of Actuarial Services United HealthCare Community and State 9800 Health Care Lane, Minnetonka, MN 55343 (952) 931-6408 E-mail: jonathan rasmussen@uhc.com



October 10, 2018

STATEMENT OF ACTUARIAL OPINION

Statutory Quarterly Statement of United Healthcare Plan of the River Valley, Inc.

Medicaid Risk Business in Western Tennessee, Excluding Long Term Care

As of and for the Period Ended September 30, 2018

I, Jonathan Rasmussen, am a Member of the American Academy of Actuaries (Academy) and Director of Actuarial Services for United Healthcare Plan of the River Valley, Inc.'s Medicaid plans. I meet the Academy qualification standards for rendering this statement of actuarial opinion.

This statement is for United Healthcare Plan of the River Valley, Inc.'s Medicaid risk business in Western Tennessee, which had approximately 115,000 members in September 2018. This business became effective September 1, 2008.

I have examined the actuarial assumptions and methods used in determining the loss reserves listed below, as prepared for filing with regulatory officials as of September 30, 2018.

I have determined that the appropriate level for claims liability for this block of business is \$33,973,790.

Note that in the annual statement, both Medicaid and non-Medicaid businesses are combined.

My examination included such review of the actuarial assumptions and actuarial methods and of the underlying basic liability records and such tests of the actuarial calculations as I considered necessary.

In my opinion the amounts carried in the balance sheet on account of the actuarial items identified above:

- a) Are computed in accordance with presently accepted actuarial standards consistently applied and are fairly stated in accordance with sound actuarial principles;
- b) Are based on actuarial assumptions which are in accordance with or stronger than those called for in related contract provisions and are appropriate for the purpose for which the statement was prepared;
- c) Meet the requirements of the laws of the State of Tennessee;
- d) Make good and sufficient provision for all unpaid claims and other actuarial liabilities of the organization guaranteed under the terms of its contracts and agreements;

- e) Are computed on the basis of actuarial assumptions and methods consistent in all material respects with those used in computing the corresponding items in the annual statement of the preceding yearend; and
- f) Include provision, in the aggregate, for all actuarial reserves and related statement items which ought to be established.

The actuarial methods, considerations and analyses used in forming my opinion conform to the appropriate Standards of Practice as promulgated from time to time by the Actuarial Standards Board, whose standards form the basis of this statement of opinion.

This statement has been prepared for inclusion with United Healthcare Plan of the River Valley, Inc.'s statutory quarterly statement for filing with regulatory authorities of the State of Tennessee and is intended for no other purpose.

October 10, 2018

resul

Jonathan Rasmussen, FSA, MAAA Director of Actuarial Services United HealthCare Community and State 9800 Health Care Lane, Minnetonka, MN 55343 (952) 931-6408 E-mail: jonathan_rasmussen@uhc.com



Actuarial Certification

Carrier:	UnitedHealthcare Plan of the River Valley, Inc.
Date:	October 10, 2018
Valuation Date:	September 2018
Subject:	Tenncare Claim Reserve Estimate (IBNR) as of September 2018 – Risk Business – Eastern Tennessee – Long Term Care

I, Jonathan Rasmussen, am Director of Actuarial Services for United HealthCare Community and State. I am a member of the American Academy of Actuaries and am qualified to render the actuarial opinion contained herein.

In my opinion, the claim reserve estimate (IBNR) of \$17,450,181 provides good and sufficient provision for all unpaid claim liabilities and was computed in accordance with currently accepted actuarial standards.

Note that, as of September 2018, this block of business had approximately 4,000 members.

Vasures

Jonathan Rasmussen, FSA, MAAA Director of Actuarial Services United HealthCare Community and State 9800 Health Care Lane, Minnetonka, MN 55343 (952) 931-6408 E-mail: jonathan rasmussen@uhc.com



Carrier:	UnitedHealthcare Plan of the River Valley, Inc.
Date:	October 10, 2018
Valuation Date:	September 2018
Subject:	Tenncare Claim Reserve Estimate (IBNR) as of September 2018 – Risk Business – Eastern Tennessee – Excluding Long Term Care

I, Jonathan Rasmussen, am Director of Actuarial Services for United HealthCare Community and State. I am a member of the American Academy of Actuaries and am qualified to render the actuarial opinion contained herein.

In my opinion, the claim reserve estimate (IBNR) of \$47,333,335 provides good and sufficient provision for all unpaid claim liabilities and was computed in accordance with currently accepted actuarial standards.

Note that, as of September 2018, this block of business had approximately 139,600 members.

Jonathan Rasmussen, FSA, MAAA Director of Actuarial Services United HealthCare Community and State 9800 Health Care Lane, Minnetonka, MN 55343 (952) 931-6408 E-mail: jonathan rasmussen@uhc.com



Carrier:	UnitedHealthcare Plan of the River Valley, Inc.
Date:	October 10, 2018
Valuation Date:	September 2018
Subject:	Tenncare Claim Reserve Estimate (IBNR) as of September 2018 – Risk Business – Middle Tennessee – Long Term Care

I, Jonathan Rasmussen, am Director of Actuarial Services for United HealthCare Community and State. I am a member of the American Academy of Actuaries and am qualified to render the actuarial opinion contained herein.

In my opinion, the claim reserve estimate (IBNR) of \$15,363,251 provides good and sufficient provision for all unpaid claim liabilities and was computed in accordance with currently accepted actuarial standards.

Note that, as of September 2018, this block of business had approximately 3,600 members.

asus

Jonathan Rasmussen, FSA, MAAA Director of Actuarial Services United HealthCare Community and State 9800 Health Care Lane, Minnetonka, MN 55343 (952) 931-6408 E-mail: jonathan_rasmussen@uhc.com



Carrier:	UnitedHealthcare Plan of the River Valley, Inc.
Date:	October 10, 2018
Valuation Date:	September 2018
Subject:	Tenncare Claim Reserve Estimate (IBNR) as of September 2018 – Risk Business – Middle Tennessee – Excluding Long Term Care

I, Jonathan Rasmussen, am Director of Actuarial Services for United HealthCare Community and State. I am a member of the American Academy of Actuaries and am qualified to render the actuarial opinion contained herein.

In my opinion, the claim reserve estimate (IBNR) of \$55,069,777 provides good and sufficient provision for all unpaid claim liabilities and was computed in accordance with currently accepted actuarial standards.

Note that, as of September 2018, this block of business had approximately 152,700 members.

Casurs

Jonathan Rasmussen, FSA, MAAA Director of Actuarial Services United HealthCare Community and State 9800 Health Care Lane, Minnetonka, MN 55343 (952) 931-6408 E-mail: jonathan_rasmussen@uhc.com



Carrier:	UnitedHealthcare Plan of the River Valley, Inc.
Date:	October 10, 2018
Valuation Date:	September 2018
Subject:	Tenncare Claim Reserve Estimate (IBNR) as of September 2018 – Risk Business – Western Tennessee – Long Term Care

I, Jonathan Rasmussen, am Director of Actuarial Services for United HealthCare Community and State. I am a member of the American Academy of Actuaries and am qualified to render the actuarial opinion contained herein.

In my opinion, the claim reserve estimate (IBNR) of \$12,992,947 provides good and sufficient provision for all unpaid claim liabilities and was computed in accordance with currently accepted actuarial standards.

Note that, as of September 2018, this block of business had approximately 3,200 members.

asust

Jonathan Rasmussen, FSA, MAAA Director of Actuarial Services United HealthCare Community and State 9800 Health Care Lane, Minnetonka, MN 55343 (952) 931-6408 E-mail: jonathan rasmussen@uhc.com



Carrier:	UnitedHealthcare Plan of the River Valley, Inc.
Date:	October 10, 2018
Valuation Date:	September 2018
Subject:	Tenncare Claim Reserve Estimate (IBNR) as of September 2018 – Risk Business – Western Tennessee – Excluding Long Term Care

I, Jonathan Rasmussen, am Director of Actuarial Services for United HealthCare Community and State. I am a member of the American Academy of Actuaries and am qualified to render the actuarial opinion contained herein.

In my opinion, the claim reserve estimate (IBNR) of \$33,973,790 provides good and sufficient provision for all unpaid claim liabilities and was computed in accordance with currently accepted actuarial standards.

Note that, as of September 2018, this block of business had approximately 115,000 members.

usus

Jonathan Rasmussen, FSA, MAAA Director of Actuarial Services United HealthCare Community and State 9800 Health Care Lane, Minnetonka, MN 55343 (952) 931-6408 E-mail: jonathan_rasmussen@uhc.com

Americhoice - Tennessee Report 2A - TennCare Income Statement

CRA 2.30.14.3.3 and 2.30.14.3.4 Member Months	-	East 1,357,348	Middle 1,472,876	West 1,102,905	Total TN 3,933,129
Revenues: TennCare Capitation		515,812,320	544,715,840	398,652,753	1,459,180,913
Other Revenue - TennCare Bonuses Other Revenue - ECF Administration Revenue Other Revenue - Estimated TennCare Health Insurer Reimbursement Fee	1 2	587,000 1,465,795 10,138,118	- 1,236,498 10,929,608	- 1,170,507 7,698,943	587,000 3,872,800 28,766,668
Total Revenues	_	528,003,233	556,881,946	407,522,202	1,492,407,381
	-	528,003,233	550,001,940	407,522,202	1,492,407,381
Estimated Expenses: Hospital and Medical (w/o Mental Health)					
Capitated Physician Services Fee-for Service Physician Services		- 82,972,854	- 83,999,043	- 51,433,883	- 218,405,780
Inpatient Hospital Services Outpatient Hospital Services		83,159,211 54,976,260	100,401,917 60,050,386	69,375,246 41,962,303	252,936,375 156,988,948
Emergency Room Services		34,434,953	27,701,294	20,712,474	82,848,721
Dental Services Vision Services		- 1,895,026	- 2,343,680	- 2,142,951	- 6,381,657
Pharmacy Services Home Health Services		- 5,302,290	- 2,740,816	- 2,431,558	- 10,474,664
Chiropractic Services Radiology Services		- 5,715,768	- 6,583,914	- 3.128.334	- 15,428,016
Laboratory Services		6,521,281	7,267,064 6,218,401	4,512,401	18,300,747
Durable Medical Equipment Services Transportation Services		6,628,239 2,306,462	2,308,384	4,554,430 2,388,654	17,401,069 7,003,500
Outside Referrals Medical Incentive Pool and Withhold Adj		-	-	-	-
Occupancy, Depreciation and Amortization Nursing Facility Care		- 100,344,058	- 86,069,044	- 72,983,624	- 259,396,727
HCBS Services		24,788,858	25,463,135	26,314,352	76,566,345
Other Medical and Hospital Services - Write-Ins Subtotal Medical and Hospital	-	3,206,506 412,251,765	4,235,229 415,382,310	<u>1,539,434</u> 303,479,643	8,981,169 1,131,113,718
Mental Health and Substance Abuse Services					
Inpatient Psychiatric Facility Services		5,285,630	8,032,655	9,147,943	22,466,228
Inpatient Substance Abuse Treatment and Detox Outpatient Mental Health Services		777,024 11,896,623	1,065,353 18,776,068	416,475 6,001,224	2,258,852 36,673,915
Outpatient Substance Abuse Treatment and Detox Housing/Residential Treatment		955,397 2,875,973	1,431,179 4,353,969	481,052 2,517,758	2,867,628 9,747,700
Specialized Crisis Services		102,760	207,536	67,265	377,560
Psychiatric Rehab and Support Services Case Management		4,415,503 309,852	8,839,294 1,978,317	5,788,119 1,941,068	19,042,916 4,229,237
Forensics Other Judicial		-	-	-	-
Pharmacy		-	-	-	-
Lab Services Transportation		- 166,055	- 141,715	- 87,309	- 395,079
Medical Incentive Pool and Withhold Adjustments Occupancy, Depreciation and Amortization		-	-	-	-
Other Mental Health and Substance Abuse Services PCP and Specialist Services		2,492,908	665,317	252,151	3,410,376
Other Mental Health Services - Write-Ins	_	-	-		-
Subtotal MH&SAS Subtotal Hospital, Medical, MH&SAS, CHOICES	-	29,277,725 441,529,490	45,491,402 460,873,712	26,700,364 330,180,007	101,469,491 1,232,583,208
LESS:					
Net Reinsurance Recoveries Incurred Copayments		-	-	-	-
Subrogation and Corrdination of Benefits	_	-	-		-
Subtotal Reinsurance, Copay, Subrogation Total Hospital, Medical, MHS&S	-	441,529,490	460,873,712	330,180,007	- 1,232,583,208
Administation: Compensation		-	-	-	-
Direct and Allocated Admin expenses Marketing		-	-	-	-
Interest Expense		-	-	-	-
Premium Tax Expense Occupancy, Depreciation, and Amortization		41,666,364	43,814,819 -	30,555,327 -	116,036,510 -
Insurer Fee Other Administration - Write-Ins		10,038,237 54,645,513	10,821,929 60,141,191	7,623,093 42,511,354	28,483,260 157,298,058
Fines and Penalties - Other Write-Ins	_	74,567	95,767	15,767	186,100
Total Administration Expenses Total Expenses	-	106,424,681 547,954,171	<u>114,873,706</u> 575,747,418	80,705,541 410,885,548	302,003,928 1,534,587,136
Extraordinary Item					
Provision for Income Tax Net Income (Loss)	2 _	(2,081,667) (17,869,271)	<u>(1,689,144)</u> (17,176,328)	<u> </u>	(2,876,264) (39,303,491)
Write-Ins for Other Revenues:	-				
Total Other Revenues	-		-	<u> </u>	-
Write-Ins for Other Medical and Hospital:	_				
Other Miscellaneous Other Capitated Services		254,783 2,951,723	1,207,532 3,027,697	235,694 1,303,739	1,698,010 7,283,160
Total Other Medical and Hospital		3,206,506	4,235,229	1,539,434	8,981,169
Detail of Other MH and SAS:					
Total Other MH and SAS	-				
Write-Ins for Other Administration: Administrative Services Fee		44,298,877	46,886,719	34,188,094	125,373,690
Behaviorial Healthcare Services		3,787,441	4,435,659	3,081,725	11,304,825
Spectera Administration Fees Other Miscellaneous	_	- 6,559,195	- 8,818,814	5,241,535	20,619,543
Total Other Administration		54,645,513	60,141,191	42,511,354	157,298,058

1. The statutory quarterly filing Statement of Revenue and Expenses and the 2A includes TennCare incentives which are presented as Other Revenue per the direction of the TDCI. As these incentives are not considered written premiums or earned premiums per the NAIC guidelines these amounts have been excluded from the statutory quarterly filing Exhibit of Premiums, Enrollment, and Utilization.

2. The provision for federal income taxes incurred is different from that which would be obtained by applying the statutory federal income tax rate of 21% to net income before federal income taxes, plus capital gains tax primarily as a result of the new annual health insurer fee under section 9010 of the ACA that requires the Company to expense 100% of the estimated annual fee on January 1, 2018 which is nondeductible for tax purposes. The Company estimates its health insurer fee on the Medicaid product line to be \$28,483,260 in 2018 YTD, which was paid in September 2018 and is included in Total Administrative Expenses in the Report 2A.

-

Identity Sisterior Sisterior Sisterior Sisterior inter concarte 1 4.49, 710 1.49, 710 1.49, 710 inter concarte 1 4.49, 710 1.111, 111 1.111, 111 inter concarte 1 4.49, 710 1.111, 111, 111 1.111, 111, 111		Current Qtr YTD Total as of 09/30/2018	YTD Total as of 09/30/2018	Prior Year as of 12/31/2017
Introduction Brances 515.612.220 515.612.220 685.712.20 685.712.20 Inter Revenues - Extended Frances Brances 507.000 507.000 507.000 507.000 Total Revenues - Extended Frances 507.000 507.000 507.000 507.000 Standad Exponses 507.000<		1,357,348	1,357,348	1,875,30
Dite Revers - ECF Administration Reverse I. (165,796 I. (165,796 I. (165,796 Total Reverse - ECH administration Function Products Dock ID12/201 DOCK ID12/201 <thdock 201<="" id12="" th=""> DOCK ID12/201</thdock>	Revenues: TennCare Capitation	515,812,320	515,812,320	689,711,514
Dite Record 10.132,116 10.132	Other Revenue - TennCare Bonuses	,		1,126,520
Selected Exercise Control Separated Propriation Services 62,272,254 105,772,254 Separated Propriation Services 63,424,920 24,444,930 Variange Services 63,222,90 6,107,27 Variange Services 63,072,734 6,107,27 Variange Services 6,073,734 6,107,27 Variange Services 2,305,600 9,205,600 Observices 103,444,658 107,972 22,305,600 9,205,600	Other Revenue - Ect Administration Revenue Other Revenue - Estimated TennCare Health Insurer Reimbursement Fee	.,		1,102,944
Septial and Medical (work March Health) space if Neoreal Services 53,159,211 53,159,210 53,159,210 53,159,210 53,159,210 54,159,211 53,159,210 54,159,211 53,159,210 54,159,211 53,159,210 54,159,211 53,159,210 54,159,211 53,159,210 54,159,211	Total Revenues	528,003,233	528,003,233	691,940,978
Jackson Provides Services 52,275,251 52,277,251 52,277,251 Decalation Floring Services 54,477,260 52,772,251 52,277,251 Decalation Floring Services 54,377,260 52,772,251 52,277,251 Services 5,307,200 53,072,200 53,072,200 53,072,200 Services 5,307,200 5,307,200 5,307,200 5,307,200 5,307,200 Services 5,307,200 5,30	Estimated Expenses:			
pasheri Hoping Services 8, 150,211 8, 150,211 8, 150,211 8, 150,211 8, 150,211 8, 150,211 8, 150,201 5, 200, 52, 200, 50	Capitated Physician Services	-		-
Digenter from Services 64.377.200 64.377.200 64.377.200 54.376.200 55.376.200 55.376.200	Fee-for Service Physician Services			105,705,608
imagency from Services 34.434.953 94.43.953 94.434.953 94.434.953 44.50.52 imagency for the Services 1.865.00 1.865.00 2.877.01 imagency for the Services 0.332.200 5.302.200 5.302.200 5.302.200 imagencies for the Services 0.575.788 9.775.788 9.775.788 7.977.78 imagencies for the Services 0.522.239 0.522.537 0.526.537 0.526.537 0.526				
Hain Services 1.885.005 1.885.005 1.885.005 2.875.200 Strome Health Services 6.202.200 6.302.200 6.177.200 Strome Health Services 6.271.281 6.221.281 6.221.281 6.221.281 7.947.2 Stroke Medical Expannet Services 6.221.281 6.221.281 6.221.281 7.947.2 Stroke Medical Expannet Services 2.300.462 2.300.462 2.300.462 2.300.462 Stroke Medical Expannet Services 110.344.058 110.044.058 118.2751.1 Stroke Medical Expannet Services 110.344.058 118.2751.1 118.2751.1 Stroke Medical Intentive Poor and Vithind Adj - - - Stroke Medical Intentive Poor and Monghel Services 120.344.058 118.3751.1 118.3751.1 Stroke Medical Intentive Poor and Monghel Services 1.200.563.00 5.265.500 6.276.67 Stroke Medical Intentive Poor and Monghel Services 1.200.563.01 1.800.562 11.800.562 12.200.68 Stroke Services 1.200.553.01 6.277.200 6.437.200.00 1.412.200.600 1.200.563 1.200.563	Emergency Room Services			45,504,345
httmang Services 5,00,200 5,02,200 6,107,27 Array radio Services 5,715,788 5,715,788 5,715,788 7,905,79 Array radio Services 5,622,239 6,522,238 7,905,79 7,905,79 Array radio Services 2,306,462 2,306,462 3,411,00 Array radio Services 2,306,462 3,411,00 3,411,00 Array radio and Array radio	Dental Services			-
Strong and Sarvices 5,715,768 5,715,768 5,715,768 7,7305.5 Absolution Sarvices 6,527,278 6,527,278 6,527,278 5,715,768 7,7405.5 Absolution Sarvices 6,202,278 6,527,278 6,527,278 5,715,768 7,7405.5 Absolution Sarvices 2,306,462 2,308,462 2,308,462 3,817 5,817 Absolution Sarvices 2,306,462 2,308,462 2,308,462 3,817 5,725,788 3,710,543 5,725,788 3,710,543 5,725,788 3,710,543 5,725,788 3,710,543 3,700,543 2,700,543 2,725,787 3,700,543 2,700,543 2,720,765 5,725,530 6,726,700 10,770,704 3,700,543 2,720,765 5,725,530 6,720,80 3,700,543 2,720,765 5,725,530 6,720,80 3,700,543 2,720,765 5,726,530 6,720,80 3,700,543 2,720,765 5,726,530 6,720,80 3,700,543 2,720,765 5,726,530 6,720,80 3,700,543 2,720,60 3,724,725 5,726,530 6,720,80 3,700,443,87 <t< td=""><td>Pharmacy Services</td><td>1,095,020</td><td>1,095,020</td><td>2,072,013</td></t<>	Pharmacy Services	1,095,020	1,095,020	2,072,013
backgory Services 5.715/768 5.715/768 7.005/76 backgory Services 6.621,221 6.621,221 6.621,231 7.0412 backgory Services 6.621,231,261 6.621,231,261 6.621,231,261 6.621,231,261 6.621,231,261,261 6.621,231,261,261 6.621,251,261 <td>Home Health Services</td> <td>5,302,290</td> <td>5,302,290</td> <td>6,167,275</td>	Home Health Services	5,302,290	5,302,290	6,167,275
Durable Medical Equipment Services 6.622.329 6.622.329 6.622.329 6.622.329 6.622.329 8.44.82 3.611.01 Datable Referation -	Radiology Services	5,715,768	5,715,768	7,305,547
irangonotions Services 2,306,462 2,306,462 3,614 Abelia Informer 0.00,344,058 1 1 Abelia Informer 0.00,344,058 1 1 Abelia Informer 0.00,344,058 1 1 1 Abelia Informer 0.00,344,058 1 2 2 1 2 1 2 1 2 1 2 1 2 1 2 2 1 2 1 1 1 2 1 2 1 1 1 1 1 1 1 1 1 1	aboratory Services			7,947,218
Dubble Retraits				8,444,920 3,611,013
boopsercy -	Dutside Referrals	2,300,402	2,300,402	-
unring Failering Care 10.344.058 100.340.058 116.07.57 CRSS Benvices 24.788.658 32.005.05 <td>Medical Incentive Pool and Withhold Adj</td> <td>-</td> <td>-</td> <td>-</td>	Medical Incentive Pool and Withhold Adj	-	-	-
1CBS Services 24,788,685 24,788,685 24,788,685 24,788,685 24,788,685 3200,505 340,005 <td>Occupancy, Depreciation and Amortization</td> <td>- 100 3<i>11</i> 052</td> <td>- 100 3<i>11</i> 058</td> <td>- 116 075 106</td>	Occupancy, Depreciation and Amortization	- 100 3 <i>11</i> 052	- 100 3 <i>11</i> 058	- 116 075 106
Sher Medical and Hospital Services - Write-Ins 3.08.008 3.08.008 3.08.008 28.08.03 Antal Main and Substance Abuse Services 41.2217.05 41.2217.05 510.1376 Antal Main and Substance Abuse Services 5.708.630 5.728.630 5.728.630 5.728.630 Applicits Substance Abuse Treatment and Detox 957.377 957.024 12.008.63 12.008.63 Applicits Substance Abuse Treatment and Detox 955.397 955.397 954.05 3.124.33 Subpartice Chart and Support Services 10.2700 10.2700 4.77.704 4.77.704 Synthally Readia and Support Services 10.2700 10.2700 10.2700 10.2700 Subpart Ministra Support Services 2.415.997 3.08.23 10.09.270 11.7700 Vier Medical -<	HCBS Services			33,700,593
Internal Health and Substance Abuse Services 5,285,633 5,285,633 5,795,803 Inpatient Substance Abuse Treatment and Detox 17,7024 777,024 777,024 777,024 777,024 777,024 777,024 777,024 777,024 777,024 777,024 727,025 728,027,025 728,026	Other Medical and Hospital Services - Write-Ins	3,206,506	3,206,506	28,908,389
spaten Psychiatric Facility Services 5,286,630 6,786,88 -786,88 patent Substance Abuse Treatment and Debx 777,024	Subtotal Medical and Hospital	412,251,765	412,251,765	510,187,656
npalent Substance Abuse Treatment and Debox 777.024 777.024 964.83 Uppalent Mouth Health Services 11980.623 12.208.64 Uppalent Crist Services 102.703 117.7024 955.937 945.00 Uppalent Crist Services 102.703 117.702 417.703 417.203 <	Mental Health and Substance Abuse Services	E 005 000	E 00E 000	6 700 000
Uppatient Mental Health Services 11,886,623 11,886,623 12,206,03 Uspatient Substance Abuse Teatment and Detox 2875,973 2875,973 31,223 Uspatient Substance Abuse Teatment and Detox 2875,973 31,223 31,223 State Management 30,895 345,06 31,223 31,223 Age Management 30,895 31,93,23 (147,22 31,223 Age Management 30,895 16,055 15,655 15,565 Ammapo - - - - Ammapo - - - - Abservices - - - - - Abservices -<				846,898
tosing/Residential Treatment 2.875.973 3.124.3 tosing/Residential Treatment 102.760 102.760 102.760 typichtic Rehab and Support Services 4.415.033 4.415.033 3.012.370 ase Management 309.852 309.852 309.852 309.852 ments - - - - - ab Services - - - - - ab Services -				12,208,609
Specialized Crisis Services 102,760 43.7 Specialized Crisis Services 441,5503 4.41,553 5,216,7 Same Management 309,852 309,852 (147,22 Strin Judicial - - - Atternative - - - Construction - - - Atternative - - - Atternative - - - Atternative - - - Atternative - - - - Atternative - <t< td=""><td>Dutpatient Substance Abuse Treatment and Detox</td><td></td><td>,</td><td>945,067</td></t<>	Dutpatient Substance Abuse Treatment and Detox		,	945,067
"spchaltr Rehab and Support Services 4.415.503 5.216.77 Sage Management 309.852 309.852 Torn Judicial - - Tarasportation 166.055 185.055 Tarasportation 166.055 185.055 Other Judicial - - Tarasportation 166.055 185.055 Other Multiple Food and Withhold Adjustments 2.492.908 2.492.908 Other Multiple Services 2.492.908 2.492.908 Subtotal MASAS 2.297.725 2.9277.725 Subtotal MASAS 2.297.725 2.9277.725 Subtotal MASAS 2.297.725 2.9277.725 Subtotal MASAS 2.297.926 5.94.4204 Subtotal MASAS 2.297.725 2.9277.725 Subtotal MASAS 2.297.725 2.9277.725 Subtotal MASAS 2.297.926 5.94.4204 Subtotal MASAS 4.41.529.490 54.96.2271 Crait Mospital, Medical, MMSAS 4.41.529.490 54.96.2271 Subtotal MASA 4.11.529.490 54.96.2513 <	0			3,124,338
Sake Management 309,852 (147,27) Other Judical - - Ahrmanacy - - Transportation 16,055 166,055 Abservices - - Transportation 16,055 166,055 Abservices 2,492,006 2,492,008 3,624,45 Operational Anticitation - - - Other Merial Health and Substance Abuse Services 2,492,008 2,492,008 3,624,45 Subtotal Hospital, Medical, MH&SAS 29,277,725 39,4200 349,620,77 Subtotal Hospital, Medical, MH&SAS 29,277,725 39,420,07 39,420,07 Subtotal Hospital, Medical, MH&SAS 29,277,725 39,420,07 349,620,07 Subtotal Hospital, Medical, MH&SAS 29,277,725 39,420,07 349,620,07 Subtotal Reinsurance, Copay, Subtotal Hospital, Medical, MH&SAS - - - Subtotal Reinsurance, Copay, Subtotal Hospital, Medical, MH&SAS - - - Subtotal Reinsurance, Copay, Subtotal Hospital, Medical, MH&SAS - - -				43,740 5,216,788
Ther Judicial - - - - ab Services - - - - ransportation 186,055 166,055 166,055 166,055 dedical Incentive Pool and Withold Adjustments - - - - Ditter Mertal Health and Substance Abuse Services 2,492,008 2,492,008 3,624,40 Other Mertal Health Services 2,492,008 3,624,40 - - Other Mertal Health Services 2,9227,725 29,227,725 29,227,725 29,227,725 3,644,20 Subtotal MIASAS MelkaSAS 29,227,725 </td <td>Case Management</td> <td>309,852</td> <td></td> <td>(147,208</td>	Case Management	309,852		(147,208
ab Services - <td< td=""><td></td><td></td><td>-</td><td>-</td></td<>			-	-
Transportation 166.055 166.055 166.055 Actical Incentive Pool and Withhold Adjustments - - - Deru Pontal Health and Substance Abues Barvices 2,492.098 2,492.098 2,492.098 3,824.44 CP and Specialist Services -	Pharmacy	-	-	-
Addical Incentive Pool and Withhold Adjustments -		- 166.055	166.055	- 135,605
Ther Merial Health and Substance Abuse Services 2,492,908 2,492,908 3,624,44 CP and Specialist Gervices - Write-Ins - - 6,633,83 Subtotal HKSAS - - 6,633,83 Subtotal HKSAS - - - 6,643,83 Subtotal HKSAS - - - - 6,643,83 Subtotal HKSAS -	Medical Incentive Pool and Withhold Adjustments	-	-	-
CP and Specialist Services		2 402 009	2 402 008	2 624 409
Subtotal MH8SAS 29.277.725 29.277.725 39.4420 Subtotal Hospital, Medical, MH8SAS, CHOICES 441.529.490 441.529.490 549.629.77 Subtotal Hospital, Medical, MH8SAS, CHOICES -	PCP and Specialist Services	2,492,908 -	2,492,900	5,024,490 -
Subtotal Hospital, Medical, MH&SAS, CHOICES 441,529,490 549,629,71 ESS: tell Reinsurance Recoveries Incurred - - - Dapayments - - - - Subtotal Keinsurance, Copay, Subrogation - - - - - Total Hospital, Medical, MH&SAS 441,529,490 441,529,490 441,529,490 549,629,71 Total Hospital, Medical, MH&SAS 441,529,490 441,529,490 549,629,71 Total Hospital, Medical, MH&SAS 441,529,490 441,529,490 549,629,71 Subtotal Keinsurance, Copay, Subrogation - - - Total Hospital, Medical, MH&SAS 441,529,490 441,529,490 549,629,71 Interst Expense - - - - - Corpurpto, Deproceitation, and Amortization - - - - - Subread Ministration - Write-Ins 54,645,513 75,670,91 106,424,681 106,424,681 106,424,681 106,424,681 106,424,681 106,424,681 106,424,681 106,424,681 106,424,681	Other Mental Health Services - Write-Ins			6,643,824
ESS: -				39,442,055
Lei Reinsvance Recoveries Incurred -		. <u> </u>		,
Jubrigation and Cordination of Benefits -	LESS. Net Reinsurance Recoveries Incurred	-	-	-
Subiotal Reinsurance, Copay, Subrogation -	Copayments	-	-	-
Total Hospital, Medical, MHS&S 441,529,490 441,529,490 549,629,71 Administation: -				-
Compensation - <t< td=""><td>Total Hospital, Medical, MHS&S</td><td>441,529,490</td><td>441,529,490</td><td>549,629,712</td></t<>	Total Hospital, Medical, MHS&S	441,529,490	441,529,490	549,629,712
Jined Allocated Admin expenses - - - Aarketing - - - Aarketing - - - Premium Tax Expense 41,666,364 41,666,364 47,925,07 Occupancy, Depreciation, and Amortization - - - - Insure Fee 10,038,237 10,038,237 - - - Other Administration - Write-Ins 54,645,513 54,645,513 75,709,97 74,567 74,567 74,567 136,604 Total Administration - Write-Ins 74,567 74,567 74,567 136,802 - - - - - - 106,424,681 106,424,681 123,632,75 76,954,171 673,262,55 -<		<u>-</u>	_	_
Interest Expense -	Direct and Allocated Admin expenses	-	-	-
Premium Tax Expense 41,666,364 41,666,364 41,666,364 41,666,364 41,666,364 41,666,364 41,925,07 Docupancy, Depreciation, and Amortization 10,038,237 10,038,237 - Sther Administration - Write-Ins 54,645,513 54,645,513 75,570,97 Total Administration Expenses 106,424,681 106,424,681 123,632,75 Total Administration Expenses 106,424,681 106,424,681 123,632,75 Total Administration Expenses 106,424,681 106,424,681 123,632,75 Total Cherneree 2 2,081,6677 (2,081,6677) 6,537,46 Versision for Income Tax 2 (2,081,6677) (2,081,6677) 6,537,46 Vrite-Ins for Other Revenues: - - - - Total Other Revenues - - - - Vrite-Ins for Other Revenues 254,783 254,783 28,811,77 29,663 Total Other Medical and Hospital 3,206,506 3,206,506 28,908,38 - - - 6,643,82 Total Other Medi		-	-	-
Decupancy, Depreciation, and Amortization -		41 666 364	41 666 364	- 47 925 076
Dther Administration - Write-Ins 54,645,513 54,645,513 75,570,91 Tines and Penalties - Other Write-Ins 74,567 74,567 136,80 Total Administration Expenses 106,424,681 106,424,681 123,632,75 Total Expenses 547,954,171 547,954,171 673,262,50 Extraordinary Item - - - Provision for Income Tax 2 (2,081,667) (2,081,667) 6,537,44 Net Income (Loss) - - - - - Vrite-Ins for Other Revenues - - - - - - Total Other Revenues -	Dccupancy, Depreciation, and Amortization	-	-	
ines and Penalties - Other Write-Ins 74,567 74,567 136,80 Total Administration Expenses 106,424,681 106,424,681 123,632,75 Total Expenses 547,954,171 547,954,171 673,262,50 Extraordinary Item - - - rovision for Income Tax 2 (2,081,667) (2,081,667) 6,537,44 Net Income (Loss) (17,869,271) (17,869,271) 12,141,00 Vrite-Ins for Other Revenues: - - - Total Other Revenues - - - Vrite-Ins for Other Medical and Hospital: 254,783 254,783 28,811,76 Other Miscellaneous 2,951,723 2,951,723 96,65 Total Other Medical and Hospital 3,206,506 3,206,506 28,908,33 Detail of Other MH and SAS: - - - 6,643,82 Vrite-Ins for Other Administration: - - 6,643,82 - 6,643,82 Other MH and SAS: - - - 6,643,82 - - 6,643,82				-
Total Administration Expenses 106,424,681 106,424,681 123,632,75 Total Expenses 547,954,171 547,954,171 673,262,50 Extraordinary Item - - - Provision for Income Tax 2 (2,081,667) (2,081,667) 6,537,46 Net Income (Loss) (17,869,271) (17,869,271) 12,141,00 Write-Ins for Other Revenues: - - - Total Other Revenues - - - Write-Ins for Other Medical and Hospital: 2 2,951,723 2,951,723 2,951,723 2,951,723 9,96,65 Total Other Medical and Hospital 3,206,506 3,206,506 28,908,36 28,908,36 Detail of Other MH and SAS: - - - 6,643,82 Write-Ins for Other Administration: - - 6,643,82 - - 6,643,82 Other MH and SAS - - - 6,643,82 - - 6,643,82 Write-Ins for Other Administration: - - - 6,643,82				75,570,911 136,808
Extraordinary Item -		106,424,681		123,632,796
Provision for Income Tax Net Income (Loss) 2 (2,081,667) (2,081,667) (6,537,46) Net Income (Loss) (17,869,271) (17,869,271) 12,141,00 Write-Ins for Other Revenues: - - - Total Other Revenues - - - Write-Ins for Other Medical and Hospital: - - - Write-Ins for Other Medical and Hospital: 254,783 254,783 28,811,75 Other Capitated Services 2,951,723 2,951,723 96,65 Total Other Medical and Hospital 3,206,506 3,206,506 28,908,36 Detail of Other MH and SAS: - - 6,643,85 Other MH and SAS - - 6,643,85 Other MH and SAS - - 6,643,85 Write-Ins for Other Administration: - - - 6,6	Total Expenses	547,954,171	547,954,171	673,262,507
Net Income (Loss) (17,869,271) (17,869,271) 12,141,00 Vrite-Ins for Other Revenues: -		- - -	(2.004.007)	6 607 405
Total Other Revenues -				<u>6,537,465</u> <u>12,141,006</u>
Write-Ins for Other Medical and Hospital: Dther Miscellaneous 254,783 254,783 28,811,75 Dther Capitated Services 2,951,723 2,951,723 96,63 Total Other Medical and Hospital 3,206,506 3,206,506 28,908,36 Detail of Other MH and SAS: - - 6,643,82 Dther Miscellaneous - - 6,643,82 Total Other MH and SAS: - - 6,643,82 Dther Miscellaneous - - 6,643,82 Total Other MH and SAS - - 6,643,82 Vite-Ins for Other Administration: - - 6,643,82 Vrite-Ins for Other Administration: - - 6,643,82 Valministrative Services Fee 44,298,877 44,298,877 59,283,57 Spectera Administration Fees - - - - Other Miscellaneous - - - - Other Miscellaneous - - - -	Vrite-Ins for Other Revenues:			
Deter Miscellaneous 254,783 254,783 28,811,75 Deter Capitated Services 2,951,723 2,951,723 96,63 Total Other Medical and Hospital 3,206,506 3,206,506 28,908,36 Detail of Other MH and SAS: Deter Miscellaneous - - 6,643,82 Total Other MH and SAS - - 6,643,82 Deter In Miscellaneous - - 6,643,82 Total Other MH and SAS - - 6,643,82 Vite-Ins for Other Administration: - - 6,643,82 Valianistrative Services Fee 44,298,877 44,298,877 59,283,57 Spectera Administration Fees - - - Other Miscellaneous - - - Other Miscellaneous 6,559,195 6,559,195 10,945,54	Total Other Revenues		-	
Other Capitated Services 2,951,723 2,951,325 2,643,82 2,752 2,752 2,643,82 2,752 2,752,835 2,752,835 2,752,835 2,752,835 2,752,835 2,843,877 59,283,57 59,283,57 59,283,57 59,283,57 59,283,57 59,283,57 59,283,57 59,283,57 59,283,57 59,283,57 59,283,57 <				
Total Other Medical and Hospital 3,206,506 3,206,506 28,908,38 Detail of Other MH and SAS: - - 6,643,82 Dther Miscellaneous - - 6,643,82 Total Other MH and SAS - - 6,643,82 Write-Ins for Other Administration: - - 6,643,82 Administrative Services Fee 44,298,877 44,298,877 59,283,51 Behaviorial Healthcare Services 3,787,441 3,787,441 5,341,85 Opectera Administration Fees - - - Other Miscellaneous - - -	Other Miscellaneous			28,811,751
Detail of Other MH and SAS: Dther Miscellaneous Total Other MH and SAS Total Other MH and SAS Vrite-Ins for Other Administration: Administrative Services Fee 44,298,877 44,298,877 44,298,877 59,283,51 3,787,441 3,787,441 59,263,51 Spectera Administration Fees - - Other Miscellaneous	Dther Capitated Services Total Other Medical and Hospital	· · · · ·		<u>96,638</u> 28,908,389
Other Miscellaneous - - 6,643,82 Total Other MH and SAS - - 6,643,82 Write-Ins for Other Administration: - - 6,643,82 Administrative Services Fee 44,298,877 44,298,877 59,283,51 Behaviorial Healthcare Services 3,787,441 3,787,441 5,341,85 Spectera Administration Fees - - - Other Miscellaneous 6,559,195 6,559,195 10,945,54	Detail of Other MH and SAS:			
Write-Ins for Other Administration: Administrative Services Fee 44,298,877 44,298,877 59,283,51 Behaviorial Healthcare Services 3,787,441 3,787,441 5,341,85 Spectera Administration Fees - - - Other Miscellaneous 6,559,195 10,945,54	Other Miscellaneous	<u> </u>		6,643,824
Administrative Services Fee 44,298,877 44,298,877 59,283,51 Behaviorial Healthcare Services 3,787,441 3,787,441 5,341,85 Spectera Administration Fees - - - Other Miscellaneous 6,559,195 6,559,195 10,945,54		_	<u> </u>	0,043,024
Opectera Administration Fees -	Administrative Services Fee			59,283,514
Dther Miscellaneous 6,559,195 6,559,195 10,945,54	Behaviorial Healthcare Services			5,341,851
		6 559 195	6 559 195	- 10,945,546
				75,570,911

UnitedHealthcare Community Plan - Middle Tennessee Report 2A - TennCare Income Statement CRA 2.30.14.3.3 and 2.30.14.3.4

CRA 2.30.14.3.3 and 2.30.14.3.4	Current Qtr YTD Total as of 09/30/2018	YTD Total as of 09/30/2018	Prior Year as of 12/31/2017
Member Months	1,472,876	1,472,876	2,010,830
Revenues: TennCare Capitation	544,715,840	544,715,840	702,811,201
Other Revenue - TennCare Bonuses Other Revenue - ECF Administration Revenue Other Revenue - Estimated TennCare Health Insurer Reimbursement Fee	1 - 2 1,236,498 10,929,608	- 1,236,498 10,929,608	- 811,415
Total Revenues	556,881,946	556,881,946	703,622,615
Estimated Expenses: Hospital and Medical (w/o Mental Health)			
Capitated Physician Services	-	82 000 042	-
Fee-for Service Physician Services npatient Hospital Services	83,999,043 100,401,917	83,999,043 100,401,917	115,415,366 123,075,182
Dutpatient Hospital Services	60,050,386	60,050,386	64,066,457
Emergency Room Services Dental Services	27,701,294	27,701,294	37,201,148 -
/ision Services Pharmacy Services	2,343,680 -	2,343,680 -	2,432,086 -
Home Health Services Chiropractic Services	2,740,816	2,740,816	3,159,021
Radiology Services	6,583,914	6,583,914	8,988,471
_aboratory Services Durable Medical Equipment Services	7,267,064 6,218,401	7,267,064 6,218,401	9,046,346 8,912,525
Transportation Services	2,308,384	2,308,384	4,240,418
Dutside Referrals Nedical Incentive Pool and Withhold Adj	-	-	-
Occupancy, Depreciation and Amortization	-	-	-
Nursing Facility Care HCBS Services	86,069,044 25,463,135	86,069,044 25,463,135	97,007,868 32,922,953
CBS Services Dther Medical and Hospital Services - Write-Ins	25,463,135 4,235,229	25,463,135 4,235,229	32,922,953 27,152,451
Subtotal Medical and Hospital	415,382,310	415,382,310	533,620,292
Nental Health and Substance Abuse Services	0.000.055	0.000.055	0 540 050
npatient Psychiatric Facility Services npatient Substance Abuse Treatment and Detox	8,032,655 1,065,353	8,032,655 1,065,353	9,512,858 1,483,522
Dutpatient Mental Health Services	18,776,068	18,776,068	18,276,475
Dutpatient Substance Abuse Treatment and Detox Housing/Residential Treatment	1,431,179 4,353,969	1,431,179 4,353,969	1,160,723 4,221,759
Specialized Crisis Services	207,536	207,536	68,354
Psychiatric Rehab and Support Services Case Management	8,839,294 1,978,317	8,839,294 1,978,317	9,155,608 2,716,301
Forensics	-	-	
Dther Judicial Pharmacy	-	-	-
ab Services Fransportation	- 141,715	- 141,715	- 99,891
Medical Incentive Pool and Withhold Adjustments	-	-	-
Dccupancy, Depreciation and Amortization Dther Mental Health and Substance Abuse Services PCP and Specialist Servcies	- 665,317 -	- 665,317 -	- 688,642 -
Other Mental Health Services - Write-Ins	-		4,000,990
Subtotal MH&SAS Subtotal Hospital, Medical, MH&SAS, CHOICES	<u>45,491,402</u> 460,873,712	45,491,402 460,873,712	51,385,123 585,005,415
LESS:			
Net Reinsurance Recoveries Incurred Copayments	-	-	-
Subrogation and Corrdination of Benefits	<u> </u>		-
Subtotal Reinsurance, Copay, Subrogation Total Hospital, Medical, MHS&S Administation:	460,873,712	460,873,712	585,005,415
Compensation	-	-	-
Direct and Allocated Admin expenses Aarketing	-	-	-
nterest Expense Premium Tax Expense	- 43,814,819	- 43,814,819	- 50,000,960
Dccupancy, Depreciation, and Amortization	43,014,019	43,014,019	
nsurer Fee Dther Administration - Write-Ins	10,821,929 60,141,191	10,821,929 60,141,191	- 77,555,325
Fines and Penalties - Other Write-Ins	95,767	95,767	158,567
Total Administration Expenses Total Expenses	<u>114,873,706</u> 575,747,418	<u>114,873,706</u> 575,747,418	<u>127,714,852</u> 712,720,267
Extraordinary Item		- <u> </u>	
Provision for Income Tax Net Income (Loss)	2 <u>(1,689,144)</u> (17,176,328)	(1,689,144) (17,176,328)	(3,184,178)
Nrite-Ins for Other Revenues:	;		
Total Other Revenues		<u> </u>	
Nrite-Ins for Other Medical and Hospital:			
Other Miscellaneous Other Capitated Services	1,207,532 3,027,697	1,207,532 3,027,697	27,047,292 105,158
Total Other Medical and Hospital	4,235,229	4,235,229	27,152,451
			4 000 000
	-		4,000,990
	-		4,000,330
Other Miscellaneous Total Other MH and SAS Write-Ins for Other Administration:	40.000.710	40.000.740	
Other Miscellaneous Total Other MH and SAS Write-Ins for Other Administration: Administrative Services Fee		46,886,719 4,435,659	59,939,151 6,146,275
Detail of Other MH and SAS: Other Miscellaneous Total Other MH and SAS Write-Ins for Other Administration: Administrative Services Fee Behaviorial Healthcare Services Spectera Administration Fees Other Miscellaneous			59,939,151

UnitedHealthcare Community Plan - West Tennessee Report 2A - TennCare Income Statement West Tennessee CRA 2.30.14.3.3 and 2.30.14.3.4

Revenues: TennCare Capitation Other Revenue - TennCare Bonuses 1 Other Revenue - ECF Administration Revenue 2 Other Revenue - Estimated TennCare Health Insurer Reimbursement Fee 1	398,652,753	398,652,753	· · · · · · · · · · · · · · · · · · ·
Other Revenue - ECF Administration Revenue 2	- 1 170 507	550,052,755	540,222,752
	7,698,943	- 1,170,507 7,698,943	- - 666,877
Total Revenues	407,522,202	407,522,202	540,889,628
Estimated Expenses:		, <u>, , , , , , , , , , , , , , , ,</u>	; ;
Hospital and Medical (w/o Mental Health) Capitated Physician Services	-		
Fee-for Service Physician Services	51,433,883	51,433,883	70,750,689
Inpatient Hospital Services Outpatient Hospital Services	69,375,246 41,962,303	69,375,246 41,962,303	79,861,712 46,841,658
Emergency Room Services Dental Services	20,712,474	20,712,474	27,806,216
Vision Services	2,142,951	- 2,142,951	 2,506,179
Pharmacy Services Home Health Services	- 2,431,558	- 2,431,558	2,140,787
Chiropractic Services Radiology Services	- 3,128,334	- 3,128,334	4,642,747
Laboratory Services	4,512,401	4,512,401	6,041,899
Durable Medical Equipment Services Transportation Services	4,554,430 2,388,654	4,554,430 2,388,654	6,859,280 4,624,573
Outside Referrals Medical Incentive Pool and Withhold Adj	-	-	-
Occupancy, Depreciation and Amortization	-	-	-
Nursing Facility Care HCBS Services	72,983,624 26,314,352	72,983,624 26,314,352	87,824,910 34,569,173
Other Medical and Hospital Services - Write-Ins	1,539,434	1,539,434	20,122,547
Subtotal Medical and Hospital	303,479,643	303,479,643	394,592,372
Mental Health and Substance Abuse Services Inpatient Psychiatric Facility Services	- 9,147,943	9,147,943	10,819,379
Inpatient Substance Abuse Treatment and Detox	416,475	416,475	528,723
Outpatient Mental Health Services Outpatient Substance Abuse Treatment and Detox	6,001,224 481,052	6,001,224 481,052	5,561,357 465,630
Housing/Residential Treatment	2,517,758	2,517,758	3,777,379
Specialized Crisis Services Psychiatric Rehab and Support Services	67,265 5,788,119	67,265 5,788,119	36,888 7,326,211
Case Management Forensics	1,941,068 -	1,941,068 -	2,819,852
Other Judicial	-	-	-
Pharmacy Lab Services	-	-	-
Transportation Medical Incentive Pool and Withhold Adjustments	87,309	87,309	108,274
Occupancy, Depreciation and Amortization Other Mental Health and Substance Abuse Services PCP and Specialist Services	- - 252,151 -	252,151	- - 298,392 -
Other Mental Health Services - Write-Ins Subtotal MH&SAS	26,700,364		2,426,998 34,169,083
Subtotal Hospital, Medical, MH&SAS, CHOICES	330,180,007	330,180,007	428,761,455
LESS:	-		
Net Reinsurance Recoveries Incurred Copayments	-	-	-
Subrogation and Corrdination of Benefits Subtotal Reinsurance, Copay, Subrogation		<u> </u>	
Total Hospital, Medical, MHS&S	330,180,007	330,180,007	428,761,455
Administation: Compensation	-	-	-
Direct and Allocated Admin expenses Marketing	-	-	-
Interest Expense	-	-	-
Premium Tax Expense Occupancy, Depreciation, and Amortization	30,555,327 -	30,555,327	36,860,062 -
Insurer Fee Other Administration - Write-Ins	7,623,093 42,511,354	7,623,093 42,511,354	- 59,470,362
Fines and Penalties - Other Write-Ins	15,767	15,767	(261,856)
Total Administration Expenses Total Expenses	80,705,541 410,885,548	80,705,541 410,885,548	<u>96,068,568</u> 524,830,023
Extraordinary Item	-		
Provision for Income Tax 2 Net Income (Loss)	894,547 (4,257,892)	<u>894,547</u> (4,257,892)	5,620,862 10,438,744
Write-Ins for Other Revenues:	-		
Total Other Revenues		-	
Write-Ins for Other Medical and Hospital:	-	005 00 1	<u> </u>
Other Miscellaneous Other Capitated Services	235,694 1,303,739	235,694 1,303,739	20,044,499 78,048
Total Other Medical and Hospital	1,539,434	1,539,434	20,122,547
Detail of Other MH and SAS:	-		
Other Miscellaneous Total Other MH and SAS		<u> </u>	2,426,998 2,426,998
	-		
Write-Ins for Other Administration: Administrative Services Fee	- 34,188,094	34,188,094	47,009,083
Behaviorial Healthcare Services Spectera Administration Fees	3,081,725	3,081,725	4,428,553
Other Miscellaneous	5,241,535	5,241,535	8,032,726
Total Other Administration	42,511,354	42,511,354	59,470,362

STATEMENT AS OF September 30, 2018 OF UNITEDHEALTHCARE PLAN OF THE RIVER VALLEY, INC.

EXHIBIT OF PREMIUMS, ENROLLMENT AND UTILIZATION

Tennessee	1	Compre	hensive	4	5	6	7	8	9	10	10
		(Hospital &	& Medical)								
		2	3								
				Medicare	Vision	Dental	Federal Employees				
	Total	Individual	Group	Supplement	Only	Only	Health Benefit Plan	Medicare	Medicaid	Stop Loss	Other
Total Members at end of:											
1. Prior Year	504,486		462					51,581	452,443		-
2. First Quarter	495,765		348					54,792	440,625		-
3. Second Quarter	493,223		348					57,124	435,751		
4. Third Quarter	477,718		348					59,192	418,178		-
5. Current Year	-										-
6. Current Year Member Months	4,442,530		3,122					506,279	3,933,129		-
Total Member Ambulatory Encounters for Year:											
7. Physician	3,849,035		2,389					1,106,191	2,740,455		-
8. Non-Physician	2,056,052		152					566,980	1,488,920		-
9. Total	5,905,087		2,541					1,673,171	4,229,375		-
10. Hospital Patient Days Incurred	2,283,515		64					142,895	2,140,556		-
11. Number of Inpatient Admissions	151,513		11					18,886	132,616		-
12. Health Premiums Written	2,147,551,128		1,382,390					657,634,157	1,488,534,581		-
13. Life Premiums Direct	-		-					-	-		-
14. Property/Casualty Premiums Written	-		-					-	-		-
15. Health Premiums Earned	2,163,474,433		1,382,390					673,556,980	1,488,535,063		-
16. Property/Casualty Premiums Earned	-		-					-	-		-
17. Amount Paid for Provision of Health Care Services	1,747,069,394	0	875,607					518,792,327	1,227,401,460		-
18. Amount Incurred for Provision of Health Care Servicies	1,758,376,969	-	701,940					525,091,822	1,232,583,208		-

STATEMENT AS OF SEPTEMBER 30, 2018 FOR UNITEDHEALTHCARE PLAN OF THE RIVER VALLEY, INC.

EXHIBIT 2 - ACCIDENT AND HEALTH PREMIUMS DUE AND UNPAID

Individually list all debtors with account balances the greater of 10% of gross Premiums Receivable or \$10,000.

Name of Debtor	1-30 Days	31-60 Days	61-90 Days	Over 90 Days	Non Admitted	Admitted
Total Individuals	-	-	-	-	-	-
Group subscribers:						
Federal Employees	1,226,556	63,618	-	-	-	1,290,174
Group subscriber subtotal	1,226,556	63,618	-	-	-	1,290,174
Premiums due and unpaid not individually listed	341,728	-	24,672	13,081	14,203	365,278
Total group	1,568,284	63,618	24,672	13,081	14,203	1,655,452
Premiums due and unpaid from Medicare entities	16	483	-	4,483	4,499	483
Premiums due and unpaid from Medicaid entities	35,841,456	40,158,930	33,584,558	61,107,119	-	170,692,063
Accident and health premiums due and unpaid (Page 2, Line 15)	37,409,756	40,223,031	33,609,230	61,124,683	18,702	172,347,998

Note: Special Needs Program activity is reported within Premiums due and unpaid from Medicaid entities.

STATEMENT AS OF SEPTEMBER 30, 2018 OF UNITEDHEALTHCARE PLAN OF THE RIVER VALLEY, INC.

					â	7
	2	3	4	5	6	1
	1 - 30 Days	31 - 60 Days	61 - 90 Days	Over 90 Days	Nonadmitted	Admitted
OptumRx, Inc	42,601,557	1,158,132	986,059	1,680,057	1,717,979	44,707,8
0199998 Aggregate Pharmaceutical Rebate						
Receivables Not Individually Listed						
0199999 Total Pharmaceutical Rebate Receivables	42,601,557	1,158,132	986,059	1,680,057	1,717,979	44,707,8
0299998 Aggregate Claim Overpayment Receivables						
Not Individually Listed	5,881,370	794,099	903,951	23,170,421	17,926,874	12,822,9
0299999 Total Claim Overpayment Receivables	5,881,370	794,099	903,951	23,170,421	17,926,874	12,822,9
0399998 Aggregate Loans and Advances to Providers						
Not Individually Listed	142,440	0	6,856	622,133	771,429	
0399999 Total Loans and Advances to Providers	142,440	0	6,856	622,133	771,429	
0499998 Aggregate Capitation Arrangement						
Receivables Not Individually Listed	0	0	0	0	0	
0499999 Total Capitation Arrangement Receivables	0	0	0	0	0	
0599998 Aggregate Risk Sharing Receivables Not						
Individually Listed						
0599999 Total Risk Sharing Receivables	0	0	0	0	0	
0699998 Aggregate Other Receivables Not Individually						
Listed						
0699999 Total Other Receivables	0	0	0	0		
0799999 Gross Health Care Receivables	48,625,366	1,952,231	1,896,866	25,472,611	20,416,282	57,530,

Exhibit 3 - Health Care Receivables

STATEMENT AS OF SEPTEMBER 30, 2018 OF THE UnitedHealthcare Plan of the River Valley, Inc. Exhibit 5 - Amounts Due From Parent, Subsidiaries and Affiliates

							Adm	itted
	1	2	3	4	5	6	7	8
	Name of Affiliate	1 - 30 Days	31 -60 Days	61 - 90 Days	Over 90 Days	Nonadmitted	Current	Non-Current
0100001	United HealthCare Services, Inc.	2,306,830	-	-	-	-	2,306,830	
0199999	Individually listed receivables	2,306,830	-	-	-	-	2,306,830	
0299999	0299999 Receivables not individually listed							
0399999	Total gross amounts receivable	2,306,830	-	-	-	-	2,306,830	

STATEMENT AS OF SEPTEMBER 30, 2018 OF THE UnitedHealthcare Plan of the River Valley, Inc. Exhibit 6 - Amounts Due To Parent, Subsidiaries and Affiliates

	1	2	3	4	5
	Affiliate	Description	Amount	Current	Non-Current
0100001	United HealthCare Services, Inc.	Intercompany Payables	29,541,882	29,541,882	
0199999	Individually listed payables		29,541,882	29,541,882	
0299999	Payables not individually listed		-	-	
0399999	Total gross payables		29,541,882	29,541,882	

UHC Plan of the River Valley Reconciliation of Cash to Accrual Basis Accounting As of September 30, 2018

	Middle	East	West	Consolidated	Key
Cash received per premium tax reconciliation	635,374,506	594,228,799	449,376,352	1,678,979,657	
Change in accruals	(16,530,499)	(14,999,481)	(9,485,017)	(41,014,997)	а
Change in withhold	50,202	5,840	3,584	59,626	b
HIF Accrual	10,929,608	10,138,118	7,698,943	28,766,668	с
FIN360 Timing Difference	(96,543)	(149,369)	148,324	(97,588)	d
Pass Thru Payments EMS, HDP and PCMH	(72,340,680)	(60,357,034)	(39,553,693)	(172,251,406)	е
Less ECF Pass thru for Premium Tax and Claims	(507,250)	(863,662)	(666,465)	(2,037,377)	f
Employment Community First (ECF) Add'I revenue booked but not billed until October	2,603	22	175	2,800	
Accrual basis	556,881,945	528,003,233	407,522,203	1,492,407,381	
				-	
2A Reported premiums	556,881,946	528,003,233	407,522,202	1,492,407,381	
Difference	(0)	0	0	0	

Key

(a) Consistent with NAIC guidelines, UPRV records premiums on an accrual basis of accounting. The \$41.0M decrease in accruals is driven by \$48.6M Base Rate Change decrease, \$2.8M MWOS accrual increase, \$4.5M Retro Premium accrual increase.

(b) This item is created due to changes in the amount withheld from Dec 2017 to Sept 2018.

(c) Health Insurer Fee became effective January 1, 2018

(d) A change was made on how revenue is recorded that results in a timing difference. Prior to Sept 2017, revenue was recorded based on remittances. Effective September 2017, revenue is recorded based on the eligibility file. The variance between the files results in a timing difference between the funding received from TennCare versus the revenue recorded by UHC. (e) Pass thru payments received from TennCare for Emergency Medical Services(EMS), Health

Directed Payment (HDP) and Patient Centered Medical Home (PCMH)

(f) ECF Pass thru items for Premium Tax and Claims are not booked as revenue

Accrual change is calculated as follows:	Middle	East	West	Consolidated
Reversal of Dec 2017 Accrued MWOS	3,998,606	4,594,928	4,152,670	12,746,205
Reversal of Dec 2017 Accrued RAR	(4,392,772)	6,806,431	6,380,596	8,794,254
Reversal of Dec 2017 Accrued Retro	(3,210,664)	(3,165,922)	(2,472,943)	(8,849,530)
Reversal of Dec 2017 Rate Change	(16,954,058)	(18,875,635)	(12,790,066)	(48,619,760)
September 2018 Accrued MWOS	(3,100,511)	(3,603,186)	(3,227,263)	(9,930,960)
September 2018 Accrued RAR	1,711,693	(5,440,660)	(4,742,352)	(8,471,319)
September 2018 Accrued Retro	5,417,207	4,684,562	3,214,343	13,316,112
Total change in accrual	(16,530,499)	(14,999,481)	(9,485,017)	(41,014,997)

UnitedHealthcare Plan of the River Valley, Inc. TennCare Subsequent Collections Schedule As of September 30, 2018

12/31/2017 AR balance by component

	12/31/2017	Medicaid	LTC	Total	9/30/2018	Change
STAT reclass from A11027 to A11070 for rate change accrual	55600-03000-1	46,261,774.52	2,357,985.02	48,619,760	-	(48,619,760)
GL Accrual for future retroactive premium	55600-03000-1	6,917,952	1,931,578	8,849,530	13,316,112	4,466,582
GL Accrual for withholding	55600-03000-1	2,801,837	1,225,852	4,027,688	4,069,422	41,734
GL Accrual for LTC members not receiving LTC services	55600-03000-2	742,504	(13,488,709)	(12,746,205)	(9,930,960)	2,815,244
GL balance 12/31/2017		56,724,067	(7,973,295)	48,750,773	7,454,573	(41,296,199)

2018 Cash receipts related to 2017 service dates	W	Prior Medicaid vithhold paid	Prior LTC withhold paid	Medicaid Withhold on CY Cash Received for PY IDB Dates	LTC Withhold on CY Cash Received for PY IDB Dates	Medicaid Recoupments	LTC Recoupments	Medicaid Cash Received for PY IDB Dates	LTC Cash Received for PY IDB Dates	Total Cash Received for PY IDB Dates (includes W/H & Recoupments)			
	Jan-18	-		147,727	18,221	•		(5,909,078)	(728,854)		(5,761,351)	(710,633)	(6,471,984)
	-eb-18	(147,727)	(18,221)	1,185,312	(112,653)			(47,412,495)		(41,999,672)	(46,374,909)	4,375,237	(41,999,672)
Λ	Mar-18	(1,185,312)	112,653	63,313	23,118			(2,532,536)	(924,723)	(4,443,486)	(3,654,535)	(788,952)	(4,443,486)
A	Apr-18	(63,313)	(23,118)	60,641	14,974			(2,425,652)	(598,969)	(3,035,437)	(2,428,324)	(607,113)	(3,035,437)
N	<i>l</i> lay-18/	(60,641)	(14,974)	28,543	4,986	(362,611)	6,876,256	(1,141,704)	(199,428)	5,130,426	(1,173,802)	(209,416)	(1,383,219)
	Jun-18	(28,543)	(4,986)	14,990	1,394	(93,031)	1,817,894	(599,607)	(55,776)	1,052,338	(613,159)	(59,367)	(672,526)
	Jul-18	(14,990)	(1,394)	(59,051)	362	(159,095)	357,263	2,362,025	(14,498)		2,287,984	(15,530)	2,272,454
Ą	Aug-18	59,051	(362)	(76,869)	713	(143,405)	2,379,066	3,074,773	(28,502)		3,056,954	(28,152)	3,028,803
	Sep-18	76,869	(713)	(2,400)	326	159,094	-	96,018	(13,052)	316,143	170,487	(13,438)	157,048
	Oct-18			-	-			-	-	-	-	-	-
	lov-18	-	-	-	-			-	-	-	-	-	-
E	Dec-18	-	-	-	-			-	-	-	-	-	-
Total 2018 cash deposits for 2017 retro	cash	(1,364,607)	48,884	1,362,206	(48,558)	(599,049)	11,430,480	(54,488,255)	1,942,310	(41,716,588)	(54,490,656)	1,942,636	(52,548,019)

United Healthcare C & S - Tennessee Retroactive Revenue Accrual Summary September-18

Total

IDB	Mid T	'N - TANF	Mid T	'N - LTC	West 7	ГN - TANF	West	TN - LTC	East	TN - TANF	East TN - LTC	
IDD	Mbrs	Rev	Mbrs	Rev	Mbrs	Rev	Mbrs	Rev	Mbrs	Rev	Mbrs	Rev
Apr-18	170	128,058.71	2	11,333.95	142	89,169.01	1	4,716.74	180	116,454.56	4	18,514.99
May-18	403	280,922.90	7	41,015.88	342	200,108.69	4	17,542.46	418	256,345.12	11	50,763.14
Jun-18	770	474,696.47	21	122,315.67	647	339,088.67	11	59,891.69	767	433,798.72	23	119,057.79
Jul-18	1,440	764,116.30	45	272,299.41	1,140	520,174.94	23	137,376.83	1,331	684,579.04	49	272,155.18
Aug-18	2,707	1,534,901.12	58	412,861.21	2,020	882,393.51	25	186,938.77	2,367	1,238,283.29	55	364,086.92
Sep-18	1,939	1,075,327.30	41	299,358.18	1,385	626,697.38	20	150,243.88	1,672	882,848.47	33	247,674.99
Total	7,428	4,258,022.80	174	1,159,184.30	5,676	2,657,632.20	84	556,710.37	6,736	3,612,309.20	174	1,072,253.01

Prior Month	6,995	4,118,586.81	174	1,161,156.45	5,372	2,617,965.13	71	493,355.56	6,354	3,537,300.08	158	981,462.66
Change from Prior Month	433	139,435.99	(1)	(1,972.15)	304	39,667.07	13	63,354.81	382	75,009.12	16	90,790.35

	Pri	or Month	Curre	ent Month	Inc/(Decr) in Accrual		
	Mbrs	Revenue	Mbrs	Revenue	Mbrs	Revenue	
TANF	18,722	10,273,852.02	19,840	10,527,964.20	1,118	254,112.18	
LTC	403	2,635,974.67	432	2,788,147.68	29	152,173.01	
TOTALS	19,125	12,909,826.69	20,272	13,316,111.88	1,147	406,285.19	