# **QUARTERLY STATEMENT**

**OF THE** 

UnitedHealthcare Plan of the River Valley, Inc.

TO THE

**Insurance Department** 

**OF THE** 

**STATE OF** 

Tennessee

FOR THE QUARTER ENDED MARCH 31, 2018

HEALTH

2018



## **HEALTH QUARTERLY STATEMENT**

AS OF MARCH 31, 2018 OF THE CONDITION AND AFFAIRS OF THE

## UnitedHealthcare Plan of the River Valley, Inc. NAIC Group Code <u>0707</u> <u>0707</u> NAIC Company Code <u>95378</u> Employer's ID Number <u>36-3379945</u>

Organized under the Laws of		(Prior) nois	, State of Domicile or Port of	Entry	IL.
Country of Domicile		United States	s of America		
Licensed as business type:		Health Maintenan	ce Organization		
Is HMO Federally Qualified? Y	es[ ] No[ X]				
Incorporated/Organized	08/05/1985		Commenced Business		12/19/1985
Statutory Home Office	1300 River Drive			Moline , IL, I	
	(Street and N	to the same of the	(City or	r Town, State, Co	ountry and Zip Code)
Main Administrative Office		1300 River Dri (Street and			
(City or To	Moline , IL, US 61265 own, State, Country and Zip	Code)	(A	309-736 Area Code) (Tele	
Mail Address	9800 Health Care Lane, MI	The second of th	Υ.	Minnetonka , M	The control of the co
-	(Street and Number or F		(City or		ountry and Zip Code)
Primary Location of Books and	Records	1300 River Dr (Street and	ive, Suite 200		
(O)	Moline , IL, US 61265	· ·	AND LANCE	309-736	
	own, State, Country and Zip		-	Area Code) (Tele	ohone Number)
Internet Website Address		UHCRiver	/alley.com	000	obs was
Statutory Statement Contact	Micah	Forrest Wenck (Name)	•		-979-6175 Telephone Number)
n	nicah_1_wenck@uhc.com (E-mail Address)			952-931 (FAX Nu	
	(2 1)311 / 1321 335 /	OFFIC	FRS	V. 1	
Secretary	Mark Andre	w Murr #	Chief Financial Officer		James Wesley Kelly
Treasurer	Robert Worth	Oberrender	-		
Robert Andersen Broomfield Joy Olilani Chieko Higa i Kimberly Grace Perry, (	#, Assistant Secretary		#, Assistant Secretary cobsen, Assistant Secretary		Brent Cottington, Vice President ner Payet #, President, Medicaid Division
William Kenneth A	ppelgate Ph.D.	DIRECTORS O Robert Anders	R TRUSTEES en Broomfield		James Edward Hecker
James Wes	ley Kelly		pher Payet # minia Winkler		Cathie Sue Whiteside
State of County of Johnson		State of County of	)	State of County	of
above, all of the herein describthat this statement, together wilabilities and of the condition and have been completed in a law may differ; or, (2) that state	ped assets were the absolute the related exhibits, schedule and affairs of the said reporting coordance with the NAIC An erules or regulations require elief, respectively. Furtherm that is an exact copy (excepts in lieu of or in addition to the possible of the said of t	e property of the said reporting is and explanations therein cong entity as of the reporting purpose in the said instructions a differences in reporting not reore, the scope of this attestatit for formatting differences dune enclosed statement.  Mark A	g entity, free and clear from an intained, annexed or referred to eriod stated above, and of its in ind Accounting Practices and for elated to accounting practices ion by the described officers a	ny liens or claims to, is a full and to income and dedu Procedures mand and procedures, also includes the	related corresponding electronic filing
Subscribed and sworn to before day of A3	re me this	Subscribed and swon day of	Model a ls this an original	ginal filing?	Subscribed and sworn to before methis  day of  Yes [ X ] No [ ]
JEANNIE FIGGE Notary Public - State of My Appointment Expires	Kansas 3/2021	Ortification Manual		e amendment nu ed of pages attache	
	My	Commission Expires	Nox COUNTY		

November 9, 2019

## **ASSETS**

			Current Statement Dat		
		1 Assets	2 Nonadmitted Assets	3 Net Admitted Assets (Cols. 1 - 2)	December 31 Prior Year Net Admitted Assets
1.	Bonds	570,413,128	0	570,413,128	577, 108,274
	Stocks:				
(	2.1 Preferred stocks	0	0	0	0
(	2.2 Common stocks	0	0	0	0
3.	Mortgage loans on real estate:				
1	3.1 First liens	0	0	0	0
:	3.2 Other than first liens	0	0	0	0
4.	Real estate:				
4	4.1 Properties occupied by the company (less \$	0	0	0	0
	4.2 Properties held for the production of income (less				
	\$0 encumbrances)	0	0	0	0
,	4.3 Properties held for sale (less \$0				
	encumbrances)	0	0	0	0
5	Cash (\$124,651,362 ), cash equivalents				
0.	(\$172,517,344 ) and short-term				
	investments (\$27,342,837 )	324 511 543	0	324,511,543	193 812 954
6. (	Contract loans (including \$		0		0
	Derivatives		0		0
	Other invested assets				13,660,076
	Receivables for securities		0		0
	Securities lending reinvested collateral assets		0		0
	Aggregate write-ins for invested assets		0		0
	Subtotals, cash and invested assets (Lines 1 to 11)			910,466,497	
	Title plants less \$0 charged off (for Title insurers	510,400,401			
	only)	0	0	0	0
	Investment income due and accrued			4,749,747	
	Premiums and considerations:		0	, , , , , , , , , , , , , , , , ,	5,210,201
	15.1 Uncollected premiums and agents' balances in the course of collection.	202 643 500	12 /32	202 631 077	207 510 568
	15.2 Deferred premiums, agents' balances and installments booked but	202,043,309	12,402	202,031,077	207,319,300
	deferred and not yet due (including \$0				
		0	0	0	0
	earned but unbilled premiums)	0		0	0
	15.3 Accrued retrospective premiums (\$	106 E00 E00	0	106 500 500	150 500 000
40		120,030,066	0	126,530,588	139,333,233
	Reinsurance:	0	0	0	0
	16.1 Amounts recoverable from reinsurers			0	0
	16.2 Funds held by or deposited with reinsured companies			0	
	16.3 Other amounts receivable under reinsurance contracts				0 16,315,397
	Amounts receivable relating to uninsured plans				
	Current federal and foreign income tax recoverable and interest thereon			0	0
	Net deferred tax asset			19, 196, 219	
	Guaranty funds receivable or on deposit			110, 141	
	Electronic data processing equipment and software	0	0	0	0
21.	Furniture and equipment, including health care delivery assets				•
	(\$				0
	Net adjustment in assets and liabilities due to foreign exchange rates			0	0
	Receivables from parent, subsidiaries and affiliates			0	0
	Health care (\$			46,932,197	
	Aggregate write-ins for other than invested assets	5,038,991	29,531	5,009,460	3,000,000
26.	Total assets excluding Separate Accounts, Segregated Accounts and Protected Cell Accounts (Lines 12 to 25)	1 346 113 379	22 323 685	1,323,789,694	1 243 559 270
27.	From Separate Accounts, Segregated Accounts and Protected Cell			1,020,700,007	
	Accounts	0	0	0	0
28.	Total (Lines 26 and 27)	1,346,113,379	22,323,685	1,323,789,694	1,243,559,279
1	DETAILS OF WRITE-INS				
1101.					
1102.					
1103.					
1198.	Summary of remaining write-ins for Line 11 from overflow page	0	0	0	0
	Totals (Lines 1101 through 1103 plus 1198)(Line 11 above)	0		0	0
	Administrative Transitional Payment Receivable	5,000,000	0	5,000,000	3,000,000
	Liquidated Damages Receivable		13.000		0
	State Taxes Receivable		0	9,460	0
	Summary of remaining write-ins for Line 25 from overflow page		16,531	0	0
_000.	Totals (Lines 2501 through 2503 plus 2598)(Line 25 above)	5,038,991	29,531	5,009,460	3,000,000

# LIABILITIES, CAPITAL AND SURPLUS

	LIADILITIES, CAP	,	Current Period		Prior Year
		1	2	3	4
		Covered	Uncovered	Total	Total
1.	Claims unpaid (less \$0 reinsurance ceded)	487,141,328	0	487 , 141 , 328	486,456,294
2.	Accrued medical incentive pool and bonus amounts	6,780,863	0	6,780,863	5,473,270
3.	Unpaid claims adjustment expenses		0	6,595,419	5,751,315
4.	Aggregate health policy reserves, including the liability of				
	\$64,880,248 for medical loss ratio rebate per the Public				
	Health Service Act	129.254.310	0	129.254.310	144.022.008
5.	Aggregate life policy reserves			0	
6.	Property/casualty unearned premium reserve		0		
	Aggregate health claim reserves		0		
7.			0		
8.	Premiums received in advance				
9.	General expenses due or accrued	117,235,785	0	117,235,785	43,822,657
10.1	5 , ,				
	(including \$0 on realized gains (losses))				27,006,397
10.2	Net deferred tax liability	0	0	0	0
11.	Ceded reinsurance premiums payable	497,026	0	497,026	480,844
12.	Amounts withheld or retained for the account of others	51,339	0	51,339	28,110
13.	Remittances and items not allocated		0	2,582	5,140
14.	Borrowed money (including \$0 current) and				
	interest thereon \$0 (including				
	\$0 current)	0	0	0	0
15	Amounts due to parent, subsidiaries and affiliates		0		
15.			0		
16.	Derivatives				
17.	Payable for securities		0		
18.	Payable for securities lending	0	0	0	0
19.	Funds held under reinsurance treaties (with \$0				
	authorized reinsurers, \$0 unauthorized				
	reinsurers and \$0 certified reinsurers)	0	0	0	0
20.	Reinsurance in unauthorized and certified (\$				
	companies	0	0	0	0
21.	Net adjustments in assets and liabilities due to foreign exchange rates			0	0
22.	Liability for amounts held under uninsured plans				15,334,631
23.	Aggregate write-ins for other liabilities (including \$				
	current)	39 797	0	39 797	42,297
24	Total liabilities (Lines 1 to 23)		0		
25.	Aggregate write-ins for special surplus funds				
26.	Common capital stock				610,000
27.	Preferred capital stock				0
28.	Gross paid in and contributed surplus				44,977,137
29.	Surplus notes				0
30.	Aggregate write-ins for other than special surplus funds	XXX	XXX	1,500,000	1,500,000
31.	Unassigned funds (surplus)	XXX	XXX	355 , 131 , 055	331,550,166
32.	Less treasury stock, at cost:				
	32.10 shares common (value included in Line 26				
		XXX	XXX	0	0
	32.20 shares preferred (value included in Line 27				
	\$0 )	YYY	YYY	0	0
33.	Total capital and surplus (Lines 25 to 31 minus Line 32)		XXX		
34.	Total liabilities, capital and surplus (Lines 24 and 33)	XXX	XXX	1,323,789,694	1,243,559,279
	DETAILS OF WRITE-INS				
2301.	Accrued Fines and Penalties		0		35,000
2302.	Unclaimed Property	7,297	0	7,297	7,297
2303.					
2398.	Summary of remaining write-ins for Line 23 from overflow page	0	0	0	0
2399.	Totals (Lines 2301 through 2303 plus 2398)(Line 23 above)	39,797	0	39,797	42,297
2501.	Section 9010 ACA Subsequent Fee Year Assessment	XXX	XXX	0	67.650.889
2502.					
2502.					
2598.	Summary of remaining write-ins for Line 25 from overflow page				
2599.	Totals (Lines 2501 through 2503 plus 2598)(Line 25 above)	XXX	XXX	0	67,650,889
3001.	Statutory Fund				1,500,000
3002.					
3003.					
3098.	Summary of remaining write-ins for Line 30 from overflow page	XXX	xxx	0	0

# **STATEMENT OF REVENUE AND EXPENSES**

			nt Year Date	Prior Year To Date	Prior Year Ended December 31
		1 Uncovered	2 Total	3 Total	4 Total
1.	Member Months	XXX	2,844,999	2,208,010	8,894,126
2.	Net premium income ( including \$0 non-health				
	premium income)				
3.	Change in unearned premium reserves and reserve for rate credits				
4.	Fee-for-service (net of \$				
5.	Risk revenue				0
6.	Aggregate write-ins for other health care related revenues				0
7.	Aggregate write-ins for other non-health revenues				
8.	Total revenues (Lines 2 to 7)	XXX	1,476,698,574	961,714,904	4,007,681,621
9.	Hospital and Medical: Hospital/medical benefits	0	1 167 004 952	744 252 024	2 120 620 7/0
10.	Other professional services				
11.	Outside referrals				0
12.	Emergency room and out-of-area				0
13.	Prescription drugs				
14.	Aggregate write-ins for other hospital and medical				0
15.	Incentive pool, withhold adjustments and bonus amounts			(1,489,127)	3.265.450
16.	Subtotal (Lines 9 to 15)				, ,
	Less:			, -, -	, , , , , , , , , , , , , , , , , , , ,
17.	Net reinsurance recoveries	0	0	0	0
18.	Total hospital and medical (Lines 16 minus 17)	0	1,295,319,439	810,279,822	3,380,496,523
19.	Non-health claims (net)			_	0
20.	Claims adjustment expenses, including \$43,788,264 cost				
	containment expenses	0	69,089,715	46,816,420	206,405,994
21.	General administrative expenses	0	170,437,766	86,509,328	333,013,301
22.	Increase in reserves for life and accident and health contracts				
	(including \$0 increase in reserves for life only)				
23.	Total underwriting deductions (Lines 18 through 22)				
24.	Net underwriting gain or (loss) (Lines 8 minus 23)				82,805,803
25.	Net investment income earned	0	3,648,310	2,548,187	10,433,942
26.	Net realized capital gains (losses) less capital gains tax of				
	\$(689)				
27.	Net investment gains (losses) (Lines 25 plus 26)	0	3,585,729	2,540,938	11,040,719
28.	Net gain or (loss) from agents' or premium balances charged off [(amount				
	recovered \$14,306 )	•	5 040	20.044	40, 400
	(amount charged off \$(9,264) )]		,	20,814	40,469
29.	Aggregate write-ins for other income or expenses	0	(98,300)	79,988	(60,469)
30.	Net income or (loss) after capital gains tax and before all other federal income taxes (Lines 24 plus 27 plus 28 plus 29)	XXX	(36,604,875)	38,889,074	93,826,522
31.	Federal and foreign income taxes incurred			5,841,294	27,714,201
32.	Net income (loss) (Lines 30 minus 31)	XXX	(38,360,247)	33,047,780	66,112,321
	DETAILS OF WRITE-INS				
0601.		XXX			
0602.		XXX			
0603.		XXX			
0698.		XXX	0	0	0
0699.	Totals (Lines 0601 through 0603 plus 0698)(Line 6 above)	XXX	0	0	0
0701.		XXX			
0702.		XXX			
0703.					
0798.	Summary of remaining write-ins for Line 7 from overflow page		0	0	0
0799.	Totals (Lines 0701 through 0703 plus 0798)(Line 7 above)	XXX	0	0	0
1401.		7001		-	-
1402.					
1403			<u> </u>		
1498.	Summary of remaining write-ins for Line 14 from overflow page	0	0	0	Λ
1496.	Totals (Lines 1401 through 1403 plus 1498)(Line 14 above)	0	0	n	 n
2901.	Fines & Penalties - Paid and Accrued		<u> </u>	79.741	(60,469)
2902.	Investment Settlement Proceeds			247	(60,469)
2902.		0	0	241	0
	Summary of remaining write-ins for Line 29 from overflow page	^			^
2998.		0	(98,300)	70,000	U
2999.	Totals (Lines 2901 through 2903 plus 2998)(Line 29 above)	0	(98,300)	79,988	(60,469)

**STATEMENT OF REVENUE AND EXPENSES (Continued)** 

	STATEMENT OF REVENUE AND EX	PENSES (C	ontinuec	
		1 Current Year to Date	2 Prior Year to Date	3 Prior Year Ended December 31
	CAPITAL AND SURPLUS ACCOUNT			
33.	Capital and surplus prior reporting year	446,288,192	434,309,068	434,309,068
34.	Net income or (loss) from Line 32	(38,360,247)	33,047,780	66,112,321
35.	Change in valuation basis of aggregate policy and claim reserves	0	0	0
36.	Change in net unrealized capital gains (losses) less capital gains tax of \$0	(4,460)	0	(2,366)
37.	Change in net unrealized foreign exchange capital gain or (loss)	0	0	0
38.	Change in net deferred income tax	(3,841,108)	(11, 192, 961)	(21,298,819)
39.	Change in nonadmitted assets	(1,864,185)	11,704,210	17,167,988
40	Change in unauthorized and certified reinsurance	0	0	0
41.	Change in treasury stock	0	0	0
42.	Change in surplus notes	0	0	0
43.	Cumulative effect of changes in accounting principles.	0	0	0
44.	Capital Changes:			
	44.1 Paid in	0	0	0
	44.2 Transferred from surplus (Stock Dividend)	0	0	0
	44.3 Transferred to surplus.	0	0	0
45.	Surplus adjustments:			
	45.1 Paid in	0	0	0
	45.2 Transferred to capital (Stock Dividend)	0	0	0
	45.3 Transferred from capital	0	0	0
46.	Dividends to stockholders	0	0	(50,000,000)
47.	Aggregate write-ins for gains or (losses) in surplus	0	0	0
48.	Net change in capital & surplus (Lines 34 to 47)	(44,070,000)	33,559,029	11,979,124
49.	Capital and surplus end of reporting period (Line 33 plus 48)	402,218,192	467,868,097	446,288,192
	DETAILS OF WRITE-INS			
4701.				
4702.				
4703.				
4798.	Summary of remaining write-ins for Line 47 from overflow page	0	0	0
4799.	Totals (Lines 4701 through 4703 plus 4798)(Line 47 above)	0	0	0

## **CASH FLOW**

	CASH FLOW			
		1 Current Year To Date	2 Prior Year To Date	3 Prior Year Ended December 31
	Cash from Operations			
1.	Premiums collected net of reinsurance	1,594,606,004	984,780,349	3,897,799,307
2.	Net investment income	6,414,445	6,063,060	21,276,150
3.	Miscellaneous income	0	0	0
4.	Total (Lines 1 to 3)	1,601,020,449	990,843,409	3,919,075,457
5.	Benefit and loss related payments	1,296,735,525	815,046,545	3,239,043,850
6.	Net transfers to Separate Accounts, Segregated Accounts and Protected Cell Accounts	0	0	0
7.	Commissions, expenses paid and aggregate write-ins for deductions	139,878,937	118,571,898	528,993,039
8.	Dividends paid to policyholders	0	0	0
9.	Federal and foreign income taxes paid (recovered) net of \$0 tax on capital			
	gains (losses)	27,006,396	0	20,454,293
10.	Total (Lines 5 through 9)	1,463,620,858	933,618,443	3,788,491,182
11.	Net cash from operations (Line 4 minus Line 10)	137,399,591	57,224,966	130,584,275
	Cash from Investments			
12.	Proceeds from investments sold, matured or repaid:			
	12.1 Bonds	76,338,414	28,834,821	205,250,586
	12.2 Stocks	0	0	0
	12.3 Mortgage loans	0	0	0
	12.4 Real estate	0	0	0
	12.5 Other invested assets	0	0	2,426
	12.6 Net gains or (losses) on cash, cash equivalents and short-term investments	(4,460)	0	(2,995)
	12.7 Miscellaneous proceeds	0	5,873,349	5,873,349
	12.8 Total investment proceeds (Lines 12.1 to 12.7)	76,333,954	34,708,170	211,123,366
13.	Cost of investments acquired (long-term only):			
	13.1 Bonds	71,427,286	43,942,804	166,980,704
	13.2 Stocks	0	0	0
	13.3 Mortgage loans	0	0	0
	13.4 Real estate	0	0	0
	13.5 Other invested assets	49,180	0	0
	13.6 Miscellaneous applications	3,294,566	0	69,650
	13.7 Total investments acquired (Lines 13.1 to 13.6)	74,771,032	43,942,804	167,050,354
14.	Net increase (or decrease) in contract loans and premium notes	0	0	0
15.	Net cash from investments (Line 12.8 minus Line 13.7 and Line 14)	1,562,922	(9,234,634)	44,073,012
	Cash from Financing and Miscellaneous Sources			
16.	Cash provided (applied):			
	16.1 Surplus notes, capital notes	0	0	0
	16.2 Capital and paid in surplus, less treasury stock	0	0	0
	16.3 Borrowed funds	0	0	0
	16.4 Net deposits on deposit-type contracts and other insurance liabilities	0	0	0
	16.5 Dividends to stockholders	0	0	50,000,000
	16.6 Other cash provided (applied)	(8,263,924)	(22,510,657)	(25, 191, 420)
17.	Net cash from financing and miscellaneous sources (Line 16.1 through Line 16.4 minus Line 16.5 plus Line 16.6)	(8,263,924)	(22,510,657)	(75, 191, 420)
	RECONCILIATION OF CASH, CASH EQUIVALENTS AND SHORT-TERM INVESTMENTS			
18.	Net change in cash, cash equivalents and short-term investments (Line 11, plus Lines 15 and 17)	130,698,589	25,479,675	99,465,867
19.	Cash, cash equivalents and short-term investments:			
.0.	19.1 Beginning of year	193,812,954	94,347,087	94,347,087
	······································			

Note: Supplemental disclosures of cash flow information for non-cash transactions:		

## **EXHIBIT OF PREMIUMS, ENROLLMENT AND UTILIZATION**

	1	Compreh (Hospital &	ensive	4	5	6	7	8	9	10
	Total	2 Individual	3 Group	Medicare Supplement	Vision Only	Dental Only	Federal Employees Health Benefit Plan	Title XVIII Medicare	Title XIX Medicaid	Other
Total Members at end of:										
1. Prior Year	934 , 758	33,904	29 , 125	0	0	0	2,199	51,581	817,949	
2. First Quarter	947,801	39,661	27,692	0	0	0	1,993	54,792	823,663	
3. Second Quarter	0	0	0	0	0	0	0	0	0	
4. Third Quarter	0	0	0	0	0	0	0	0	0	
5. Current Year	0	0	0	0	0	0	0	0	0	
6. Current Year Member Months	2,844,999	119,212	83,005	0	0	0	6,025	161,980	2,474,777	
Total Member Ambulatory Encounters for Period:										
7 Physician	2,627,958	55 , 159	57,389	0	0	0	9,405	410,775	2,095,230	
8. Non-Physician	1,721,232	22,494	3,969	0	0	0	685	185,380	1,508,704	
9. Total	4,349,190	77,653	61,358	0	0	0	10,090	596,155	3,603,934	
10. Hospital Patient Days Incurred	2,032,747	881	831	0	0	0	169	53,631	1,977,235	
11. Number of Inpatient Admissions	110,383	139	218	0	0	0	50	7,198	102,778	
12. Health Premiums Written (a)	1,478,227,707	15,544,728	34,047,716	0	0	0	4,536,496	215,603,874	1,208,494,893	
13. Life Premiums Direct	0	0	0	0	0	0	0	0	0	
14. Property/Casualty Premiums Written	0	0	0	0	0	0	0	0	0	
15. Health Premiums Earned	1,478,172,501	15,544,728	33,525,578	0	0	0	4,536,496	216,070,584	1,208,495,115	
16. Property/Casualty Premiums Earned	0	0	0	0	0	0	0	0	0	
17. Amount Paid for Provision of Health Care Services	1,296,735,525	12,037,241	27,740,305	0	0	0	3,743,217	178,413,116	1,074,801,646	
18. Amount Incurred for Provision of Health Care Services	1,295,319,439	8,928,406	25,270,330	0	0	0	3,207,189	166,779,990	1,091,133,524	(

<sup>(</sup>a) For health premiums written: amount of Medicare Title XVIII exempt from state taxes or fees \$ .......215,603,874

# CLAIMS UNPAID AND INCENTIVE POOL, WITHHOLD AND BONUS (Reported and Unreported)

	Aging Analysis of Unpaid Claims					
1	2	3	4	5	6	7
Account	1 - 30 Days	31 - 60 Days	61 - 90 Days	91 - 120 Days	Over 120 Days	Total
Claims Unpaid (Reported)						
0299999 Aggregate accounts not individually listed-uncovered		0	0	0	0	0
0399999 Aggregate accounts not individually listed-covered	45,123			1,692,354	3,182,008	52,410,495
0499999 Subtotals	45, 123	, 126 1, 346, 06	1,066,945	1,692,354	3,182,008	52,410,495
0599999 Unreported claims and other claim reserves						432,951,037
0699999 Total amounts withheld						1,779,796
0799999 Total claims unpaid						487,141,328
0899999 Accrued medical incentive pool and bonus amounts	·			•		6,780,863

## **UNDERWRITING AND INVESTMENT EXHIBIT**

### ANALYSIS OF CLAIMS UNPAID - PRIOR YEAR - NET OF REINSURANCE

ANALYSIS OF CLAIMS UNPAID - PRIOF						
	Claims		Liab		5	6
	Year to		End of Curre	ent Quarter		
	1 On	2	3 On	4		Estimated Claim Reserve and
	Claims Incurred Prior	On	Claims Unpaid	On	Claims Incurred in	Claim Liability
	to January 1 of	Claims Incurred	Dec. 31	Claims Incurred	Prior Years	December 31 of
Line of Business	Current Year	During the Year	of Prior Year	During the Year	(Columns 1 + 3)	Prior Year
					,	
Comprehensive (hospital and medical)	11,035,355	28,742,165	1,740,612	13, 131, 431	12,775,967	19,306,982
2. Medicare Supplement	0	0	0	0	0	0
3. Dental Only	0	0	0	0	0	0
•						
4. Vision Only	0	0	0	0	0	0
5. Federal Employees Health Benefits Plan	1,138,400	2,604,818	394,077	1, 154, 098	1,532,477	2,220,848
	28,789,465	149.374.948	7,147,265	50,061,516	35,936,730	68,437,159
6. Title XVIII - Medicare	20,769,400	149,374,946		50,001,516		56,437,139
7 Title XIX - Medicaid	338,989,084	734 , 137 , 457	64,756,413	352,185,237	403,745,497	398,715,786
8. Other health	0	0	0	0	0	0
9. Health subtotal (Lines 1 to 8)	379,952,304	914,859,388	74,038,367	416,532,282	453,990,671	488,680,775
10. Healthcare receivables (a)	37, 144,029	20,664,370	0	10,327,049	37, 144,029	63,521,894
11. Other non-health	0	0	0	0	0	0
12. Medical incentive pools and bonus amounts	1,270,047	653,787	4, 198, 920	2,581,943	5,468,967	5,473,270
13. Totals (Lines 9-10+11+12)	344,078,322	894,848,805	78,237,287	408,787,176	422,315,609	430,632,151

### **NOTES TO FINANCIAL STATEMENTS**

### 1. SUMMARY OF SIGNIFICANT ACCOUNTING POLICIES AND GOING CONCERN

### A. Accounting Practices

The statutory basis financial statements of UnitedHealthcare Plan of the River Valley, Inc. (the "Company") are presented on the basis of accounting practices prescribed and permitted by the Illinois Department of Insurance ("IDOI").

The IDOI recognizes only statutory accounting practices, prescribed and permitted by the State of Illinois, for determining and reporting the financial condition and results of operations of a health maintenance organization, for determining its solvency under Illinois Insurance Law. The state prescribes the use of the National Association of Insurance Commissioners' ("NAIC") Accounting Practices and Procedures manual ("NAIC SAP") in effect for the accounting periods covered in the statutory basis financial statements.

No significant differences exist between the practices prescribed and permitted by the State of Illinois and those prescribed and permitted by the NAIC SAP which materially affect the statutory basis net (loss) income and capital and surplus, as illustrated in the table below:

	SSAP#	F/S Page #	F/S Line #	March 31, 2018	December 31, 2017
Net (Loss) Income		J			
<ul> <li>(1) Company state basis (Page 4, Line 32, Columns 2 &amp; 4)</li> <li>(2) State prescribed practices that are an increase/(decrease) from NAIC SAP: None</li> </ul>	XXX	xxx	XXX	\$ (38,360,247)	\$ 66,112,321 -
(3) State permitted practices that are an increase/(decrease) from NAIC SAP: None					
(4) NAIC SAP (1 - 2 - 3 = 4)	XXX	XXX	XXX	\$ (38,360,247)	\$ 66,112,321
Capital and Surplus					
<ul><li>(5) Company state basis (Page 3, Line 33, Columns 3 &amp; 4)</li><li>(6) State prescribed practices that are an increase/(decrease) from NAIC SAP: None</li></ul>	XXX	xxx	XXX	\$ 402,218,192 -	\$ 446,288,192 -
(7) State permitted practices that are an increase/(decrease) from NAIC SAP: None					
(8) NAIC SAP (5 - 6 - 7 = 8)	XXX	XXX	XXX	\$ 402,218,192	\$ 446,288,192

### B. Use of Estimates in the Preparation of the Statutory Basis Financial Statements

No significant change.

### C. Accounting Policy

(1–5) No significant change.

U.S. government and agency securities and corporate debt securities include loan-backed securities (mortgage-backed securities and asset-backed securities), which are valued using the retrospective adjustment methodology. Prepayment assumptions for the determination of the book/adjusted carrying value, commonly referred to as amortized cost, of loan-backed securities are based on a three-month constant prepayment rate history obtained from external data source vendors. The Company's investment policy limits investments in nonagency residential mortgage-backed securities, including home equity and sub-prime mortgages, to 10% of total cash and invested assets. Total combined investments in mortgage-backed securities and asset-backed securities cannot exceed more than 30% of total cash and invested assets.

(7–13) No significant change.

### D. Going Concern

The Company has the ability and will continue to operate for a period of time sufficient to carry out its commitments, obligations and business objectives.

### 2. ACCOUNTING CHANGES AND CORRECTION OF ERRORS

No significant change.

### 3. BUSINESS COMBINATIONS AND GOODWILL

A-D. No significant change.

### 4. DISCONTINUED OPERATIONS

### A. Discontinued Operation Disposed of or Classified as Held for Sale

(1-4) No significant change.

- B. Change in Plan of Sale of Discontinued Operations Not applicable.
- C. Nature of any Significant Continuing Involvement with Discontinued Operations after Disposal Not applicable.
- D. Equity Interest Retained in the Discontinued Operation after Disposal Not applicable.

#### 5. INVESTMENTS AND OTHER INVESTED ASSETS

### A. Mortgage Loans, including Mezzanine Real Estate Loans

No significant change.

### B. Debt Restructuring

No significant change.

### C. Reverse Mortgages

No significant change.

#### D. Loan-Backed Securities

- (1) U.S. government and agency securities and corporate debt securities include loan-backed securities, which are valued using the retrospective adjustment methodology. Prepayment assumptions for the determination of the amortized cost of loan-backed securities are based on a three-month constant prepayment rate history obtained from external data source vendors.
- (2) The Company did not recognize any other-than-temporary impairments ("OTTIs") on loan-backed securities as of March 31, 2018.
- (3) As of March 31, 2018, the Company did not have any loan-backed securities with an OTTI to report by CUSIP.
- (4) The following table illustrates the fair value, gross unrealized losses, and length of time that the loan-backed securities have been in a continuous unrealized loss position as of March 31, 2018 and December 31, 2017:

	M	arch 31, 2018
The aggregate amount of unrealized losses: 1. Less than 12 months 2. 12 Months or longer	\$	630,460 1,951,663
The aggregate related fair value of securities with unrealized losses: 1. Less than 12 months 2. 12 Months or longer		56,302,249 43,487,502
The aggregate amount of unrealized losses: 1. Less than 12 months 2. 12 Months or longer	Dec	223,559 1,132,560

(5) The Company believes that it will collect all principal and interest due on all investments that have an amortized cost in excess of fair value. The unrealized losses as of March 31, 2018 were

primarily caused by interest rate increases and not by unfavorable changes in the credit ratings associated with these securities.

- E. Dollar Repurchase Agreements and/or Securities Lending Transactions Not applicable.
- F. Repurchase Agreements Transactions Accounted for as Secured Borrowing Not applicable.
- **G.** Reverse Repurchase Agreements Transactions Accounted for as Secured Borrowing Not applicable.
- H. Repurchase Agreements Transactions Accounted for as a Sale Not applicable.
- I. Reverse Repurchase Agreements Transactions Accounted for as a Sale Not applicable.
- J. Real Estate Not applicable.
- K. Low-Income Housing Tax Credits ("LIHTC")
  - (1–7) LIHTC investments of \$13,191,826 and \$13,660,076 as of March 31, 2018 and December 31, 2017, respectively, are included in other invested assets in the statutory basis statements of admitted assets, liabilities, and capital and surplus. The Company also has a corresponding liability of \$36,885 and \$981,451 as of March 31, 2018 and December 31, 2017, respectively, which represents the future capital contributions that will be required as long as the assets are performing based on the agreed upon terms. The number of remaining years of unexpired tax credits is six and the required holding period for the LIHTC investments is eleven. The LIHTC investments are not currently subject to any regulatory reviews. The Company did not recognize any impairment losses, write-downs, or reclassifications during the three months ended March 31, 2018 and the year ended December 31, 2017.

### L. Restricted Assets

No significant change.

- M. Working Capital Finance Investments Not applicable.
- N. Offsetting and Netting of Assets and Liabilities

The Company does not have any offsetting or netting of assets and liabilities as it relates to derivatives, repurchase and reverse repurchase agreements, and securities borrowing and securities lending activities.

### O. Structured Notes

The Company does not have any structured notes.

### P. 5\* Securities

The Company does not have any investments with an NAIC designation of 5\* as of March 31, 2018 and December 31, 2017.

- Q. Short Sales Not applicable.
- R. Prepayment Penalty and Acceleration Fees Not applicable.
- 6. JOINT VENTURES, PARTNERSHIPS, AND LIMITED LIABILITY COMPANIES
  - **A-B.** No significant change.

### 7. INVESTMENT INCOME

A-B. No significant change.

### 8. DERIVATIVE INSTRUMENTS

A-H. No significant change.

### 9. INCOME TAXES

**A–C.** No significant change.

- D. The Tax Cut and Jobs Act ("Tax Reform") enacted by the U.S. federal government in December 2017 changed the existing United States tax law including reducing the U.S. corporate income tax rate to 21% beginning in 2018. The ratio between the provision for federal income taxes incurred and net (loss) gain before federal income taxes and net realized capital (losses) gains has changed from the prior year primarily due to the Tax Reform, partially offset by the annual health insurer fee ("HIF") under Section 9010 of the Patient Protection and Affordable Care Act ("ACA") which is included in the statutory basis statement of operations, but is non-deductible for income tax purposes in 2018. The Company is required to expense 100% of the estimated annual fee on January 1, 2018. The Company's health insurer fee impact is \$67,719,140 in 2018, which will be paid in September 2018. Due to the moratorium in 2017, there was no HIF included in the 2017 statutory basis statements of operations.
- **E-G.** No significant change.

### 10. INFORMATION CONCERNING PARENT, SUBSIDIARIES, AND AFFILIATES

#### A-N. Material Related Party Transactions

No significant change.

#### 11. **DEBT**

**A–B.** The Company had no outstanding debt with third-parties or outstanding Federal Home Loan Bank agreements during 2018 and 2017.

# 12. RETIREMENT PLANS, DEFERRED COMPENSATION, POSTEMPLOYMENT BENEFITS AND COMPENSATED ABSENCES, AND OTHER POSTRETIREMENT BENEFIT PLANS

**A–I.** The Company has no defined benefit plans, defined contribution plans, multiemployer plans, consolidated/holding company plans, postemployment benefits, and compensated absences plans and is not impacted by the Medicare Modernization Act on postretirement benefits, since all personnel are employees of United HealthCare Services, Inc. ("UHS"), which provides services to the Company under the terms of a management agreement (the "Agreement").

# 13. CAPITAL AND SURPLUS, SHAREHOLDERS' DIVIDEND RESTRICTIONS, AND QUASI-REORGANIZATIONS

(1-13) No significant change.

### 14. LIABILITIES, CONTINGENCIES AND ASSESSMENTS

A-E. No significant change.

### F. All Other Contingencies

The Company has been, or is currently involved, in various governmental investigations, audits and reviews. These include routine, regular and special investigations, audits and reviews by Centers for Medicare and Medicaid Services ("CMS"), state insurance and health and welfare departments and other governmental authorities. Certain aspects of the Company's businesses have been reviewed or are currently under review, for reasons including compliance with coding and other requirements under the Medicare risk-adjustment model.

On February 14, 2017, the Department of Justice ("DOJ") announced its decision to pursue certain claims within a lawsuit initially asserted against the Company and filed under seal by a whistleblower in 2011. The whistleblower's complaint, which was unsealed on February 15, 2017, alleges that the Company, along with a number of other Medicare Advantage plans, made improper risk adjustment submissions and violated the False Claims Act. On March 24, 2017, the DOJ intervened in a separate lawsuit initially asserted against the Company and filed by a whistleblower in 2009 concerning risk adjustment submissions by Medicare Advantage plans. On October 5, 2017, in one of the cases, the district court dismissed certain of the DOJ's claims with prejudice, and dismissed all of the DOJ's remaining claims with leave to file a further amended complaint. On October 12, 2017, the DOJ filed a notice of dismissal without prejudice of the case. In the remaining case, on February 12, 2018, the court granted in part and denied in part the Company's motion to dismiss. The Company cannot reasonably estimate the outcome that may result from these matters given their current posture.

Risk Adjustment Data Validation Audit – No significant change.

There are no assets that the Company considers to be impaired at March 31, 2018.

### 15. LEASES

A-B. No significant change.

# 16. INFORMATION ABOUT FINANCIAL INSTRUMENTS WITH OFF-BALANCE-SHEET RISK AND FINANCIAL INSTRUMENTS WITH CONCENTRATIONS OF CREDIT RISK

(1-4) No significant change.

# 17. SALE, TRANSFER, AND SERVICING OF FINANCIAL ASSETS AND EXTINGUISHMENTS OF LIABILITIES

**A–C.** The Company did not have any transfers of receivables, financial assets, or wash sales as of March 31, 2018 or December 31, 2017.

# 18. GAIN OR LOSS TO THE REPORTING ENTITY FROM UNINSURED PLANS AND THE UNINSURED PORTION OF PARTIALLY INSURED PLANS

#### A. ASO Plans

Effective July 1, 2017, the Company has an administrative services only ("ASO") contract with the State of Tennessee Bureau of TennCare ("TennCare") program for the Employment and Community First ("ECF") product for which TennCare retains all of the health care service risk, while the Company assumes the administrative risk. The Company has recorded ASO receivables for amounts due from TennCare for administrating the ECF benefit of \$430,000 and \$430,000 as of March 31, 2018 and December 31, 2017, respectively, which is included in amounts receivable relating to uninsured plans in the statutory basis statements of admitted assets, liabilities, and capital and surplus. As of March 31, 2018, the Company has established a liability of \$58,242 for premium taxes payable on the ECF ASO revenue which is included in general expenses due or accrued in the statutory basis statements of admitted assets, liabilities, and capital and surplus.

The net gain from operations of the uninsured portion of ASO uninsured plans and the uninsured portion of partially insured plans are as follows:

				2	2018	
		ι	ASO Jninsured Plans	Po of P	nsured ortion Partially red Plans	Total ASO
a.	Net reimbursement for administrative expenses (including administrative fees) in excess of actual expenses	\$	872,946	\$	-	\$ 872,946
b.	Total net other income or expenses (including interest paid to or received from plans)		-		-	-
C.	Net gain (loss) from operations		872,946		-	872,946
d.	Total claim payment volume		405,934		-	405,934
					2017	
				Uni	nsured	
			ASO Jninsured Plans	Uni Po of P	_	Total ASO
a.	Net reimbursement for administrative expenses (including administrative fees) in excess of actual expenses	\$	Jninsured	Uni Po of P	nsured ortion Partially	\$ 
-	expenses (including administrative		Jninsured Plans	Uni Po of F Insur	nsured ortion Partially	\$ ASO
b.	expenses (including administrative fees) in excess of actual expenses  Total net other income or expenses (including interest paid to or received		Jninsured Plans	Uni Po of F Insur	nsured ortion Partially	\$ ASO

**B.** The Company has no operations from Administrative Services Contracts.

### C. Medicare or Other Similarly Structured Cost Based Reimbursement Contract

The Medicare Part D program is a partially insured plan. The Company recorded a payable in liability for amounts held under uninsured plans in the statutory basis statements of admitted assets, liabilities, and capital and surplus of \$26,778,756 and \$5,628,320 as of March 31, 2018 and December 31, 2017, respectively, for cost reimbursement under the Medicare Part D program for the catastrophic reinsurance and low-income member cost-sharing subsidies. The Company also recorded a receivable in amounts receivable relating to uninsured plans in the statutory basis statements of admitted assets, liabilities, and capital and surplus of \$2,195,674 at December 31, 2017 for the cost reimbursement under the Medicare Part D program for the low-income member cost-sharing subsidies. The Company also recorded a payable of \$7,391,919 and \$7,369,122 as of March 31, 2018 and December 31, 2017, respectively, for the Medicare Part D Coverage Gap Discount Program in liability for amounts held under uninsured plans in the statutory basis statements of admitted assets, liabilities, and capital and surplus.

The Company participates in administering the payments for TennCare's pharmaceutical benefit manager. There is no risk to the Company as a result of these transactions. The Company recorded a premium tax receivable from TennCare of \$5,362,222 and \$5,210,393 and a corresponding premium tax payable of \$5,362,222 and \$5,210,393 as of March 31, 2018 and December 31, 2017, respectively, which is included in amounts receivable relating to uninsured plans and general expenses due or accrued, respectively, in the statutory basis statements of admitted assets, liabilities, and capital and surplus.

Effective July 1, 2017, TennCare has elected to administer enhanced rate payments for the Emergency Medical Services ("EMS") and Patient Centered Medical Home ("PCMH") programs through non-risk reconciled payments. EMS is calculated on a fee-for-service basis by TennCare. For PCMH, the acute benefits are included in TennCare's capitation rate. The state-directed PCMH enhanced payments are reimbursed outside of the monthly capitation rates. The Company subsequently remits payment at agreed upon intervals based on a detailed listing provided by TennCare. There is no risk to the Company as any excess or shortfall is 100% remitted or received back from the state. There is a receivable of \$2,371,546 and \$8,479,330 and a payable of \$0 and \$2,337,189 as of March 31, 2018 and December 31, 2017, respectively, outstanding related to the enhanced rate payments in amounts receivable relating to uninsured plans and amounts payable relating to uninsured plans in the statutory basis statements of admitted assets, liabilities, and capital and surplus.

The State of Iowa, Department of Huma Services ("IA DHS") has elected to administer enhanced rate payments to the Graduate Medical Education Program and the University of Iowa Health Care Physician Supplemental Program through non-risk reconciled payments. The IA DHS capitation rate is inclusive of the enhanced rate and the Company subsequently remits payment at agreed upon intervals to the Graduated Medical Education Program and the University of Iowa based on a detailed listing provided by the IA DHS. There is no risk to the Company as any excess or shortfall is 100% remitted or received back from the state. As of March 31, 2018 and December 31, 2017, there are no amounts outstanding related to the enhanced rate payments in amounts receivable related to uninsured plans in the statutory basis statements of admitted assets, liabilities, and capital and surplus.

# 19. DIRECT PREMIUM WRITTEN/PRODUCED BY MANAGING GENERAL AGENTS/THIRD-PARTY ADMINISTRATORS

No significant change.

### 20. FAIR VALUE MEASUREMENT

The NAIC SAP defines fair value, establishes a framework for measuring fair value, and outlines the disclosure requirements related to fair value measurements. The fair value hierarchy is as follows:

Level 1 — Quoted (unadjusted) prices for identical assets in active markets.

Level 2 — Other observable inputs, either directly or indirectly, including:

- Quoted prices for similar assets in active markets;
- Quoted prices for identical or similar assets in nonactive markets (few transactions, limited information, noncurrent prices, high variability over time, etc.);
- Inputs other than quoted prices that are observable for the asset (interest rates, yield curves, volatilities, default rates, etc.);
- Inputs that are derived principally from or corroborated by other observable market data.

Level 3 — Unobservable inputs that cannot be corroborated by observable market data.

The estimated fair values of bonds and short-term investments are based on quoted market prices, where available. The Company obtains one price for each security primarily from a third-party pricing service ("pricing service"), which generally uses quoted prices or other observable inputs for the determination of fair value. The pricing service normally derives the security prices through recently reported trades for identical or similar securities, making adjustments through the reporting date based upon available observable market information. For securities not actively traded, the pricing service may use quoted market prices of comparable instruments or discounted cash flow analyses, incorporating inputs that are currently observable in the markets for similar securities. Inputs that are often used in the valuation methodologies include, but are not limited to, non-binding broker quotes, benchmark yields, credit spreads, default rates and prepayment speeds. As the Company is responsible for the determination of fair value, it performs quarterly analyses on the prices received from the pricing service to determine whether the prices are reasonable estimates of fair value. Specifically, the Company compares the prices received from the pricing service to a secondary pricing source; prices reported by its custodian, its investment consultant and third-party investment advisors. Additionally, the Company compares changes in the reported market values and returns to relevant market indices to test the reasonableness of the reported prices. The Company's internal price verification procedures and review of fair value methodology documentation provided by independent pricing services have not historically resulted in an adjustment in the prices obtained from the pricing service.

In instances in which the inputs used to measure fair value fall into different levels of the fair value hierarchy, the fair value measurement has been determined based on the lowest-level input that is significant to the fair value measurement in its entirety. The Company's assessment of the significance of a particular item to the fair value measurement in its entirety requires judgment, including the consideration of inputs specific to the asset or liability.

#### A. Fair Value

### (1) Fair Value Measurements at Reporting Date

The following tables present information about the Company's financial assets that are measured and reported at fair value at March 31, 2018 in the statutory basis statements of admitted assets, liabilities, and capital and surplus according to the valuation techniques the Company used to determine their fair values:

			March 31,	2018	
Description for Each Class of Asset or Liability	(Level 1)	(Level 2)	(Level 3)	Total	Net Asset Value (NAV) Included in Level 2
a. Assets at fair value:     Perpetual preferred stock:     Industrial and misc     Parent, subsidiaries, and affiliates	\$ - 	\$ - 	\$ - 	\$ - 	\$ - 
Total perpetual preferred stocks	<u> </u>				
Bonds: U.S. governments Industrial and misc Hybrid securities Parent, subsidiaries, and affiliates	- - -	1,011,431 - -	- - - -	- 1,011,431 - -	- - -
Total bonds		1,011,431		1,011,431	
Common stock: Industrial and misc Parent, subsidiaries, and affiliates	- 	<del>-</del>	<u>-</u>	- -	<u>-</u>
Total common stock				<u> </u>	
Derivative assets: Interest rate contracts Foreign exchange contracts Credit contracts Commodity futures contracts Commodity forward contracts	- - - -	- - - - -	- - - -	- - - -	- - - -
Total derivatives	-	-	-	-	-
Separate account assets					
Total assets at fair value	<u>\$ - </u>	\$ 1,011,431	<u>\$ - </u>	\$ 1,011,431	\$ -
<ul><li>b. Liabilities at fair value:</li><li>Derivative liabilities</li></ul>	<u>\$ -</u>	\$ -	<u>\$ -</u>	\$ -	\$ -
Total liabilities at fair value	<u>\$ -</u>	<u> -                                     </u>	<u>\$ - </u>	<u> </u>	\$ -

The Company does not have financial assets measured and reported at fair value at December 31, 2017.

The Company considers its investments in LIHTC investments and as a Level 3 investment even though no market valuation was required as of March 31, 2018 and December 31, 2017. As a result, these investments are excluded from being presented as a Level 3 security in the fair value hierarchy table above. As there is no readily available market, these securities are recorded at book/adjusted carrying value and considered held to maturity as they will not be sold.

There were no transfers between Levels 1 and 2 during the three months ended March 31, 2018 and the year ended December 31, 2017.

(2) The Company does not have any financial assets with a fair value hierarchy of Level 3 that were measured and reported at fair value for the three months ended March 31, 2018 and the year ended December 31, 2017.

The Company does consider its investments in LIHTC investments as a Level 3 investment as there is no readily available market. As a result, these investments are recorded and reported at book/adjusted carrying value of \$13,191,826 and \$13,660,076 as of March 31, 2018 and December 31, 2017, respectively.

(3) Transfers between fair value hierarchy levels, if any, are recorded as of the beginning of the reporting period in which the transfer occurs. There were no transfers between Levels 1, 2 or 3 of any financial assets or liabilities during the three months ended March 31, 2018 and the year ended December 31, 2017.

Investments — Fair values of debt securities are based on quoted market prices, where available. The Company obtains one price for each security primarily from a pricing service, which generally uses quoted prices or other observable inputs for the determination of fair value. The pricing service normally derives the security prices through recently reported trades for identical or similar securities, and, if necessary, makes adjustments through the reporting date based upon available observable market information. For securities not actively traded, the pricing service may use quoted market prices of comparable instruments or discounted cash flow analyses, incorporating inputs that are currently observable in the markets for similar securities. Inputs that are often used in the valuation methodologies include, but are not limited to, benchmark yields, credit spreads, default rates, prepayment speeds and non-binding broker quotes. As the Company is responsible for the determination of fair value, it performs quarterly analyses on the prices received from the pricing service to determine whether the prices are reasonable estimates of fair value. Specifically, the Company compares the prices received from the pricing service to prices reported by a secondary pricing source, such as its custodian, its investment consultant and third-party investment advisors. Additionally, the Company compares changes in the reported market values and returns to relevant market indices to test the reasonableness of the reported prices. The Company's internal price verification procedures and reviews of fair value methodology documentation provided by independent pricing services have not historically resulted in adjustment in the prices obtained from the pricing service.

**LIHTC Investments** — The Company does consider its investments in LIHTC investments as a Level 3 investment even though no market valuation adjustment was required as of March 31, 2018 and December 31, 2017. As a result, these investments are excluded from being presented as a level 3 security in the financial hierarchy table above. Since there is no readily available market, these securities are recorded and reported at book/adjusted carrying value and considered held to maturity as they will not be sold. Should any contractual breakage occur that jeopardizes the ability to receive the tax credits associated with these securities, impairments will be recognized. As of March 31, 2018, all of these investments are performing in accordance with their original contract terms.

- (5) The Company has no derivative assets and liabilities to disclose.
- **B.** Fair Value Combination Not applicable.

### C. Aggregate Fair Value Hierarchy

The aggregate fair value by hierarchy of all financial instruments as of March 31, 2018 and December 31, 2017, is presented in the table below:

				March 31, 2018			
Types of Financial Investment	Aggregate Fair Value	Admitted Assets	(Level 1)	(Level 2)	(Level 3)	Not Practicable (Carrying Value)	Net Asset Value (NAV) Included In Level 2
U.S. government and agency securities State and agency municipal securities City and county municipal securities Corporate debt securities (includes commercial paper) Other invested assets	\$ 170,215,335 110,920,395 95,424,612 212,823,478 13,191,826	\$ 174,666,201 111,660,919 96,155,766 215,273,079 13,191,826	\$ 110,005,704 - - - 3,581,673	\$ 60,209,631 110,920,395 95,424,612 209,241,805	\$ - - - 13,191,826	\$ - - - -	\$ - - - -
Total bonds, short-term investments, and other invested assets	\$ 602,575,646	\$ 610,947,791	\$ 113,587,377	\$ 475,796,443	\$ 13,191,826	\$ -	\$ -
				, compet 01, 2011		Not	
Types of Financial Investment	Aggregate Fair Value	Admitted Assets	(Level 1)	(Level 2)	(Level 3)	Practicable (Carrying Value)	Net Asset Value (NAV) Included In Level 2
··			(Level 1) \$ 118,169,861 - - 3,745,220	(Level 2) \$ 63,533,771 108,563,468 97,870,424 208,954,251	(Lev el 3) \$ 13,660,076	(Carrying	(NAV) Included

Included as Level 1 in U.S. government and agency securities in the fair value hierarchy tables above are U.S. Treasury securities of \$110,005,704 and \$118,169,861 as of March 31, 2018 and December 31, 2017, respectively.

Included as Level 2 in corporate debt securities in the fair value hierarchy tables above are commercial paper investments of \$1,591,970 and \$743,711 as of March 31, 2018 and December 31, 2017, respectively. The commercial paper investments reflected in the tables above are included in short-term investments in the statutory basis statements of admitted assets, liabilities, and capital and surplus.

**D. Not Practicable to Estimate Fair Value** — Not applicable.

### 21. OTHER ITEMS

The Company recorded receivables related to retroactive policies and estimated withholds of \$53,179,727 and \$4,289,563 as of December 31, 2017 for the TennCare Medicaid and CHOICES products, respectively. As of March 31, 2018, the Company has collected \$55,790,795 and \$2,875,653 related to retroactive policies and estimated withholds related to these prior year balances for Medicaid and CHOICES, respectively. Currently, there are no accruals for TennCare retroactive receivables and estimated withholds for Medicaid and CHOICES remaining for the prior year. These amounts are included in uncollected premiums and accrued retrospective premiums and contracts subject to redetermination in the statutory basis financial statements as of March 31, 2018 and December 31, 2017.

The Company has recorded payables for estimated recoupments of \$12,746,205 for TennCare Medicaid and CHOICES, net as of December 31, 2017. As of March 31, 2018, no amounts have been recouped related to these prior year balances for Medicaid and CHOICES, net. Currently, there is \$13,344,500 estimated recoupments for Medicaid and CHOICES, net, remaining for the prior year. These amounts are included in aggregate health policy reserves in the statutory basis financial statements as of March 31, 2018 and December 31, 2017.

The Company continues to refine the estimated recoupments on the CHOICES product. The impact of further refining the estimates due to updated information and additional history with the CHOICES product could result in adjustments to the amounts previously reported as net premium income. However, the Company is unable to accurately estimate the financial impact of the change at this time and any change would be reflected in operating results in the period in which the change in the estimate is identified.

A-H. No significant change.

### 22. EVENTS SUBSEQUENT

No significant change.

### 23. REINSURANCE

**A-D.** No significant change.

### 24. RETROSPECTIVELY RATED CONTRACTS AND CONTRACTS SUBJECT TO REDETERMINATION

A-B. No significant change.

**C.** Pursuant to the ACA, the Company's commercial business is subject to retrospectively rated features based on the actual medical loss ratios experienced on the commercial lines of business. The formula is calculated pursuant to the ACA guidance. The total amount of direct premiums written for the commercial lines of business subject to the retrospectively rated features was \$34,047,716 and \$132,895,017, representing 2.3% and 3.2% of total direct premiums written as of March 31, 2018 and December 31, 2017, respectively.

Pursuant to the ACA, the Company's Medicare business, including the Dual Special Needs Plan ("DSNP") and, effective January 1, 2018, Fully Integrated Dual Eligible Special Needs Plan ("FIDE-SNP"), is subject to retrospectively rated features based on the actual medical loss ratios experienced on the Medicare line of business. The formula is calculated pursuant to the ACA guidance. The total amount of direct premiums written for the Medicare line of business subject to the retrospectively rated features was \$215,603,874 and \$786,039,250, representing 14.6% and 19.2% of total direct premiums written as of March 31, 2018 and December 31, 2017, respectively.

The Company has Medicare Part D risk-corridor amounts from CMS which are subject to a retrospectively rated feature related to Part D premiums. The Company has estimated accrued retrospective premiums related to certain Part D premiums based on guidelines determined by CMS. The formula is tiered and based on the bid medical loss ratio. The amount of Medicare Part D direct premiums written subject to the retrospectively rated feature was \$11,013,558 and \$52,135,547 representing, 0.7% and 1.3% of total direct premiums written as of March 31, 2018 and December 31, 2017, respectively.

The Company has risk-adjustment amounts from CMS which are subject to a redetermination feature related to Medicare, including DSNP and, effective January 1, 2018, FIDE-SNP premiums. The Company has estimated premium adjustments for changes to each member's health scores based on guidelines determined by CMS. The total amount of Medicare direct premiums written for which a portion is subject to the redetermination feature was \$215,603,874 and \$786,039,250 representing, 14.6% and 19.2% of total direct premiums written as of March 31, 2018 and December 31, 2017, respectively.

During 2018 and 2017, the Company contracted with the federal government through the Office of Personnel Management to administer the Federal Employees Health Benefit Program. The Company is subject to rate adjustments through audits by the Office of Personnel Management. The amount of direct premiums written subject to these redetermination features was \$4,536,496 and \$16,235,852,

representing 0.3% and 0.4% of total direct premiums written as of March 31, 2018 and December 31, 2017, respectively.

CMS has released the final Medicaid Managed Care Rule which is subject to each State's administration elections. This rule is the first major update to the Medicaid Managed Care regulations in more than a decade. Many items including a minimum loss ratio requirement were implemented for contracts with an effective date starting on or after July 1, 2017 while other elements of the regulation will be implemented over the following decade. Pursuant to the regulations, for contracts effective on or after July 1, 2017 premiums associated with the Company's Medicaid line of business is subject to retrospectively rated features based on the actual medical loss ratios experienced on this product. The calculation is pursuant to the Medicaid Managed Care guidance. The total amount of direct premiums written for the Medicaid line of business for which a portion is subject to the retrospectively rated features was \$1,208,494,893 and \$716,014,891, representing 81.8% and 17.5% of total direct premiums written as of March 31, 2018 and December 31, 2017, respectively.

The Company records risk adjusted rates and withhold adjustments related to TennCare. The amount of direct premiums written related to these redetermination features was \$509,871,490 and \$1,933,871,987 representing 34.5% and 47.3% of total direct premiums written as of March 31, 2018 and December 31, 2017, respectively.

The Company records risk adjusted rates and withhold adjustments related to IA DHS. The amount of direct premiums written related to these redetermination features was \$698,623,403 and \$1,182,348,507, representing 47.3% and 28.9% of total direct premiums written as of March 31, 2018 and December 31, 2017, respectively.

Effective July 1, 2017, the Company has a contract with the State of Iowa to provide Home Based Habilitation services to eligible members that includes a redetermination feature. The amount of direct premiums written subject to the redetermination feature was \$32,094,758 and \$15,609,251, representing 2.2% and 0.4% of total direct premiums written as of March 31, 2018 and December 31, 2017, respectively.

**D.** The Company is required to maintain specific minimum loss ratios on the comprehensive commercial and Medicare lines of business.

The following table discloses the minimum medical loss ratio rebate liability for the comprehensive commercial and Medicare lines of business which is included in aggregate health policy reserves in the statutory basis statements of admitted assets, liabilities, and capital and surplus for the three months ended March 31, 2018 and the year ended December 31, 2017:

	Indi	1 vidual	Small Group Employer	3 Large Group mployer	Other Categories with Rebates	5 Total
Prior reporting year:						
(1) Medical loss ratio rebates incurred	\$	-	\$ 1,608,387	\$ (5,259)	\$ 47,167,209	\$ 48,770,337
(2) Medical loss ratio rebates paid		-	-	107,534	-	107,534
(3) Medical loss rebates unpaid		-	1,608,387	-	57,759,520	59,367,907
(4) Plus reinsurance assumed amounts	X	XΧ	XXX	XXX	XXX	-
(5) Less reinsurance ceded amounts	X	XX	XXX	XXX	XXX	-
(6) Rebates unpaid net of reinsurance	×	ΧX	XXX	XXX	XXX	59,367,907
Current reporting year-to-date:						
(7) Medical loss ratio rebates incurred	\$	-	\$ (30,107)	\$ -	\$ 5,542,449	5,512,342
(8) Medical loss ratio rebates paid		-	-	-	-	-
(9) Medical loss rebates unpaid		-	1,578,280	-	63,301,968	64,880,248
(10) Plus reinsurance assumed amounts	X	XX	XXX	XXX	XXX	-
(11) Less reinsurance ceded amounts	×	XΧ	XXX	XXX	XXX	-
(12) Rebates unpaid net of reinsurance	X	ΧX	XXX	XXX	XXX	64,880,248

Pursuant to the Medicaid Managed Care Rule, based on the State's election the Company may be required to maintain specific minimum loss ratios on the Medicaid line of business. The Company has no amounts accrued for Medicaid minimum loss ratio rebates as of March 31, 2018 and December 31, 2017, respectively.

### E. Risk-Sharing Provisions of the Affordable Care Act

(1) The Company has accident and health insurance premiums in 2018 and 2017 subject to the risksharing provisions of the ACA.

The ACA imposed fees and premium stabilization provisions on health insurance issuers offering comprehensive commercial health insurance. The three premium stabilization programs are commonly referred to as the 3Rs – risk adjustment, reinsurance, and risk corridors.

**Risk Adjustment** – The permanent risk adjustment program, designed to mitigate the potential impact of adverse selection and provide stability for health insurance issuers, applies to all nongrandfathered plans not subject to transitional relief in the individual and small group markets both inside and outside of the insurance exchanges. Premium adjustments pursuant to the risk adjustment program are accounted for as premium subject to redetermination and user fees are accounted for as assessments.

**Reinsurance –** The transitional reinsurance program was designed to protect issuers in the individual market from an expected increase in large claims due to the elimination of preexisting condition limitations. The transitional reinsurance program was effective from 2014 through 2016 and applied to all issuers of major medical commercial products and third party administrators. Contributions attributable to enrollees in ACA compliant individual plans, including program administrative costs, were accounted for as ceded premium and payments received were accounted for as ceded benefit recoveries. The portion of the individual contributions earmarked for the U.S. Treasury was accounted for as an assessment. Contributions made for enrollees in fully insured plans other than ACA compliant individual plans, including program administrative costs and payments to the U.S. Treasury, were treated as assessments.

**Risk Corridors** – The temporary risk corridors program, designed to provide some aggregate protection against variability for issuers in the individual and small group markets during the period 2014 through 2016, applied to Qualified Health Plans in the individual and small group markets both inside and outside of the insurance exchanges. Premium adjustments pursuant to the risk corridors program were accounted for as premium adjustments for retrospectively rated contracts.

(2) The following table presents the current year impact of risk-sharing provisions of the ACA on assets, liabilities and operations.

a. Permanent ACA Risk Adjustment Program	Ma	rch 31, 2018
<u>Assets</u>		
Premium adjustments receivable due to ACA Risk Adjustment (including high risk pool payments)	\$	65,014
<u>Liabilities</u>		
Risk adjustment user fees payable for ACA Risk Adjustment		11,713
3. Premium adjustments payable due to ACA Risk Adjustment (including high risk pool premium)		3,376,105
Operations (Revenue & Expense)		
4. Reported as revenue in premium for accident and health contracts (written/collected) due to ACA Risk Adjustment  5. Reported in the standard forms and accident and health contracts (written/collected) due to ACA risk adjustment.		(1,293,151)
<ol><li>Reported in expenses as ACA risk adjustment user fees (incurred/paid)</li></ol>		3,454
b. Transitional ACA Reinsurance Program		
<u>Assets</u>		
1. Amounts recoverable for claims paid due to ACA Reinsurance	\$	-
2. Amounts recoverable for claims unpaid due to ACA Reinsurance (Contra Liability)		-
<ol><li>Amounts receivable relating to uninsured plans for contributions for ACA Reinsurance</li></ol>		-
<u>Liabilities</u>		
<ol> <li>Liabilities for contributions payable due to ACA Reinsurance</li> <li>not reported as ceded premium</li> </ol>		-
5. Ceded reinsurance premiums payable due to ACA Reinsurance		-
<ol><li>Liability for amounts held under uninsured plans contributions for ACA Reinsurance</li></ol>		-
Operations (Revenue & Expense)		
7. Ceded reinsurance premiums due to ACA Reinsurance		-
Reinsurance recoveries (income statement) due to ACA     reinsurance payments or expected payments		
ACA Reinsurance contributions - not reported as ceded premium		-
c. Temporary ACA Risk Corridors Program		
<u>Assets</u>		
Accrued retrospective premium due to ACA Risk Corridors	\$	-
<u>Liabilities</u>		
<ol><li>Reserve for rate credits or policy experience rating refunds due to ACA Risk Corridors</li></ol>		-
Operations (Revenue & Expense)		
<ol> <li>Effect of ACA Risk Corridors on net premium income (paid/received)</li> <li>Effect of ACA Risk Corridors on change in reserves for rate credits</li> </ol>		-

(3) The following table is a rollforward of prior year ACA risk-sharing provisions for asset and liability balances, along with reasons for adjustments to prior year balances.

					Differ	rences	Adj	ustments		Balances as of the orting Date
	on Business	ng the Prior Year Written Before of the Prior Year	Received or F Current Year Written Before of the Pr	on Business December 31 rior Year	Prior Year Accrued Less Payments (Col 1-3)	Prior Year Accrued Less Payments (Col 2-4)	Balances	To Prior Year Balances	Cumulative Balance fror Prior Years (Col 1-3+7)	Balance from Prior Years (Col 2-4+8)
	_ 1	2	3	4	5	6	7	8	9	10
B	Receivable	(Payable)	Receivable	(Payable)	Receivable	(Payable)	Receivable	(Payable) R	ef Receivable	(Payable)
a. Permanent ACA Risk Adjustment										
Program  1. Premium adjustments receivable (including										
high risk pool premium)	\$ 171.430	\$ -	\$ 21.877	\$ -	\$ 149.553	s -	\$ (84,539)	\$ - /	<u>4</u> \$ 65,0	14 \$ -
Premium adjustments (payable) (including high	ψ 17 1,100	Ψ	Ψ 21,077	Ψ	Ψ 110,000	Ψ	ψ (01,000)	· · · · ·	_, φ ου,υ	Ψ
risk pool premium)	-	(2,167,493)	-	-	-	(2,167,493)	-	(48,366) <u>E</u>	3 -	(2,215,859)
3. Subtotal ACA Permanent Risk		, , ,				,		• • • •	=	(,,,,
Adjustment Program	171,430	(2,167,493)	21,877	-	149,553	(2,167,493)	(84,539)	(48,366)	65,0	14 (2,215,859)
b. Transitional ACA Reinsurance Program										
1. Amounts recoverable for claims paid	-	-	-	-	-	-	-	- <u>(</u>	2 -	-
<ol><li>Amounts recoverable for daims</li></ol>										
unpaid (contra liability)	-	-	-	-	-	-	-	<u>]</u> -		-
<ol><li>Amounts receivable relating to</li></ol>										
uninsured plans	-	-	-	-	-	-	-	- <u>I</u>	-	-
<ol><li>Liabilities for contributions payable</li></ol>										
due to ACA Reinsurance - not										
reported as ceded premium	-	-	-	-	-	-	-		E -	-
<ol><li>Ceded reinsurance premiums payable</li></ol>	-	-	-	-	-	-	-	- <u>(</u>	<u>3</u> -	-
Liability for amounts held under										
uninsured plans	-	-	-	-	-	-	-	- <u>I</u>		-
7. Subtotal ACA Transitional Reinsurance										
Program	-	-	-	-	-	-	-	-	-	-
c. Temporary ACA Risk Corridors Program										
Accrued retrospective premium	-	-	-	-	-	-	-		! -	-
Reserve for rate credits or policy										
experience rating refunds	-	-	-	-	-	-	-	- 2	<u> </u>	-
Subtotal ACA Risk Corridors Program     Table for ACA Risk Charles Revisions	- C 474 400	- (0.407.400)	- - 04.077	-	- 440.550	- - (0.407.400)	e (0.4 500)	- (40,000)	- CE O	-
<ul> <li>d. Total for ACA Risk Sharing Provisions</li> </ul>	\$ 171,430	\$ (2,167,493)	\$ 21,877	<b>D</b> -	\$ 149,553	\$ (2,167,493)	\$ (84,539)	\$ (48,366)	\$ 65,0	14 \$ (2,215,859)

#### Explanation of Adjustments

A. The risk adjustment receivable as of March 31, 2018 was adjusted based on estimated state risk transfer factors by risk pool utilizing paid claims through December 31, 2017. The risk adjustment receivable as of December 31, 2017 utilized paid claims through October 31, 2017. The adjustment to the December receivable balance reflects the impact of the additional two months of paid claim information on the expected receivable at the legal entity, state and market level

B. The risk adjustment payable as of March 31, 2018 was adjusted based on estimated state risk transfer factors by risk pool utilizing paid claims through December 31, 2017. The risk adjustment payable as of December 31, 2017 utilized paid claims through October 31, 2017. The adjustment to the December payable balance reflects the impact of the additional two months of paid claim information on the expected payable at the legal entity, state and market level.

H. N/A I. N/A

C. N/A
D. N/A
E. N/A
F. N/A
G. N/A

J. N/A

(4) The Company does not have any risk corridor receivables or payables to present in the table below.

	Accru	od Dur	ing the P	rior	Received of	eived or Paid as of		Differences			Adjustments					Unsettled Balances as o Reporting Date			
	Year o Befor	n Busi re Dec	ness Wri ember 31 or Year	tten	the Current Year of Business Written Be December 31 of the F Year		tten Before Accrued of the Prior Less		Prior Year Accrued Less Payments (Col 2–4)		To Prior Year		To Prior Year Balances			Cumulative Balance from Prior Years (Col 1–3+7)		Cumulative Balance from Prior Years (Col 2-4+8)	
	1		2		3	4		5		6		7		8		9			10
Risk Corridors Program Year:	Recei	vable	(Payab	le)	Receivable	(Payable)		Receivable	(Pay	yable)	Rece	ivable	(Pa	yable)	Ref	Receiv	able	(Pa	yable)
a. 2014																			
Accrued retrospective premium     Reserve for rate credits or policy experience rating refunds	\$	-	\$	-	\$ -	\$ -		\$ -	\$	-	\$	-	\$	-	A B	\$	-	\$	-
b. 2015																			
Accrued retrospective premium     Reserve for rate credits or policy     experience rating refunds		-		-	-	-		-		-		-		-	C D		-		-
c. 2016																			
Accrued retrospective premium     Reserve for rate credits or policy experience rating refunds		-		-	-	-		-		-		-		-	E F		-		-
d. Total for Risk Corridors	\$	-	\$	-	\$ -	\$ -		\$ -	\$	-	\$	-	\$	-	-	\$	-	\$	

Explanation	of A	diuctm	onto
	OI A	ujusiiii	ะแร

- A. N/A
  B. N/A
  C. N/A
  D. N/A
  E. N/A
  F. N/A

(5) The Company does not have any risk corridor receivables to present in the table below.

	1		2		;	3		4	5	6
Risk Corridors Program Year:	Estimated to be Filed Amount F	d or Final iled with	Non-Accrue Amounts fo Impairment Other Reaso	r or	Amounts from		(Gros	t Balance is of Non- issions) 1-2-3)	ndmitted nount	nitted Asset (4-5)
a. 2014	\$	-	\$	-	\$	-	\$	-	\$ -	\$ -
b. 2015		-		-		-		-	-	-
c. 2016		-		-		-		-	-	
d. Total (a+b+c)	\$	-	\$	-	\$	-	\$	-	\$ -	\$ -

### 25. CHANGE IN INCURRED CLAIMS AND CLAIMS ADJUSTMENT EXPENSES

**A.** Changes in estimates related to the prior year incurred claims are included in total hospital and medical expenses in the current year in the statutory basis statements of operations. The following tables disclose paid claims, incurred claims, and the balance in the claims unpaid, accrued medical incentive pool and bonus amounts, aggregate health claim reserves, and health care receivables (excluding provider loans and advances not yet expensed) at March 31, 2018 and December 31, 2017:

	March 31, 2018					
	Current Year Incurred Claims	Prior Years Incurred Claims	Total			
Beginning of year claim reserve Paid claims—net of health care receivables* End of year claim reserve	\$ - 915,513,174 419,114,226	\$ (494,154,045) 381,222,351 78,237,286	\$ (494,154,045) 1,296,735,525 497,351,512			
Incurred claims excluding the change in health care receivables	1,334,627,400	(34,694,408)	1,299,932,992			
Beginning of year health care receivables* End of year health care receivables*	(30,991,417)	63,521,893 (37,144,029)	63,521,893 (68,135,446)			
Total incurred claims	\$ 1,303,635,983	\$ (8,316,544)	\$ 1,295,319,439			

<sup>\*</sup>Health care receivables excludes provider loans and advances not yet expensed of \$1,022,722 and \$522,450 for 2018 and 2017, respectively.

	December 31, 2017						
	Current Year Incurred Claims	Prior Years Incurred Claims	Total				
Beginning of year claim reserve Paid claims—net of health care receivables* End of year claim reserve	\$ - 2,956,923,999 483,803,046	\$ (354,064,065) 282,119,851 10,350,999	\$ (354,064,065) 3,239,043,850 494,154,045				
Incurred claims excluding the change in health care receivables	3,440,727,045	(61,593,215)	3,379,133,830				
Beginning of year health care receivables* End of year health care receivables*	(52,264,520)	64,884,586 (11,257,373)	64,884,586 (63,521,893)				
Total incurred claims	\$ 3,388,462,525	\$ (7,966,002)	\$ 3,380,496,523				

<sup>\*</sup>Health care receivables excludes provider loans and advances not yet expensed of \$522,450 and \$87,816 for 2017 and 2016, respectively.

The liability for claims unpaid, accrued medical incentive pool and bonus amounts, and aggregate health claim reserves, net of health care receivables (excluding provider loans and advances not yet expensed) as of December 31, 2017 was \$430,632,152. As of March 31, 2018, \$381,222,351 has been paid for incurred claims attributable to insured events of prior years. Reserves remaining for prior years, net of healthcare receivables (excluding provider loans and advances not yet expensed) are now \$41,093,257, as a result of re-estimation of unpaid claims. Therefore, there has been \$8,316,544 favorable prior year development since December 31, 2017 to March 31, 2018. The primary drivers consist of favorable development as a result of a change in the provision for adverse deviations in experience of \$16,337,969 and favorable development of \$1,683,050 in provider settlements, partially offset by unfavorable development of \$9,509,210 in retroactivity for inpatient, outpatient, physician, and pharmacy claims. At December 31, 2017, the Company recorded \$7,966,002 of favorable development as a result of a change in the provision for adverse deviations in experience of \$15,248,919 and favorable development of \$1,825,694 in risk share activity, partially offset by unfavorable development of \$5,339,053 in retroactivity for inpatient, outpatient, physician, and pharmacy claims, \$1,644,024 in other claim related payments, \$729,393 in provider settlements, and \$662,520 in extended benefits. Original estimates are increased or decreased, as additional information becomes known regarding individual claims, including the medical loss ratio rebate accruals. Included in this development is the impact related to retrospectively rated policies, which also has a corresponding impact on medical loss ratio rebates. As a result of the prior year effects, on a regular basis, the Company adjusts revenue and the corresponding liability and/or receivable related to retrospectively rated policies and the impact of the change is included as a component of change in reserve for rate credits in the statutory basis statements of operations.

The Company incurred claims adjustment expenses ("CAE") of \$69,089,715 and \$206,405,994 for the three months ended March 31, 2018 and the year ended December 31, 2017, respectively. These costs are included in the management service fees paid by the Company to UHS as a part of the Agreement. The following table discloses paid CAE, incurred CAE, and the balance in unpaid CAE for the three months ended March 31, 2018 and the year ended December 31, 2017:

		arch 31, 2018	December 31, 201		
Total claims adjustment expenses Less: current year unpaid claims adjustment expenses Add: prior year unpaid claims adjustment expenses	\$	69,089,715 (6,595,419) 5,751,315	\$	206,405,994 (5,751,315) 4,881,947	
Total claims adjustment expenses paid	\$	68,245,611	\$	205,536,626	

**B.** The Company did not make any significant changes in methodologies and assumptions used in the calculation of the liability for claims unpaid and unpaid CAE in 2018.

### 26. INTERCOMPANY POOLING ARRANGEMENTS

A-G. No significant change.

### 27. STRUCTURED SETTLEMENTS

A-B. No significant change.

### 28. HEALTH CARE RECEIVABLES

**A.** Pharmacy rebates receivable are recorded when reasonably estimated or billed by the affiliated pharmaceutical benefit manager in accordance with pharmaceutical rebate contract provisions. Information used to support rebates billed to the manufacturer is based on utilization information gathered by the pharmaceutical benefit manager and adjusted for significant changes in pharmaceutical contract provisions.

The Company evaluates admissibility of all pharmacy rebates receivable based on the administration of each underlying pharmaceutical benefit management agreement. The Company has non-admitted and excluded all pharmacy rebates receivable that do not meet the admissibility criteria of Statement of Statutory Accounting Principles No. 84, *Certain Health Care Receivables and Receivables under Government Insured Plans* ("SSAP No. 84") from the statutory basis statements of admitted assets, liabilities, and capital and surplus.

For each pharmaceutical management agreement for which a portion of the total pharmacy rebates receivable can be admitted based on the admissibility criteria of SSAP No. 84, the pharmacy rebate transaction history is summarized as follows:

Quarter	Estimated Pharmacy Rebates as Reported on Financial Statements	Pharmacy Rebates as Billed or Otherwise Confirmed	Actual Rebates Received within 90 Days of Billing	Actual Rebates Received within 91 to 180 Days of Billing	Actual Rebates Received More than 180 Days After Billing
3/31/2018	\$ 28,545,912	\$ -	\$ -	\$ -	\$ -
12/31/2017	26,884,495	27,205,224	15,812,123	-	-
9/30/2017	26,124,867	26,003,533	20,962,405	3,613,652	-
6/30/2017	25,085,770	25,408,141	19,395,515	4,966,952	698,128
3/31/2017	23,357,945	23,493,426	11,839,880	8,671,925	2,685,199
12/31/2016	23,034,509	22,880,665	17,876,710	3,692,915	1,192,082
9/30/2016	22,920,004	22,607,307	17,086,082	4,382,275	1,034,712
6/30/2016	22,719,099	22,200,087	17,797,082	3,711,820	580,798
3/31/2016	20,749,065	20,526,696	15,888,877	4,142,836	361,566
12/31/2015	31,541,036	31,533,210	27,280,096	3,977,261	118,167
9/30/2015	31,024,670	30,794,143	25,980,021	2,117,584	2,653,958
6/30/2015	28,470,991	28,480,003	23,346,598	3,846,386	1,250,611

Of the amount reported as health care receivables, \$39,937,346 and \$37,703,028 relates to pharmacy rebates receivable as of March 31, 2018 and December 31, 2017, respectively. This increase is primarily due to increased membership along with the change in generic/name brand mix. The Company also reported \$6,994,851 and \$5,934,726 of claim overpayments due from providers at March 31, 2018 and December 31, 2017, respectively, that were determined to be admissible.

**B.** No significant change.

### 29. PARTICIPATING POLICIES

No significant change.

### 30. PREMIUM DEFICIENCY RESERVES

The following table summarizes the Company's premium deficiency reserves as of March 31, 2018 and December 31, 2017:

	M	arch 31, 2018
1. Liability carried for premium deficiency reserves	\$	25,811,000
2. Date of the most recent evaluation of this liability		3/31/2018
3. Was anticipated investment income utilized in this calculation?	Yes	X No .
	Dec	ember 31, 2017
1. Liability carried for premium deficiency reserves	\$	43,862,000
2. Date of the most recent evaluation of this liability		12/31/2017
3. Was anticipated investment income utilized in this calculation?	Yes	X No

Premium deficiency reserves are included in aggregate health policy reserves in the statutory basis statements of admitted assets, liabilities and capital and surplus.

## 31. ANTICIPATED SALVAGE AND SUBROGATION

No significant change.

## **GENERAL INTERROGATORIES**

## **PART 1 - COMMON INTERROGATORIES**

### **GENERAL**

	Affiliate Name Location (City, State) FRB OCC FDIC Optum Bank, Inc. Salt Lake City, UT	NO							
	1         2         3         4         5           Affiliate Name         Location (City, State)         FRB         OCC         FDIC	6 SEC							
8.4	If response to 8.3 is yes, please provide below the names and location (city and state of the main office) of any affiliates regulated by a federal regulatory services agency [i.e. the Federal Reserve Board (FRB), the Office of the Comptroller of the Currency (OCC), the Federal Deposit Insurance Corporation (FDIC) and the Securities Exchange Commission (SEC)] and identify the affiliate's primary federal regulator.								
8.3	Is the company affiliated with one or more banks, thrifts or securities firms?	Yes [ X ] No [ ]							
8.2	If response to 8.1 is yes, please identify the name of the bank holding company.								
8.1 Is the company a subsidiary of a bank holding company regulated by the Federal Reserve Board?									
7.2	If yes, give full information:								
7.1	7.1 Has this reporting entity had any Certificates of Authority, licenses or registrations (including corporate registration, if applicable) suspended or revoked by any governmental entity during the reporting period?								
6.6 Have all of the recommendations within the latest financial examination report been complied with?									
6.4 6.5	By what department or departments?  Illinois Department of Insurance  Have all financial statement adjustments within the latest financial examination report been accounted for in a subsequent financial statement filed with Departments?  Yes [	] No [ ] N/A [ X							
6.3	State as of what date the latest financial examination report became available to other states or the public from either the state of domicile or the reporting entity. This is the release date or completion date of the examination report and not the date of the examination (balance sheet date).	09/23/2013							
6.2	State the as of date that the latest financial examination report became available from either the state of domicile or the reporting entity. This date should be the date of the examined balance sheet and not the date the report was completed or released.	12/31/2011							
6.1	State as of what date the latest financial examination of the reporting entity was made or is being made.	12/31/2016							
5.	If the reporting entity is subject to a management agreement, including third-party administrator(s), managing general agent(s), attorney-in-fact, or similar agreement, have there been any significant changes regarding the terms of the agreement or principals involved?	] No [ X ] N/A [							
	1 2 3 Name of Entity NAIC Company Code State of Domicile								
4.2	If yes, provide the name of the entity, NAIC Company Code, and state of domicile (use two letter state abbreviation) for any entity that has ceased to exist as a result of the merger or consolidation.								
4.1	Has the reporting entity been a party to a merger or consolidation during the period covered by this statement?	Yes [ ] No [ X ]							
3.5	If the response to 3.4 is yes, provide the CIK (Central Index Key) code issued by the SEC for the entity/group.	0000731766							
3.4	Is the reporting entity publicly traded or a member of a publicly traded group?	Yes [ X ] No [ ]							
	March 31, 2018: IRX Financing I LLC a Delaware limited liability company, merged with and into OptumRx Administrative Services, LLC.								
	March 31, 2018: Collaborative Care Holdings, LLC, a Delaware limited liability company, acquired 100% of the ownership interests in the following entities: Reliant MSO LLC, a Delaware limited liability company and Massachusetts Assurance Co., Ltd., a Cayman Islands company.								
	existence into the Cayman Islands as Health Net Services (Cayman) PIC, a Cayman Islands Exempted Company.  March 30, 2018: Specialty Benefits, LLC, a Delaware limited liability company, acquired 100% of the ownership interest in Ear Professionals International Corporation, a Delaware corporation.								
	February 9, 2018: UnitedHealth Group International Finance (Ireland) Unlimited Company, an Irish company was incorporated.  March 29, 2018: Health Net Services (Bermuda) Ltd, a Bermuda corporation, discontinued its existence in Bermuda and continued its								
3.3	If the response to 3.2 is yes, provide a brief description of those changes.  January 31, 2018: Bordeaux Holding SpA, a Chile company, acquired 95.9% of Banmédica S.A., a Chile company. See Schedule Y Part 1 and 1A for subsidiary information.								
	Have there been any substantial changes in the organizational chart since the prior quarter end?	Yes [ X ] No [ ]							
	is an insurer?								
3.1	Is the reporting entity a member of an Insurance Holding Company System consisting of two or more affiliated persons, one or more of which	Yes [ X ] No [ ]							
2.2	reporting entity?	ies [ ] NO [ X ]							
2.1	Has any change been made during the year of this statement in the charter, by-laws, articles of incorporation, or deed of settlement of the	Yes [ ] No [ X ]							
1.2	Domicile, as required by the Model Act?  If yes, has the report been filed with the domiciliary state?	Yes [ ] No [ X ] Yes [ ] No [ ]							
1.1	Did the reporting entity experience any material transactions requiring the filing of Disclosure of Material Transactions with the State of	I V 1 oN I 1 ooV							

## **GENERAL INTERROGATORIES**

9.1	Are the senior officers (principal executive officer, principal financial officer, principal accounting officer or controll similar functions) of the reporting entity subject to a code of ethics, which includes the following standards?			Yes [	X ] No	[ ]	
	<ul> <li>(a) Honest and ethical conduct, including the ethical handling of actual or apparent conflicts of interest between p relationships;</li> </ul>	ersonal and	professional				
	(b) Full, fair, accurate, timely and understandable disclosure in the periodic reports required to be filed by the report	ortina entity:					
	(c) Compliance with applicable governmental laws, rules and regulations;	,,					
	(d) The prompt internal reporting of violations to an appropriate person or persons identified in the code; and						
	(e) Accountability for adherence to the code.						
9.11	If the response to 9.1 is No, please explain:						
9.2	Has the code of ethics for senior managers been amended?			Yes [	] No	[ X ]	
9.21	If the response to 9.2 is Yes, provide information related to amendment(s).						
9.3	Have any provisions of the code of ethics been waived for any of the specified officers?			Yes [	1 No	[ X ]	
9.31	If the response to 9.3 is Yes, provide the nature of any waiver(s).						
	FINANCIAL						
10.1	Does the reporting entity report any amounts due from parent, subsidiaries or affiliates on Page 2 of this statemen	nt?		Yes [	] No	[ X ]	
10.2	If yes, indicate any amounts receivable from parent included in the Page 2 amount:			\$		0	
	INVESTMENT						
11.1	Were any of the stocks, bonds, or other assets of the reporting entity loaned, placed under option agreement, or or						
11.2	use by another person? (Exclude securities under securities lending agreements.)			Yes [	] No	[ X ]	
12.	Amount of real estate and mortgages held in other invested assets in Schedule BA:			œ.		0	
13.	Amount of real estate and mortgages held in short-term investments:						
14.1							
	If yes, please complete the following:			100 [	1 110	[ \ ]	
		Deia	1	,	2		
			r Year-End k/Adjusted		Current Q Book/Adji		
		Car	vina Valuo		Carrying \		
14.21	Bonds	\$	0				)
14.22	Preferred Stock	\$	0				
14.23	Common Stock	\$	0	\$			)
	Short-Term Investments			\$			)
	Mortgage Loans on Real Estate						
	All Other						
	Total Investment in Parent, Subsidiaries and Affiliates (Subtotal Lines 14.21 to 14.26)						
14.28	Total Investment in Parent included in Lines 14.21 to 14.26 above	\$	0	\$			1
15.1							
15.2	If yes, has a comprehensive description of the hedging program been made available to the domiciliary state? If no, attach a description with this statement.			Yes [	] No	[ ]	

## **GENERAL INTERROGATORIES**

· · · · · · · · · · · · · · · · · · ·			-			¢			
16.2 Total boo	ok adjusted/carrying value of re	einvested collatera	Il assets reported o	n Schedule	DL, Parts 1 and 2	\$			
17. Excluding items in Schedule E - Part 3 - Special Deposits, real estate, mortgage loans and investments held physically in the reporting entity's offices, vaults or safety deposit boxes, were all stocks, bonds and other securities, owned throughout the current year held pursuant to a custodial agreement with a qualified bank or trust company in accordance with Section 1, III - General Examination Considerations, F.									
Nam	1 ne of Custodian(s)			Custodi	2 an Address				
Bank of New York Mellon				ices, 1 Wall	St, 14th Floor, New York Cit				
Northern Trust		50 8							
		of the NAIC Finan	icial Condition Exa	miners Hand	lbook, provide the name,				
1 Name(s)	2 Locatio	n(s)		Comple	3 te Explanation(s)				
		ne custodian(s) ide	entified in 17.1 duri	ng the curre	nt quarter?	Yes [	] No [ X ]		
1 Old Custodian	2 New Cus	todian	3 Date of Chang	е	4 Reason				
make investment decisions o	n behalf of the reporting entity.	For assets that a	re managed intern						
Nan	1 ne of Firm or Individual		2 Affiliation						
Internally Managed	mont Inc		I						
BNY Mellon Asset Management	North America		U						
17.5097 For those firms/individ	duals listed in the table for Que	estion 17.5, do any	r firms/individuals ι			Yes	[ X ] No [ ]		
17.5098 For firms/individuals u total assets under ma	unaffiliated with the reporting e unagement aggregate to more	ntity (i.e. designate than 50% of the re	ed with a "U") listed porting entity's as:	d in the table sets?	for Question 17.5, does the	Yes	[ ] No [ X ]		
For those firms or individuals li table below.	isted in the table for 17.5 with a	an affiliation code	of "A" (affiliated) or	"U" (unaffilia	ated), provide the information fo	r the			
1	2		3		4		5 Investment Management		
Depository Number					Registered With		Agreement (IMA) Filed		
							NO		
Have all the filing requirements If no, list exceptions:	s of the Purposes and Procedu	ires Manual of the	NAIC Investment	Analysis Offi	ce been followed?	Yes	[ X ] No [ ]		
	ary to permit a full credit analys		does not exist.	h self-design	ated 5*Gl security:				
	16.1 Total fair 16.2 Total box 16.3 Total pay  Excluding items in Schedule E offices, vaults or safety depose custodial agreement with a question of Critical Function of State of S	16.1 Total fair value of reinvested collateral 16.2 Total book adjusted/carrying value of re 16.3 Total payable for securities lending rep 16.3 Total payable for securities lending rep 20 Securities in Schedule E - Part 3 - Special Deposits, re offices, vaults or safety deposit boxes, were all stocks, bonc custodial agreement with a qualified bank or trust company Outsourcing of Critical Functions, Custodial or Safekeeping For all agreements that comply with the requirements of the I Name of Custodian(s)  Bank of New York Mellon	16.1 Total fair value of reinvested collateral assets reported on 16.2 Total book adjusted/carrying value of reinvested collateral 16.3 Total book adjusted/carrying value of reinvested collateral 16.3 Total book adjusted/carrying value of reinvested collateral 16.3 Total bayable for securities lending reported on the liability offices, vaults or safety deposit boxes, were all stocks, bonds and other securities of Critical Functions, Custodial or Safekeeping Agreements of the For all agreements that comply with the requirements of the NAIC Financial Company of Critical Functions, Custodial or Safekeeping Agreements of the NAIC Financial Company of Critical Functions, Custodian(s)    Name of Custodian(s)	16.1 Total fair value of reinvested collateral assets reported on Schedule DL, Pai 16.2 Total book adjusted/carrying value of reinvested collateral assets reported of 16.3 Total payable for securities lending reported on the liability page.  Excluding items in Schedule E - Part 3 - Special Deposits, real estate, mortgage loans and invest offices, vaults or safety deposit boxes, were all stocks, bonds and other securities, owned throug custodial agreement with a qualified bank or fust company in accordance with Section 1, III - G Outsourcing of Critical Functions, Custodial or Safekeeping Agreements of the NAIC Financial C For all agreements that comply with the requirements of the NAIC Financial Condition Examiners  1	16.1 Total fair value of reinvested collateral assets reported on Schedule DL, Parts 1 and 2.  16.2 Total book adjusted/carrying value of reinvested collateral assets reported on Schedule 16.3 Total payable for securities lending reported on the liability page.  Excluding items in Schedule E - Part 3 - Special Deposits, real estate, mortgage loans and investments held in offices, vaults or safety deposit boxes, were all stocks, bonds and other securities, owned throughout the cur custodial agreement with a qualified bank or fust company in accordance with Section 1, III - General Exam Outsourcing of Critical Functions, Custodial or Safekeeping Agreements of the NAIC Financial Condition Examiners Handbook, For all agreements that comply with the requirements of the NAIC Financial Condition Examiners Handbook, For all agreements that on to comply with the requirements of the NAIC Financial Condition Examiners Handbook, Total Trust 50 S. LaSalle, Chicago, IL 60675  For all agreements that do not comply with the requirements of the NAIC Financial Condition Examiners Handbook and a complete explanation:  1	16.2 Total book adjusted/carrying value of reinvested collateral assets reported on Schedule DL, Parts 1 and 2	19.1. Total fair value of reinvested collateral assets reported on Schedule DL, Parts 1 and 2.  18.2. Total book adjusted/carrying value or ferinvested collateral assets reported on Schedule DL, Parts 1 and 2.  \$ 16.3. Total payable for securities lending reported on the liability page.  \$ 16.3. Total payable for securities lending reported on the liability page.  \$ 16.3. Total payable for securities lending reported on the liability page.  \$ 16.3. Total payable for securities lending reported on the liability page.  \$ 16.3. Total payable for securities covered introughout the current year held pursuant to a custodial agreement with a qualified bank or trust company in accordance with Section 1. III. General Esamination Considerations, F. Outsourcing of Critical Functions, Custodial or Safekeeping Agreements of the NAIC Financial Condition Examiners Handbook.  **Yes**  For all agreements that comply with the requirements of the NAIC Financial Condition Examiners Handbook, provide the relowing.  **Name of Custodian(s)**  **Name of Custodian(s)**  **Solidal Liquidity Services, 1 Name of Custodian Address Silval Liquidity Services, 1 Name of Custodian Services Ser		

## **GENERAL INTERROGATORIES**

## PART 2 - HEALTH

### 1. Operating Percentages:

	1.1 A&H loss percent	 			89	9.4 9
	1.2 A&H cost containment percent	 			3	3.0 %
	1.3 A&H expense percent excluding cost containment expenses	 			13	3.2 9
2.1	Do you act as a custodian for health savings accounts?	 Yes [	1 [	No [ ]	X ]	
2.2	If yes, please provide the amount of custodial funds held as of the reporting date	\$ 				0
2.3	Do you act as an administrator for health savings accounts?	 Yes [	] [	No [ ]	X ]	
2.4	If yes, please provide the balance of the funds administered as of the reporting date	\$ 				0
3.	Is the reporting entity licensed or chartered, registered, qualified, eligible or writing business in at least two states?	 Yes [ X	] [	No [	]	
3.1	If no, does the reporting entity assume reinsurance business that covers risks residing in at least one state other than the state of domicile of the reporting entity?	Yes [	1 1	No [	1	

## **SCHEDULE S - CEDED REINSURANCE**

Showing All New Reinsurance Treaties - Current Year to Date

NAIC Type of Company ID Effective Domiciliary Reinsurance Rating Reinsurance Rating Reinsurance			Showing All New Reinsurar	nce Treaties	<ul> <li>Current Yea</li> </ul>	ar to Date		
NAIC Company Code Number Date Name of Reinsurer Domiciliary Type of Reinsurer Pating Rating Reinsure Code Reinsurer Pating Rating Reinsure Rating Reinsure Rating Reinsure Rating Reinsure Rating Rating Reinsure Rating Reinsure Rating Rating Reinsure Rating Ratin	1	2	3 4	5	6	7		Effective
Code Number Date Name of Reinsurer Jurisdiction Ceded Type of Reinsurer (1 through 6) Rating	Company	ID		Domiciliary	Reinsurance		Reinsurer Rating	Certified Reinsurer
	Code	Number		Jurisdiction	Ceded	Type of Reinsurer	(1 through 6)	Rating
NONE								
NONE								
NONE								
NONE								·
NONE								L
NONE								r
NONE	·							
NONE	·							 I
NONE	· · · · · · · · · · · · · · · · · · ·							·
NONE	· · · · · · · · · · · · · · · · · · ·							<u></u>
NONE		ļ						
NONE								۲
NONE		+						 
NONE								I
NONE								L
NONE								
NONE								
NONE								
		+						 I
		1						, I
				W / W				
	· · · · · · · · · · · · · · · · · · ·							<b>+</b>
	·	·						ſ
		·						i
		·						 I
								·
								L
								г
	· · · · · · · · · · · · · · · · · · ·							
		İ						 L
		I						
	ļ	<b>-</b>						Г
		<b></b>			-			
	l	<del> </del>						 I
	· · · · · · · · · · · · · · · · · · ·							I
								Γ
		<del>-</del>			-			 I
		†			·			, I
	l	1						 L
								L
								i

## SCHEDULE T - PREMIUMS AND OTHER CONSIDERATIONS

Current Vear to Date -	Allocated by States and Territories	

States, etc.				1			Allocated by Si		iness Only			
Sales, etc.   Sales, etc.   Sales   Active   A				ı	2	3	4	5 Federal Employees	6 Life and	7	8	9
1. Alaberen AL N. O D D D O D D D D O D D D O D D D D D		Otataa ata		Status	Health			Benefits Program	Premiums & Other	Casualty	Columns 2	Deposit-Type
2 Assiste AK	1		A.I.									Contracts
3. ACOYGO A ZZ A N. O O O O O O O O O O O O O O O O O O											0	o
4. Akamasa AR N. 0 0 0 0 0 0 0 0 0 0 0 0 0 0 0 0 0 0					0	o		 n		٥	0	n
Section   CA   N   0   0   0   0   0   0   0   0   0					0	o		 0			0	0
6. Colorado CO N. 0 0 0 0 0 0 0 0 0 0 0 0 0 0 0 0 0 0								0		٥	0	n
7. Connected: CT R. 0 0 0 0 0 0 0 0 0 0 0 0 0 0 0 0 0 0				N	0		0	Q	0		0	0
8. Delavarare DE N. 0 0 0 0 0 0 0 0 0 0 0 0 0 0 0 0 0 0				N	0		0	Q	0		0	0
9. Destrict of Columbia DC N 0 0 0 0 0 0 0 0 0 0 0 0 0 1 0 1 1 1 Georgia GA N 0 0 0 0 0 0 0 0 0 0 0 0 0 0 0 0 0 0				N	1						0	0
10   Fiorlish				N	0		0		0		0	0
11   Georgia   CA			-	N	0		0	0	0		0	0
12   Havarii				N	0			0			0	0
13    Markon   10    N.     0   0   0   0   0   0   0   0   0		-	ы	N	0			0			0	0
14.   Hinding			ID LII	N			0	٥			0	0
15				I			0	Q				0
16.				L	, ,			۷				
17. Kanasa KS				IV								
18. Kentucky   K									U		/44, 10/,044	,
19  Louisians					,				U		ļ	,
20. Maine		•			ļ						ļū	J
21				N		U				0	0	
22   Massachusetts				N.	ļ	0	J	0	<u>0</u>	0	0	}0
23. Michigan MI		•			ļ0			0			ļ0	}0
24   Minesota   Mine					1							ļ0
25. Mississipi		=			ļ0			0			J0	ļ0
28.   Missour				N	ļ0			0			0	ļ0
27.   Montana				N				0			0	0
28. Nebroaks		Missouri	MO	N.	0	0	0	0	0	0	0	0
29 Nevada	27.	Montana	MT	N	0	0	0	0	0	0	0	0
30 New Hampshire NH	28.	Nebraska	NE	N	0	0	0	0	0	0	0	0
31. New Jersey. N. N. N. O.				N	0	0	0	Ω	0	0	0	0
32   New Moxico   NM	30.	New Hampshire	NH	NN	0	0	0	0	0	0	0	0
33. New York NY 34. North Carolina NC N. 0 0 0 0 0 0 0 0 0 0 0 0 0 0 0 0 0 0 0	31.	New Jersey	NJ	N	0	0	0	0	0	0	0	0
34. North Carolina NC 35. North Dakota ND N. 0 0 0 0 0 0 0 0 0 0 0 0 0 0 0 0 0 0 0	32.	New Mexico	NM	N.	0	0	0	0	0	0	0	0
35 North Dakota	33.	New York	NY	N	0	0	0	0	0	0	0	0
35 North Dakota				N	0	0	0	0	0	0	0	0
36. Ohio OH N OH N O O O O O O O O O O O O O O O				N	0	0	0	0	0		0	0
37. Oklahoma OK N 0 0 0 0 0 0 0 0 0 0 0 0 0 0 0 0 0 0				N				o			0	0
38. Oregon OR N. 0 0 0 0 0 0 0 0 0 0 0 0 0 0 0 0 0 0				N	0			٥	n		0	0
39. Pennsylvania PA 40. Rhode Island RI 41. South Carolina SC N. 0 0 0 0 0 0 0 0 0 0 0 0 0 0 0 0 0 0 0				N	0	٥	0	٥	0		0	0
40. Rhode Island RI								۷		·····	0	
41. South Carolina SC N O O O O O O O O O O O O O O O O O O							0					۷
42. South Dakota SD N. D.									F			
43. Tennessee TN L									[			
44. Texas				N					T			0
45. Utah UT N 0 0 0 0 0 0 0 0 0 0 0 0 0 0 0 0 0 0				L	_							0
46. Vermont VT N												0
47. Virginia VA L 4,472,082 (18) 0 0 0 0 0 4,472,064  48. Washington WA N 0 0 0 0 0 0 0 0 0 0 0 0 0 0 0 0 0 0			-									0
48. Washington WA N O O O O O O O O O O O O O O O O O O				N								0
49. West Virginia         WV         N         0         0         0         0         0         0         0         0         0         0         0         0         0         0         0         0         0         0         0         0         0         0         0         0         0         0         0         0         0         0         0         0         0         0         0         0         0         0         0         0         0         0         0         0         0         0         0         0         0         0         0         0         0         0         0         0         0         0         0         0         0         0         0         0         0         0         0         0         0         0         0         0         0         0         0         0         0         0         0         0         0         0         0         0         0         0         0         0         0         0         0         0         0         0         0         0         0         0         0         0         0         0         0		•		L	, ,	,					' '	0
50. Wisconsin         WI         N         0         0         0         0         0         0         0         0         0         0         0         0         0         0         0         0         0         0         0         0         0         0         0         0         0         0         0         0         0         0         0         0         0         0         0         0         0         0         0         0         0         0         0         0         0         0         0         0         0         0         0         0         0         0         0         0         0         0         0         0         0         0         0         0         0         0         0         0         0         0         0         0         0         0         0         0         0         0         0         0         0         0         0         0         0         0         0         0         0         0         0         0         0         0         0         0         0         0         0         0         0         0         0					0			0	0	0		0
50. Wisconsin         WI         N         0         0         0         0         0         0         0         0         0         0         0         0         0         0         0         0         0         0         0         0         0         0         0         0         0         0         0         0         0         0         0         0         0         0         0         0         0         0         0         0         0         0         0         0         0         0         0         0         0         0         0         0         0         0         0         0         0         0         0         0         0         0         0         0         0         0         0         0         0         0         0         0         0         0         0         0         0         0         0         0         0         0         0         0         0         0         0         0         0         0         0         0         0         0         0         0         0         0         0         0         0         0         0									0	0	0	0
S2. American Samoa   AS   N	50.	Wisconsin	WI			0	0	0	0	0		0
53. Guam         GU         N         0         0         0         0         0         0         0         0         0         0         0         0         0         0         0         0         0         0         0         0         0         0         0         0         0         0         0         0         0         0         0         0         0         0         0         0         0         0         0         0         0         0         0         0         0         0         0         0         0         0         0         0         0         0         0         0         0         0         0         0         0         0         0         0         0         0         0         0         0         0         0         0         0         0         0         0         0         0         0         0         0         0         0         0         0         0         0         0         0         0         0         0         0         0         0         0         0         0         0         0         0         0         0         0	51.	Wyoming	WY	N		0	0	0	0	0	0	0
54. Puerto Rico         PR         N         0         0         0         0         0         0         0         0         0         0         0         0         0         0         0         0         0         0         0         0         0         0         0         0         0         0         0         0         0         0         0         0         0         0         0         0         0         0         0         0         0         0         0         0         0         0         0         0         0         0         0         0         0         0         0         0         0         0         0         0         0         0         0         0         0         0         0         0         0         0         0         0         0         0         0         0         0         0         0         0         0         0         0         0         0         0         0         0         0         1,478,227,707         0         0         0         0         0         0         0         0         0         0         0         0         0	52.	American Samoa	AS	N.	٥	0	0	0	0	0	0	0
55.         U.S. Virgin Islands         VI         N         0         0         0         0         0         0         0         0         0         0         0         0         0         0         0         0         0         0         0         0         0         0         0         0         0         0         0         0         0         0         0         0         0         0         0         0         0         0         0         0         0         0         0         0         0         0         0         0         0         0         0         0         0         0         0         0         0         0         0         0         0         0         0         0         0         0         0         0         0         0         0         0         0         0         0         0         0         0         0         0         0         0         0         0         0         0         0         0         0         0         0         0         0         0         0         0         0         0         0         0         0         0	53.	Guam	GU		0	0		0	0	0	0	0
55.         U.S. Virgin Islands         VI         N         0         0         0         0         0         0         0         0         0         0         0         0         0         0         0         0         0         0         0         0         0         0         0         0         0         0         0         0         0         0         0         0         0         0         0         0         0         0         0         0         0         0         0         0         0         0         0         0         0         0         0         0         0         0         0         0         0         0         0         0         0         0         0         0         0         0         0         0         0         0         0         0         0         0         0         0         0         0         0         0         0         0         0         0         0         0         0         0         0         0         0         0         0         0         0         0         0         0         0         0         0         0				N	0	0	0	0	0	0	0	0
56. Northern Mariana Islands         MP         N         0         0         0         0         0         0         0         0         0         0         0         0         0         0         0         0         0         0         0         0         0         0         0         0         0         0         0         0         0         0         0         0         0         0         0         0         0         0         0         0         0         0         0         0         0         0         0         0         0         0         0         0         0         0         0         0         0         0         0         0         0         0         0         0         0         0         0         0         0         0         0         0         0         0         0         0         0         0         0         0         0         0         0         0         0         0         0         0         0         0         0         0         0         0         0         0         0         0         0         0         0         0						0	0		0	0	0	0
Islands		_	- •							<b>J</b>		
57. Canada         CAN         N         0         0         0         0         0         0         0         0         0         0         0         0         0         0         0         0         0         0         0         0         0         0         0         0         0         0         0         0         0         0         0         0         0         0         0         0         0         0         0         0         0         0         0         0         0         0         0         0         0         0         0         0         0         0         0         0         0         0         0         0         0         0         0         0         0         0         0         0         0         0         0         0         0         0         0         0         0         0         0         0         0         0         0         0         0         0         0         0         0         0         0         0         0         0         0         0         0         0         0         0         0         0         0 <t< td=""><td></td><td></td><td>MP</td><td></td><td></td><td>0</td><td></td><td></td><td>0</td><td>0</td><td>0</td><td>0</td></t<>			MP			0			0	0	0	0
Aliens OT XXX	57.			N.	٥	0		0	0	0	0	0
59. Subtotal         XXX         49,592,444         215,603,874         1,208,494,893         4,536,496         0         0         1,478,227,707           60. Reporting Entity Contributions for Employee Benefit Plans         XXX         0         0         0         0         0         0         0         0         0         0         0         0         0         0         0         0         0         0         0         0         0         0         0         0         0         0         0         0         0         0         0         0         0         0         0         0         0         0         0         0         0         0         0         0         0         0         0         0         0         0         0         0         0         0         0         0         0         0         1,478,227,707         0         0         0         0         1,478,227,707         0         0         0         1,478,227,707         0         0         0         1,478,227,707         0         0         0         0         1,478,227,707         0         0         0         0         1,478,227,707         0         0         0	58.											
60. Reporting Entity Contributions for Employee Benefit Plans												0
Contributions for Employee Benefit Plans				XXX	49,592,444	215,603,874	1,208,494,893	4,536,496	0	0	1,478,227,707	0
61. Totals (Direct Business) XXX 49,592,444 215,603,874 1,208,494,893 4,536,496 0 0 1,478,227,707    DETAILS OF WRITE-INS		Contributions for En										
DETAILS OF WRITE-INS  58001.												0
58001.	61.			XXX	49,592,444	215,603,874	1,208,494,893	4,536,496	0	0	1,478,227,707	0
58002.	<b>5</b> 00-						]	_		_		
58003.												
58998. Summary of remaining write-ins for Line 58 from overflow page					<del> </del>		<del> </del>				+	<del> </del>
write-ins for Line 58 from overflow page         0         0         0         0         0         0         0         0         0         0         0         0         0         0         0         0         0         0         0         0         0         0         0         0         0         0         0         0         0         0         0         0         0         0         0         0         0         0         0         0         0         0         0         0         0         0         0         0         0         0         0         0         0         0         0         0         0         0         0         0         0         0         0         0         0         0         0         0         0         0         0         0         0         0         0         0         0         0         0         0         0         0         0         0         0         0         0         0         0         0         0         0         0         0         0         0         0         0         0         0         0         0         0         0		Summary of romaining		XXX							<del> </del>	
58999. Totals (Lines 58001 through		write-ins for Line 58 f		2001		^		^	_	^		_
	50000		hrough	XXX	ļ0	0	0	0	0	0	0	0
20 UU 3 DIUS 200990 II INC 20		1 otals (Lines 58001 t 58003 plus 58998)(Li										
above) XXX 0 0 0 0 0 0 0 0				XXX	0	0	0	0	0	0	0	0
a) Active Status Counts: L - Licensed or Chartered - Licensed Insurance carrier or domiciled RRG		Status Counts:										

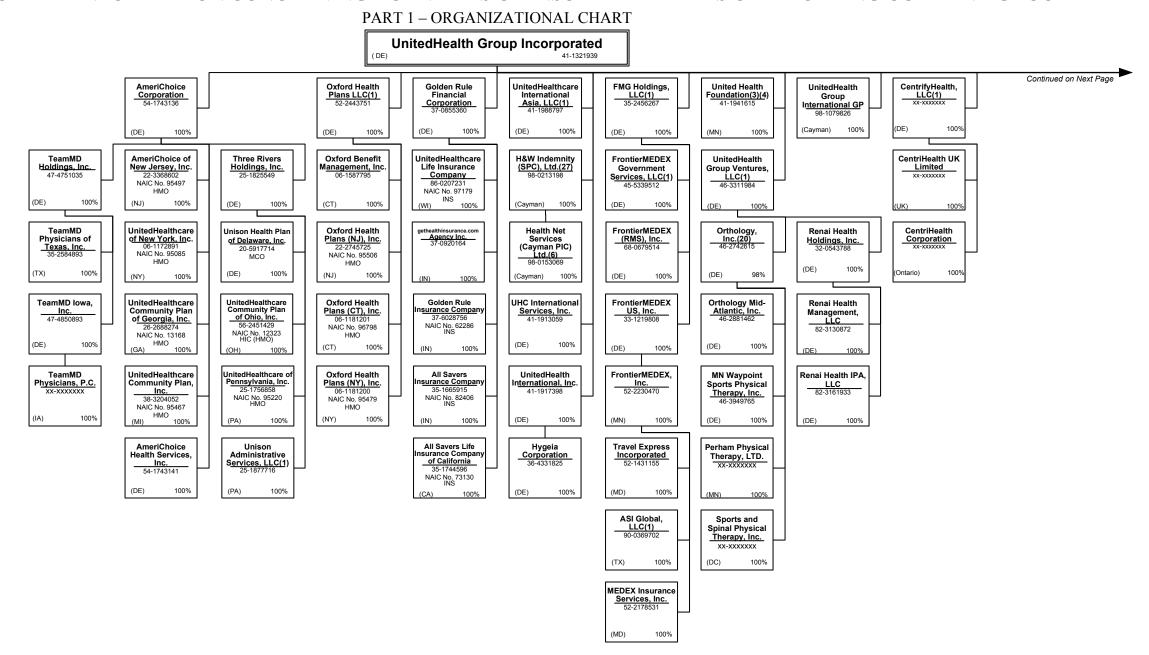
above)
a) Active Status Counts:

L - Licensed or Chartered - Licensed Insurance carrier or domiciled RRG...

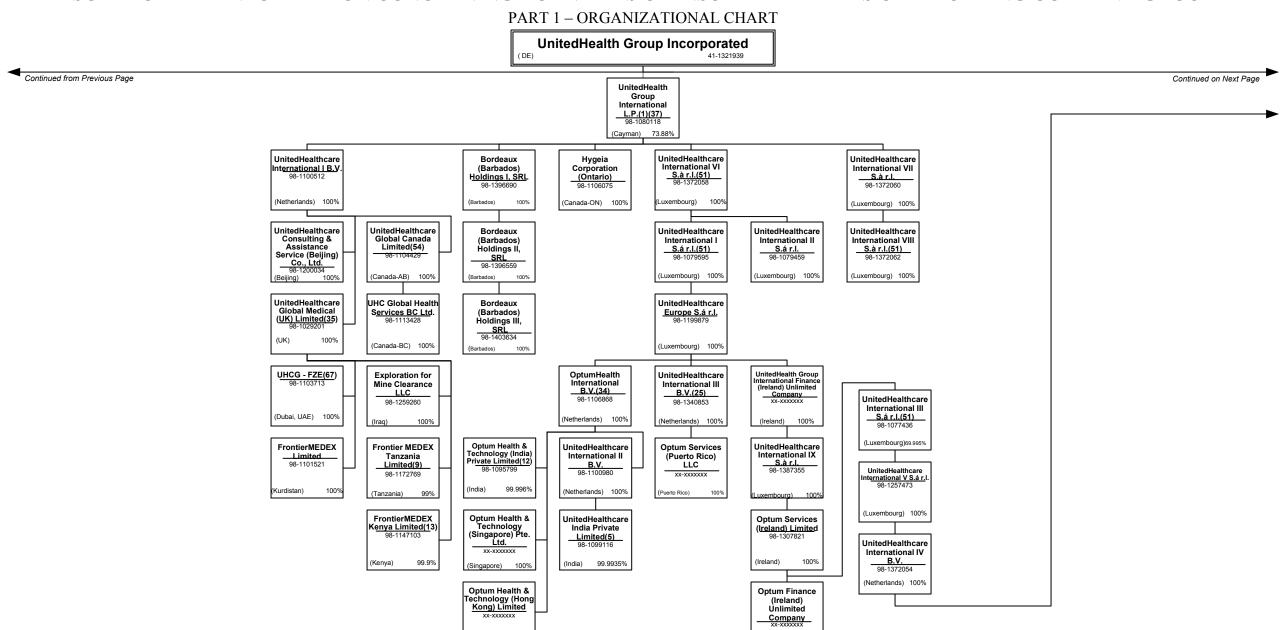
<sup>...0</sup> 

R - Registered - Non-domiciled RRGs....

### SCHEDULE Y – INFORMATION CONCERNING ACTIVITIES OF INSURER MEMBERS OF A HOLDING COMPANY GROUP



### SCHEDULE Y – INFORMATION CONCERNING ACTIVITIES OF INSURER MEMBERS OF A HOLDING COMPANY GROUP

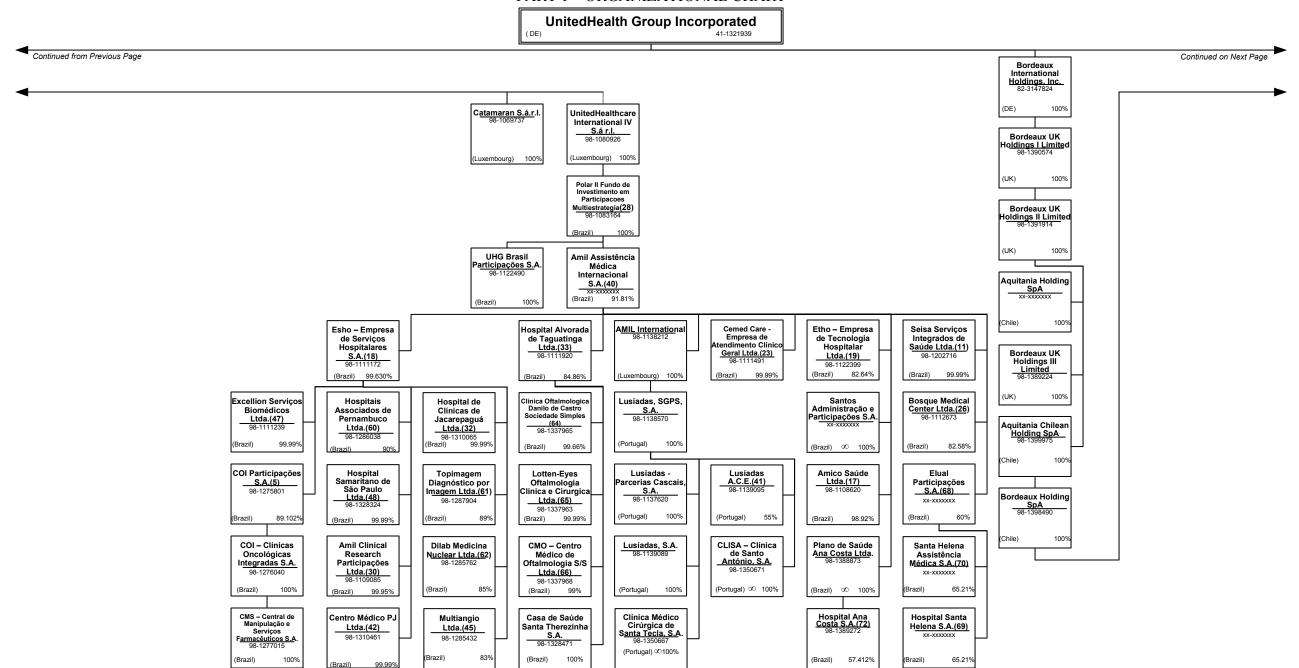


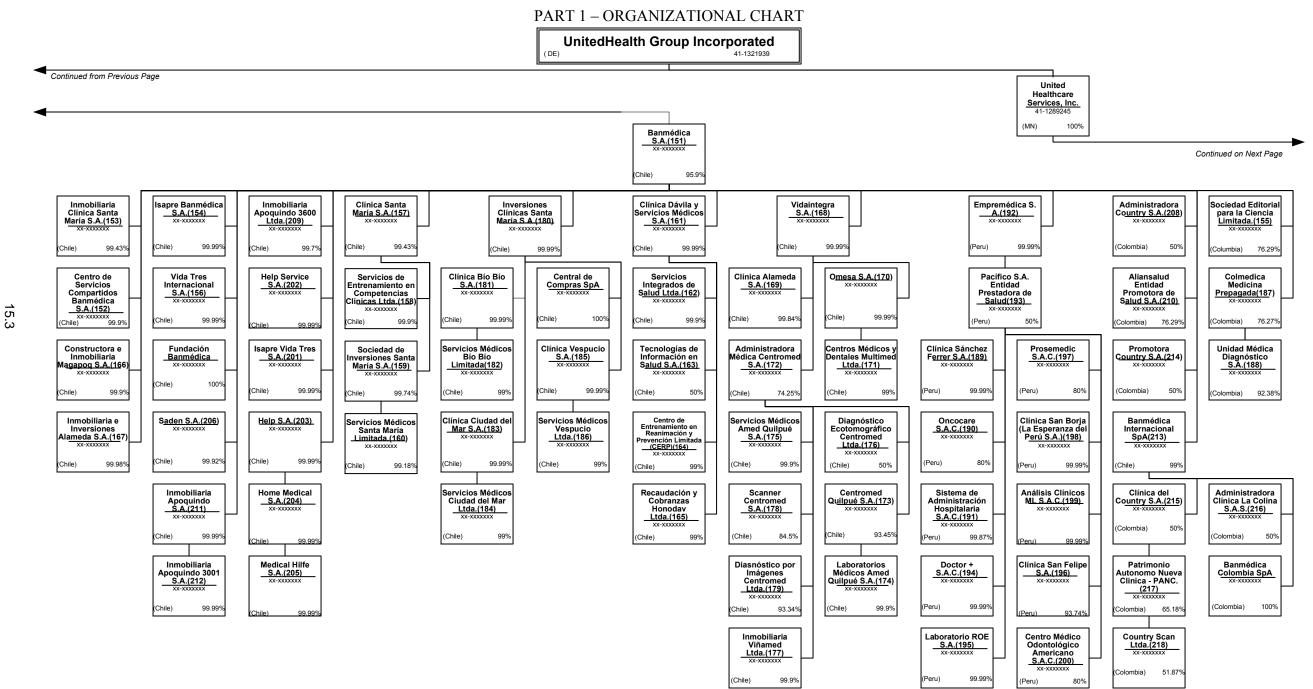
(Ireland)

(Hong Kong) 100%

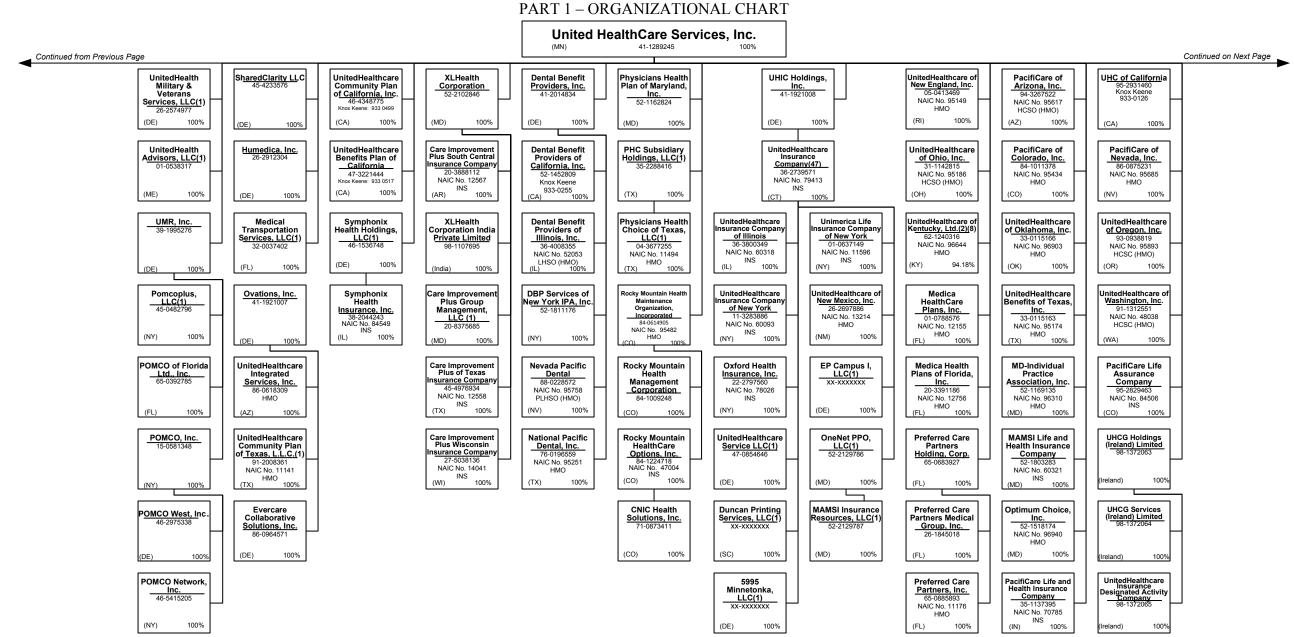
## SCHEDULE Y – INFORMATION CONCERNING ACTIVITIES OF INSURER MEMBERS OF A HOLDING COMPANY GROUP

### PART 1 – ORGANIZATIONAL CHART

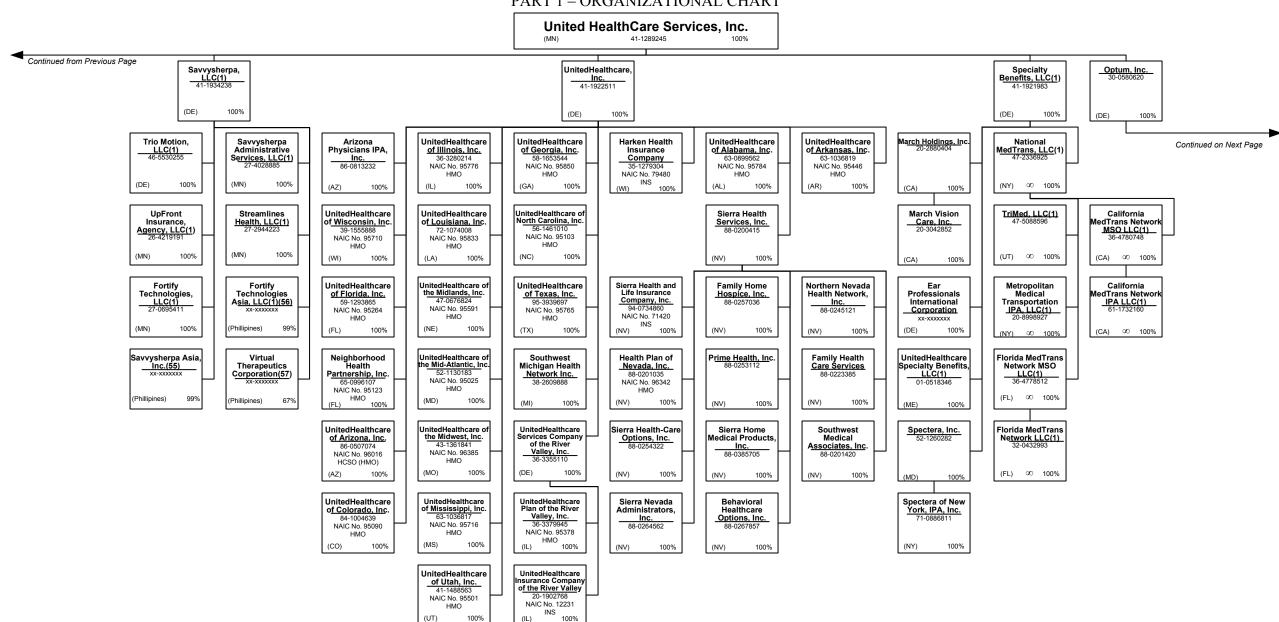


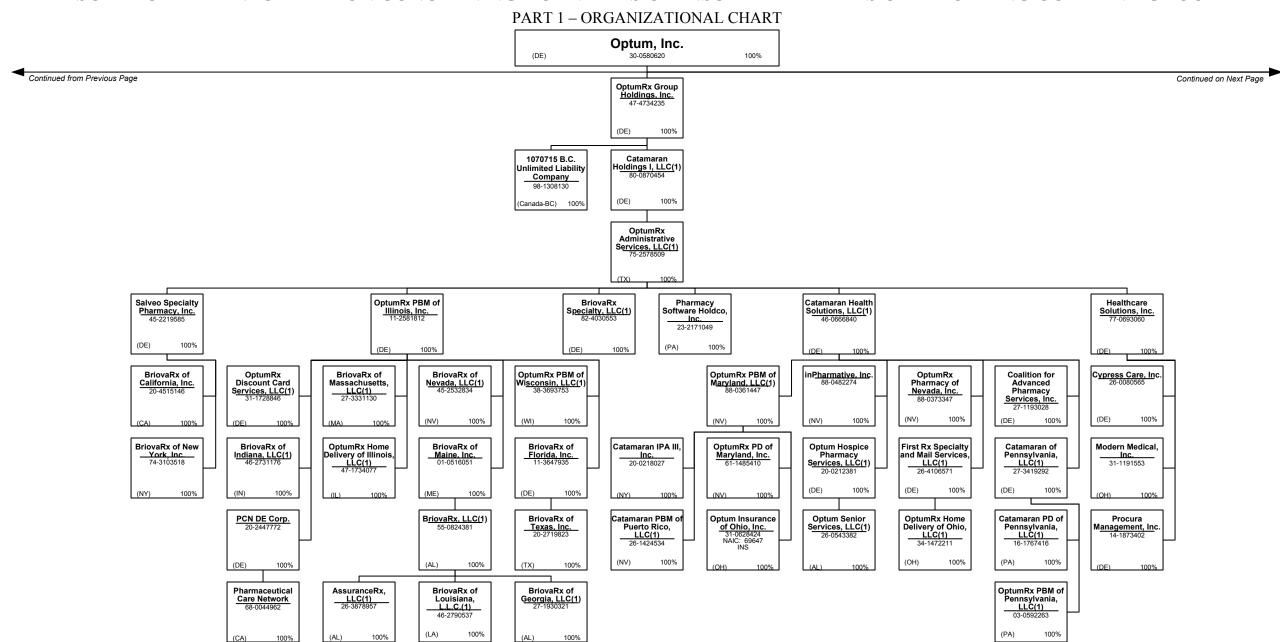


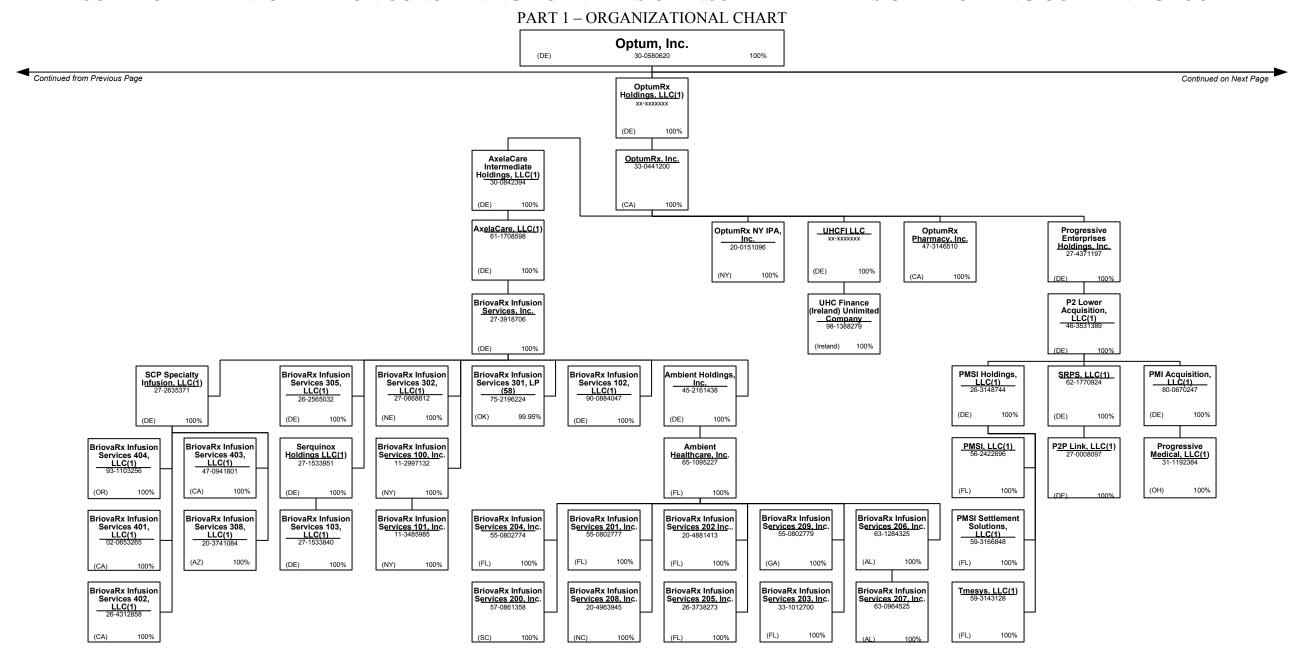
## 15



15.5







PART 1 – ORGANIZATIONAL CHART Optum, Inc. 30-0580620 100% (DE) Continued from Previous Page Continued on Next Page OptumInsight Holdings, LLC(1) xx-xxxxxxx (DE) 100% Op<u>tumInsight, In</u>c. 41-1858498 (DE) 100% Sawbill Holdings, OptumHealth Care Optum Rocket, OptumInsight Life Electronic Optum Solutions, LLC(1) Sciences, Inc. Network Systems Government LLC Solutions, Inc. (DE) 100% (DE) (DE) 100% 100% 100% 100% (DE) 100% Managed Physical Optum360 Optum Life **Quality Software** Optum Public Optum Biometrics, OrthoNet My Wellness **Executive Health** Network, Inc. Solutions, LLC (1) Holdings, Inc. Services, Inc.(36) ciences (Canada) Services, Inc. Sector Solutions. Resources, Inc. Inc. Inc. 14-1782475 26-2564744 46-3983926 98-1209730 20-4581265 (DE) 100% Canada-ON) 100% (IL) (NY) 100% (DE) 100% (DE) 69% (PA) 100% (MD) 100% (DE) 100% ACN Group IPA of OrthoNet LLC(1) OrthoNet Optum360, LLC(1)(24) **United Resource** The Advisory Optum360 The Lewin Group, Pronounced Mustang Services, Inc. Networks IPA of New York, Inc. Health Solutions Razorback Board Company S<u>olutions, LLC(</u>1 Holdings, Inc. 47-1935798 New York, Inc. 56-1970224 XX-XXXXXXX XX-XXXXXXX 22-3493126 100% 100% (DE) 100% 69% 100% (NY) (NY) (NY) (DE) 100% (DE) (DE) (NC) 100% 100% (DE) 100% 100% (DE) MedSynergies, LLC(1) 75-2515691 OrthoNet of the OrthoNet of the The Advisory Board (Chile) SpA Plus One ACN Group of Optum Women's Payment Ingram & Mid-Atlantic, Inc. Associates. Resolution Holdings, Inc. California, Inc. South, Inc. and Children's Health, LLC (1) 30-0029448 LLC(1) Services, LLC (1) 27-0015861 XX-XXXXXXX NAIC: 11068 62-1641102 Knox Keene 58-2205984 62-1451147 933-0407 (DE) 100% (DE) (CA) 100% 100% (DE) 100% (DE) 100% (DE) 100% (TN) 100% Chile) 100% 100% Plus One Health **OrthoNet New** Cardio ABCO Netwerkes, LLC(1) Optum of New Management Puerto Rico, Inc. International York IPA, Inc. Management, Inc. York, Inc. Holdings, LLC(1 XX-XXXXXXX (DE) 100% (PR) 100% (NY) 100% 100% (DE) 100% (TN) 100% OrthoNet West, Optum Healthcare **ABCO India** of Illinois, Inc. rivate Limited(50) Inc. 20-0221966

(GA)

(DE)

100%

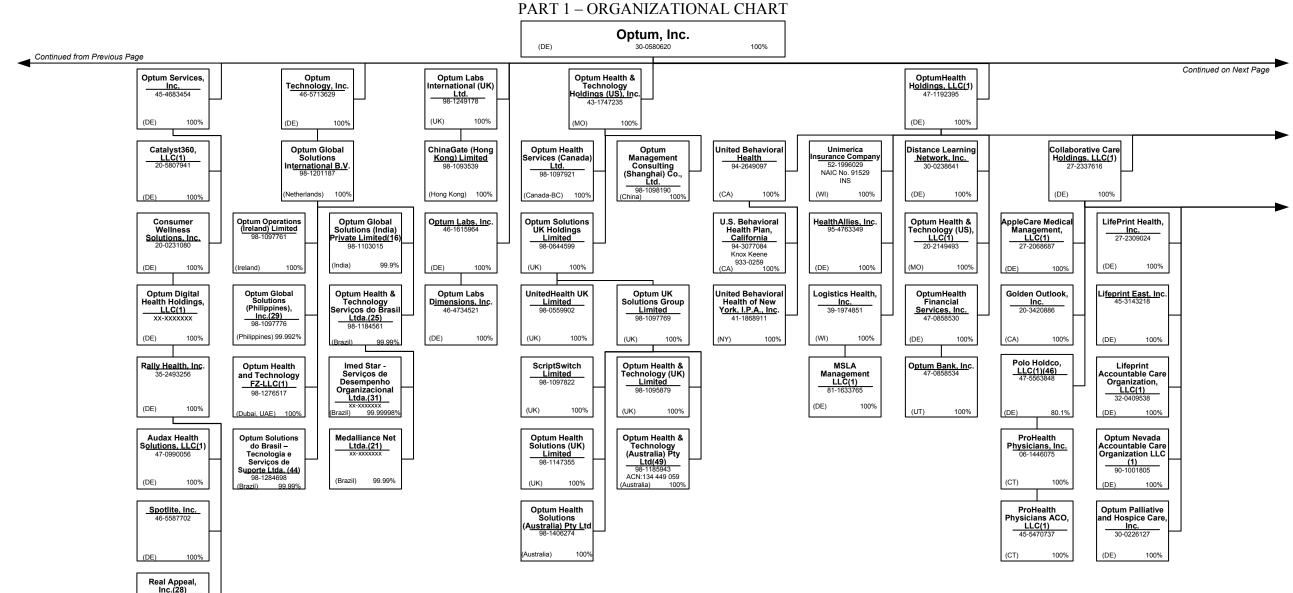
100%

(India)

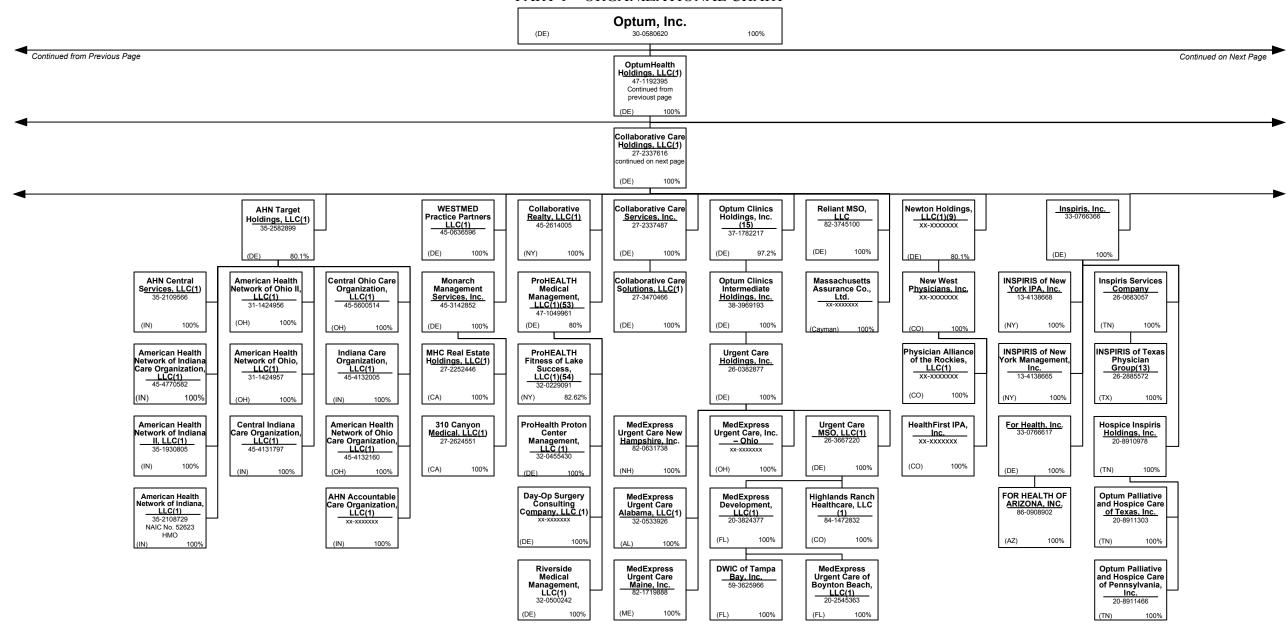
100%

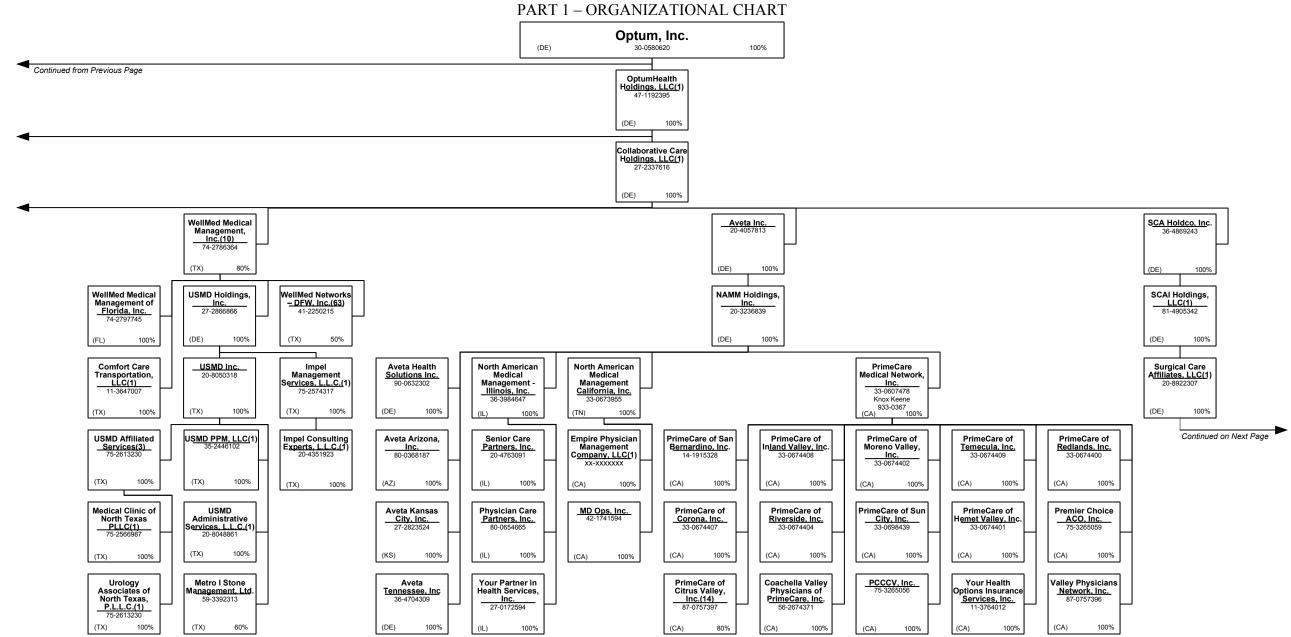
(DE)

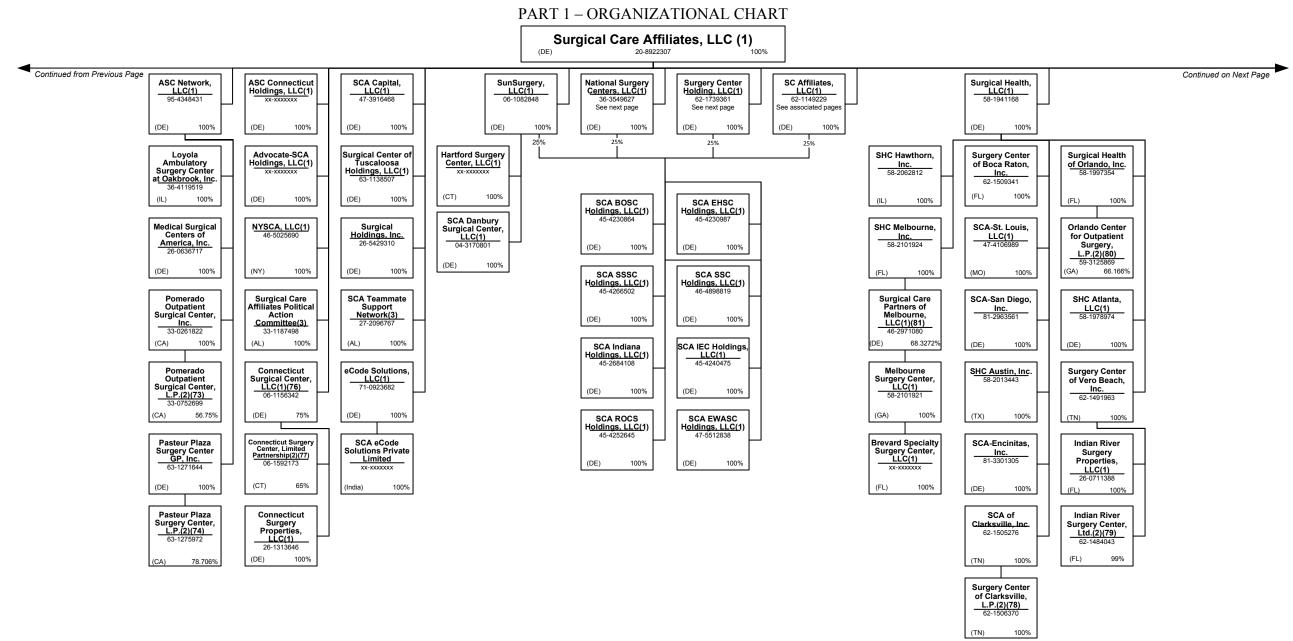
98%

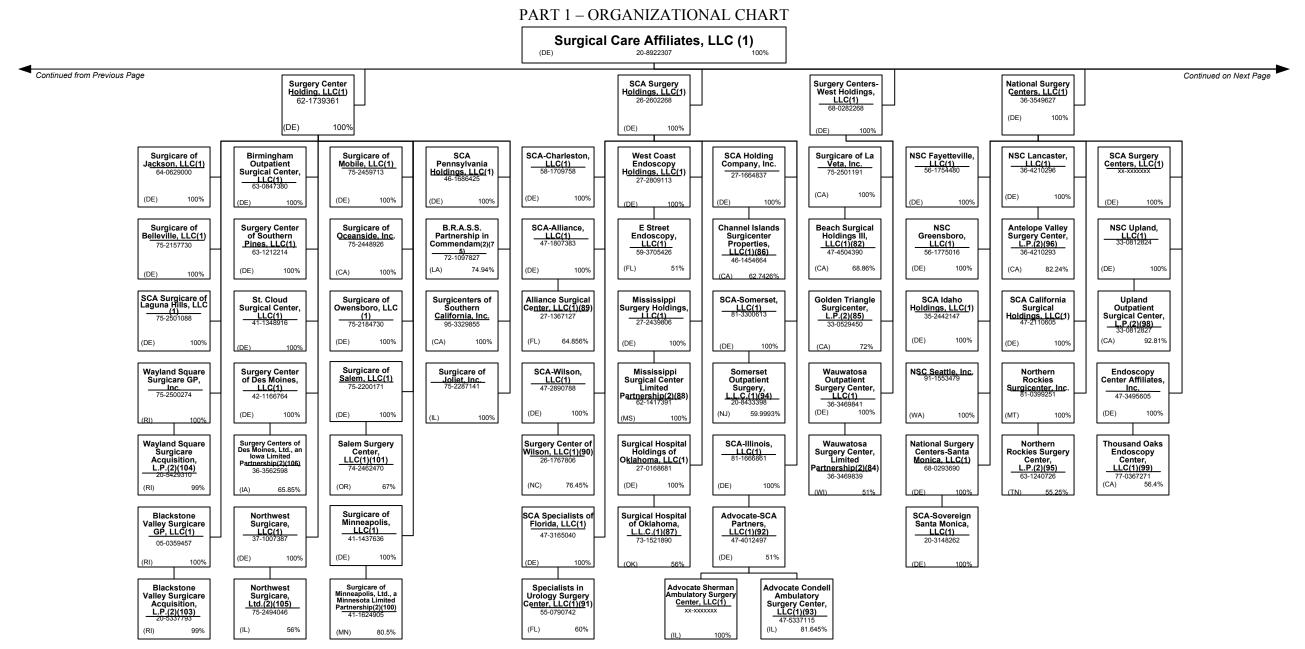


#### PART 1 – ORGANIZATIONAL CHART









(KY)

63.077%

65.4%

(GA)

100%

#### SCHEDULE Y – INFORMATION CONCERNING ACTIVITIES OF INSURER MEMBERS OF A HOLDING COMPANY GROUP

PART 1 – ORGANIZATIONAL CHART Surgical Care Affiliates, LLC (1) 20-8922307 Continued from Previous Page Continued on Next Page SC Affiliates. LLC(1) 62-1149229 see page 12 (DE) 100% Camp Hill-SCA Marin Surgery **SCA Premier SCA Austin** SCA-SCA-SCA-Phoenix, Surgery Center of Summerlin. Charlotte-SC, SCA-Santa SCA-Sand Surgery Center of Louisville, Centers, LLC(1) LLC(1) Holdings, Inc. 26-2601943 Holdings, LLC(1) LLC(1) Mecklenbura Lake, LLC(1) 47-1685878 Davenport. Rosa, Inc. LLC(1) 47-2785908 62-1262567 LLC(1) Development LLC(1) 72-1386840 63-1184216 47-4028383 Corp. (DE) 100% 62-1184188 (DE) 100% (DE) 100% (DE) 100% (FL) 100% (NV) 100% 100% (DE) 100% 100% (NC) SCA Hays Holdings, LLC(1) **SCA Stonegate** SCA-South SCA-Main Street SCA-Fort SCA-Naperville, SCA-Sparta, Surgery Center of SCA-Honolulu, Pueblo-SCA SCA-Colorado SCA-San Luis Surgery Center LLC(1) Springs, LLC(1) 93-1047471 Jersey, LLC(1) LLC(1) Holdings, LLC(1) LLC(1) Muskogee, LLC(1 LLĊ(1) LLC(1) Collins, Inc. Obispo, LLC(1) 81-4292506 81-2850365 62-1506650 (DE) 100% (DE) 100% (DE) 100% (DE) 100% (CO) 100% (DE) 100% (DE) 100% (DE) 100% (DE) 100% 100% 100% 100% SCA Muskogee Surgical Center of SCA-Fort SCA Austin Stonegate Surgery SCA-Hamden, Specialty SCA-Mobile, Louisville-SC SCA-Mt. Colorado Springs Development, <u>LLC(1)</u> 62-1535981 South Jersey, Center. Surgery Center, Ltd.(2)(127) Medical Center Properties, Inc. LLC(1) urgical Investors Walton, Inc. LLC(1) Surgical Pleasant. Limited Holdings, LLC(1) L.P.(2)(148) LLC(1)(145) 62-1179538 Center. 80-0070617 LLC(1) Partnership(126) 47-5051685 20-4209261 LLC(1)(114) 62-1506655 20-3412545 (KY) (DE) 100% (DE) 100% (NJ) 70.95% (TN) 100% (DE) 100% 57.449% (DE) 100% SCA-Merritt, LLC(1) SCA-River Arise Healthcare SCA Cedar Park Bakersfield-SC, SCA-ND VBP, Inc. Three Rivers **Surgery Center** SCA-Paoli, SCA-Shelby Mt. Pleasant Maryland-SCA Valley, LLC(1) System, LLC(1)(147) Holdings, LLC(1) LLC(1) Surgical Care, L.P.(2)(146) Centers, LLC(1) of Easton. LLC(1) Development Surgery Center, 62-1538850 L.P.(2)(117) 62-1506649 Corp. 62-1179532 (DE) 100% (DE) 100% (DE) 100% (DE) 100% (TN) 100% (TN) 95.41% 100% 100% 100% 100% SPINETRACK 20/ SCA Athens, Cedar Park Bakersfield Redlands-SCA Space Coast The Surgery Paoli Memphis-SC, SCA-Mokena, Maryland Surgery Center, LLC(1)(139) Physicians Plaza Surgery Centers 20 Inc. 81-1387232 LLC(1) Ambulatory <u>LLC(1)</u> LLC(1) Ambulatory Surgical Center of 47-5537316 Surgical Center, 62-1590322 Centers(112) Center. Easton. Surgery L.P.(2)(142) 52-1456812 Ltd.(2)(124) L.P.(2)(110) Center(107) 75-2516426 72-1349755 62-1595402 (DE) 100% (TN) 100% (DE) 100% (MD) (TN) 57% 51% 50% 50.08% (PA) SCA-Franklin, Redlands **Shelby Surgery** SCA-**Surgery Center** Athens ASC Physicians Plaza Nashville-SCA SCA-Mokena SCA-LLC(1) 47-3641516 of Louisville, Holdings, LLC(1) Ambulatory Properties, Winchester. Hagerstown, Holdings, Surgery Properties, Inc. Surgery LLC(1) 81-1320467 LLC(1) LLC(1) LLC(1)(109) Centers, Inc. LLC(1) 81-1159878 Center(140) 47-3466283 45-4014891 62-1468431 94-3115625 (DE) (DE) 100% (DE) 100% (TN) 100% (TN) 100% (DE) 100% 100% (GA) 53% 100% Franklin Surgical Southwest **Inland Surgery** Louisville S.C., **Surgery Center** SCA Nashville Memphis-SP, Southwest Winchester Parkway Surgical Center of Center. Center. Ltd.(2)(108) of Athens. LLC(1) Surgery Center. ASC. Endoscopy. Surgery Center, Bakersfield, LLC(1)(144) L.P.(2)(141) LLC(1)(113) 62-1590324 LLC(1)(116) 62-1179566 LLC(1) LLC(1)(115) LLC(1)(111) L.P.(2)(143) 20-3412606 45-0581955 20-4127100 77-0458353

(TN)

100%

60%

(IL)

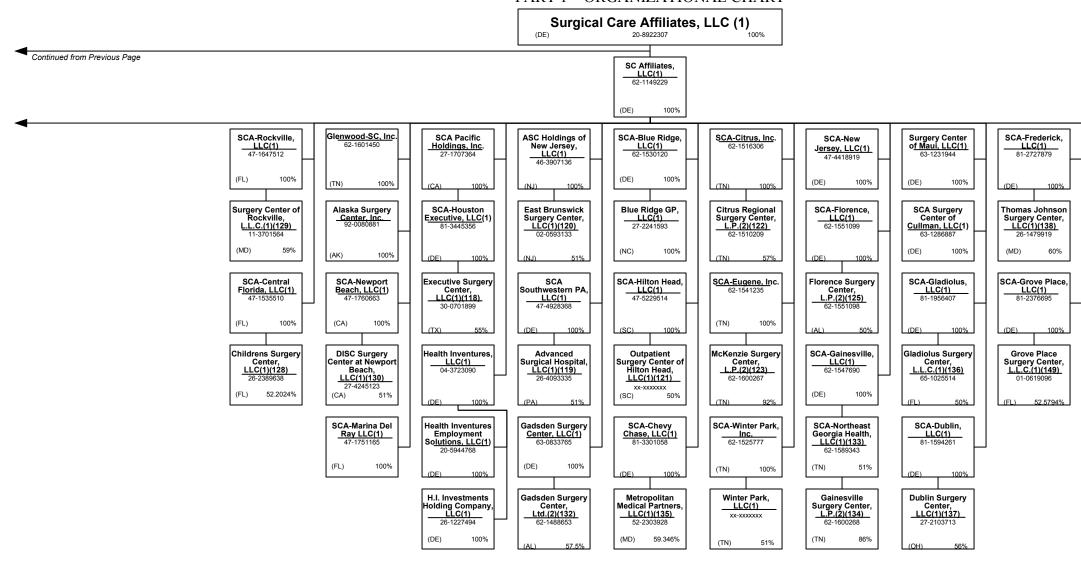
51%

(TN)

100%

15.15

#### PART 1 – ORGANIZATIONAL CHART



#### PART 1 – ORGANIZATIONAL CHART

#### **Notes**

All legal entities on the Organization Chart are Corporations unless otherwise indicated.

- (1) Entity is a Limited Liability Company
- (2) Entity is a Partnership
- (3) Entity is a Non-Profit Corporation
- (4) Control of the Foundation is based on sole membership, not the ownership of voting securities
- (5) COI Participações S.A. is 89.10289% owned by Esho Empresa de Serviços Hospitalares S.A. and 10.8971% owned by COIPAR Participações S.A.
- (6) Health Net Services (Cayman PIC) Ltd. is a Cayman exempted company registered by way of Continuation in the Cayman Islands.
- (7) UnitedHealthcare India Private Limited is 99.999385% owned by UnitedHealthcare International II B.V. and 0.00065% owned by UnitedHealth International, Inc.
- (8) General partnership interests are held by United HealthCare Services, Inc. (89.77%) and by UnitedHealthcare, Inc. (10.23%). United HealthCare Services, Inc. also holds 100% of the limited partnership interests. When combining general and limited partner interests, United HealthCare Services, Inc. owns 94.18% and UnitedHealthcare, Inc. owns 5.83%.
- (9) Newton Holdings, LLC, is 80.1% owned by Collaborative Care Holdings, LLC and the remaining 19.9% is owned by outside shareholders.
- (10) WellMed Medical Management, Inc. is 80% owned by Collaborative Care Holdings, LLC and 20% owned by WMG Healthcare Partners, L.P.
- (11) Seisa Serviços Integrados de Saúde Ltda is 99.99% owned by Amil Assistência Médica Internacional S.A. and 0.000007% owned by Cemed Care – Empresa de Atendimento Clinico Geral Ltda.
- (12) Optum Health & Technology (India) Private Limited is 99.996% owned by OptumHealth International B.V. and 0.004 % owned by United Behavioral Health.
- (13) INSPIRIS of Texas Physician Group is a Texas non-profit (taxable) whose sole member is Inspiris Services Company.
- (14) PrimeCare of Citrus Valley, Inc. is 80% owned by PrimeCare Medical Network, Inc. and 20% owned by Citrus Valley Medical Associates, Inc.
- (15) Optum Clinics Holdings, Inc. is 97.2% owned by Collaborative Care Holdings, LLC and 2.8% is owned by external shareholders.
- (16) Optum Global Solutions (India) Private Limited is 99.999466 % owned by Optum Global Solutions International BV and 0.000534% UnitedHealth International, Inc. as nominee of Optum Global Solutions International BV per India requirement to have two shareholders.
- (17) Amico Saúde Ltda. is 98.927933% owned by Amil Assistência Médica Internacional S.A. and 1.072067% owned by Cemed Care Empresa de Atendimento Clinico Garal Ltda.
- (18) Esho Empresa de Serviços Hospitalares S.A. is 99.630% owned by Amil Assistência Médica Internacional S.A.and .016254% owned by Treasury Shares and .353520% owned by external shareholders.
- (19) Etho Empresa de Technologia Hospitalar Ltda. 82.642% owned by Amil Assistência Médica Internacional S.A.and 17.358% owned by an external shareholder.
- (20) Orthology, Inc. is 98% owned by UnitedHealth Group Ventures, LLC and 2% owned by external shareholders.
- (21) Medalliance Net Ltda. is owned 99.999985% by Optum Health & Technology Serviços do Brasil Ltda. and 0.000015% by UHG Brasil Participações S.A.
- (22) Branch offices in Iraq and Uganda.
- (23) Cemed Care Empressa de Atendimento Clínico Geral Ltda. Is 99.9999996% owned by Amil Assistência Médica Internacional S.A. and 0.000004% owned by Amico Sáude Ltda.
- (24) Optum 360, LLC is 69% owned by Optum Rocket, Inc; the remaining 31% is owned by external holders.

- (25) Optum Health & Technology Serviços do Brasil Ltda. is 99.9964% owned by Optum Global Solutions International B.V. and .0036% owned by OptumInsight. Inc.
- (26) Bosque Medical Center Ltda. is 82.58% owned by Amil Assistência Médica Internacional S.A.and 17.41949% owned by Esho – Empresa de Servicos Hospitalares S.A.
- (27) H&W Indemnity (SPC), Ltd. is an exempted segregated portfolio company organized under the laws of the Cayman Islands and holds a Cayman insurance license.
- (28) Real Appeal, Inc. is 98% owned by Rally Health, and the remaining 2% is owned by
- (29) Optum Global Solutions (Philippines), Inc. is 99.992% owned by Optum Global Solutions International B.V., and the remaining 0.008% is held by individual shareholders.
- (30) Amil Clinical Research Participações Ltda. is 99.95% owned by Esho Empresa de Serviços Hospitalares S.A. and 0.05% owned by Cemed Care – Empresa de Atendimento Clinico Geral Ltda.
- (31) Imed Star Serviços de Desempenho Organizacional Ltda. is 99.99998% owned by Optum Health & Technology Serviços do Brasil Ltda and 0.00002% owned by UHG Brasil Participações S.A.
- (32) Hospital de Clínicas de Jacarepaguá Ltda. is 99.99998% owned by Esho Empresa de Serviços Hospitalares S.A. and 0.000002% is owned by Cemed Care – Empresa de Atendimento Clínico Geral Ltda.
- (33) Hospital Alvorada Taguatinga Ltda.is 84.86% owned by Amil Assistência Médica Internacional S.A, 10.02% by Bosque Medical Center Ltda.
- (34) Registered as foreign shareholder in Brazil. Optum Global Solutions International B.V. is held 97.48% by Optum Technology, Inc. and 2.52% by OptumHealth International B.V.
- (35) FrontierMEDEX Kenya Limited is 99.9% owned by UnitedHealthcare Global Medical (UK) Limited and 0.1% owned by UnitedHealthcare International I B.V.
- (36) TBD
- (37) The limited partners of UnitedHealth Group International, L.P. include FMG Holdings, LLC (25.7714%), Hygeia Corporation (DE) (0.3523%) and UnitedHealth Group Incorporated (73.88%). UnitedHealth Group International GP is the general partner of UnitedHealth Group International, L.P.
- (38) Polar II Fundo de Investimento em Participações is a Brazilian private equity investment fund incorporated in the form of a closed-end condominium.
- (39) UnitedHealthcare International III S.á r.I. is 69.995% owned by UnitedHealthcare Europe S.á r.I. and 30.005% owned by UnitedHealthcare International II S.á r.I.
- (40) Amil Assistência Médica Internacional S.A. is 91.81% owned by Polar II Fundo de Investimento em Participações and the remaining 8.19% is owned by the former controlling shareholders of Amil Assistência Médica Internacional S.A.
- (41) Lusíadas A.C.E. is 55% owned by Lusíadas, SGPS, S.A., 10% owned by Lusíadas – Parcerias Cascais, S.A., 20% owned by Lusiadas, S.A., 5% owned by Clínica Médico Cirúrgica de Santa Tecla, S.A. and 10% owned by CLISA – Clínica de Santo António. S.A.
- (42) Centro Médico PJ Ltda. is 99.999948% owned by Esho Empresa de Serviços Hospitalares S.A. and 0.0000052% is owned by Cemed Care – Empresa de Atendimento Clínico Geral Ltda.
- (43) Frontier Medex Tanzania Limited is 99% owned by UnitedHealthcare Global Medical (UK) Limited. The remaining 1% is owned by a former officer of Frontier MEDEX Limited and is being transferred to UnitedHealthcare International I BV.
- (44) Optum Solutions do Brasil Tecnologia e Serviços de Suporte Ltda., is 99.999998% owned by Optum Global Solutions International B.V.and 0.00002% owned by OptumInsight, Inc.
- (45) Multiangio Ltda. is 83% owned by Esho Empresa de Serviços Hospitalares S.A. and the remaining 17% is owned by external shareholders.

- (46) Polo Holdco, LLC is 80.1% owned by Collaborative Care Holdings, LLC and the remaining 19.9% being owned by an outside third party.
- (47) Excellion Serviços Biomédicos Ltda is 99.999997% owned by Esho Empresa de Serviços Hospitalares S.A. and 0.000003% is owned by Cemed Care - Empresa de Atendimento Clínico Geral Ltda.
- (48) Hospital Samaritano de São Paulo Ltda. is 99.999998% owned by Esho Empresa de Serviços Hospitalares S.A.and the remaining 0.0000002% is owned by Hospital Alvorada Taguatinga Ltda.
- (49) Branch office located in Hong Kong.
- (50) ABCO India Private Limited is 99% owned by ABCO International Holdings, LLC and 1% owned by The Advisory Board Company.
- (51) Branch office located in the United States.
- (52) TBD
- (53) ProHEALTH Medical Management, LLC is 80% owned by Collaborative Care Holdings, LLC and 20% owned by an external shareholder.
- (54) ProHEALTH Fitness of Lake Success, LLC is 82.62% owned by ProHEALTH Medical Management. LLC and 17.38% by an external shareholder.
- (55) Savvysherpa Asia, Inc. is 99% owned by Savvysherpa, LLC and the remaining 1% is owned by a number of individual shareholders.
- (56) Fortify Technologies Asia, LLC is 99% owned by Savvysherpa, LLC and the remaining 1% is owned by a number of individual shareholders.
- (57) Virtual Therapeutics Corporation is 67% owned by Savvysherpa, LLC and the remaining 33.4% is owned by an outside third party.
- (58) BriovaRx Infusion Services 301, LP is 99.95% owned by AxelaCare Holdings, Inc. with the remaining 0.05% interest as a limited partner being held by BriovaRx Infusion Services 305, LLC.
- (59) TBD
- (60) Hospitais Associados de Pernambuco Ltda. is 90% owned by Esho Empresa de Servicos Hospitalares S.A. and 10% is owned by an external shareholder.
- (61) Topimagem Diagnóstico por Imagem Ltda.is 89% owned by Esho Empresa de Serviços Hospitalares S.A., and the remaining 11% interest is owned by external shareholders.
- (62) Dilab Medicina Nuclear Ltda is 85% owned by Esho Empresa de Serviços Hospitalares S.A. and the remaining 15% is owned by external shareholders.
- (63) WellMed Networks DFW, Inc. is 50% owned by WellMed Networks, Inc. and 50% owned by USMD Inc. WellMed Medical Management, Inc. controls 100% of WellMed Networks DFW.
- (64) Clinica Oftalmologica Danilo de Castro Sociedade Simples is 99.66% owned by Hospital Alvorada de Taguatinga Ltda. and the remaining 0.333333% is owned by Lotten-Eyes Oftalmologia Clinica e Cirurgica Ltda.
- (65) Lotten-Eyes Oftalmologia Clinica e Cirurgica Ltda. is 99.99% owned by Hospital Alvorada de Taguatinga Ltda.and the remaining 0.000012% is owned by Esho – Empresa de Servicos Hospitalares S.A.
- (66) CMO Centro Médico de Oftalmologia S/S Ltda. is 99% owned by Hospital Alvorada de Taguatinga Ltda. and the remaining 1% is owned by Lotten-Eyes Oftalmologia Clinica e Cirurgica Ltda.
- (67) UHCZ FZE is registered in the Dubai Silicon oasis free zone.
- (68) Elual Participações S.A. is 60% owned by Amil Assistência Médica Internacional S.A. and 40% by Esho Empresa de Serviços Hospitalares S.A.
- (69) Hospital Santa Helena S.A. is 65.21% owned by Elual Participações S.A. and 33.60% owned by Esho – Empresa de Serviços Hospitalares S.A. and 1.19% is owned by external shareholder
- (70) Santa Helena Assistência Médica S.A. is 65.21% owned by Elual Participações S.A. and the remaining 33.60% is owned by Amil Assistência Médica Internacional S.A. and 1.19% is owned by external shareholder

#### PART 1 – ORGANIZATIONAL CHART

#### **Notes**

All legal entities on the Organization Chart are Corporations unless otherwise indicated

- (71) N/A
- (72) Hospital Ana Costa S.A. is 57.41% owned by Plano de Saúde Ana Costa Ltda., 13.012% by Hospital Alvorada Taguatinga Ltda. and the remaining 29.576% is owned by external shareholders.
- (73) Pomerado Outpatient Surgical Center, Inc. holds a 50.75% general partnership interest and 6% limited partnership interest in Pomerado Outpatient Surgical Center, I. P.
- (74) Pasteur Plaza Surgery Center GP, Inc. holds a 51% general partnership interest and
- 27.706% limited partnership interest in Pasteur Plaza Surgery Center, L.P.
- (75) Surgery Center Holding, LLC holds a 51% general partnership interest and a 23.94% limited partnership interest in B.R.A.S.S. Partnership in Commendam
- (76) The remaining 25% membership interest is owned by Trinity Health-New England,
- (77) Connecticut Surgical Center, LLC holds a 51% general partnership interest and a 14% limited partnership interest in Connecticut Surgery Center, Limited Partnership.
- (78) SCA of Clarksville, Inc. holds a 51% general partnership interest and a 49% limited partnership interest in Surgery Center of Clarksville, L.P.
- (79) Surgery Center of Vero Beach, Inc. holds a 40% general partnership interest and a 59% limited partnership interest in Indian River Surgery Center, Ltd.
- (80) TBD
- (81) TBD
- (82) TBD
- (83) SCA Salt Lake Surgical Center, Inc. holds a 71.25% limited partnership interest and a 20% general partnership interest in Salt Lake Surgical Center, L.P.
- (84) Wauwatosa Outpatient Surgery Center, LLC holds a 51% limited partnership interest in Wauwatosa Surgery Center, Limited Partnership.
- (85) Surgery Centers-West Holdings, LLC holds a 71% limited partnership interest and a 1% general partnership interest in Golden Triangle Surgicenter, L.P.
- (86) TBD
- (87) TBD
- (88) Mississippi Surgery Holdings, LLC holds a 41% general partnership interest and a 59% limited partnership interest in Mississippi Surgical Center Limited Partnership.
- (89) TBD
- (90) TBD
- (91) TBD
- (92) TBD
- (93) TBD
- (94) TBD
- (95) Northern Rockies Surgicenter, Inc. holds a 51% general partnership interest and a 4.25% limited partnership interest in Northern Rockies Surgery Center, L.P.
- (96) NSC Lancaster, LLC holds a 81.24% limited partnership interest and a 1% general partnership interest in Antelope Valley Surgery Center, L.P.
- (97) NSC Sarasota, Inc. holds a 81.1% limited partnership interest and a 1.02% general partnership interest in Sarasota Endoscopy Center, L.P.
- (98) NSC Upland, LLC holds an 80% general partnership interest and a 12.81% limited partnership interest in Upland Outpatient Surgical Center, L.P.
- (99) TBI
- (100) Surgicare of Minneapolis, LLC holds a 50% general partnership interest and a 30.5% limited partnership interest in Surgicare of Minneapolis, Ltd., a MN Limited Partnership
- (101) TBD

- (102) Waco Outpatient Surgical Center, Inc. holds a 51% general partnership interest and a 48% limited partnership interest in Waco Surgical Center, Ltd.
- (103) Blackstone Valley Surgicare GP, LLC holds a 40% general partnership interest and a 59% limited partnership interest in Blackstone Valley Surgicare Acquisition, L.P.
- (104) Wayland Square Surgicare GP, Inc. holds a 40% general partnership interest and a 59% limited partnership interest in Wayland Square Surgicare Acquisition, L.P.
- (105) Northwest Surgicare, LLC holds a 51% general partnership interest and a 5% limited partnership interest in Northwest Surgicare, Ltd., an IL Limited Partnership
- (106) Surgery Center of Des Moines, LLC holds a 51% general partnership interest and a 14.85% limited partnership interest in Surgery Centers of Des Moines, Ltd., an IA Limited Partnership
- (107) TBD
- (108) Surgery Center of Louisville, LLC holds a 51% general partnership interest and a 14.4% limited partnership interest in Louisville S.C., Ltd.
- (109) TBI
- (110) Surgery Center of Easton, LLC holds a 57% general partnership interest in The Surgery Center of Easton, L.P.
- (111) TBD
- (112) TBD
- (113) The remaining 1% membership interest is owned by SCA Affiliates, LLC
- (114) TBD (115) TBD
- (115) IBL
- (116) TBD
- (117) SCA-Mt. Pleasant, LLC holds a 51% general partnership interest and a 44.41% limited partnership interest in Mt. Pleasant Surgery Center, L.P.
- (118) TBD
- (119) TBD
- (120) TBD
- (121) TBD
- (122) SCA-Citrus, Inc. holds a 52% general partnership interest and a 5% limited partnership interest in Citrus Regional Surgery Center, L.P.
- (123) SCA-Eugene, Inc. holds a 51% general partnership interest and a 41% limited partnership interest in McKenzie Surgery Center, L.P.
- (124) SCA-Merritt, LLC holds a 50.08% general partnership interest in Space Coast Surgery Center, Ltd.
- (125) SCA-Florence, LLC holds a 50% general partnership interest in Florence Surgery Center, L.P.
- (126) SCA-South Jersey, LLC holds a 51% general partnership interest and a 19.95% limited partnership interest in Surgical Center of South Jersey, Limited Partnership. SC Affiliates, LLC also holds a 0.73% limited partnership interest in Surgical Center of South Jersey. Limited Partnership.
- (127) SCA-Colorado Springs, LLC holds a 51% general partnership interest and a 44% limited partnership interest in Colorado Springs Surgery Center, Ltd.
- (128) TBD
- (129) TBD
- (130) TBD
- (131) TBD
- (132) TBD
- (133) Gadsden Surgery Center, LLC holds a 51% general partnership interest and a 6.5% limited partnership interest in Gadsden Surgery Center, Ltd.
- (134) TBD
- (135) SCA-Northeast Georgia Health, LLC holds a 51% general partnership interest and a 35% limited partnership interest in Gainesville Surgery Center, L.P.

- (136) TBD
- (137) TBD (138) TBD
- (139) TBD
- (140) TBD
- (141) SCA Stonegate Holdings, LLC holds a 52% general partnership interest in Stonegate Surgery Center, L.P.
- (142) TBD
- (143) TBD
- (144) Redlands Ambulatory Surgery Center holds a 51% general partnership interest and a 7.22% limited partnership interest in Inland Surgery Center, L.P. SC Affiliates also holds a 13.03% limited partnership interest in Inland Surgery Center, L.P.
- (145) Bakersfield-SC, LLC holds a 25% general partnership interest and a 71% limited partnership interest in Bakersfield Physicians Plaza Surgical Center, L.P.
- (146) Bakersfield Physicians Plaza Surgical Center, L.P. holds a 99% general partnership interest and Physicians Plaza Holdings, LLC holds a 1% limited partnership interest in Southwest Surgical Center of Bakersfield, L.P.
- (147) TBI
- (148) TBD
- (149) Muskogee Surgical Investors, LLC holds a 51% general partnership interest and a 17.5% limited partnership interest in Three Rivers Surgical Care, L.P.

#### PART 1 – ORGANIZATIONAL CHART

#### **Notes**

All legal entities on the Organization Chart are Corporations unless otherwise indicated

- (151) The remaining 4.1% is owned by external shareholders.
- (152) The remaining 0.1% is owned by Inversiones Clínicas Santa María S.A.
- (153) Minority ownership is held by thid party shareholders. Corporate name is Inmobiliaria Santa María S.A.
- (154) The remaining 0.0001% is owned by Clínica Dávila y Servicios Médicos S.A.
- (155) Constructora Inmobiliaria Megapoq S.A owns 1 share
- (156) The remaining 0.0001% is owned by Clínica Dávila y Servicios Médicos S.A.
- (157) Minority ownership is held by several third party shareholders.
- (158) In acordance to a capital increase executed on 2018, Clínica Santa María S.A. owns 99.9% of the shares. Minority ownership is held by Sociedad de Inversiones Santa María S.A.
- (159) The remaining 0.2569% is owned by Clínica Dávila y Servicios Médicos S.A.
- (160) The remaining 0.8238% is owned by Clínica Santa María S.A.
- (161) The remaining 0.009% is owned by Clínica Santa María S.A.
- (162) The remaining 0.10% is owned by Clínica Santa María S.A.
- (163) The remaining 50% is owned by Clínica Santa María S.A.
- (164) The remaining 1% is owned by Servicios Integrados de Salud Ltda.
- (165) The remaining 1% is owned by Servicios Integrados de Salud Ltda.
- (166) The remaining 0.1% is owned by Inmobiliaria Apoquindo 3600 Ltda.
- (167) The remaining 0.02% is owned by Saden S.A.
- (168) The remaining 0.0001% is owned by Saden S.A.
- (169) The remaining 0.159% is owned by Saden S.A.
- (170) The remaining 0.01% is owned by Saden S.A.
- (171) The remaining 0.01% is owned by Clínica Dávila y Servicios Médicos S.A.
- (172) The remaining 25.75% is owned by several third pary shareholders.
- (173) The remaining 6.55% is owned by third pary shareholders.
- (174) The remaining 0.1% is owned by Servicios Amed Quilpué S.A.
- (175) The remaining 0.1% is owned by Laboratorios Médicos Amed Quilpué S.A.
- (176) The remaining 50% is owned by Gorki Osorio Vargas (25%) and Danilo Valderrama Torrealba (25%).
- (177) The remaining 0,1% is owned by Simón Sacks Link.
- (178) The remaining 15.5% is owned by third pary shareholders.
- (179) The remaining 6,66% is owned by Centromed Quilpué S.A.
- (180) The remaining 0.000065% is owned by Clínica Dávila y Servicios Médicos S.A.
- (181) The remaining 0.0001% is owned by Banmédica S.A.
- (182) The remaining 1% is owned by Saden S.A.
- (183) The remaining 0.0001% is owned by Banmédica S.A.
- (184) The remaining 1% is owned by Saden S.A.

All legal entities on the Organization Chart are Corporations unless otherwise indicated

- (185) The remaining 0.0001% is owned by Banmédica S.A.
- (186) The remaining 1% is owned by Saden S.A.
- (187) Inmobiliaria Megapoq S.A owns 1 share (0,0000%)
- (188) The remaining 7.62% is owned by Banmédica Colombia S.A. (7.619%), Juan Guillermo Ruiz (0.000142%) and Servicios Legales Corporativos Ltda. (0.000142%).
- (189) No information of the minority shareholder(s) has been provided
- (190) No information of the minority shareholder(s) has been provided
- (191) No information of the minority shareholder(s) has been provided
- (192) No information of the minority shareholder(s) has been provided
- (193) The other shareholder, with the other 50% is El Pacífico-Peruano Suiza Compañía de Seguros y Reaseguros S.A., part of the Credicorp Group
- (194) No information of the minority shareholder(s) has been provided
- (195) No information of the minority shareholder(s) has been provided
- (196) No information of the minority shareholder(s) has been provided
- (197) No information of the minority shareholder(s) has been provided
- (198) No information of the minority shareholder(s) has been provided
- (199) No information of the minority shareholder(s) has been provided
- (200) No information of the minority shareholder(s) has been provided
- (201) The remaining 0.0001% is owned by Clínica Dávila v Servicios Médicos
- (202) The remaining 0.00004% is owned by Saden S.A.
- (203) The remaining 0.00004% is owned by Saden S.A.
- (204) The remaining 0.0017% is owned by Saden S.A.
- (205) The remaining 0.0001% is owned by Saden S.A.
- (206) The remaining 0.08% is owned by Clínica Dávila y Servicios Médicos S.A.
- (207) TBD
- (208) No information of the other shareholder(s) has been provided
- (209) The remaining 0.3% is owned by Inmobiliaria Apoguindo 3001 S.A.
- (210) Inmobiliaria Megapoq S.A owns 1 share (0,0000%)
- (211) The remaining 0.0001% is owned by Saden S.A.
- (212) The remaining 0.0008% is owned by Vida Tres Internacional S.A.
- (213) The remaining 0.01% is owned by Saden S.A.
- (214) Currently undergoing a liquidation procedure
- (215) No information of the other shareholder(s) has been provided
- (216) No information of the other shareholder(s) has been provided
- (217) Banmédica S.A. owns 9.67% and Promotora del Country S.A. (Colombia) owns 0.23%. This Patrimony has two business units (Conuntry and Hill).
- (218) The remaining 49.2% is owned by third party shareholders.

					11 1 1 1 1	A DEIA	L OF INSURANC	<u> </u>	IOLD	IIIO OOMII AII I					
1	2	3	4	5	6	7	8	9	10	11	12	13	14	15	16
											Туре	If			
											of Control	Control			
											(Ownership,	is		ls an	
						Name of Securities			Relation-		Board,	Owner-		SCA	
						Exchange		Domi-	ship		Management,	ship		Filing	
		NAIC				if Publicly Traded	Names of	ciliary	to		Attorney-in-Fact,	Provide		Re-	
Group		Company	ID	Federal		(U.S. or	Parent, Subsidiaries	Loca-	Reporting	Directly Controlled by	Influence,	Percen-	Ultimate Controlling	auired?	,
Code	Group Name	Code	Number	RSSD	CIK	International)	Or Affiliates	tion	Entity	(Name of Entity/Person)	Other)	tage	Entity(ies)/Person(s)	(Y/N)	*
		00000	98-1308130		0001363851		1070715 B.C. Unlimited Liability Company	CAN	NIA	OptumRx Group Holdings, Inc.	Ownership	100.000	UnitedHealth Group Incorporated	( /	+
		00000	27-2624551				310 Canyon Medical, LLC	CA	NI A	Monarch Management Services, Inc.	Ownership.	100.000	UnitedHealth Group Incorporated		
		00000	35-2607738				5995 Minnetonka, LLC	DE	NI A	UnitedHealthcare Insurance Company	Ownership	100.000	UnitedHealth Group Incorporated		
		00000	98-1401978				ABCO India Private Limited	IND	NI A	ABCO International Holdings, LLC	Ownership	99.000	UnitedHealth Group Incorporated		
		00000	98-1401978				ABCO India Private Limited	IND	NI A	The Advisory Board Company	Ownership	1.000	UnitedHealth Group Incorporated		
		00000					ABCO International Holdings, LLC	DE	NI A	The Advisory Board Company	Ownership	100.000	UnitedHealth Group Incorporated		
		00000	41-1913523				ACN Group IPA of New York, Inc.	NY	NI A	OptumHealth Care Solutions, LLC	Ownership	100.000	UnitedHealth Group Incorporated		
		00000	27-0015861				ACN Group of California, Inc.	CA	IA	OptumHealth Care Solutions, LLC	Ownership	100.000	. UnitedHealth Group Incorporated		
		00000					Administradora Clínica La Colina S.A.S.	COL	NI A	Banmédica Internacional SpA	Ownership	50.000	UnitedHealth Group Incorporated		1
		00000					Administradora Country S.A.	COL	NI A	Banmédica S.A.	Ownership	50.000	UnitedHealth Group Incorporated		1
		00000	00 4000005				Administradora Médica Centromed S.A.	CHL	NIA	Vidaintegra S.A.	Ownership	74.250	UnitedHealth Group Incorporated		2
		00000	26-4093335				Advanced Surgical Hospital, LLC		NI A	SCA Southwestern PA, LLC	Ownership	51.000	UnitedHealth Group Incorporated		1
		00000	47-5337115				Advocate Condell Ambulatory Surgery Center,	IL	NI A	Advocate-SCA Partners, LLC	Ownership.		UnitedHealth Group Incorporated		1
		00000	47-5557115				Advocate Sherman Ambulatory Surgery Center,	IL	NI A	Advocate-Sca Partners, LLC	. Owner Shi p	01.040	Onitednearth Group Incorporated		
		00000					LLC	IL	NIA	Advocate-SCA Partners, LLC	Ownership.	100.000	UnitedHealth Group Incorporated		
		00000					Advocate-SCA Holdings, LLC	DE	NIA	Surgical Care Affiliates, LLC	Ownership	100.000	UnitedHealth Group Incorporated		
		00000	47-4012497				Advocate-SCA Partners, LLC	DE	NIA	SCA-III inois, LLC	Ownership	51.000	UnitedHealth Group Incorporated		11
		00000	45-4171713				AHN Accountable Care Organization, LLC	IN	NIA	AHN Target Holdings, LLC	Ownership	100.000	UnitedHealth Group Incorporated		
		00000	35-2109566				AHN Central Services, LLC	IN	NI A	AHN Target Holdings, LLC	Ownership	100.000	UnitedHealth Group Incorporated		
		00000	35-2582899				AHN Target Holdings, LLC	DE	NI A	Collaborative Care Holdings, LLC	Ownership	80.100	UnitedHealth Group Incorporated		1
		00000	92-0080881				Alaska Surgery Center, Inc.	AK	NI A	SC Affiliates, LLC	Ownership	100.000	UnitedHealth Group Incorporated		
		00000					Aliansalud Entidad Promotora de Salud S.A	LOL	NI A	Banmédica S.A.	Ownership	76.290	UnitedHealth Group Incorporated		2
0707 l	UnitedHealth Group Incorporated	82406	35-1665915				All Savers Insurance Company	IN	IA	Golden Rule Financial Corporation	Ownership	100.000	UnitedHealth Group Incorporated		
							All Savers Life Insurance Company of								
0707 l	UnitedHealth Group Incorporated	73130	35-1744596				California	CA	IA	Golden Rule Financial Corporation	Ownership	100.000	UnitedHealth Group Incorporated		
		00000	27-1367127				Alliance Surgical Center, LLC	FL	NI A	SCA-Alliance, LLC	Ownership	64.856	UnitedHealth Group Incorporated		1
		00000	65-1095227				Ambient Healthcare, Inc.	FL	NI A	Ambient Holdings, Inc.	Ownership	100.000	UnitedHealth Group Incorporated		
		00000	45-2161438				Ambient Holdings, Inc.	DE	NI A	BriovaRx Infusion Services, Inc.	Ownership	100.000	UnitedHealth Group Incorporated		
		00000	45-4770582				American Health Network of Indiana Care	INI	NIA	AIBL Tours A Holdings - LLO	Ownership	100.000	Haidadha Idh Oann Iarra andad		
		00000	35-1930805				Organization, LLCAmerican Health Network of Indiana II, LLC	IN	NIA	AHN Target Holdings, LLCAHN Target Holdings, LLC	Ownership	100.000	UnitedHealth Group Incorporated UnitedHealth Group Incorporated		
0707	UnitedHealth Group Incorporated	52623	35-2108729				American Health Network of Indiana, LLC	IN	IA	AHN Target Holdings, LLC	Ownership	100.000	UnitedHealth Group Incorporated		
1010	officeunearth droup incorporated	92023	33-2100729				American Health Network of Ohio Care	IN	IA	Ann larget norunigs, LLC	ownersinp		Officeunearth Group Theorporated		
		00000	45-4132160				Organization, LLC	OH	NI A	AHN Target Holdings, LLC	Ownership	100.000	UnitedHealth Group Incorporated		
		00000	31-1424956				American Health Network of Ohio II, LLC	OH	NIA	AHN Target Holdings, LLC	Ownership	100.000	UnitedHealth Group Incorporated		1
		00000	31-1424957				American Health Network of Ohio, LLC	OH	NIA	AHN Target Holdings, LLC	Ownership.	100.000	UnitedHealth Group Incorporated		1
		00000	54-1743136		0001122263		AmeriChoice Corporation	DE	NIA	UnitedHealth Group Incorporated	Ownership.	100.000	UnitedHealth Group Incorporated		
		00000	54-1743141				AmeriChoice Health Services, Inc.	DE	NI A	AmeriChoice Corporation	Ownership	100.000	UnitedHealth Group Incorporated		
0707 l	UnitedHealth Group Incorporated	95497	22-3368602				AmeriChoice of New Jersey, Inc.	NJ	IA	AmeriChoice Corporation	Ownership	100.000	UnitedHealth Group Incorporated		
										Amil Assistência Médica Internacional S.A.					
		00000	98-1108620				Amico Saúde Ltda.	BRA	NI A		Ownership	98.928	UnitedHealth Group Incorporated		
		1								Cemed Care - Empresa de Atendimento Clínic	0				
		00000	98-1108620				Amico Saúde Ltda.	BRA	NI A	Geral Ltda.	Ownership	1.072	.UnitedHealth Group Incorporated		<b></b>
										Polar II Fundo de Investimento em					
		00000	ļ		0001447698		Amil Assistência Médica Internacional S.A	BRA	NI A	Participações Multiestrategia	Ownership	91.810	UnitedHealth Group Incorporated		4
								224		Esho — Empresa de Serviços Hospitalares	l	00.055	I		
		00000	98-1109085				Amil Clinical Research Participações Ltda	BRA	NI A	S.A	Ownership	99.950	UnitedHealth Group Incorporated		- <del></del>
		00000	00 4400005				Anii Olinini Dannal Dati ana	DD4	AU. A	Cemed Care - Empresa de Atendimento Clínico	0	0.050	Halfard Inc. 146 Const.		
		00000	98-1109085				Amil Clinical Research Participações Ltda	BRA	NI A	Geral Ltda	Ownership	0.050	UnitedHealth Group Incorporated	l	·
		00000	00 1120212				AMIL International	LIIV	NII A	Amili Assistencia Medica Internacional S.A.	Ownership	100.000	United Health Cray Incorporated		
		00000	98-1138212				AMIL InternationalAnálisis Clínicos ML S.A.C.	LUX PER	NIA	Pacífico S.A. Entidad Prestadora de Salud .	Ownership	100.000 99.990	UnitedHealth Group Incorporated UnitedHealth Group Incorporated		1
		00000	36-4210293					PER	NIA	NSC Lancaster, LLC	Ownership				1
		UUUUU	30-42 10293				Antelope Valley Surgery Center, L.P	JUA	INI A	NOU Lancaster, LLU	Owner Strip	01.240	UnitedHealth Group Incorporated		a

						_	L OF INSURANC	_				10			<del></del>	- 10
1	2	3	4	5	6	7	8	9	10	11	_12	13	14		15	16
											Туре	lf				
											of Control	Control				
											(Ownership,	is		1.1	ls an	
						Name of Securities			Relation-		Board,	Owner-			SCA	
								D:								
						Exchange		Domi-	ship		Management,	ship			Filing	
		NAIC				if Publicly Traded	Names of	ciliary	to		Attorney-in-Fact,	Provide			Re-	
Group		Company	ID	Federal		(U.S. or	Parent, Subsidiaries	Loca-	Reporting	Directly Controlled by	Influence,	Percen-	Ultimate Controlling	qι	uired?	
Code	Group Name	Code	Number	RSSD	CIK	International)	Or Affiliates	tion	Entity	(Name of Entity/Person)	Other)	tage	Entity(ies)/Person(s)	. (	(Y/N)	*
		00000	27-2068687				AppleCare Medical Management, LLC	DE	NIA	Collaborative Care Holdings, LLC	Ownership	100.000	UnitedHealth Group Incorporated			
		00000	98-1399975				Aguitania Chilean Holding SpA	CHL	NIA	Bordeaux UK Holdings II Limited	Ownership.	100.000	UnitedHealth Group Incorporated			
		00000	30-1033313				Aguitania Holding SpA	CHL	NIA	Bordeaux UK Holdings II Limited	Ownership	100.000	UnitedHealth Group Incorporated			
		00000	46-2728964				Arise Healthcare System, LLC	DE	NIA	SCA Austin Medical Center Holdings, LLC	Ownership	52.800	.UnitedHealth Group Incorporated			1
		00000	86-0813232					AZ			Ownership	100.000				
			80-0813232				Arizona Physicians IPA, Inc.		IA	UnitedHealthcare, Inc.			UnitedHealth Group Incorporated			
		00000					ASC Connecticut Holdings, LLC	DE	NI A	Surgical Care Affiliates, LLC	Ownership	100.000	UnitedHealth Group Incorporated			
		00000	46-3907136				ASC Holdings of New Jersey, LLC	NJ	NI A	SC Affiliates, LLC	Ownership	100.000	UnitedHealth Group Incorporated			
		00000	95-4348431				ASC Network, LLC	DE	NI A	Surgical Care Affiliates, LLC	Ownership	100.000	.UnitedHealth Group Incorporated			
		00000	90-0369702				ASI Global, LLC	TX	NIA	FrontierMEDEX, Inc.	Ownership	100.000	UnitedHealth Group Incorporated			
		00000	26-3878957				AssuranceRx, LLC	AL	NI A	BriovaRx, LLC	Ownership	100.000	UnitedHealth Group Incorporated			
		00000	45-4014891				Athens ASC Holdings, LLC	GA	NI A	SCA Athens, LLC	Ownership	53.000	UnitedHealth Group Incorporated			1
		00000	47-0990056		0001529111		Audax Health Solutions, LLC	DE	NI A	Rally Health, Inc.	Ownership	100.000	. UnitedHealth Group Incorporated			
		00000	80-0368187		l		Aveta Arizona, Inc.	AZ	NI A	NAMM Holdings, Inc.	Ownership	_100.000	UnitedHealth Group Incorporated			
		00000	90-0632302				Aveta Health Solutions Inc.	DE	NI A	NAMM Holdings, Inc.	Ownership.	_100.000	UnitedHealth Group Incorporated			
		00000	20-4057813		0001355487		Aveta Inc.	DE	NIA	Collaborative Care Holdings, LLC	Ownership.	100.000	UnitedHealth Group Incorporated			
		00000	27-2823524		0001000407		Aveta Kansas City, Inc.	KS	NIA	NAMM Holdings. Inc.	Ownership.	100.000	. UnitedHealth Group Incorporated			
		00000	36-4704309				Aveta Tennessee, Inc	DE	NIA	NAMM Holdings, Inc.	Ownership	100.000	UnitedHealth Group Incorporated			
		00000	30-0842394				AxelaCare Intermediate Holdings, LLC	DE	NIA	OptumRx. Inc.	Owner ship	100.000				
													UnitedHealth Group Incorporated			
		00000	61-1708598				AxelaCare, LLC	DE	NI A	AxelaCare Intermediate Holdings, LLC	Ownership	100.000	UnitedHealth Group Incorporated			
		00000	72-1097827				B.R.A.S.S. Partnership in Commendam	LA	NI A	Surgery Center Holding, LLC	Ownership	74.940	_UnitedHealth Group Incorporated			6
							Bakersfield Physicians Plaza Surgical Center,									
		00000	62-1601443				L.P	TN	NIA	Bakersfield-SC, LLC	Ownership	96.000	_UnitedHealth Group Incorporated			7
		00000	62-1601445				Bakersfield-SC, LLC	DE	NI A	SC Affiliates, LLC	Ownership	100.000	UnitedHealth Group Incorporated			
		00000					Banmédica Colombia SpA	COL	NIA	Banmédica Internacional SpA	Ownership	100.000	UnitedHealth Group Incorporated			
		00000					Banmédica Internacional SpA	CHL	NI A	Banmédica S.A.	Ownership	99.000	UnitedHealth Group Incorporated			
		00000					Banmédica Internacional SpA	CHL	NI A	Saden S.A.	Ownership.	1.000	UnitedHealth Group Incorporated			
		00000					Banmédica S.A.	CHL	NIA	Bordeaux Holding SpA	Ownership	95.900	UnitedHealth Group Incorporated			2
		00000	47-4504390				Beach Surgical Holdings III, LLC	CA	NI A	Surgicare of La Veta, Inc.	Ownership	68.860	UnitedHealth Group Incorporated			1
		00000	88-0267857				Behavioral Healthcare Options, Inc.	NV	NIA	Sierra Health Services, Inc.	Ownership.	100.000	UnitedHealth Group Incorporated			
		00000	63-0847380				Birmingham Outpatient Surgical Center, LLC	DE	NIA	Surgery Center Holding, LLC	Ownership	100.000	UnitedHealth Group Incorporated			
		00000	. 00-0047000				Blackstone Valley Surgicare Acquisition, L.P.	UL		ourgery center norunny, LLC	Owner Sirrp	100.000	on teu learth droup meorporated			
		00000	20-5337793				brackstone variey surgicare acquisition, L.F.	RI	NIA	Dissistant Valley Consisses OD 110	Ownership	99.000	Illa i A call to a labor Construction of the call			8
										Blackstone Valley Surgicare GP, LLC			UnitedHealth Group Incorporated			8
		00000	05-0359457				Blackstone Valley Surgicare GP, LLC	RI	NI A	Surgery Center Holding, LLC	Ownership	100.000	UnitedHealth Group Incorporated			
		00000	27-2241593				Blue Ridge GP, LLC	NC	NI A	SCA-Blue Ridge, LLC	Ownership	100.000	UnitedHealth Group Incorporated			
		00000	98-1396690				Bordeaux (Barbados) Holdings I, SRL	BRB	NI A	UnitedHealth Group International L.P	Ownership	100.000	UnitedHealth Group Incorporated			
		00000	98-1396559				Bordeaux (Barbados) Holdings II, SRL	BRB	NI A	Bordeaux (Barbados) Holdings I, SRL	Ownership	100.000	UnitedHealth Group Incorporated			
		00000	98-1403634				Bordeaux (Barbados) Holdings III, SRL	BRB	NI A	Bordeaux (Barbados) Holdings II, SRL	Ownership	100.000	UnitedHealth Group Incorporated			
<sub>1</sub>		00000	98-1398490				Bordeaux Holding SpA	CHL	NI A	Aquitania Chilean Holding SpA	Ownership	100.000	UnitedHealth Group Incorporated			
		00000	82-3147824				Bordeaux International Holdings, Inc.	DE	NI A	UnitedHealth Group Incorporated	Ownership	100.000	UnitedHealth Group Incorporated			
		00000	98-1390574				Bordeaux UK Holdings I Limited	GBR	NI A	Bordeaux International Holdings, Inc.	Ownership	100.000	UnitedHealth Group Incorporated			
		00000	98-1391914				Bordeaux UK Holdings II Limited	GBR	NI A	Bordeaux UK Holdings I Limited	Ownership.	100.000	UnitedHealth Group Incorporated			
		00000	98-1389224				Bordeaux UK Holdings III Limited	GBR	NIA	Bordeaux UK Holdings II Limited	Ownership.	100.000	UnitedHealth Group Incorporated			
							Bordeadx of hordings in Emilited			Amil Assistência Médica Internacional S.A.	owner strip.		on tearcartir aroup meorporatea			
		00000	98-1112673				Bosque Medical Center Ltda.	BRA	NI A	Amili Assistancia maaraa internacional o.A.	Ownership	82.581	UnitedHealth Group Incorporated			
		00000	90-1112073				bosque medical center Ltda	DNA	NI A	Falsa Farance de Constitue Harristalance	Owner Strip	100.201	Junitednearth Group Incorporated			
		00000	00 4440070				D W II 1 O 4 141	DDA	A11.A	Esho — Empresa de Serviços Hospitalares	0 1:	47 440				
		00000	98-1112673				Bosque Medical Center Ltda.	BRA	NI A	S.A	Ownership	17.419	UnitedHealth Group Incorporated			
		00000					Brevard Specialty Surgery Center, LLC	FL	NI A	Melbourne Surgery Center, LLC	Ownership	100.000	UnitedHealth Group Incorporated			
		00000	11-2997132				BriovaRx Infusion Services 100, Inc.	NY	NI A	BriovaRx Infusion Services, Inc	Ownership	100.000	.UnitedHealth Group Incorporated			
		00000	11-3485985				BriovaRx Infusion Services 101, Inc.	NY	NIA	BriovaRx Infusion Services 100, Inc	Ownership	100.000	UnitedHealth Group Incorporated			
		00000	90-0884047				BriovaRx Infusion Services 102, LLC	DE	NI A	BriovaRx Infusion Services, Inc.	Ownership	100.000	UnitedHealth Group Incorporated			
		00000	27-1533840				BriovaRx Infusion Services 103, LLC	DE	NIA	Serquinox Holdings LLC	Ownership	100.000	UnitedHealth Group Incorporated			
		00000	57-0861358				BriovaRx Infusion Services 200, Inc.	SC	NI A	Ambient Healthcare, Inc.	Ownership	100.000	UnitedHealth Group Incorporated			
		00000	55-0802777				BriovaRx Infusion Services 201, Inc.	FL	NIA	Ambient Healthcare, Inc.	Ownership	100.000	UnitedHealth Group Incorporated			
		00000	20-4881413				BriovaRx Infusion Services 202, Inc.	FL	NIA	Ambient Healthcare, Inc.	Ownership	100.000	UnitedHealth Group Incorporated			
		00000	(1 PI 00P"04				טווטישוא ווועסוטוו טכויועכס בטב, וווע			minutorit roattiloate, Illo.	omioi siri p	100.000	- por rouncarin uroup moorporateu			

				ΓA		A - DE I AI	L OF INSURANC	, C [	JOLD	HING COMPAINT	SISIEIVI				
1	2	3	4	5	6	7	8	9	10	11	12	13	14	15	16
											Type	If			
											of Control	Control			1
											(Ownership,	is		ls an	
						Name of Securities			Relation-		Board,	Owner-		SCA	
						Exchange		Domi-	ship		Management,	ship		Filina	
		NAIC				if Publicly Traded	Names of	ciliary	to		Attorney-in-Fact,	Provide		Re-	1
Group		Company	ID	Federal		(U.S. or	Parent, Subsidiaries	Loca-	Reporting	Directly Controlled by	Influence,	Percen-	Ultimate Controlling	quired?	
Code	Group Name	Code	Number	RSSD	CIK	International)	Or Affiliates	tion	Entity	(Name of Entity/Person)	Other)	tage	Entity(ies)/Person(s)	(Y/N)	*
Code	Group Name	00000	33-1012700	NOOD	CIIX	international)	BriovaRx Infusion Services 203, Inc.	FL	NIA	Ambient Healthcare, Inc.	Ownership	100.000	UnitedHealth Group Incorporated	(1/11)	$\vdash \!\!\!\!\!\!\!\!\!\!\!\!\!\!\!\!\!\!\!\!\!\!\!\!\!\!\!\!\!\!\!\!\!\!\!\!$
		00000	55-0802774				BriovaRx Infusion Services 204, Inc.	FL	NIA	Ambient Healthcare, Inc.	Ownership	100.000	UnitedHealth Group Incorporated		
		00000	26-3738273				BriovaRx Infusion Services 205, Inc.	FL	NIA	Ambient Healthcare, Inc.	Ownership	100.000	UnitedHealth Group Incorporated		
		00000	63-1284325				BriovaRx Infusion Services 206, Inc.	AL	NI A	Ambient Healthcare, Inc.	Ownership	100.000	UnitedHealth Group Incorporated		[
		00000	63-0964525				BriovaRx Infusion Services 207, Inc.	AL	NIA	BriovaRx Infusion Services 206, Inc.	Ownership	100.000	UnitedHealth Group Incorporated		
		00000	20-4963945				BriovaRx Infusion Services 208, Inc	NC	NI A	Ambient Healthcare, Inc.	Ownership	100.000	UnitedHealth Group Incorporated		
		00000	55-0802779				BriovaRx Infusion Services 209, Inc.	GA	NIA	Ambient Healthcare, Inc.	Ownership	100.000	UnitedHealth Group Incorporated		ļl
		00000	75-2196224				BriovaRx Infusion Services 301, LP	0K	NI A	BriovaRx Infusion Services, Inc	Ownership	99.950	UnitedHealth Group Incorporated		
		00000	75-2196224				BriovaRx Infusion Services 301, LP	0K	NI A	BriovaRx Infusion Services 305, LLC	Ownership	0.050	UnitedHealth Group Incorporated		
		00000	27-0668812				BriovaRx Infusion Services 302, LLC	NE	NI A	BriovaRx Infusion Services, Inc.	Ownership	100.000	UnitedHealth Group Incorporated		
		00000	26-2565032				BriovaRx Infusion Services 305, LLC	DE	NI A	BriovaRx Infusion Services, Inc.	Ownership	100.000	UnitedHealth Group Incorporated		
		00000	20-3741084				BriovaRx Infusion Services 308, LLC	AZ	NIA NIA	SCP Specialty Infusion, LLC	Ownership	100.000	UnitedHealth Group Incorporated UnitedHealth Group Incorporated		
		00000	26-4312858				BriovaRx Infusion Services 401, LLC BriovaRx Infusion Services 402, LLC	CA	NI A NI A	SCP Specialty Infusion, LLC	Ownership	100.000	UnitedHealth Group Incorporated		
		00000	47-0941801				BriovaRx Infusion Services 402, LLC	CA	NIA	SCP Specialty Infusion, LLC	Ownership	100.000	UnitedHealth Group Incorporated		
		00000	93-1103256				BriovaRx Infusion Services 404, LLC	OR	NIA	SCP Specialty Infusion, LLC	Ownership	100.000	UnitedHealth Group Incorporated		
		00000	27-3918706		0001507772		BriovaRx Infusion Services, Inc.	DE	NIA	AxelaCare. LLC	Ownership	100.000	UnitedHealth Group Incorporated		
		00000	20-4515146				BriovaRx of California, Inc.	CA	NIA	Salveo Specialty Pharmacy, Inc.	Ownership	100.000	UnitedHealth Group Incorporated		
		00000	11-3647935				BriovaRx of Florida, Inc.	DE	NI A	OptumRx PBM of Illinois, Inc	Ownership	100.000	UnitedHealth Group Incorporated		<u>                                     </u>
		00000	27-1930321				BriovaRx of Georgia, LLC	AL	NI A	BriovaRx, LLC	Ownership	100.000	UnitedHealth Group Incorporated		
		00000	46-2731176				BriovaRx of Indiana, LLC	IN	NI A	OptumRx PBM of Illinois, Inc.	Ownership	100.000	UnitedHealth Group Incorporated		
		00000	46-2790537				BriovaRx of Louisiana, L.L.C.	LA	NI A	BriovaRx, LLC	Ownership	100.000	UnitedHealth Group Incorporated		
		00000	01-0516051		0001601630		BriovaRx of Maine, Inc.	ME	NI A	OptumRx PBM of Illinois, Inc.	Ownership	100.000	UnitedHealth Group Incorporated		
		00000	27-3331130				BriovaRx of Massachusetts, LLC	MA	NI A	OptumRx PBM of Illinois, Inc.	Ownership	100.000	UnitedHealth Group Incorporated		
		00000 00000	45-2532834 74-3103518				BriovaRx of Nevada, LLC	NY	NI A NI A	OptumRx PBM of Illinois, Inc	Ownership	100.000	UnitedHealth Group Incorporated UnitedHealth Group Incorporated		
		00000	20-2719823				Briovanx of New York, Inc.	TX	NIA	BriovaRx of Florida, Inc.	Ownership	100.000	UnitedHealth Group Incorporated		
		00000	82-4030553				BriovaRx Specialty, LLC	DE	NIA	OptumRx Administrative Services, LLC	Ownership	100.000	UnitedHealth Group Incorporated		
		00000	55-0824381		0001601629		BriovaRx. LLC	AL	NIA	BriovaRx of Maine. Inc.	Ownership	100.000	UnitedHealth Group Incorporated		
		00000	61-1732160				California MedTrans Network IPA LLC	CA	NI A	California MedTrans Network MSO LLC	Ownership	100.000	UnitedHealth Group Incorporated		
		00000	36-4780748				California MedTrans Network MSO LLC	CA	NI A	National MedTrans, LLC	Ownership	100.000	UnitedHealth Group Incorporated		
		00000	52-1597484				Camp Hill-SCA Centers, LLC	DE	NIA	SC Affiliates, LLC	Ownership	100.000	UnitedHealth Group Incorporated		ļl
		00000	46-1981651				Cardio Management, Inc.	DE	NI A	OrthoNet Holdings, Inc.	Ownership	100.000	UnitedHealth Group Incorporated		
		00000	20-8375685				Care Improvement Plus Group Management, LLC	MD	NI A	XLHealth Corporation	Ownership	100.000	UnitedHealth Group Incorporated		
0707	United lands to Cross Incompany	10550	4E 4070004				Care Improvement Plus of Texas Insurance	TV	1.4	VI Health Corresponding	O-manahi -	100 000	United to Cray Incorporated		
0707	UnitedHealth Group Incorporated	12558	45-4976934				Company	TX	IA	XLHealth Corporation	Ownership	100.000	UnitedHealth Group Incorporated		
0707	UnitedHealth Group Incorporated	12567	20-3888112				Company	AR	IA	XLHealth Corporation	Ownership	100.000	UnitedHealth Group Incorporated		
וטוע	on touriearth droup fileorporated	12007	20-0000112				Care Improvement Plus Wisconsin Insurance	VIJ		Λωιναιτίι ουιρυιατίοι	omidianip		om tourisartii uruup muurpurateu		
0707	UnitedHealth Group Incorporated	14041	27-5038136				Company	WI	IA	XLHealth Corporation	Ownership	100.000	UnitedHealth Group Incorporated		
		00000	98-1328471				Casa de Saúde Santa Therezinha S.A.	BRA	NI A	Hospital Alvorada de Taguatinga Ltda.	Ownership	100.000	UnitedHealth Group Incorporated		[
		00000	20-5807941				Catalyst360, LLC	DE	NI A	Optum Services, Inc.	Ownership	100.000	UnitedHealth Group Incorporated		<u>                                     </u>
		00000	46-0666840		0001600768		Catamaran Health Solutions, LLC	DE	NIA	OptumRx Administrative Services, LLC	Ownership	100.000	UnitedHealth Group Incorporated		ļl
		00000	80-0870454		0001600637		Catamaran Holdings I, LLC	DE	NI A	OptumRx Group Holdings, Inc.	Ownership	100.000	UnitedHealth Group Incorporated		
		00000	20-0218027				Catamaran IPA III, Inc.	NY	NI A	OptumRx PBM of Maryland, LLC	Ownership	100.000	UnitedHealth Group Incorporated		
		00000	27-3419292				Catamaran of Pennsylvania, LLC	DE	NI A	Catamaran Health Solutions, LLC	Ownership	100.000	UnitedHealth Group Incorporated		
		00000	26-1424534 16-1767416				Catamaran PBM of Puerto Rico, LLC	NV	NIA NIA	OptumRx PBM of Maryland, LLC	Ownership	100.000	UnitedHealth Group Incorporated		
		00000	98-1069737		0001600973		Catamaran PD of Pennsylvania, LLC Catamaran S.á.r.I.	PA	NIA	Catamaran of Pennsylvania, LLC UnitedHealthcare International IV B.V	Ownership	100.000	UnitedHealth Group Incorporated UnitedHealth Group Incorporated		
		00000	27-2533497		0001000313		Cedar Park Surgery Center, LLC	TX	NIA	SCA Cedar Park Holdings, LLC	Ownership	55.550	UnitedHealth Group Incorporated		1
		0000					Cemed Care - Empresa de Atendimento Clínico	۱ /		Amil Assistência Médica Internacional S.A.	omioi diri p		om touriour in oroup incorporated		
l		00000	98-1111491	l			Geral Ltda.	BRA	NI A		Ownership	100.000	UnitedHealth Group Incorporated		1
							Cemed Care - Empresa de Atendimento Clínico				1				
I		00000	98-1111491	l			Geral Ltda.	BRA	NI A	Amico Saúde Ltda.	Ownership	0.000	UnitedHealth Group Incorporated		1 1

				PA		A - DE I AI	L OF INSURANC	, C I	TULL	HING COMPANT	SISIEIVI				
1	2	3	4	5	6	7	8	9	10	11	12	13	14	15	16
		_									Type	If			-
											of Control	Control			
											(Ownership,	is		Is an	
						Name of Securities			Relation-		Board,	Owner-		SCA	
						Exchange		Domi-	ship		Management,	ship		Filina	
		NIAIO					Name of		- P			- 1		5	
		NAIC				if Publicly Traded	Names of	ciliary	to	5: " 6 : " 11	Attorney-in-Fact,	Provide		Re-	
Group		Company	ID.	Federal		(U.S. or	Parent, Subsidiaries	Loca-	Reporting	Directly Controlled by	Influence,	Percen-	Ultimate Controlling	quired?	
Code	Group Name	Code	Number	RSSD	CIK	International)	Or Affiliates	tion	Entity	(Name of Entity/Person)	Other)	tage	Entity(ies)/Person(s)	(Y/N)	*
		00000					Central de Compras SpA	CHL	NI A	Inversiones Clínicas Santa María S.A	Ownership	100.000	UnitedHealth Group Incorporated		
		00000	45-4131797				Central Indiana Care Organization, LLC	IN	NI A	AHN Target Holdings, LLC	Ownership	100.000	UnitedHealth Group Incorporated		
		00000	45-5600514				Central Ohio Care Organization, LLC	H	NI A	AHN Target Holdings, LLC	Ownership	100.000	UnitedHealth Group Incorporated		
		00000					CentrifyHealth, LLC	DE	NI A	UnitedHealth Group Incorporated	Ownership	100.000	UnitedHealth Group Incorporated		
		00000					CentriHealth Corporation	CAN	NI A	CentrifyHealth, LLC	Ownership	100.000	UnitedHealth Group Incorporated		
		00000					CentriHealth UK Limited	GBR	NI A	CentrifyHealth, LLC	Ownership	100.000	UnitedHealth Group Incorporated		
							Centro de Entrenamiento en Reanimación y					20.000			
		00000	+				Prevención Limitada (CERP)	CHL	NI A	Clínica Dávila y Servicios Médicos S.A	Ownership	99.000	UnitedHealth Group Incorporated		
		00000					Centro de Entrenamiento en Reanimación y	OL#	NII A	Carriadas Internadas de Colont I da	Ownership	4 000	United the Cray Income		
		00000					Prevención Limitada (CERP) Centro de Servicios Compartidos Banmédica	CHL	NI A	Servicios Integrados de Salud Ltda	Ownership	1.000	UnitedHealth Group Incorporated		
		00000					S A	<u>C</u> HL	NIA	Banmédica S.A.	Ownership.	99.900	United Health Group Image and ted		
		00000					Centro de Servicios Compartidos Banmédica	nL	NI A	Darmeurca S.A.	owner strip	006.86	UnitedHealth Group Incorporated		
		00000					S.A.	CHL	NIA	Clínica Santa María S.A.	Ownership.	0.100	UnitedHealth Group Incorporated		
		00000					Centro Médico Odontológico Americano S.A.C.	PER	NIA	Pacífico S.A. Entidad Prestadora de Salud .	Owner ship		UnitedHealth Group Incorporated		4
		00000					Centro Medico Odontologico Americano S.A.C	ren	NI A	Esho — Empresa de Serviços Hospitalares	owner srrp	00.000	Unitednearth Group incorporated		1
		00000	98-1310461				Centro Médico PJ Ltda.	_BRA	NIA	e v	Ownership	100.000	UnitedHealth Group Incorporated		
		00000	. 30-1310401				Centro medico FJ Ltda	DNA	NI /L	Cemed Care - Empresa de Atendimento Clínico		100.000	. Officeunearth droup incorporated		
		00000	98-1310461				Centro Médico PJ Ltda.	BRA	NIA	Geral Ltda.	Ownership	0.000	UnitedHealth Group Incorporated		
		00000	. 30-1310401				Centro Medico 13 Etda:	CHL	NIA	Administradora Médica Centromed S.A.	Ownership	93.450	UnitedHealth Group Incorporated		2
		00000					Centros Médicos y Dentales Multimed Ltda	CHL	NIA	Omesa S.A.	Ownership	99.990	UnitedHealth Group Incorporated		
		00000					Centros Médicos y Dentales Multimed Ltda	CHL	NI A	Clínica Dávila y Servicios Médicos S.A.	Ownership	0.010	UnitedHealth Group Incorporated		
		00000	46-1454664				Channel Islands Surgicenter Properties, LLC	CA	NIA	SCA Holding Company, Inc.	Ownership	62.743	UnitedHealth Group Incorporated		1
		00000	62-1262567				Charlotte-SC, LLC	DE	NIA	SC Affiliates. LLC	Ownership	100.000	UnitedHealth Group Incorporated		
		00000	26-2389638				Childrens Surgery Center, LLC	FL	NI A	SCA-Central Florida, LLC	Ownership		UnitedHealth Group Incorporated		1
		00000	98-1093539				ChinaGate (Hong Kong) Limited	HKG	NIA	Optum, Inc.	Ownership	100.000	UnitedHealth Group Incorporated		
		00000	62-1510209				Citrus Regional Surgery Center, L.P.	TN	NI A	SCA-Citrus, Inc.	Ownership	57.000	UnitedHealth Group Incorporated		9
		00000					Clínica Alameda S.A.	CHL	NI A	Vidaintegra S.A.	Ownership	99.841	UnitedHealth Group Incorporated		
		00000					Clínica Alameda S.A.	CHL	NI A	Saden S.A.	Ownership	0.159	UnitedHealth Group Incorporated		
		00000					Clínica Bío Bío S.A.	CHL	NI A	Inversiones Clínicas Santa María S.A	Ownership	100.000	UnitedHealth Group Incorporated		
		00000					Clínica Bío Bío S.A.	CHL	NI A	Banmédica S.A.	Ownership	0.000	UnitedHealth Group Incorporated		
		00000					Clínica Ciudad del Mar S.A.	<u>C</u> HL	NI A	Inversiones Clínicas Santa María S.A	Ownership	100.000	UnitedHealth Group Incorporated		
		00000					Clínica Ciudad del Mar S.A.	CHL	NI A	Banmédica S.A.	Ownership	0.000	UnitedHealth Group Incorporated		
		00000	ļ				Clínica Dávila y Servicios Médicos S.A	CHL	NI A	Banmédica S.A.	Ownership	99.991	UnitedHealth Group Incorporated		
		00000	ł				Clínica Dávila y Servicios Médicos S.A	CHL	NI A	Clínica Santa María S.A.	Ownership	0.009	UnitedHealth Group Incorporated		
		00000	ł				Clínica del Country S.A.	COL	NIA	Banmédica Internacional SpA	Ownership	50.000	UnitedHealth Group Incorporated		1
			00 105				Clínica Médico Cirúrgica de Santa Tecla, S.A.	DE-		. , , , , , , , , , , , , , , , , , , ,			l		
		00000	98-1350667					PRT	NI A	Lusíadas, SGPS, S.A.	Ownership	100.000	UnitedHealth Group Incorporated		
		00000	00 4007005				Clinica Oftalmologica Danilo de Castro	DD4	NII A			00.007			
		00000	98-1337965				Sociedade Simples	BRA	NI A	Hospital Alvorada de Taguatinga Ltda	Ownership	99.667	UnitedHealth Group Incorporated		
		00000	98-1337965				Clinica Oftalmologica Danilo de Castro Sociedade Simples	BRA	NIA	Lotten-Eyes Oftalmologia Clinica e Cirurgica Ltda.	0	0.333	Heider Heeldhofen Connection Control		
		00000	. 98-1337965				Clínica San Borja (La Esperanza del Perú	BHA	NI A	Cirurgica Ltda.	Ownership	U.333	UnitedHealth Group Incorporated		
		00000					S.A.)	PER	NI A	Pacífico S.A. Entidad Prestadora de Salud .	Ownership	99.990	United Health Group Image and tod		4
		00000	1				Clínica San Felipe S.A.	PER	NIA	Pacífico S.A. Entidad Prestadora de Salud . Pacífico S.A. Entidad Prestadora de Salud .	Ownership	93.740	UnitedHealth Group Incorporated UnitedHealth Group Incorporated		1
		00000	1				Clínica Sánchez Ferrer S.A.	PER	NIA	Pacífico S.A. Entidad Prestadora de Salud . Pacífico S.A. Entidad Prestadora de Salud .	Ownership	99.990	UnitedHealth Group Incorporated		1
		00000	1				Clínica Santa María S.A.	PEK	NIA	Banmédica S.A. Entidad Prestadora de Salud .	Ownership	99.433	UnitedHealth Group Incorporated		2
		00000					Clínica Vespucio S.A.		NIA	Inversiones Clínicas Santa María S.A.	Ownership	99.433	UnitedHealth Group Incorporated		4
		00000	1				Clínica Vespucio S.A.	CHL	NIA	Banmédica S.A.	Ownership	0.000	UnitedHealth Group Incorporated		
		00000	98-1350671				CLISA — Clínica de Santo António, S.A	PRT	NIA	Lusíadas, SGPS, S.A.	Ownership	100.000	UnitedHealth Group Incorporated		
		00000	10000/1				CMO — Centro Médico de Oftalmologia S/S Ltda.	(11		Luoi audo, oui o, o.n.	omiol silip		Sin tourious til di dup illious pos a teu		
		00000	98-1337968				Since Scritto modico de ortaniologia 5/5 Etda.	BRA	NIA	Hospital Alvorada de Taguatinga Ltda	Ownership	99.000	UnitedHealth Group Incorporated		
							CMO — Centro Médico de Oftalmologia S/S Ltda.			Lotten-Eyes Oftalmologia Clinica e			Sin tou out the droup moorporatou		
		00000	98-1337968				S SS Would do of talliologia 0/0 Etda.	BRA	NI A	Cirurgica Ltda.	Ownership	1.000	UnitedHealth Group Incorporated		
								1							

										ING COMPANY					
1	2	3	4	5	6	7	8	9	10	11	12	13	14	15	16
											Type	If			Ĭ
											of Control	Control			Ĭ
											(Ownership,	is		ls an	1
						Name of Securities			Relation-		Board,	Owner-		SCA	
						Exchange		Domi-	ship		Management,	ship		Filing	
		NAIC				if Publicly Traded	Names of	ciliary	to		Attorney-in-Fact,	Provide		Re-	
Group		Company	ID	Federal		(U.S. or	Parent, Subsidiaries	Loca-	Reporting	Directly Controlled by	Influence,	Percen-	Ultimate Controlling	quired?	Ĭ
Code	Group Name	Code	Number	RSSD	CIK	International)	Or Affiliates	tion	Entity	(Name of Entity/Person)	Other)	tage	Entity(ies)/Person(s)	(Y/N)	*
							CMS — Central de Manipulação e Serviços			COI — Clínicas Oncológicas Integradas S.A.					
		00000	98-1277015				Farmacêuticos S.A.	BRA	NI A		Ownership	100.000	UnitedHealth Group Incorporated		
		00000	71-0873411				CNIC Health Solutions, Inc.	CO	NIA	Rocky Mountain HealthCare Options, Inc	Ownership	100.000	UnitedHealth Group Incorporated		
		00000	56-2674371				Coachella Valley Physicians of PrimeCare,	CA	NIA	PrimeCare Medical Network, Inc.	Ownership	100.000	UnitedHealth Group Incorporated		Ĭ
		00000	30-20/43/1				Coalition for Advanced Pharmacy Services,	UA	NI A	Filmedate medical Network, Inc.	owner strip				
		00000	27-1193028		0001600967		Inc.	DE	NIA	Catamaran Health Solutions, LLC	Ownership	100.000	UnitedHealth Group Incorporated		Ĭ
		00000	98-1276040		0001000001		COI — Clínicas Oncológicas Integradas S.A	BRA	NI A	COI Participações S.A.	Ownership.	100.000	UnitedHealth Group Incorporated		
										Esho — Empresa de Serviços Hospitalares					
		00000	98-1275801				COI Participações S.A.	BRA	NI A	S.A	Ownership		UnitedHealth Group Incorporated		2
			27-2337616				Collaborative Care Holdings, LLC	DE	NI A	OptumHealth Holdings, LLC	Ownership	100.000	UnitedHealth Group Incorporated		
			27-2337487				Collaborative Care Services, Inc.	DE	NI A	Collaborative Care Holdings, LLC	Ownership	100.000	UnitedHealth Group Incorporated		
		00000	27-3470466				Collaborative Care Solutions, LLC	DE	NI A	Collaborative Care Services, Inc.	Ownership	100.000	UnitedHealth Group Incorporated	[	ļ
		00000	45-2614005				Collaborative Realty, LLC	NY	NI A	Collaborative Care Holdings, LLC	Ownership	100.000	UnitedHealth Group Incorporated		ļ
		00000					Colmedica Medicina Prepagada	COL	NI A	Banmédica S.A.	Ownership	76.270	UnitedHealth Group Incorporated		2
		00000	84-1160450				Colorado Springs Surgery Center, Ltd.	CO	NI A	SCA-Colorado Springs, LLC	Ownership	51.000	UnitedHealth Group Incorporated		10
		00000	11-3647007				Comfort Care Transportation, LLC	TX	NI A	WellMed Medical Management, Inc	Ownership	100.000	UnitedHealth Group Incorporated		·
		00000	06-1592173				Connecticut Surgery Center, Limited	CT	NI A	Commentiant Surgical Conton IIIC	Ownership	51.000	United the Crew Incompared		1 44
		00000	26-1313646				Partnership	CT DE	NIA	Connecticut Surgical Center, LLC Connecticut Surgical Center, LLC	Ownership		UnitedHealth Group Incorporated UnitedHealth Group Incorporated		11
		00000	06-1156342				Connecticut Surgical Center, LLC	DE	NIA	Surgical Care Affiliates, LLC	Ownership	75.000	UnitedHealth Group Incorporated		2
		00000	.00-1130342				Constructora e Inmobiliaria Magapoq S.A	CHL	NIA	Banmédica S.A.	Ownership	99.900	UnitedHealth Group Incorporated		
		00000					Constructora e Inmobiliaria Magapoq S.A	CHL	NIA	Inmobiliaria Apoquindo 3600 Ltda.	Ownership	0.100	UnitedHealth Group Incorporated		
		00000	20-0231080				Consumer Wellness Solutions, Inc.	DE	NI A	Optum Services, Inc.	Ownership	100.000	UnitedHealth Group Incorporated		
		00000					Country Scan Ltda.	LOQ	NI A	Patrimonio Autónomo Nueva Clinica - PANC.	Ownership	0.000	.UnitedHealth Group Incorporated		2
		00000	26-0080565				Cypress Care, Inc.	DE	NI A	Healthcare Solutions, Inc.	Ownership	100.000	UnitedHealth Group Incorporated		
		00000					Day-Op Surgery Consulting Company, LLC	DE	NI A	ProHEALTH Medical Management, LLC	Ownership	100.000	UnitedHealth Group Incorporated		
		00000	52-1811176				DBP Services of New York IPA, Inc.	NY	NI A	Dental Benefit Providers, Inc.	Ownership	100.000	UnitedHealth Group Incorporated		
							Dental Benefit Providers of California, Inc.								
		00000	52-1452809					CA	IA	Dental Benefit Providers, Inc.	Ownership	100.000	UnitedHealth Group Incorporated		ļ
0707 l	UnitedHealth Group Incorporated	52053	36-4008355				Dental Benefit Providers of Illinois, Inc	IL	IA	Dental Benefit Providers, Inc.	Ownership	100.000	UnitedHealth Group Incorporated		·
		00000	41-2014834				Dental Benefit Providers, Inc.	DE	NIA NIA	United HealthCare Services, Inc	Ownership	100.000	UnitedHealth Group Incorporated UnitedHealth Group Incorporated		2
		00000					Diagnóstico Ecotomográfico Centromed Ltda Diasnóstico por Imágenes Centromed Ltda	CHL	NIA	Administradora Médica Centromed S.A	Ownership	93.340	UnitedHealth Group Incorporated _UnitedHealth Group Incorporated		2
		00000					Diasnostico por Imagenes Centromed Ltda	CHL	NIA	Centromed Quilpué S.A.	Ownership	6.660			
		00000					Practice per imageries certifolieu Etua	IL		Esho — Empresa de Serviços Hospitalares	omioi 3111 p		John tourcartin Group Intorporated		1
		00000	98-1285762				Dilab Medicina Nuclear Ltda.	BRA	NI A	S.A.	Ownership		UnitedHealth Group Incorporated		2
		00000	27-4245123				DISC Surgery Center at Newport Beach, LLC	CA	NI A	SCA-Newport Beach, LLC	Ownership	51.000	UnitedHealth Group Incorporated		1
		00000	30-0238641				Distance Learning Network, Inc.	DE	NIA	OptumHealth Holdings, LLC	Ownership	100.000	UnitedHealth Group Incorporated		
		00000					Doctor + S.A.C.	PER	NI A	Pacífico S.A. Entidad Prestadora de Salud .	Ownership	99.990	UnitedHealth Group Incorporated		1
		00000	27-2103713				Dublin Surgery Center, LLC	0H	NIA	SCA-Dublin, LLC	Ownership	56.000	UnitedHealth Group Incorporated		1
		00000					Duncan Printing Services, LLC	SC	NI A	UnitedHealthcare Insurance Company	Ownership	100.000	UnitedHealth Group Incorporated	[	ļ
		00000	59-3625966				DWIC of Tampa Bay, Inc.	FL	NIA	MedExpress Development, LLC	Ownership	100.000	UnitedHealth Group Incorporated		·
		00000	59-3705426				E Street Endoscopy, LLC	FL	NIA	West Coast Endoscopy Holdings, LLC	Ownership	51.000	UnitedHealth Group Incorporated		1
		00000	02-0593133				Ear Professionals International Corporation	DE	NIA	Specialty Benefits, LLC	Ownership	100.000	UnitedHealth Group Incorporated		
		00000	71-0923682				East Brunswick Surgery Center, LLCeCode Solutions, LLC	NJ DE	NIA NIA	ASC Holdings of New Jersey, LLC Surgical Care Affiliates, LLC	Ownership	51.000	UnitedHealth Group Incorporated UnitedHealth Group Incorporated		1
		00000	84-1162764				Electronic Network Systems, Inc.	DE	NIA	OptumInsight, Inc.	Ownership	100.000	UnitedHealth Group Incorporated		f
		00000	04-1102/04				LIGHT OHIO NETWORK SYSTEMS, THE.	UE	NI #	Amil Assistência Médica Internacional S.A.	omici sirip		on tourearth droup mourporated		1
		00000	98-1339173				Elual Participações S.A.	BRA	NIA	Tamir Additional modica internacional G.A.	Ownership	60.000	UnitedHealth Group Incorporated		1
			1000110				Z.aa a. crorpayooo o.m.			Esho — Empresa de Serviços Hospitalares	5		Sint Constant in Group Theorporated		
		00000	98-1339173				Elual Participações S.A.	BRA	NI A	S.A	Ownership	40.000	UnitedHealth Group Incorporated		1
										North American Medical Management					1
		00000	1	1	1	1	Empire Physician Management Company, LLC	CA	NI A	California, Inc.	Ownership.	100.000	UnitedHealth Group Incorporated	1	1

						~ <i>D</i> _   / /	L OF INSURANC	<i>-</i> -							
1	2	3	4	5	6	7	8	9	10	11	12	13	14	15	16
								-			Type	If		-	
											of Control	Control			
											(Ownership,	is		ls an	
						Name of Constition			Dalatian			-			
						Name of Securities		<b>D</b>	Relation-		Board,	Owner-		SCA	
						Exchange		Domi-	ship		Management,	ship		Filing	
		NAIC				if Publicly Traded	Names of	ciliary	to		Attorney-in-Fact,	Provide		Re-	
Group		Company	ID	Federal		(U.S. or	Parent, Subsidiaries	Loca-	Reporting	Directly Controlled by	Influence,	Percen-	Ultimate Controlling	quired?	
Code	Group Name	Code	Number	RSSD	CIK	International)	Or Affiliates	tion	Entity	(Name of Entity/Person)	Other)	tage	Entity(ies)/Person(s)	(Y/N)	*
		00000					Empremédica S. A.	PER	NI A	Banmédica S.A.	Ownership	100.000	UnitedHealth Group Incorporated		1
		00000	47-3495605				Endoscopy Center Affiliates, Inc.	DE	NI A	National Surgery Centers, LLC	Ownership	100.000	UnitedHealth Group Incorporated		
		00000					EP Campus I, LLC	DE	NI A	UnitedHealthcare Insurance Company	Ownership	100.000	UnitedHealth Group Incorporated		
							Esho — Empresa de Serviços Hospitalares S.A.			Amil Assistência Médica Internacional S.A.					
		00000	98-1111172					BRA	NI A		Ownership	99.630	_UnitedHealth Group Incorporated		12
							Etho - Empresa de Tecnologia Hospitalar Ltda.			Amil Assistência Médica Internacional S.A.					
		00000	98-1122399					BRA	NI A		Ownership	90.061	UnitedHealth Group Incorporated		2
		00000	86-0964571				Evercare Collaborative Solutions, Inc	DE	NI A	Ovations, Inc.	Ownership	100.000	UnitedHealth Group Incorporated		
										Esho — Empresa de Serviços Hospitalares					
		00000	98-1111239				Excellion Serviços Biomédicos Ltda	BRA	NI A	S.A	Ownership	100.000	UnitedHealth Group Incorporated		
1									1	Cemed Care - Empresa de Atendimento Clínico			·		
		00000	98-1111239				Excellion Serviços Biomédicos Ltda.	BRA	NI A	Geral Ltda.	Ownership	0.000	UnitedHealth Group Incorporated		
		00000	11-3669765				Executive Health Resources, Inc.	PA	NI A	OptumInsight, Inc.	Ownership	100.000	UnitedHealth Group Incorporated		<b></b>
		00000	30-0701899				Executive Surgery Center, LLC	TX	NI A	SCA-Houston Executive, LLC	Ownership	55.000	UnitedHealth Group Incorporated		1
										UnitedHealthcare Global Medical (UK)					
		00000	98-1259260				Exploration for Mine Clearance LLC	IRQ	NI A	Limited	Ownership	100.000	UnitedHealth Group Incorporated		
		00000	88-0223385				Family Health Care Services	NV	NI A	Sierra Health Services, Inc.	Ownership	100.000	UnitedHealth Group Incorporated		
		00000	88-0257036				Family Home Hospice, Inc.	NV	NI A	Sierra Health Services, Inc.	Ownership	100.000	UnitedHealth Group Incorporated		
		00000	26-4106571				First Rx Specialty and Mail Services, LLC	DE	NI A	Catamaran Health Solutions, LLC	Ownership	100.000	UnitedHealth Group Incorporated		
		00000	62-1551098				Florence Surgery Center, L.P.	AL	NI A	SCA-Florence, LLC	Ownership	50.000	.UnitedHealth Group Incorporated		13
		00000	32-0432993				Florida MedTrans Network LLC	FL	NI A	Florida MedTrans Network MSO LLC	Ownership	100.000	UnitedHealth Group Incorporated		
		00000	36-4778512				Florida MedTrans Network MSO LLC	FL	NI A	National MedTrans, LLC	Ownership	100.000	UnitedHealth Group Incorporated		
		00000	35-2456267				FMG Holdings, LLC	DE	NI A	UnitedHealth Group Incorporated	Ownership	100.000	UnitedHealth Group Incorporated		
		00000	86-0908902				For Health of Arizona, Inc.	AZ	NI A	For Health, Inc.	Ownership	100.000	UnitedHealth Group Incorporated		
		00000	33-0766617				For Health, Inc.	DE	NI A	Inspiris, Inc.	Ownership	100.000	UnitedHealth Group Incorporated		
		00000					Fortify Technologies Asia, LLC	PHL	NI A	Savvysherpa, LLC	Ownership	99.000	UnitedHealth Group Incorporated		1
		00000	27-0695411				Fortify Technologies, LLC	MN	NI A	Savvysherpa, LLC	Ownership	100.000	UnitedHealth Group Incorporated		
		00000	20-3412606				Franklin Surgical Center, LLC	NJ	NI A	SCA-Franklin, LLC	Ownership	55.000	_UnitedHealth Group Incorporated		1
										UnitedHealthcare Global Medical (UK)					
		00000	98-1172769				Frontier Medex Tanzania Limited	TZA	NI A	Limited	Ownership	99.000	_UnitedHealth Group Incorporated		3
		00000	68-0679514				FrontierMEDEX (RMS), Inc.	DE	NI A	FMG Holdings, LLC	Ownership	100.000	UnitedHealth Group Incorporated		
		00000	45-5339512				FrontierMEDEX Government Services, LLC	DE	NI A	FMG Holdings, LLC	Ownership	100.000	UnitedHealth Group Incorporated		
										UnitedHealthcare Global Medical (UK)					
		00000	98-1147103				FrontierMEDEX Kenya Limited	KEN	NI A	Limited	Ownership	99.900	UnitedHealth Group Incorporated		
		00000	98-1147103				FrontierMEDEX Kenya Limited	KEN	NI A	UnitedHealthcare International I B.V	Ownership	0.100	UnitedHealth Group Incorporated		
1									1	UnitedHealthcare Global Medical (UK)	1				
		00000	98-1101521				FrontierMEDEX Limited	IRQ	NI A	Limited	Ownership	100.000	UnitedHealth Group Incorporated		
		00000	33-1219808				FrontierMEDEX US, Inc.	DE	NI A	FMG Holdings, LLC	Ownership	100.000	UnitedHealth Group Incorporated		<b></b>
		00000	52-2230470				FrontierMEDEX, Inc.	MN	NI A	FrontierMEDEX US, Inc.	Ownership	100.000	UnitedHealth Group Incorporated		
		00000					Fundación Banmédica	CHL	NI A	Banmédica S.A.	Ownership	100.000	UnitedHealth Group Incorporated		<b></b>
		00000	63-0833765				Gadsden Surgery Center, LLC	DE	NI A	SC Affiliates, LLC	Ownership	100.000	UnitedHealth Group Incorporated		
		00000	62-1488653				Gadsden Surgery Center, Ltd	AL	NI A	Gadsden Surgery Center, LLC	Ownership	51.000	UnitedHealth Group Incorporated		14
		00000	62-1600268				Gainesville Surgery Center, L.P.	TN	NIA	SCA-Northeast Georgia Health, LLC	Ownership	51.000	_UnitedHealth Group Incorporated		15
		00000	37-0920164				gethealthinsurance.com Agency Inc.	IN	NI A	Golden Rule Financial Corporation	Ownership	100.000	UnitedHealth Group Incorporated		<b></b>
		00000	65-1025514				Gladiolus Surgery Center, L.L.C.	FL	NIA	SCA-Gladiolus, LLC	Ownership	50.000	_UnitedHealth Group Incorporated		1
		00000	62-1601450				Glenwood-SC, Inc.	TN	NI A	SC Affiliates, LLC	Ownership	100.000	UnitedHealth Group Incorporated		<b></b>
		00000	20-3420886				Golden Outlook, Inc.	CA	NIA	Collaborative Care Holdings, LLC	Ownership	100.000	UnitedHealth Group Incorporated		
		00000	37-0855360				Golden Rule Financial Corporation	DE	NI A	UnitedHealth Group Incorporated	Ownership	100.000	UnitedHealth Group Incorporated		ļ
0707	UnitedHealth Group Incorporated	62286	37-6028756	3057283			Golden Rule Insurance Company	IN	IA	Golden Rule Financial Corporation	Ownership	100.000	UnitedHealth Group Incorporated		
		00000	33-0529450				Golden Triangle Surgicenter, L.P.	CA	NI A	Surgery Centers-West Holdings, LLC	Ownership	71.000	UnitedHealth Group Incorporated		16
		00000	01-0619096				Grove Place Surgery Center, L.L.C.	FL	NI A	SCA-Grove Place, LLC	Ownership	52.580	UnitedHealth Group Incorporated		1
		00000	98-0213198				H&W Indemnity (SPC), Ltd.	CYM	NI A	UnitedHealth Group Incorporated	Ownership	100.000	UnitedHealth Group Incorporated		
		00000	26-1227494				H.I. Investments Holding Company, LLC	DE	NI A	Health Inventures, LLC	Ownership	100.000	UnitedHealth Group Incorporated		ļ
0707	UnitedHealth Group Incorporated	79480	35-1279304	l			Harken Health Insurance Company	WI	IA	UnitedHealthcare, Inc.	Ownership	100.000	UnitedHealth Group Incorporated	l	1

1   2   3   4   5   6   7   8   9   10   11   12   15   Type of Control Cont	14	15 16
NAIC   Company   Code   Company   Code   Company   Code   Company   Code   Co		
NAIC   Company   D		
Name of Securities   Name of Securities   Exchange   Names of Company   Code   Company   Code   Company   Code   Company   Code   Company   Code		
NAIC   Company   ID   Federal   Federal   Federal   Full cly Traded   Parent. Subsidiaries   Code   Company   ID   Federal   Federal   Full cly Traded   Parent. Subsidiaries   Code   Number   RSSD   Cik   International   Parent. Subsidiaries   Code   Number   Code   Parent. Subsidiaries   Code   Parent.		Is an
Croup   Corporation   Company   ID   Federal   Company   ID   Federal   Company   ID   Code   Code   Company   ID   Code   Co		SCA
Crops		Filing
Code   Group Name   Code   Number   Federal   (U.S. or international)   Federal   Federal   (U.S. or international)   Federal   (U.S. or international)   Federal   Federal   (U.S. or international)   Federal   Federal   (U.S. or international)   Federal   Federal   Federal   (U.S. or international)   Federal		Re-
Code   Group Name   Code   Number   RSSD   CIK   International)   Or Affiliates   tion   Entity   (Name of EntityPerson)   Other)   tags		uired?
Mart   Total Surgery Center, LLD		(Y/N) *
Mealth Investment   Life   Section   Life   Section   Life   Li	UnitedHealth Group Incorporated	
Marth Net Services Sa	UnitedHealth Group Incorporated	
Wite   Part	UnitedHealth Group Incorporated	
Mat Thal I lies, Inc.   DE   NA   Opture lat his oldings, LL   Omerath ip,   500.00	UnitedHealth Group Incorporated	
Meal These Solutions, Inc.   DE   NA   Opturisk Administrative Services, LLC   Describip.   100.00	UnitedHealth Group Incorporated	
Mail Hefirst Ply A, C.	UnitedHealth Group Incorporated	
Miles   S.A.   S.H.   Miles   S.A.   Contents    UnitedHealth Group Incorporated		
Melp Sarvice S.A.	UnitedHealth Group Incorporated	
	UnitedHealth Group Incorporated	
Help Service S. A.   DAL NIA   Saden S. A.   Omership.   0.0000	UnitedHealth Group Incorporated	
	UnitedHealth Group Incorporated	
	UnitedHealth Group Incorporated	
Hospical Inspiris Holdings, Inc.   TN.   NIA   Inspiris, Inc.   Each - Express de Serviços Hospitalares   S.A.   Each - Express de Se	UnitedHealth Group Incorporated	
Description	UnitedHealth Group Incorporated	
	UnitedHealth Group Incorporated	
Description	Haidadha Idh Casa Isaan saadad	
Montain   Mont	UnitedHealth Group Incorporated	2
Hospital Avorada de Taguatinga Ltda	UnitedHealth Group Incorporated	
Hospital Ana Costa S.A.	UnitedHealth Group Incorporated	
Description	UnitedHealth Group Incorporated	2
Description	UnitedHealth Group Incorporated	2
Double   D		
Mospital de Clínicas de Jacarepaguá Ltda.   BRA   NIA   Geral Ltda.   Comership.   0.000	UnitedHealth Group Incorporated	
Description		
Description	UnitedHealth Group Incorporated	
Description	Haidadha Idh Casa Isaan saadad	
Description	UnitedHealth Group Incorporated UnitedHealth Group Incorporated	
Section   Sect	UnitedHealth Group Incorporated	2
Description	on toursarth droup moorporated	
00000   26-2912304   0001441730   Humedica, Inc.   DE   NIA   United HealthCare Services, Inc.   0wnership   100.00   100.00   100.00   100.00   100.00   100.00   100.00   100.00   100.00   100.00   100.00   100.00   100.00   100.00   100.00   100.00   100.00   100.00   100.00   100.00   100.00   100.00   100.00   100.00   100.00   100.00   100.00   100.00   100.00   100.00   100.00   100.00   100.00   100.00   100.00   100.00   100.00   100.00   100.00   100.00   100.00   100.00   100.00   100.00   100.00   100.00   100.00   100.00   100.00   100.00   100.00   100.00   100.00   100.00   100.00   100.00   100.00   100.00   100.00   100.00   100.00   100.00   100.00   100.00   100.00   100.00   100.00   100.00   100.00   100.00   100.00   100.00   100.00   100.00   100.00   100.00   100.00   100.00   100.00   100.00   100.00   100.00   100.00   100.00   100.00   100.00   100.00   100.00   100.00   100.00   100.00   100.00   100.00   100.00   100.00   100.00   100.00   100.00   100.00   100.00   100.00   100.00   100.00   100.00   100.00   100.00   100.00   100.00   100.00   100.00   100.00   100.00   100.00   100.00   100.00   100.00   100.00   100.00   100.00   100.00   100.00   100.00   100.00   100.00   100.00   100.00   100.00   100.00   100.00   100.00   100.00   100.00   100.00   100.00   100.00   100.00   100.00   100.00   100.00   100.00   100.00   100.00   100.00   100.00   100.00   100.00   100.00   100.00   100.00   100.00   100.00   100.00   100.00   100.00   100.00   100.00   100.00   100.00   100.00   100.00   100.00   100.00   100.00   100.00   100.00   100.00   100.00   100.00   100.00   100.00   100.00   100.00   100.00   100.00   100.00   100.00   100.00   100.00   100.00   100.00   100.00   100.00   100.00   100.00   100.00   100.00   100.00   100.00   100.00   100.00   100.00   100.00   100.00   100.00   100.00   100.00   100.00   100.00   100.00   100.00   100.00   100.00   100.00   100.00   100.00   100.00   100.00   100.00   100.00   100.00   100.00   100.00   100.00   100.00   100.00	UnitedHealth Group Incorporated	
	UnitedHealth Group Incorporated	
Imed Star — Serviços de Desempenho   Optum Health & Technology Serviços do   Ownership   100.00   Organizacional Ltda   BRA   NIA   Brasil Ltda   Ownership   100.00   Organizacional Ltda   BRA   NIA   UHG Brasil Participações S.A.   Ownership   0.000   Ownership   0.000   Organizacional Ltda   BRA   NIA   UHG Brasil Participações S.A.   Ownership   0.000   Owner	UnitedHealth Group Incorporated	
	UnitedHealth Group Incorporated	
Imed Star — Serviços de Desempenho		
	UnitedHealth Group Incorporated	
	UnitedHealth Group Incorporated	
	UnitedHealth Group Incorporated	
D0000   75-2574317     Impel Management Services, L.L.C.   TX.   NIA   USMD Holdings, Inc.   Ownership   100.00	UnitedHealth Group Incorporated	
00000 62-1484043 Indian River Surgery Center, Ltd. FL. NNA Surgery Center of Vero Beach, Inc. Ownership59.00	UnitedHealth Group Incorporated	17
	UnitedHealth Group Incorporated	
	UnitedHealth Group Incorporated	
	UnitedHealth Group Incorporated	
	UnitedHealth Group Incorporated	18 .
	UnitedHealth Group Incorporated	
	UnitedHealth Group Incorporated UnitedHealth Group Incorporated	
DUCCO   Illinool I Illa Apoquindo 3000 Ltda   CML   NIA   Damierica 3.00 S.A.   Ownership   93.70   9.300	UnitedHealth Group Incorporated	
1   1   1   1   1   1   1   1   1   1	UnitedHealth Group Incorporated	
00000   Immobiliaria Apoquindo S.A. CHL NIA Saden S.A. Ownership 0.000	UnitedHealth Group Incorporated	
D0000 Inmobiliaria Clínica Santa María S.A. CHL NIA Banmédica S.A. Ownership 99.43	UnitedHealth Group Incorporated	2

				FA		A - DE I AI	L OF INSURANC	, L	IOLL	TING COMPAINT	SISILIVI				
1	2	3	4	5	6	7	8	9	10	11	12	13	14	15	16
											Type	If			'
											of Control	Control			'
											(Ownership,	is		Is an	
						Name of Securities			Relation-		Board,	Owner-		SCA	'
								D:							
						Exchange		Domi-	ship		Management,	ship		Filing	
_		NAIC				if Publicly Traded	Names of	ciliary	to		Attorney-in-Fact,	Provide		Re-	'
Group		Company	ID	Federal		(U.S. or	Parent, Subsidiaries	Loca-	Reporting	Directly Controlled by	Influence,	Percen-	Ultimate Controlling	quired?	'
Code	Group Name	Code	Number	RSSD	CIK	International)	Or Affiliates	tion	Entity	(Name of Entity/Person)	Other)	tage	Entity(ies)/Person(s)	(Y/N)	*
		00000					Inmobiliaria e Inversiones Alameda S.A	CHL	NIA	Banmédica S.A.	Ownership	99.980	UnitedHealth Group Incorporated		
		00000					Inmobiliaria e Inversiones Alameda S.A	CHL	NI A	Saden S.A.	Ownership	0.020	UnitedHealth Group Incorporated		
		00000					Inmobiliaria Viñamed Ltda	CHL	NI A	Administradora Médica Centromed S.A	Ownership	99.900	UnitedHealth Group Incorporated		2
		00000	88-0482274				inPharmative, Inc.	NV	NI A	Catamaran Health Solutions, LLC	Ownership	100.000	UnitedHealth Group Incorporated		
		00000	13-4138668				INSPIRIS of New York IPA, Inc.	NY	NI A	Inspiris, Inc.	Ownership	100.000	UnitedHealth Group Incorporated		
		00000	13-4138665				INSPIRIS of New York Management, Inc	NY	NI A	Inspiris, Inc.	Ownership	100.000	UnitedHealth Group Incorporated		
		00000	26-2885572				INSPIRIS of Texas Physician Group	TX	NIA	Inspiris Services Company	Ownership	100.000	UnitedHealth Group Incorporated		
		00000	26-0683057				Inspiris Services Company	TN	NI A	Inspiris, Inc.	Ownership	100.000	UnitedHealth Group Incorporated		
		00000	33-0766366	.			Inspiris, Inc.	DE	NIA	Collaborative Care Holdings, LLC	Ownership	100.000	UnitedHealth Group Incorporated		<sup>1</sup>
		00000					Inversiones Clínicas Santa María S.A	CHL	NI A	Banmédica S.A.	Ownership	100.000	UnitedHealth Group Incorporated		
		00000					Inversiones Clínicas Santa María S.A.	CHL	NI A	Clínica Dávila y Servicios Médicos S.A	Ownership	0.000	UnitedHealth Group Incorporated		'
		00000					Isapre Banmédica S.A.	CHL	NI A	Banmédica S.A.	Ownership	100.000	UnitedHealth Group Incorporated		
		00000					Isapre Banmédica S.A.	CHL	NI A	Clínica Dávila y Servicios Médicos S.A	Ownership	0.000	UnitedHealth Group Incorporated		<sup>1</sup>
		00000					Isapre Vida Tres S.A	CHL	NI A	Banmédica S.A.	Ownership	100.000	UnitedHealth Group Incorporated		
		00000					Isapre Vida Tres S.A.	CHL	NI A	Clínica Dávila y Servicios Médicos S.A	Ownership	0.000	UnitedHealth Group Incorporated		
		00000					Laboratorio ROE S.A.	PER	NI A	Pacífico S.A. Entidad Prestadora de Salud .	Ownership	99.990	UnitedHealth Group Incorporated		1
		00000					Laboratorios Médicos Amed Quilpué S.A	CHL	NI A	Centromed Quilpué S.A	Ownership	99.900	UnitedHealth Group Incorporated		
		00000					Laboratorios Médicos Amed Quilpué S.A	<u>C</u> HL	NIA	Servicios Médicos Amed Quilpué S.A	Ownership	0.100	UnitedHealth Group Incorporated		
							Lifeprint Accountable Care Organization, LLC								
		00000	32-0409538					DE	NI A	Collaborative Care Holdings, LLC	Ownership	100.000	UnitedHealth Group Incorporated		
		00000	45-3143218				Lifeprint East, Inc.	DE	NI A	Collaborative Care Holdings, LLC	Ownership	100.000	UnitedHealth Group Incorporated		
		00000	27-2309024				LifePrint Health, Inc.	DE	NI A	Collaborative Care Holdings, LLC	Ownership	100.000	UnitedHealth Group Incorporated		
		00000	39-1974851				Logistics Health, Inc.	WI	NI A	OptumHealth Holdings, LLC	Ownership	100.000	UnitedHealth Group Incorporated		
							Lotten-Eyes Oftalmologia Clinica e Cirurgica								
		00000	98-1337963				Ltda	BRA	NI A	Hospital Alvorada de Taguatinga Ltda	Ownership	100.000	UnitedHealth Group Incorporated		
							Lotten-Eyes Oftalmologia Clinica e Cirurgica			Esho — Empresa de Serviços Hospitalares					'
		00000	98-1337963				Ltda.	BRA	NI A	S.A	Ownership	0.000	UnitedHealth Group Incorporated		
		00000	62-1179566				Louisville S.C., Ltd.	KY	NIA	Surgery Center of Louisville, LLC	Ownership	51.000	UnitedHealth Group Incorporated		19
		00000	62-1179538				Louisville-SC Properties, Inc.	KY	NI A	SC Affiliates, LLC	Ownership	100.000	UnitedHealth Group Incorporated		
							Loyola Ambulatory Surgery Center at Oakbrook,								
		00000	36-4119519				Inc.	IL	NI A	ASC Network, LLC	Ownership	100.000	UnitedHealth Group Incorporated		
		00000	98-1137620				Lusíadas - Parcerias Cascais, S.A.	PRT	NI A	Lusíadas, SGPS, S.A.	Ownership	100.000	UnitedHealth Group Incorporated		
		00000	98-1139095				Lusíadas A.C.E.	PRT	NI A	Lusíadas, SGPS, S.A.	Ownership	55.000	UnitedHealth Group Incorporated		
		00000	98-1139095				Lusíadas A.C.E.	PRT PRT	NI A	Lusíadas, S.A.	Ownership	20.000	UnitedHealth Group Incorporated		
		00000	98-1139095				Lusíadas A.C.E.	PRT	NIA	CLISA — Clínica de Santo António, S.A.	Ownership	10.000	UnitedHealth Group Incorporated		
		00000	98-1139095				LUSTAUAS A.U.E.	rn1	NI A	Lusíadas - Parcerias Cascais, S.A.	Ownership	10.000	UnitedHealth Group Incorporated		·
		00000	00 110000				Lusíadas A.C.E.	PRT	NIA	Clínica Médico Cirúrgica de Santa Tecla, S.A.	0	г 000	Ille: A call to Lab. Consu. I account to		1
		00000	98-1139095 98-1139089				Lusiadas A.C.E.	PRT	NIA	Lusíadas. SGPS. S.A.	Ownership	5.000	UnitedHealth Group Incorporated UnitedHealth Group Incorporated		·
		00000	98-1139089				Lusiadas, S.A.	PRT	NIA NIA	Amil International	Ownership	100.000	UnitedHealth Group Incorporated		
		00000	52-2129787				MAMSI Insurance Resources, LLC	PH1	NIA	OneNet PPO, LLC	Ownership	100.000			
0707			52-2129767					MD	NIA		Owner ship	100.000	UnitedHealth Group Incorporated		
0707 U	JnitedHealth Group Incorporated	60321	14-1782475				MAMSI Life and Health Insurance Company Managed Physical Network, Inc.	NY	NIA	United HealthCare Services, Inc OptumHealth Care Solutions, LLC	Ownership	100.000	UnitedHealth Group Incorporated		ļ
		00000	20-2880404				March Holdings, Inc.	CA	NIA	Specialty Benefits, LLC	Ownership	100.000	UnitedHealth Group Incorporated UnitedHealth Group Incorporated		
l		00000	20-2880404				March Vision Care, Inc.	CA	NIA	March Holdings. Inc.	Ownership	100.000	UnitedHealth Group Incorporated		1
		00000	26-2601943				Marin Surgery Holdings, Inc.	DE	NIA	SC Affiliates, LLC	Ownership	100.000	UnitedHealth Group Incorporated		
		00000	52-1456812				Maryland Ambulatory Centers	MD	NIA	Maryland-SCA Centers, LLC	Ownership.	50.000	UnitedHealth Group Incorporated		11
		00000	52-1400791				Maryland-SCA Centers, LLC	DE	NIA	SC Affiliates, LLC	Ownership	100.000	UnitedHealth Group Incorporated		ļ'
		00000	04-1401/31				Massachusetts Assurance Co., Ltd.	CYM	NIA	Collaborative Care Holdings, LLC	Ownership.	100.000	UnitedHealth Group Incorporated		1
		00000	62-1600267				McKenzie Surgery Center, L.P.	TN	NIA	SCA-Eugene, Inc.	Ownership	51.000	UnitedHealth Group Incorporated		20
		00000	02-1000207				mononizio ourgery oenter, L.I.	1110	NI /	North American Medical Management	omici sittp		om tourcartif droup moorporated		40
		00000	42-1741594				MD Ops, Inc	CA	NIA	California, Inc.	Ownership	100.000	UnitedHealth Group Incorporated		
0707 U	UnitedHealth Group Incorporated		52-1169135				MD-Individual Practice Association, Inc.	MD	IA	United HealthCare Services, Inc.	Ownership	100.000	UnitedHealth Group Incorporated		
(	mitouriourth droup moorporated	١٥ ٥٥٠ د	O- 1100100				mb mairiadai iractice nooceiaticii, Ille.	IIID	·	om tou nour thour o our vioco, inc.	Omitor of 11 P	100.000	Join townoutti droup moorporated		

					11 1 1 1 1 1	7 2517	L OF INSURANC		IOLD	IIIO OOMI AII	OIOILIII				
1	2	3	4	5	6	7	8	9	10	11	_12	13	14	15	16
											Туре	If			
											of Control	Control			
											(Ownership,	is		Is an	
						Name of Securities			Relation-		Board,	Owner-		SCA	
						Exchange		Domi-	ship		Management,	ship		Filing	
		NAIC				if Publicly Traded	Names of	ciliary	to		Attorney-in-Fact,	Provide		Re-	
Group		Company	ID	Federal		(U.Ś. or	Parent, Subsidiaries	Loca-	Reporting	Directly Controlled by	Influence.	Percen-	Ultimate Controlling	auired?	
Code	Group Name	Code	Number	RSSD	CIK	International)	Or Affiliates	tion	Entity	(Name of Entity/Person)	Other)	tage	Entity(ies)/Person(s)	(Y/N)	*
	•					,				Optum Health & Technology Servicos do	<u> </u>		, , , , ,		
		00000	98-1286220				Medalliance Net Ltda.	BRA	NI A	Brasil Ltda.	Ownership	100.000	UnitedHealth Group Incorporated		
		00000	98-1286220				Medalliance Net Ltda	BRA	NI A	UHG Brasil Participações S.A	Ownership	0.000	UnitedHealth Group Incorporated		
		00000	52-2178531				MEDEX Insurance Services, Inc.	MD	NI A	FrontierMEDEX, Inc.	Ownership	100.000	. UnitedHealth Group Incorporated		
		00000	20-3824377				MedExpress Development, LLC	FL	NI A	Urgent Care MSO, LLC	Ownership	100.000	UnitedHealth Group Incorporated		
		00000	32-0533926				MedExpress Urgent Care Alabama, LLC	AL	NI A	Urgent Care Holdings, Inc.	Ownership	100.000	UnitedHealth Group Incorporated		
		00000	82-1719888				MedExpress Urgent Care Maine, Inc.	ME	NI A	Urgent Care Holdings, Inc.	Ownership	100.000	UnitedHealth Group Incorporated		
		00000	82-0631738				MedExpress Urgent Care New Hampshire, Inc	NH	NI A	Urgent Care Holdings, Inc.	Ownership	100.000	UnitedHealth Group Incorporated		
		00000	20-2545363				MedExpress Urgent Care of Boynton Beach, LLC	п	NI A	MadEvarage Development 11.0	Ownership	100.000	United to the Cray Incompanded		1
		00000					MedExpress Urgent Care, Inc Ohio	FL	NIA	MedExpress Development, LLC	Ownership	100.000	. UnitedHealth Group Incorporated UnitedHealth Group Incorporated		
0707	UnitedHealth Group Incorporated	12756	20-3391186				Medica Health Plans of Florida, Inc.	FL	NIA	United HealthCare Services, Inc.	Ownership	100.000	UnitedHealth Group Incorporated		·
	UnitedHealth Group Incorporated	12155	01-0788576				Medica HealthCare Plans, Inc.	FL	IA	United HealthCare Services, Inc.	Ownership	100.000	UnitedHealth Group Incorporated		
וטוע	on tourearth droup mourpurated	00000	75-2566987				Medical Clinic of North Texas PLLC	TX	NI A	USMD Affiliated Services	Ownership	100.000	UnitedHealth Group Incorporated		1
		00000	. 75 2500507				Medical Hilfe S.A.	CHL	NIA	Home Medical S.A.	Ownership.	100.000	UnitedHealth Group Incorporated		
		00000					Medical Hilfe S.A.	CHL	NIA	Saden S.A.	Ownership	0.000	UnitedHealth Group Incorporated		
		00000	26-0636717				Medical Surgical Centers of America, Inc.	DE	NIA	ASC Network. LLC	Ownership	100.000	UnitedHealth Group Incorporated		
		00000	32-0037402				Medical Transportation Services, LLC	FL	NI A	United HealthCare Services, Inc.	Ownership.	100.000	UnitedHealth Group Incorporated		
		00000	75-2515691		0001012564		MedSynergies, LLC	DE	NI A	Mustang Razorback Holdings, Inc.	Ownership	100.000	UnitedHealth Group Incorporated		
		00000	58-2101921				Melbourne Surgery Center, LLC	GA	NI A	Surgical Care Partners of Melbourne, LLC	Ownership	100.000	_ UnitedHealth Group Incorporated		
		00000	62-1590322				Memphis-SC, LLC	TN	NI A	SCA-Shelby Development Corp	Ownership	100.000	UnitedHealth Group Incorporated		
		00000	62-1590324				Memphis-SP, LLC	TN	NI A	Shelby Surgery Properties, Inc.	Ownership	100.000	UnitedHealth Group Incorporated		
		00000	59-3392313				Metro I Stone Management, Ltd	TX	NI A	USMD Inc.	Ownership	60.000	UnitedHealth Group Incorporated		2
		00000	52-2303928				Metropolitan Medical Partners, LLC	MD	NI A	SCA-Chevy Chase, LLC	Ownership	59.350	UnitedHealth Group Incorporated		1
							Metropolitan Medical Transportation IPA, LLC								
		00000	20-8998927					NY	NIA	National MedTrans, LLC	_ Ownership	100.000	UnitedHealth Group Incorporated		
		00000 00000	27-2252446				MHC Real Estate Holdings, LLC	CA DE	NI A NI A	Monarch Management Services, IncSCA Surgery Holdings, LLC	Ownership	100.000	UnitedHealth Group Incorporated UnitedHealth Group Incorporated		
		00000	21-2439000				Mississippi Surgery Holdings, LLC Mississippi Surgical Center Limited	VE	NI A	SCA Surgery Hordings, LLC	ownership				
		00000	62-1417391				Partnership	MS	NIA	Mississippi Surgery Holdings, LLC	Ownership	59.000	UnitedHealth Group Incorporated		21
		00000	46-3949765				MN Waypoint Sports Physical Therapy, Inc	DE	NIA	Orthology, Inc.	Ownership	100.000	UnitedHealth Group Incorporated		
		00000	31-1191553				Modern Medical. Inc.	OH	NIA	Healthcare Solutions. Inc.	Ownership	100.000	UnitedHealth Group Incorporated		
		00000	45-3142852				Monarch Management Services, Inc.	DE	NI A	Collaborative Care Holdings, LLC	Ownership	100.000	UnitedHealth Group Incorporated		
		00000	81-1633765				MSLA Management LLC	DE	NI A	Logistics Health, Inc.	Ownership.	100.000	UnitedHealth Group Incorporated		
		00000	62-1506649				Mt. Pleasant Surgery Center, L.P.	TN	NI A	SCA-Mt. Pleasant, LLC	Ownership	51.000	UnitedHealth Group Incorporated		22
-										Esho — Empresa de Serviços Hospitalares			·		
		00000	98-1285432				Multiangio Ltda.	BRA	NI A	S.A	Ownership	68.000	UnitedHealth Group Incorporated		2
		00000	20-4209261				Muskogee Surgical Investors, LLC	DE	NI A	Surgery Center of Muskogee, LLC	Ownership	51.000	UnitedHealth Group Incorporated		1
		00000	47-1935798				Mustang Razorback Holdings, Inc.	DE	NI A	OptumInsight, Inc.	Ownership	100.000	UnitedHealth Group Incorporated		
		00000	26-2564744				My Wellness Solutions, LLC	DE	NI A	OptumHealth Care Solutions, LLC	Ownership	100.000	UnitedHealth Group Incorporated		
		00000	20-3236839				NAMM Holdings, Inc.	DE	NIA	Aveta Inc.	Ownership	100.000	UnitedHealth Group Incorporated		
		00000 00000	62-1468431 47-2336925				Nashville-SCA Surgery Centers, Inc National MedTrans, LLC	TN	NI A NI A	SC Affiliates, LLC Specialty Benefits, LLC	Ownership	100.000	UnitedHealth Group Incorporated		
.0707	UnitedHealth Group Incorporated	95251	76-0196559				National Medirans, LLC	NY	NIA	Dental Benefit Providers, Inc.	Ownership	100.000	UnitedHealth Group Incorporated UnitedHealth Group Incorporated		
וטוע.	on teunearth droup incorporated	95251	36-3549627				National Surgery Centers, LLC	DE	NIA	Surgical Care Affiliates, LLC	Ownership	100.000	UnitedHealth Group Incorporated _UnitedHealth Group Incorporated		
		00000	68-0293690				National Surgery Centers, ELC	DE	NIA	National Surgery Centers, LLC	Ownership	100.000	UnitedHealth Group Incorporated		
0707	UnitedHealth Group Incorporated	95123	65-0996107				Neighborhood Health Partnership, Inc.	FL	IA	UnitedHealthcare, Inc.	Ownership	100.000	UnitedHealth Group Incorporated		[
	and the discoupliness por a tou	00000	20-4755277				Netwerkes, LLC	TN	NI A	Payment Resolution Services, LLC	Ownership.	100.000	UnitedHealth Group Incorporated		
.0707	UnitedHealth Group Incorporated	95758	88-0228572				Nevada Pacific Dental	NV	IA	Dental Benefit Providers, Inc.	Ownership	100.000	UnitedHealth Group Incorporated		
		00000	84-1250135				New West Physicians, Inc.	CO	NI A	Newton Holdings, LLC	Ownership.	100.000	UnitedHealth Group Incorporated		1
		00000					Newton Holdings, LLC	DE	NI A	Collaborative Care Holdings, LLC	Ownership	80.100	UnitedHealth Group Incorporated		2
			1				North American Medical Management - Illinois,								1
		00000	36-3984647	1		1	Inc.	Ш	NI A	NAMM Holdings, Inc.	Ownership.	100.000	UnitedHealth Group Incorporated	1	1

				P/		A - DE I A	IL OF INSURANC		JOLL	ING COMPANT	SISIEIVI				
1	2	3	4	5	6	7	8	9	10	11	12	13	14	15	16
											Type	If			
											of Control	Control			
											(Ownership,	is		ls an	
						Name of Securities			Relation-		Board,	Owner-		SCA	
						Exchange		Domi-	ship		Management,	ship		Filing	
		NAIC				if Publicly Traded	Names of	ciliary	to		Attorney-in-Fact,	Provide		Re-	
Group		Company	ID	Federal		(U.S. or	Parent, Subsidiaries	Loca-	Reporting	Directly Controlled by	Influence,	Percen-	Ultimate Controlling	quired?	
Code	Group Name	Code	Number	RSSD	CIK	International)	Or Affiliates	tion	Entity	(Name of Entity/Person)	Other)	tage	Entity(ies)/Person(s)	(Y/N)	*
Code	Group Name	Code	Number	ROOD	OIIX	international)	North American Medical Management California,	tion	Littly	(Name of Entity/1 erson)	Other)	lage	Littly(les)/i elsoli(s)	(1/11)	
		00000	33-0673955				Inc.	TN	NIA	NAMM Holdings, Inc	Ownership	100.000	UnitedHealth Group Incorporated		
		00000	88-0245121				Northern Nevada Health Network, Inc.	NV	NIA	Sierra Health Services, Inc.	Ownership	100.000	UnitedHealth Group Incorporated		
		00000	63-1240726				Northern Rockies Surgery Center, L.P.	TN	NIA	Northern Rockies Surgicenter, Inc.	Ownership	51.000	UnitedHealth Group Incorporated		23
		00000	81-0399251				Northern Rockies Surgicenter, Inc.	MT	NIA	National Surgery Centers, LLC	Ownership	100.000	UnitedHealth Group Incorporated		
		00000	37-1007387				Northwest Surgicare, LLC	DE	NI A	Surgery Center Holding, LLC	Ownership	100.000	UnitedHealth Group Incorporated		
		00000	75-2494046				Northwest Surgicare, Ltd.	IL	NI A	Northwest Surgicare, LLC	Ownership	51.000	UnitedHealth Group Incorporated		24
		00000	56-1754480				NSC Fayetteville, LLC	DE	NI A	National Surgery Centers, LLC	Ownership	100.000	UnitedHealth Group Incorporated		
		00000	56-1775016	.			NSC Greensboro, LLC	DE	NI A	National Surgery Centers, LLC	Ownership	100.000	UnitedHealth Group Incorporated		
		00000	36-4210296				NSC Lancaster, LLC	DE	NI A	National Surgery Centers, LLC	Ownership	100.000	UnitedHealth Group Incorporated		
		00000	91-1553479	.			NSC Seattle, Inc.	WA	NI A	National Surgery Centers, LLC	Ownership	100.000	UnitedHealth Group Incorporated		
		00000	. 33-0812824				NSC Upland, LLC	DE	NI A	National Surgery Centers, LLC	Ownership	100.000	UnitedHealth Group Incorporated		
		00000	46-5025690	-			NYSCA, LLC	NY	NI A	Surgical Care Affiliates, LLC	Ownership	100.000	UnitedHealth Group Incorporated		
		00000					Omesa S.A.	CHL	NI A	Vidaintegra S.A.	Ownership	99.990	UnitedHealth Group Incorporated		
		00000					Omesa S.A.	CHL	NI A	Saden S.A.	Ownership	D.010	UnitedHealth Group Incorporated		
		00000	FO 0400700				Oncocare S.A.C. OneNet PPO. LLC	PER	NIA	Pacífico S.A. Entidad Prestadora de Salud	Ownership	80.000	UnitedHealth Group Incorporated		1
0707	UnitedHealth Group Incorporated	00000 96940	. 52-2129786 52-1518174				Optimum Choice. Inc.	MD	NIA IA	UnitedHealthcare Insurance Company United HealthCare Services, Inc	Ownership	100.000	UnitedHealth Group Incorporated UnitedHealth Group Incorporated		
10101	Unitednearth Group Incorporated	90940	47-0858534	3202702			Optum Bank, Inc.	UT	NIA	OptumHealth Financial Services, Inc.	Ownership	100.000	UnitedHealth Group Incorporated		
		00000	36-3437660	3202702			Optum Biometrics, Inc.	IL	NIA	OptumHealth Care Solutions, LLC	Owner ship	100.000	UnitedHealth Group Incorporated		
		00000	37-1782217		0001641013		Optum Clinics Holdings, Inc.	DE	NIA	Collaborative Care Holdings, LLC	Ownership	97.200	UnitedHealth Group Incorporated		2
		00000	38-3969193		000 104 10 10		Optum Clinics Intermediate Holdings, Inc	DE	NIA	Optum Clinics Holdings, Inc.	Ownership.	100.000	UnitedHealth Group Incorporated		4
		00000	000 0000 100				Optum Digital Health Holdings, LLC	DE	NIA	Consumer Wellness Solutions, Inc.	Ownership	100.000	UnitedHealth Group Incorporated		
		00000	98-1325466				Optum Finance (Ireland) Unlimited Company	IRL	NIA	Optum Services (Ireland) Limited	Ownership	100.000	UnitedHealth Group Incorporated		
							Optum Global Solutions (India) Private								
		00000	98-1103015				Limited	IND	NI A	Optum Global Solutions International B.V.	Ownership	99.900	UnitedHealth Group Incorporated		
							Optum Global Solutions (India) Private			•	•				
		00000	98-1103015				Limited	IND	NI A	UnitedHealth International, Inc.	Ownership	0.100	UnitedHealth Group Incorporated		
		00000	. 98-1097776				Optum Global Solutions (Philippines), Inc	PHL	NI A	Optum Global Solutions International B.V	Ownership	99.992	UnitedHealth Group Incorporated		3
		00000	98-1201187				Optum Global Solutions International B.V	NLD	NI A	Optum Technology, Inc.	Ownership	100.000	_UnitedHealth Group Incorporated		
		00000	. 04-3574101				Optum Government Solutions, Inc.	DE	NI A	OptumInsight, Inc.	Ownership	100.000	UnitedHealth Group Incorporated		
							Optum Health & Technology (Australia) Pty Ltd	d							
		00000	. 98–1185943				0 A II III 0 T I I I III II II II II II II II II II	AUS	NI A	Optum UK Solutions Group Limited	Ownership	100.000	UnitedHealth Group Incorporated		
		00000					Optum Health & Technology (Hong Kong) Limited			0.1.11.11.1.1.1.1.1.1.1.1.1.1.1.1.1.1.1	0 1:	400 000			
		00000					Ortim Health & Tashmalami (India) Drivata	HKG	NI A	OptumHealth International B.V	Ownership	100.000	UnitedHealth Group Incorporated		
		00000	98-1095799		1		Optum Health & Technology (India) Private	IND	NIA	OptumHealth International B.V.	Ownership	99.996	UnitedHealth Group Incorporated		
		00000	20-1093/99				Optum Health & Technology (India) Private	IND	INI A	optumieattii iiiteinationai D.V.	owner strip	088.85	UnitedHealth Group Incorporated		
		00000	98-1095799		1		Limited	IND	NIA	United Behavioral Health	Ownership.	0.004	UnitedHealth Group Incorporated		
							Optum Health & Technology (Singapore) Pte.			on too bonavioral hourth	- Ιοπιοι σιτρ	y.007	contoursattii droup moorporated		
		00000	98-1097886	1	I		Ltd.	SGP	NIA	OptumHealth International B.V.	Ownership	100.000	UnitedHealth Group Incorporated		
		00000	98-1095879				Optum Health & Technology (UK) Limited	GBR	NIA	Optum UK Solutions Group Limited	Ownership	100.000	UnitedHealth Group Incorporated		
		00000	20-2149493				Optum Health & Technology (US), Inc.	MO	NIA	OptumHealth Holdings, LLC	Ownership.	100.000	UnitedHealth Group Incorporated		
				1			Optum Health & Technology Holdings (US), Inc.					1	·		
		00000	43-1747235	.				MO	NI A	Optum, Inc.	Ownership	100.000	UnitedHealth Group Incorporated		
1			1	1	I		Optum Health & Technology Serviços do Brasil								
		00000	98-1184561				Ltda.	BRA	NI A	Optum Global Solutions International B.V	Ownership	99.996	UnitedHealth Group Incorporated		
				1	1		Optum Health & Technology Serviços do Brasil								
		00000	98-1184561	-			Ltda.	BRA	NIA	OptumInsight, Inc.	Ownership	0.004	UnitedHealth Group Incorporated		
		00000	. 98–1276517	-			Optum Health and Technology FZ-LLC	ARE	NI A	Optum Global Solutions International B.V	Ownership	100.000	UnitedHealth Group Incorporated		
		05	00 400====		1					Optum Health & Technology Holdings (US),		40			
		00000	. 98-1097921	-			Optum Health Services (Canada) Ltd.	CAN	NI A	Inc.	Ownership	100.000	UnitedHealth Group Incorporated		
		00000	98-1406274	-			Optum Health Solutions (Australia) Pty Ltd	AUS	NI A	Optum UK Solutions Group Limited	Ownership	100.000	UnitedHealth Group Incorporated		
		00000	98-1147355				Optum Health Solutions (UK) Limited	GBR	NI A	Optum UK Solutions Group Limited	Ownership	100.000	UnitedHealth Group Incorporated		

				PA	KI 17	A - DE I AI	L OF INSURANC	,C [	JOLL	NING COMPANT	SISIEIVI				
1	2	3	4	5	6	7	8	9	10	11	12	13	14	15	16
•	_	,				·	_	-			Type	If			
											of Control	Control			
											(Ownership,	is		ls an	
						Name of Securities			Relation-		Board,	Owner-		SCA	
						Exchange		Domi-	ship		Management,	ship		Filina	
		NAIC					Names of	-	- 1			- 1		3	
		NAIC	ID.	F		if Publicly Traded	Names of	ciliary	to	Discoult Construit of the	Attorney-in-Fact,	Provide	LINC COLOR OF COLOR	Re-	
Group		Company	ID.	Federal	0114	(U.S. or	Parent, Subsidiaries	Loca-	Reporting	Directly Controlled by	Influence,	Percen-	Ultimate Controlling	quired?	
Code	Group Name	Code	Number	RSSD	CIK	International)	Or Affiliates	tion	Entity	(Name of Entity/Person)	Other)	tage	Entity(ies)/Person(s)	(Y/N)	
		00000	58-2068880		0001460656		Optum Healthcare of Illinois, Inc.	GA	NI A	Optum Women's and Children's Health, LLC	Ownership	100.000	UnitedHealth Group Incorporated		
0707		00000	20-0212381				Optum Hospice Pharmacy Services, LLC	DE	NIA	Catamaran Health Solutions, LLC	Ownership	100.000	UnitedHealth Group Incorporated		
0707	UnitedHealth Group Incorporated	69647	31-0628424 46-4734521				Optum Insurance of Ohio, Inc.	OH DE	IA NIA	OptumRx PBM of Maryland, LLC	Ownership	100.000	UnitedHealth Group Incorporated		
		00000	98-1249178				Optum Labs Dimensions, Inc	GBR	NIA	Optum Labs, Inc.	Ownership	100.000	UnitedHealth Group Incorporated UnitedHealth Group Incorporated		
		00000	46-1615964				Optum Labs Inc.	DE	NIA	Optum, Inc.	Ownership.	100.000	UnitedHealth Group Incorporated		
		00000	98-1209730				Optum Life Sciences (Canada) Inc.	CAN	NIA	OptumInsight Life Sciences, Inc.	Ownership	100.000	UnitedHealth Group Incorporated		
		90000	30-1203730				Optum Management Consulting (Shanghai) Co.,			Optum Health & Technology Holdings (US),	Owner strip	100.000	on tealearth aroup moorporated		
		00000	98-1098190				Ltd.	CHN	NIA	Inc	Ownership	_100.000	UnitedHealth Group Incorporated		
				1			Optum Nevada Accountable Care Organization					.30.000	The state of the s		1
		00000	90-1001805				LLC	DE	NIA	Collaborative Care Holdings, LLC	Ownership	100.000	UnitedHealth Group Incorporated		
		00000	58-1873062	]	0001156286		Optum of New York, Inc.	NY	NI A	Optum Women's and Children's Health, LLC	Ownership.	100.000	UnitedHealth Group Incorporated		
		00000	98-1097761				Optum Operations (Ireland) Limited	IRL	NI A	Optum Global Solutions International B.V.	Ownership	100.000	UnitedHealth Group Incorporated		
				1			Optum Palliative and Hospice Care of			The second secon			The state of the s		
		00000	20-8911466	.			Pennsylvania, Inc.	TN	NI A	Hospice Inspiris Holdings, Inc.	Ownership	100.000	UnitedHealth Group Incorporated		.]
							Optum Palliative and Hospice Care of Texas,			31,					
		00000	20-8911303				Inc	TN	NI A	Hospice Inspiris Holdings, Inc.	Ownership	100.000	UnitedHealth Group Incorporated		
		00000	30-0226127				Optum Palliative and Hospice Care, Inc	DE	NI A	Collaborative Care Holdings, LLC	Ownership	100.000	UnitedHealth Group Incorporated		
		00000	20-4581265				Optum Public Sector Solutions, Inc.	DE	NI A	OptumInsight, Inc.	Ownership	100.000	UnitedHealth Group Incorporated		
		00000	46-3328009				Optum Rocket, Inc.	DE	NI A	OptumInsight, Inc.	Ownership	100.000	UnitedHealth Group Incorporated		
		00000	26-0543382				Optum Senior Services, LLC	AL	NI A	Optum Hospice Pharmacy Services, LLC	Ownership	100.000	UnitedHealth Group Incorporated		
										UnitedHealthcare International IX S.à r.l.					
		00000	98-1307821				Optum Services (Ireland) Limited	IRL	NI A		Ownership	100.000	UnitedHealth Group Incorporated		
		00000	66-0870003				Optum Services (Puerto Rico) LLC		NI A	UnitedHealthcare International III B.V	Ownership	100.000	UnitedHealth Group Incorporated		
		00000	45-4683454				Optum Services, Inc.	DE	NI A	Optum, Inc.	Ownership	100.000	UnitedHealth Group Incorporated		
							Optum Solutions do Brasil — Tecnologia e								
		00000	98-1284698				Serviços de Suporte Ltda.	BRA	NI A	Optum Global Solutions International B.V	Ownership	100.000	UnitedHealth Group Incorporated		
			00 1001000				Optum Solutions do Brasil — Tecnologia e	201							
		00000	98-1284698				Serviços de Suporte Ltda.	BRA	NI A	OptumHealth International B.V.	Ownership	0.000	UnitedHealth Group Incorporated		
		00000	00 0044500				0.4. 0.1.4:	ODD		Optum Health & Technology Holdings (US),	0 1:	400.000			
		00000	98-0644599 46-5713629				Optum Solutions UK Holdings Limited	GBR	NIA NIA	Inc Optum, Inc.	Ownership	100.000	UnitedHealth Group Incorporated		
		00000	98-1097769				Optum Technology, Inc Optum UK Solutions Group Limited	DE GBR	NIA	Optum Solutions UK Holdings Limited	Ownership	100.000	UnitedHealth Group Incorporated UnitedHealth Group Incorporated		
		00000	58-2205984		0001460641		Optum Women's and Children's Health, LLC	DE	NIA	My Wellness Solutions, LLC	Ownership	100.000	UnitedHealth Group Incorporated		
		00000	30-0580620	3119994	000 140004 1		Optum. Inc.	DE	NIA	United HealthCare Services, Inc.	Ownership	100.000	UnitedHealth Group Incorporated		· · · · · · · · · · · · · · · · · · ·
		00000	46-3983926	. 0110004			Optum, Inc.	DE	NIA	Optum Rocket, Inc.	Ownership	69.000	UnitedHealth Group Incorporated		2
		00000	82-3446942	-			Optum360 Solutions, LLC	DE	NIA	OptumInsight Inc.	Ownership	100.000	UnitedHealth Group Incorporated		1
		00000	46-3328307				Optum360, LLC	DE	NIA	Optum Rocket, Inc.	Ownership	75.000	UnitedHealth Group Incorporated		2
		00000	41-1591944	1			OptumHealth Care Solutions, LLC	DE	NIA	OptumInsight, Inc.	Ownership.	100.000	UnitedHealth Group Incorporated		1
		00000	47-0858530				OptumHealth Financial Services, Inc.	DE	NIA	OptumHealth Holdings, LLC	Ownership	100.000	UnitedHealth Group Incorporated		
		00000	47-1192395				OptumHealth Holdings, LLC	DE	NI A	Optum, Inc.	Ownership.	100.000	UnitedHealth Group Incorporated		
		00000	98-1106868				OptumHealth International B.V.	NLD	NI A	UnitedHealthcare Europe S.á r.l.	Ownership	100.000	UnitedHealth Group Incorporated		
		00000					OptumInsight Holdings, LLC	DE	NIA	Optum, Inc.	Ownership	100.000	UnitedHealth Group Incorporated		
		00000	04-3383745	.			OptumInsight Life Sciences, Inc.	DE	NI A	OptumInsight, Inc.	Ownership	100.000	UnitedHealth Group Incorporated		<u> </u>
		00000	41-1858498				OptumInsight, Inc.	DE	NI A	OptumInsight Holdings, LLC	Ownership	100.000	UnitedHealth Group Incorporated		
		00000	75-2578509		0001600762		OptumRx Administrative Services, LLC	TX	NI A	Catamaran Holdings I, LLC	Ownership	100.000	UnitedHealth Group Incorporated		
		00000	31-1728846				OptumRx Discount Card Services, LLC	DE	NIA	OptumRx PBM of Illinois, Inc.	Ownership	100.000	UnitedHealth Group Incorporated		
		00000	47-4734235				OptumRx Group Holdings, Inc.	DE	NI A	Optum, Inc.	Ownership	100.000	UnitedHealth Group Incorporated		l
		00000					OptumRx Holdings, LLC	DE	NI A	Optum, Inc.	Ownership	100.000	UnitedHealth Group Incorporated		
		00000	47-1734077	-			OptumRx Home Delivery of Illinois, LLC	IL	NI A	OptumRx PBM of Illinois, Inc.	Ownership	100.000	UnitedHealth Group Incorporated		
		00000	34-1472211				OptumRx Home Delivery of Ohio, LLC	OH	NI A	First Rx Specialty and Mail Services, LLC	Ownership	100.000	UnitedHealth Group Incorporated		
		00000	20-0151096				OptumRx NY IPA, Inc.	NY	NI A	OptumRx, Inc.	Ownership	100.000	UnitedHealth Group Incorporated		
		00000	11-2581812		0001600760		OptumRx PBM of Illinois, Inc.	DE	NI A	OptumRx Administrative Services, LLC	Ownership	100.000	UnitedHealth Group Incorporated		
		00000	88-0361447		0001600759		OptumRx PBM of Maryland, LLC	NV	NI A	Catamaran Health Solutions, LLC	Ownership	100.000	UnitedHealth Group Incorporated		

				r A		A - DE I AI	L OF INSURANCE		JOLL	ING COMPANT	SISIEIVI				
1	2	3	4	5	6	7	8	9	10	11	12	13	14	15	16
											Type	If			
											of Control	Control			
											(Ownership,	is		ls an	
						Name of Securities			Relation-		Board,	Owner-		SCA	
						Exchange		Domi-	ship		Management,	ship		Filing	
		NAIC				if Publicly Traded	Names of	ciliary	to		Attorney-in-Fact,	Provide		Re-	
Group		Company	ID	Federal		(U.S. or	Parent, Subsidiaries	Loca-	Reporting	Directly Controlled by	Influence,	Percen-	Ultimate Controlling	quired?	
Code	Group Name	Code	Number	RSSD	CIK	International)	Or Affiliates	tion	Entity	(Name of Entity/Person)	Other)	tage	Entity(ies)/Person(s)	(Y/N)	*
Oodo	Croup Hamo	00000	03-0592263	TROOP	0001601641	internationary	OptumRx PBM of Pennsylvania, LLC	PA	NIA	Catamaran of Pennsylvania. LLC	Ownership	100.000	UnitedHealth Group Incorporated	(1/14)	+
		00000	38-3693753				OptumRx PBM of Wisconsin, LLC	WI	NIA	OptumRx PBM of Illinois, Inc.	Ownership	100.000	UnitedHealth Group Incorporated		
		00000	61-1485410				OptumRx PD of Maryland, Inc.	NV	NI A	OptumRx PBM of Maryland, LLC	Ownership	100.000	UnitedHealth Group Incorporated		
		00000	88-0373347				OptumRx Pharmacy of Nevada, Inc.	NV	NI A	Catamaran Health Solutions, LLC	Ownership	100.000	UnitedHealth Group Incorporated		
		00000	47-3146510				OptumRx Pharmacy, Inc.	DE	NI A	OptumRx, Inc.	Ownership	100.000	UnitedHealth Group Incorporated		
		00000	33-0441200				OptumRx, Inc.	CA	NI A	OptumRx Holdings, LLC	Ownership	100.000	UnitedHealth Group Incorporated		
		00000	59-3125869				Orlando Center for Outpatient Surgery, L.P.	GA	NIA	Surgical Health of Orlando, Inc.	Ownership	66.166	UnitedHealth Group Incorporated		1
		00000	46-2881462				Orthology Mid-Atlantic, Inc.	DE	NI A	Orthology, Inc.	Ownership	100.000	UnitedHealth Group Incorporated		
		00000	46-2742615				Orthology, Inc.	DE	NIA	UnitedHealth Group Ventures, LLC	Ownership	98.000	UnitedHealth Group Incorporated		25
		00000	. 13-3960641 13-3818652		0001342696		OrthoNet Holdings, Inc.	DE	NI A	OptumHealth Care Solutions, LLC	Ownership	100.000	UnitedHealth Group Incorporated		
	·	00000	13-3818652				OrthoNet LLCOrthoNet New York IPA, Inc.	NY	NIA NIA	OrthoNet Holdings, Inc.	Ownership	100.000	UnitedHealth Group Incorporated		·
		00000	30-0029448				OrthoNet of the Mid-Atlantic, Inc.	NY DE	NIA IA	OrthoNet Holdings, Inc.	Ownership	100.000	UnitedHealth Group Incorporated UnitedHealth Group Incorporated		4
		0000	26-2884306				OrthoNet of the South, Inc.	DE	NIA	OrthoNet Holdings, Inc.	Ownership.	100.000	UnitedHealth Group Incorporated		1
		00000	46-1581769				OrthoNet Services, Inc.	DE	NIA	OrthoNet Holdings, Inc.	Ownership	100.000	UnitedHealth Group Incorporated		
		00000	20-0221966				OrthoNet West, Inc.	DE	NIA	OrthoNet Holdings, Inc.	Ownership	100.000	UnitedHealth Group Incorporated		
			0 0 0				Outpatient Surgery Center of Hilton Head, LLC	:		or thouse horanigo, mar			on tourself aroup most por atou		
		00000						SC	NIA	SCA-Hilton Head, LLC	Ownership	50.000	UnitedHealth Group Incorporated		1!
		00000	41-1921007				Ovations, Inc.	DE	NI A	United HealthCare Services, Inc.	Ownership	100.000	UnitedHealth Group Incorporated		
		00000	06-1587795				Oxford Benefit Management, Inc.	CT	NI A	Oxford Health Plans LLC	Ownership	100.000	UnitedHealth Group Incorporated		
0707	.UnitedHealth Group Incorporated	78026	22-2797560				Oxford Health Insurance, Inc.	NY	IA	UnitedHealthcare Insurance Company	Ownership	100.000	UnitedHealth Group Incorporated		!
0707	_UnitedHealth Group Incorporated	96798	06-1181201				Oxford Health Plans (CT), Inc.	CT	IA	Oxford Health Plans LLC	Ownership	100.000	UnitedHealth Group Incorporated		
0707	UnitedHealth Group Incorporated	95506	22-2745725				Oxford Health Plans (NJ), Inc.	NJ	IA	Oxford Health Plans LLC	Ownership	100.000	UnitedHealth Group Incorporated		
0707	_UnitedHealth Group Incorporated	95479	06-1181200				Oxford Health Plans (NY), Inc.	NY	IA	Oxford Health Plans LLC	Ownership	100.000	UnitedHealth Group Incorporated		
		00000 00000	52-2443751				Oxford Health Plans LLCP2 Lower Acquisition, LLC	DE	NI A NI A	UnitedHealth Group Incorporated Progressive Enterprises Holdings, Inc	Ownership	100.000	UnitedHealth Group Incorporated UnitedHealth Group Incorporated		
		00000	46-3531389 27-0008097				P2P Link, LLC	DE	NIA	SRPS. LLC	Ownership	100.000	UnitedHealth Group Incorporated		
		00000	21-0006091				PacifiCare Life and Health Insurance Company	VE	NI A	onro, LLC	owner snrp		Oniteumearth Group Incorporated		
9707	UnitedHealth Group Incorporated	70785	35-1137395				Taciffoare Life and hearth insurance company	IN	14	United HealthCare Services, Inc.	Ownership	100.000	UnitedHealth Group Incorporated		
0707	UnitedHealth Group Incorporated	84506	95-2829463				PacifiCare Life Assurance Company	CO	IA	United HealthCare Services, Inc.	Ownership	100.000	UnitedHealth Group Incorporated		
0707	UnitedHealth Group Incorporated	95617	94-3267522		0001225819		PacifiCare of Arizona, Inc.	AZ	IA	United HealthCare Services, Inc.	Ownership.	100.000	UnitedHealth Group Incorporated		
0707	UnitedHealth Group Incorporated	95434	84-1011378		0001225822		PacifiCare of Colorado, Inc.	CO	IA	United HealthCare Services, Inc.	Ownership	100.000	UnitedHealth Group Incorporated		
0707	UnitedHealth Group Incorporated	95685	86-0875231		0001225835		PacifiCare of Nevada, Inc.	NV	IA	United HealthCare Services, Inc.	Ownership	100.000	UnitedHealth Group Incorporated		
		00000					Pacífico S.A. Entidad Prestadora de Salud	PER	NI A	Empremédica S. A	Ownership	50.000	UnitedHealth Group Incorporated		2
		00000	62-1595402	.			Paoli Ambulatory Surgery Center		NI A	SCA-Paoli, LLC	Ownership	51.000	UnitedHealth Group Incorporated		1
		00000	20-4127100	-			Parkway Surgery Center, LLC	DE	NI A	SCA-Hagerstown, LLC	Ownership	63.077	UnitedHealth Group Incorporated		1
		00000	63-1271644	-			Pasteur Plaza Surgery Center GP, Inc.	DE	NI A	ASC Network, LLC	Ownership	100.000	UnitedHealth Group Incorporated		
		00000	63-1275972	-			Pasteur Plaza Surgery Center, L.P.	CA	NI A	Pasteur Plaza Surgery Center GP, Inc.	Ownership	51.000	UnitedHealth Group Incorporated		26
		00000	+				Patrimonio Autónomo Nueva Clinica - PANC	COL	NIA	Clínica del Country S.A	Ownership	65.180 9.590	UnitedHealth Group Incorporated		2
		00000	62-1451147				Patrimonio Autónomo Nueva Clinica - PANC Payment Resolution Services, LLC	TN	NIA	OptumInsight, Inc.	Ownership	9.590	UnitedHealth Group Incorporated UnitedHealth Group Incorporated		2
		00000	75-3265056				PCCCV. Inc.	CA	NIA	PrimeCare Medical Network, Inc.	Ownership	100.000	UnitedHealth Group Incorporated		
	1	00000	20-2447772				PCN DE Corp.	DE	NIA	OptumRx PBM of Illinois. Inc.	Ownership	100.000	UnitedHealth Group Incorporated		1
		00000					Perham Physical Therapy, LTD.	MN	NIA	Orthology. Inc.	Ownership	100.000	UnitedHealth Group Incorporated		
		00000	68-0044962				Pharmaceutical Care Network	CA	NI A	PCN DE Corp.	Ownership.	100.000	UnitedHealth Group Incorporated		
		00000	23-2171049				Pharmacy Software Holdco, Inc.	PA	NI A	OptumRx Administrative Services, LLC	Ownership	100.000	UnitedHealth Group Incorporated		J
		00000	35-2288416				PHC Subsidiary Holdings, LLC	TX	NIA	United HealthCare Services, Inc.	Ownership	100.000	UnitedHealth Group Incorporated		
		00000	81-2902954				Physician Alliance of the Rockies, LLC	CO	NI A	New West Physicians, Inc.	Ownership	100.000	UnitedHealth Group Incorporated		
1			1		1					North American Medical Management -					
		00000	80-0654665				Physician Care Partners, Inc.	IL	NI A	Illinois, Inc.	Ownership	100.000	UnitedHealth Group Incorporated		
9707	_UnitedHealth Group Incorporated	11494	04-3677255				Physicians Health Choice of Texas, LLC	XT	IA	PHC Subsidiary Holdings, LLC	Ownership	100.000	UnitedHealth Group Incorporated		
		00000	. 52-1162824		l		Physicians Health Plan of Maryland, Inc	MD	NI A	United HealthCare Services, Inc.	Ownership	100.000	UnitedHealth Group Incorporated		
l		00000	45-4916946		1		Dhysisians Dismo Haldi 110	DE	NU.A	Bakersfield Physicians Plaza Surgical Center, L.P.	O-marahi-	100 000	United Health Course James and		
		00000	40-49 10946				Physicians Plaza Holdings, LLC	UE	NI A	Ceriter, L.P.	Ownership		UnitedHealth Group Incorporated		4

Color					FA		A - DE I AI	L OF INSURANCE	<b>-</b> □ □	JOLD	ING COMPANT	SISIEIVI				
NACC   Company	1	2	3	4	5	6	7	8	9	10	11	12	13	14	15	16
Companies   Comp												Type				
Composition													Control			] ,
State   Part															ls an	] ,
Code							Name of Securities			Relation-						] ,
Column									Domi-							] ,
Cropp   Corpose   Corpos			NAIC					Names of	-	- 1			- 1			] ,
Code	0			ID.							Discording Constrained by			Lilting at a Comptue liin a		] ,
Part   2 May 10 May 1		O No				Olle										. !
Page	Code	Group Name	Code	Number	K99D	CIK	international)	Or Amiliates	tion	Entity		Otner)	tage	Entity(les)/Person(s)	(Y/N)	لــــّـــــــــــــــــــــــــــــــــ
Place   Plac				00 4000070					201		Amil Assistência Médica Internacional S.A.		400.000	l		] ,
			00000	. 98-1388873					BHA	NI A		Ownership	100.000	UnitedHealth Group Incorporated		·
1000   1000   1000   1000   1000   1000   1000   1000   1000   1000   1000   1000   1000   1000   1000   1000   1000   1000   1000   1000   1000   1000   1000   1000   1000   1000   1000   1000   1000   1000   1000   1000   1000   1000   1000   1000   1000   1000   1000   1000   1000   1000   1000   1000   1000   1000   1000   1000   1000   1000   1000   1000   1000   1000   1000   1000   1000   1000   1000   1000   1000   1000   1000   1000   1000   1000   1000   1000   1000   1000   1000   1000   1000   1000   1000   1000   1000   1000   1000   1000   1000   1000   1000   1000   1000   1000   1000   1000   1000   1000   1000   1000   1000   1000   1000   1000   1000   1000   1000   1000   1000   1000   1000   1000   1000   1000   1000   1000   1000   1000   1000   1000   1000   1000   1000   1000   1000   1000   1000   1000   1000   1000   1000   1000   1000   1000   1000   1000   1000   1000   1000   1000   1000   1000   1000   1000   1000   1000   1000   1000   1000   1000   1000   1000   1000   1000   1000   1000   1000   1000   1000   1000   1000   1000   1000   1000   1000   1000   1000   1000   1000   1000   1000   1000   1000   1000   1000   1000   1000   1000   1000   1000   1000   1000   1000   1000   1000   1000   1000   1000   1000   1000   1000   1000   1000   1000   1000   1000   1000   1000   1000   1000   1000   1000   1000   1000   1000   1000   1000   1000   1000   1000   1000   1000   1000   1000   1000   1000   1000   1000   1000   1000   1000   1000   1000   1000   1000   1000   1000   1000   1000   1000   1000   1000   1000   1000   1000   1000   1000   1000   1000   1000   1000   1000   1000   1000   1000   1000   1000   1000   1000   1000   1000   1000   1000   1000   1000   1000   1000   1000   1000   1000   1000   1000   1000   1000   1000   1000   1000   1000   1000   1000   1000   1000   1000   1000   1000   1000   1000   1000   1000   1000   1000   1000   1000   1000   1000   1000   1000   1000   1000   1000   1000   1000   1000   1000   1000   1000   1000   1000   1000   1000			00000	00 0740044				Plus Une Health Management Puerto Hico, Inc.	DD		DI 0 11.11: 1		400.000			] ,
March   1900   1900   1900   1900   1900   1900   1900   1900   1900   1900   1900   1900   1900   1900   1900   1900   1900   1900   1900   1900   1900   1900   1900   1900   1900   1900   1900   1900   1900   1900   1900   1900   1900   1900   1900   1900   1900   1900   1900   1900   1900   1900   1900   1900   1900   1900   1900   1900   1900   1900   1900   1900   1900   1900   1900   1900   1900   1900   1900   1900   1900   1900   1900   1900   1900   1900   1900   1900   1900   1900   1900   1900   1900   1900   1900   1900   1900   1900   1900   1900   1900   1900   1900   1900   1900   1900   1900   1900   1900   1900   1900   1900   1900   1900   1900   1900   1900   1900   1900   1900   1900   1900   1900   1900   1900   1900   1900   1900   1900   1900   1900   1900   1900   1900   1900   1900   1900   1900   1900   1900   1900   1900   1900   1900   1900   1900   1900   1900   1900   1900   1900   1900   1900   1900   1900   1900   1900   1900   1900   1900   1900   1900   1900   1900   1900   1900   1900   1900   1900   1900   1900   1900   1900   1900   1900   1900   1900   1900   1900   1900   1900   1900   1900   1900   1900   1900   1900   1900   1900   1900   1900   1900   1900   1900   1900   1900   1900   1900   1900   1900   1900   1900   1900   1900   1900   1900   1900   1900   1900   1900   1900   1900   1900   1900   1900   1900   1900   1900   1900   1900   1900   1900   1900   1900   1900   1900   1900   1900   1900   1900   1900   1900   1900   1900   1900   1900   1900   1900   1900   1900   1900   1900   1900   1900   1900   1900   1900   1900   1900   1900   1900   1900   1900   1900   1900   1900   1900   1900   1900   1900   1900   1900   1900   1900   1900   1900   1900   1900   1900   1900   1900   1900   1900   1900   1900   1900   1900   1900   1900   1900   1900   1900   1900   1900   1900   1900   1900   1900   1900   1900   1900   1900   1900   1900   1900   1900   1900   1900   1900   1900   1900   1900   1900   1900   1900   1900   1900   1900   1900   1900   1900								Dive One Heldings Inc								·
Second   S												- · · · · · · · · · · · · · · · · · · ·				·
March   Marc																
March   15   15   15   15   15   15   15   1														UnitedHealth Group Incorporated		
Part   Fords & Freedrick   Part																
March   Marc				00-2422030						INI W		omioi airip	100.000	om tourisartii uruup Ilicurpurateu		
1.000   47-555848   Poli helds   L.D.   E			00000	98-1083164					RRΔ	NΙΔ	on tourearthoare international iv 3.8 f.f.	Ownership	100 000	UnitedHealth Group Incorporated		1
PROD Network   No.   N											Collaborative Care Holdings IIC					2
March   Marc																
March   Marc																
March   Marc																
Company   Comp																
March   Marc												Ownership				27
25-18576   Printered Care Partners Medical Group, Inc.   P.   N.   Printered Care Partners Medical Group, Inc.   P.   N.   Printered Care Partners, Inc.   P.   N.   Printered Care Partners, Inc.   P.   N.   Printered Earle Partners, Inc.   D.   D.   D.   D.   D.   D.   D.									FL							
			00000							NI A		Ownership	100.000			]
Description   Principate Micro   No. 000   Section   Principate Micro   No. 000   No. 000   No. 000   No. 0000   No. 00	0707	UnitedHealth Group Incorporated	11176	65-0885893				Preferred Care Partners, Inc.	FL	IA	Preferred Care Partners Holding, Corp	Ownership	100.000	UnitedHealth Group Incorporated		
			0000Ω					Premier Choice ACO, Inc.		NI A	PrimeCare Medical Network, Inc.	Ownership	100.000	UnitedHealth Group Incorporated		
			00000	88-0253112				Prime Health, Inc.	NV	NIA		Ownership	100.000	UnitedHealth Group Incorporated		
			00000					PrimeCare Medical Network, Inc		IA	NAMM Holdings, Inc	Ownership	100.000	UnitedHealth Group Incorporated		
December										NIA						2
0,0000   33-0674408   PrincGare of Inland Valley, Inc.   CA, MIA, PrincGare Medical Network, Inc.   0,0000   0,0000   0,0000   0,0000   0,0000   0,0000   0,0000   0,0000   0,0000   0,0000   0,0000   0,0000   0,0000   0,0000   0,0000   0,0000   0,0000   0,0000   0,0000   0,0000   0,0000   0,0000   0,0000   0,0000   0,0000   0,0000   0,0000   0,0000   0,0000   0,0000   0,0000   0,0000   0,0000   0,0000   0,0000   0,0000   0,0000   0,0000   0,0000   0,0000   0,0000   0,0000   0,0000   0,0000   0,0000   0,0000   0,0000   0,0000   0,0000   0,0000   0,0000   0,0000   0,0000   0,0000   0,0000   0,0000   0,0000   0,0000   0,0000   0,0000   0,0000   0,0000   0,0000   0,0000   0,0000   0,0000   0,0000   0,0000   0,0000   0,0000   0,0000   0,0000   0,0000   0,0000   0,0000   0,0000   0,0000   0,0000   0,0000   0,0000   0,0000   0,0000   0,0000   0,0000   0,0000   0,0000   0,0000   0,0000   0,0000   0,0000   0,0000   0,0000   0,0000   0,0000   0,0000   0,0000   0,0000   0,0000   0,0000   0,0000   0,0000   0,0000   0,0000   0,0000   0,0000   0,0000   0,0000   0,0000   0,0000   0,0000   0,0000   0,0000   0,0000   0,0000   0,0000   0,0000   0,0000   0,0000   0,0000   0,0000   0,0000   0,0000   0,0000   0,0000   0,0000   0,0000   0,0000   0,0000   0,0000   0,0000   0,0000   0,0000   0,0000   0,0000   0,0000   0,0000   0,0000   0,0000   0,0000   0,0000   0,0000   0,0000   0,0000   0,0000   0,0000   0,0000   0,0000   0,0000   0,0000   0,0000   0,0000   0,0000   0,0000   0,0000   0,0000   0,0000   0,0000   0,0000   0,0000   0,0000   0,0000   0,0000   0,0000   0,0000   0,0000   0,0000   0,0000   0,0000   0,0000   0,0000   0,0000   0,0000   0,0000   0,0000   0,0000   0,0000   0,0000   0,0000   0,0000   0,0000   0,0000   0,0000   0,0000   0,0000   0,0000   0,0000   0,0000   0,0000   0,0000   0,0000   0,0000   0,0000   0,0000   0,0000   0,0000   0,0000   0,0000   0,0000   0,0000   0,0000   0,0000   0,0000   0,0000   0,0000   0,0000   0,0000   0,0000   0,0000   0,0000   0,0000   0,0000   0,0000   0,0000   0,0000   0,0000   0,0000				33-0674407												
20000   33-0674404   Prinsfare of Rediands, Inc.   CA   NIA   Prinsfare (ledical Network, Inc.   0   0   0   0   0   0   0   0   0																
												- · · · · · · · · · · · · · · · · · · ·		UnitedHealth Group Incorporated		
														UnitedHealth Group Incorporated		
									CA							-
Progressive Enterprises Poldings, Inc.   DE   NIA   Healthcare Solutions, Inc.   Ownership   100,000   Unitedhealth Group Incorporated   Description   Des												**************************************				·
Progressive Enterprises Holdings, Inc.   Deturble, Inc.																
Progressive Medical, LLC   OH   NIA   PMI Acquisition, LLC   Ounership,   100,000   Unitedealth Group Incorporated   2   2   2   2   2   2   2   2   2																·
ProfEALTH Fitness of Lake Success, LC   M   NIA   ProfEALTH Hedical Management, LLC   Ownership   82,620   UnitedHealth Group Incorporated   2   ProfEALTH Hedical Management, LLC   Ownership   80,000   UnitedHealth Group Incorporated   2   ProfEALTH Hedical Management, LLC   Ownership   80,000   UnitedHealth Group Incorporated   2   ProfEALTH Hedical Management, LLC   Ownership   80,000   UnitedHealth Group Incorporated   2   ProfEALTH Hedical Management, LLC   Ownership   80,000   UnitedHealth Group Incorporated   2   ProfEALTH Hedical Management, LLC   Ownership   100,000   UnitedHealth Group Incorporated   2   ProfEALTH Hedical Management, LLC   Ownership   100,000   UnitedHealth Group Incorporated   1   ProfEALTH Hedical Management, LLC   Ownership   100,000   UnitedHealth Group Incorporated   1   ProfEALTH Hedical Management, LLC   Ownership   100,000   UnitedHealth Group Incorporated   1   ProfEALTH Hedical Management, LLC   Ownership   100,000   UnitedHealth Group Incorporated   1   ProfEALTH Hedical Management, LLC   Ownership   100,000   UnitedHealth Group Incorporated   1   ProfEALTH Hedical Management, LLC   Ownership   100,000   UnitedHealth Group Incorporated   1   ProfEALTH Hedical Management, LLC   Ownership   100,000   UnitedHealth Group Incorporated   1   ProfEALTH Hedical Management, LLC   Ownership   100,000   UnitedHealth Group Incorporated   1   ProfEALTH Hedical Management, LLC   Ownership   100,000   UnitedHealth Group Incorporated   1   ProfEALTH Hedical Management, LLC   Ownership   100,000   UnitedHealth Group Incorporated   1   ProfEALTH Hedical Management, LLC   Ownership   100,000   UnitedHealth Group Incorporated   1   ProfEALTH Hedical Management, LLC   Ownership   100,000   UnitedHealth Group Incorporated   1   ProfEALTH Hedical Management, LLC   Ownership   100,000   UnitedHealth Group Incorporated   1   ProfEALTH Hedical Management, LLC   Dwership   1   1   ProfEALTH Hedical Management, LLC   Dwership   1   1   ProfEALTH Hedical Management, LLC   Dwership   1   1   ProfEALTH																·
ProFEALTH Medical Management, LLC   DE   NIA   Collaborative Care Holdings, LLC   Ownership   80.000   UnitedHealth Group Incorporated   2															[	2
Profealth Physicians ÁÖ, LLC																
Description																
ProHealth Proton Center Management, LLC   DE   NIA   ProHealth Medical Management, LLC   Ownership   100.000   UnitedHealth Group Incorporated   1.00000																
Promotora Country S.A. COL NIA Bamédica S.A. Ownership. 50.000 UnitedHealth Group Incorporated 1																
Pronounced Health Solutions, Inc. DE NIA My Wellness Solutions, LLC Ownership. 100.000 UnitedHealth Group Incorporated 1  90000 93-1068319 Pueblo-SCA Surgery Center, LLC DE NIA Scrifico S.A. Entidad Prestadora de Salud Ownership. 980.000 UnitedHealth Group Incorporated 1  90000 52-2016292 DivitedHealth Group Incorporated 1  90000 35-2493256 Recaudación y Cobranzas Honodav Ltda. CHL NIA Scricios Médicos S.A. Ownership. 100.000 UnitedHealth Group Incorporated 1  90000 80-0947972 DivitedHealth Group Incorporated DE NIA Rally Health, Inc. Ownership. 100.000 UnitedHealth Group Incorporated DE NIA Rally Health, Inc. Ownership. 100.000 UnitedHealth Group Incorporated DE NIA Rally Health, Inc. Ownership. 100.000 UnitedHealth Group Incorporated DE NIA Rally Health, Inc. Ownership. 100.000 UnitedHealth Group Incorporated DE NIA Rally Health, Inc. Ownership. 100.000 UnitedHealth Group Incorporated DE NIA Rally Health, Inc. Ownership. 100.000 UnitedHealth Group Incorporated DE NIA Rally Health, Inc. Ownership. 100.000 UnitedHealth Group Incorporated DE NIA Recaudación y Cobranzas Honodav Ltda. CHL NIA Clínica Dávila y Servicios Médicos S.A. Ownership. 100.000 UnitedHealth Group Incorporated Decentral decentral characteristics and the group Incorporated Decentral characteristics and the group Incor				0100100												1
Prosemedic S.A.C.   PER   NIA   Pacífico S.A. Entidad Prestadora de Salud   Ownership.   80.000   UnitedHeal th Group Incorporated   1				22-3493126												
Pueblo-SCA Surgery Center, LLC   DE   NIA   SC Affiliates, LLC   Ownership.   100.000   UnitedHealth Group Incorporated   Ownerprise   Ownership.   100.000   UnitedHealth Group Incorporated   100.000   UnitedHealth Group				1 -2 0.30120										UnitedHealth Group Incorporated		1
Quality Software Services, Inc. MD. NIA OptumInsight, Inc. Ownership. 100.000 UnitedHealth Group Incorporated Ownership. 100.000 UnitedHealth Group Incorporate				93-1068319												[
Rally Health, Inc. DE NIA Optum Digital Health Holdings, LLC Ownership. 100.000 UnitedHealth Group Incorporated  DE NIA Rally Health Holdings, LLC Ownership. 100.000 UnitedHealth Group Incorporated  DE NIA Rally Health, Inc. Ownership. 100.000 UnitedHealth Group Incorporated  DE NIA Rally Health, Inc. Ownership. 100.000 UnitedHealth Group Incorporated  NIA Clinica Dávila y Servicios Médicos S.A Ownership. 100.000 UnitedHealth Group Incorporated  Pecaudación y Cobranzas Honodav Ltda. CHL NIA Servicios Integrados de Salud Ltda. Ownership. 100.000 UnitedHealth Group Incorporated  Redlands Ambulatory Surgery Center CA. NIA Redlands—SCA Surgery Centers, Inc. Ownership. 1.000 UnitedHealth Group Incorporated																[
Real Appeal, Inc. DE NIA Rally Health, Inc. Ownership. 100.000 UnitedHealth Group Incorporated Recaudación y Cobranzas Honodav Ltda. CHL NIA Clínica Dávila y Servicios Médicos S.A. Ownership. 99.000 UnitedHealth Group Incorporated 99.000 UnitedHealth Group Incorporated NIA Servicios Medicos S.A. Ownership. 99.000 UnitedHealth Group Incorporated 99.000 UnitedHealth Gr																
Recaudación y Cobranzas Honodav Ltda. CHL NIA Clínica Dávila y Servicios Médicos S.A. Ownership. 99.000 UnitedHealth Group Incorporated												- · · · · · · · · · · · · · · · · · · ·				
				l												
			00000	l						NI A		Ownership	1.000			
								Redlands Ambulatory Surgery Center	CA	NI A		Ownership	54.000			J1]
			00000						CA	NI A		Ownership	100.000			ļl

							L OF INSURANC										
1	2	3	4	5	6	7	8	9	10	11	12	13		14	ļ.	15	16
											Type	lf					
											of Control	Control					
											(Ownership,	is				ls an	
						No			D. L. C.								
						Name of Securities			Relation-		Board,	Owner-				SCA	
						Exchange		Domi-	ship		Management,	ship				Filing	
		NAIC				if Publicly Traded	Names of	ciliary	to		Attorney-in-Fact,	Provide				Re-	
Group		Company	ID	Federal		(U.S. or	Parent, Subsidiaries	Loca-	Reporting	Directly Controlled by	Influence,	Percen-	Ul	timate C	ontrolling	quired?	2
Code	Group Name	Code	Number	RSSD	CIK	International)	Or Affiliates	tion	Entity	(Name of Entity/Person)	Other)	tage			Person(s)	(Y/N)	
Code	Group Name			KSSD	CIK	international)						5				(1/14)	
		00000	82-3745100				Reliant MSO, LLC	DE	NI A	Collaborative Care Holdings, LLC	Ownership	100.000			ncorporated		
		00000	32-0543788				Renai Health Holdings, Inc.	DE	NI A	UnitedHealth Group Ventures, LLC	Ownership	100.000			ncorporated		
		00000	82-3161933				Renai Health IPA, LLC	DE	NI A	Renai Health Holdings, Inc.	Ownership	100.000			ncorporated		
		00000	82-3130872				Renai Health Management, LLC	DE	NI A	Renai Health Holdings, Inc.	Ownership	100.000	UnitedHealt	th Group II	ncorporated		
		00000	32-0500242				Riverside Medical Management, LLC	DE	NI A	ProHEALTH Medical Management, LLC	Ownership	100.000			ncorporated		
							Rocky Mountain Health Maintenance				·				•		
0707 UnitedH	lealth Group Incorporated	95482	84-0614905				Organization, Incorporated	CO	IA	United HealthCare Services, Inc.	Ownership	100.000	UnitedHealt	th Group Li	ncorporated		
011110011	icartii droup meorporated	90402	04 00 14300				Rocky Mountain Health Management Corporation	00		Rocky Mountain Health Maintenance	Owner strip	100.000	offi (Curica)	in droup n	icorporateu		
		00000	84-1009248				nocky wouldann nearth management corporation	CO	ALL A		0h:	100 000	11-14-20-12	N- 0 1-			
		00000	04-1009248						NI A	Organization, Incorporated	Ownership	100.000	unitedHeal1	ın uroup li	ncorporated		
						1				Rocky Mountain Health Maintenance	L						
0707 UnitedH	lealth Group Incorporated	47004	84-1224718				Rocky Mountain HealthCare Options, Inc	CO	IA	Organization, Incorporated	Ownership				ncorporated		
		00000					Saden S.A.	CHL	NI A	Banmédica S.A.	Ownership	99.920	UnitedHealt	th Group Ii	ncorporated		
		00000					Saden S.A.	CHL	NI A	Clínica Dávila y Servicios Médicos S.A	Ownership.	0.080	UnitedHeal1	th Group II	ncorporated		
		00000	74-2462470				Salem Surgery Center, LLC	OR	NIA	Surgicare of Salem, LLC	Ownership				ncorporated		1
		00000	45-2219585		0001522802		Salveo Specialty Pharmacy, Inc.	DE	NIA	OptumRx Administrative Services, LLC	Ownership				ncorporated		
		00000	40-22 13000		0001322002		Santa Helena Assistência Médica S.A.	BRA	NIA	Elual Participações S.A.	Ownership				ncorporated		2
							Santa Herena Assistencia Medica S.A	DHA	NI A		owner srrp	05.210	unitednear	in Group ii	icorporateu		
										Amil Assistência Médica Internacional S.A.							_
		00000					Santa Helena Assistência Médica S.A	BRA	NI A		Ownership	33.600	UnitedHeali	th Group Ti	ncorporated		2
										Amil Assistência Médica Internacional S.A.							
		00000					Santos Administração e Participações S.A	BRA	NI A		Ownership	100.000	UnitedHealt	th Group I	ncorporated		
		00000	27-4028885				Savvysherpa Administrative Services, LLC	MN	NI A	Savvvsherpa, LLC	Ownership	100.000			ncorporated		
		00000					Savvysherpa Asia, Inc.	PHL	NI A	Savvysherpa, LLC	Ownership				ncorporated		1
		00000	41-1934238				Savvysherpa, LLC	DE	NIA	United HealthCare Services, Inc.	Ownership				ncorporated		
		00000	41-1904200				Sawbill Holdings, LLC				Ownership						
								DE	NIA	OptumInsight, Inc.					ncorporated		
		00000	62-1149229				SC Affiliates, LLC	DE	NI A	Surgical Care Affiliates, LLC	Ownership				ncorporated		
		00000	47-5537316				SCA Athens, LLC	DE	NI A	SC Affiliates, LLC	Ownership	100.000			ncorporated		
		00000	47-5014406				SCA Austin Holdings, LLC	DE	NI A	SC Affiliates, LLC	Ownership	100.000	UnitedHealt	th Group Ii	ncorporated		
		00000	47-5051685				SCA Austin Medical Center Holdings, LLC	DE	NI A	SCA Austin Holdings, LLC	Ownership	100.000	UnitedHealt	th Group I	ncorporated		
		00000	45-4230864				SCA BOSC Holdings, LLC	DE	NI A	National Surgery Centers, LLC	Ownership	25.000	UnitedHeal1	th Group II	ncorporated		
		00000	45-4230864				SCA BOSC Holdings, LLC	DE	NIA	SC Affiliates, LLC	Ownership	25.000			ncorporated		
		00000	45-4230864				SCA BOSC Holdings, LLC	DE	NI A	SunSurgery, LLC	Ownership.				ncorporated		
		00000	45-4230864				SCA BOSC Holdings, LLC	DE	NIA	Surgery Center Holding, LLC	Ownership				ncorporated		
		00000	47-2110605				SCA California Surgical Holdings, LLC	DE	NIA		Ownership	100.000					
										National Surgery Centers, LLC					ncorporated		
		00000	47-3916468				SCA Capital, LLC	DE	NI A	Surgical Care Affiliates, LLC	Ownership	100.000			ncorporated		
		00000	47–5030792				SCA Cedar Park Holdings, LLC	DE	NI A	SCA Austin Holdings, LLC	Ownership	100.000			ncorporated		
		00000	04-3170801				SCA Danbury Surgical Center, LLC	DE	NI A	SunSurgery, LLC	Ownership				ncorporated		
		00000	62-1535981				SCA Development, LLC	DE	NI A	SC Affiliates, LLC	Ownership	100.000	UnitedHealt	th Group I	ncorporated		
		00000	98-1372069	l	l	l	SCA eCode Solutions Private Limited	IND	NI A	eCode Solutions, LLC	Ownership				ncorporated		
		00000	45-4230987				SCA EHSC Holdings, LLC	DE	NIA	National Surgery Centers, LLC	Ownership	25.000			ncorporated		1
		00000	45-4230987				SCA EHSC Holdings, LLC	DE	NIA	SC Affiliates. LLC	Ownership				ncorporated		
		00000	45-4230987				SCA EHSC Holdings, LLC	DE	NIA	SunSurgery, LLC	Ownership	25.000			ncorporated		
		00000	45-4230987				SCA EHSC Holdings, LLC	DE	NI A	Surgery Center Holding, LLC	Ownership	25.000			ncorporated		
		00000	47-5512838				SCA EWASC Holdings, LLC	DE	NI A	National Surgery Centers, LLC	Ownership	25.000			ncorporated		
		00000	47-5512838				SCA EWASC Holdings, LLC	DE	NI A	SC Affiliates, LLC	Ownership	25.000			ncorporated		
		00000	47-5512838				SCA EWASC Holdings, LLC	DE	NI A	SunSurgery, LLC	Ownership	25.000	UnitedHealt	th Group II	ncorporated		
		00000	47-5512838				SCA EWASC Holdings, LLC	DE	NI A	Surgery Center Holding, LLC	Ownership.				ncorporated		
		00000	47-5064834				SCA Hays Holdings, LLC	DE	NIA	SCA Austin Holdings, LLC	Ownership.				ncorporated		1
		00000	36-4869243				SCA HoldCo, Inc.	DE	NIA	Collaborative Care Holdings, LLC	Ownership						
															ncorporated		
		00000	27-1664837				SCA Holding Company, Inc.	DE	NI A	SCA Surgery Holdings, LLC	Ownership	100.000			ncorporated		
		00000	35–2442147				SCA Idaho Holdings, LLC	DE	NI A	National Surgery Centers, LLC	Ownership	100.000			ncorporated		
		00000	45-4240475				SCA IEC Holdings, LLC	DE	NI A	National Surgery Centers, LLC	Ownership	25.000	UnitedHealt	th Group I	ncorporated		
		00000	45-4240475	l	l	l	SCA IEC Holdings, LLC	DE	NI A	SC Affiliates, LLC	Ownership	25.000			ncorporated		
		00000	45-4240475				SCA IEC Holdings, LLC	DE	NIA	SunSurgery, LLC	Ownership				ncorporated		
		00000	45-4240475				SCA IEC Holdings, LLC	DF	NIA	Surgery Center Holding, LLC	Ownership				ncorporated		
		00000	40-4240470				JOUR IEU HUIGINGS, LLU	VE	NIA	ourgery center nording, LLC	.   UWINGLOUID	∠∂.∪∪∪	Unitedheal	ın uroup H	icorporated		

-	•					_	L OF INSURANC	_				10	1		
1	2	3	4	5	6	7	8	9	10	11	12	13	14	15	16
											Type	lf			
											of Control	Control			
											(Ownership,	is		ls an	
									<b>5</b>						
						Name of Securities			Relation-		Board,	Owner-		SCA	
						Exchange		Domi-	ship		Management,	ship		Filing	
		NAIC				if Publicly Traded	Names of	ciliary	to		Attorney-in-Fact,	Provide		Re-	
Group		Company	ID	Federal		(U.S. or	Parent, Subsidiaries	Loca-	Reporting	Directly Controlled by	Influence,	Percen-	Ultimate Controlling	quired?	,
					0114										
Code	Group Name	Code	Number	RSSD	CIK	International)	Or Affiliates	tion	Entity	(Name of Entity/Person)	Other)	tage	Entity(ies)/Person(s)	(Y/N)	*
		00000	45-2684108				SCA Indiana Holdings, LLC	DE	NIA	National Surgery Centers, LLC	Ownership	25.000	UnitedHealth Group Incorporated		
		00000	45-2684108				SCA Indiana Holdings, LLC	DE	NI A	SC Affiliates, LLC	Ownership	25.000	UnitedHealth Group Incorporated		
		00000	45-2684108				SCA Indiana Holdings, LLC	DE	NI A	SunSurgery, LLC	Ownership	25.000	UnitedHealth Group Incorporated		
		00000	45-2684108				SCA Indiana Holdings, LLC	DE	NI A	Surgery Center Holding, LLC	Ownership.	25.000	UnitedHealth Group Incorporated		
		00000	200				SCA Nashville ASC, LLC	TN	NI A	Nashville-SCA Surgery Centers, Inc.	Ownership_	99.000	UnitedHealth Group Incorporated		
		00000					SCA Nashville ASC. LLC	TN	NIA	SC Affiliates. LLC	Ownership.	1.000	UnitedHealth Group Incorporated		
		00000	62-1505276					TN	NIA		Ownership				
							SCA of Clarksville, Inc.			Surgical Health, LLC		100.000	UnitedHealth Group Incorporated		
		00000	27-1707364				SCA Pacific Holdings, Inc.	CA	NI A	SC Affiliates, LLC	Ownership	100.000	UnitedHealth Group Incorporated		
		00000	46-1686425				SCA Pennsylvania Holdings, LLC	DE	NIA	Surgery Center Holding, LLC	Ownership	100.000	UnitedHealth Group Incorporated		
			1		l		SCA Premier Surgery Center of Louisville, LL						1	1	1
		00000	72-1386840					DE	NI A	SC Affiliates, LLC	Ownership	100.000	UnitedHealth Group Incorporated		
		00000	45-4252645	l	l		SCA ROCS Holdings, LLC	DE	NI A	National Surgery Centers, LLC	Ownership.	25.000	UnitedHealth Group Incorporated		
		00000	45-4252645				SCA ROCS Holdings, LLC	DE	NIA	SC Affiliates, LLC	Ownership.	25.000	UnitedHealth Group Incorporated		1
		00000	45-4252645				SCA ROCS Holdings, LLC	DE	NIA	SunSurgery, LLC	Ownership	25.000	UnitedHealth Group Incorporated		
		00000	45-4252645					DE			Ownership				
			45-4252645				SCA ROCS Holdings, LLC		NI A	Surgery Center Holding, LLC		25.000	UnitedHealth Group Incorporated		
		00000	47-4928368				SCA Southwestern PA, LLC	DE	NI A	SC Affiliates, LLC	Ownership	100.000	UnitedHealth Group Incorporated		
		00000	47-3165040				SCA Specialists of Florida, LLC	DE	NI A	SCA Surgery Holdings, LLC	Ownership	100.000	UnitedHealth Group Incorporated		
		00000	46-4898819				SCA SSC Holdings, LLC	DE	NI A	National Surgery Centers, LLC	Ownership	25.000	UnitedHealth Group Incorporated		
		00000	46-4898819				SCA SSC Holdings, LLC	DE	NI A	SC Affiliates, LLC	Ownership	25.000	UnitedHealth Group Incorporated		
		00000	46-4898819				SCA SSC Holdings, LLC	DE	NI A	SunSurgery, LLC	Ownership.	25.000	UnitedHealth Group Incorporated		
		00000	46-4898819				SCA SSC Holdings, LLC	DE	NIA	Surgery Center Holding, LLC	Ownership.	25.000	UnitedHealth Group Incorporated		
		00000	45-4266502				SCA SSSC Holdings, LLC	DE	NIA	National Surgery Centers, LLC	Ownership	25.000	UnitedHealth Group Incorporated		
		00000	45-4266502					DE	NI A	SC Affiliates. LLC	Ownership	25.000			
							SCA SSSC Holdings, LLC						UnitedHealth Group Incorporated		
		00000	45-4266502				SCA SSSC Holdings, LLC	DE	NI A	SunSurgery, LLC	Ownership	25.000	UnitedHealth Group Incorporated		
		00000	45-4266502				SCA SSSC Holdings, LLC	DE	NI A	Surgery Center Holding, LLC	Ownership	25.000	.UnitedHealth Group Incorporated		
		00000	47-5038680				SCA Stonegate Holdings, LLC	DE	NIA	SCA Austin Holdings, LLC	Ownership	100.000	UnitedHealth Group Incorporated		
		00000	63-1286887				SCA Surgery Center of Cullman, LLC	DE	NI A	SC Affiliates, LLC	Ownership	100.000	UnitedHealth Group Incorporated		
		00000					SCA Surgery Centers, LLC	DE	NI A	National Surgery Centers, LLC	Ownership	100.000	UnitedHealth Group Incorporated		
		00000	26-2602268				SCA Surgery Holdings, LLC	DE	NI A	Surgical Care Affiliates, LLC	Ownership.	100.000	UnitedHealth Group Incorporated		
		00000	75-2501088				SCA Surgicare of Laguna Hills, LLC	DE	NIA	Surgery Center Holding, LLC	Ownership	100.000	UnitedHealth Group Incorporated		
		00000	27-2096767				SCA Teammate Support Network	AL	NIA	Surgical Care Affiliates, LLC	Ownership.	100.000	UnitedHealth Group Incorporated		
								DE	NIA	SCA Surgery Holdings, LLC	Ownership	100.000			
		00000	47-1807383				SCA-Alliance, LLC						UnitedHealth Group Incorporated		
		00000	62-1530120				SCA-Blue Ridge, LLC	DE	NI A	SC Affiliates, LLC	Ownership	100.000	UnitedHealth Group Incorporated		
		00000	47-1535510				SCA-Central Florida, LLC	FL	NIA	SC Affiliates, LLC	Ownership	100.000	UnitedHealth Group Incorporated		
		00000	58-1709758				SCA-Charleston, LLC	DE	NI A	SCA Surgery Holdings, LLC	Ownership	100.000	UnitedHealth Group Incorporated		
		00000	81-3301058				SCA-Chevy Chase, LLC	DE	NI A	SC Affiliates, LLC	Ownership	100.000	UnitedHealth Group Incorporated		
		00000	62-1516306				SCA-Citrus, Inc.	TN	NI A	SC Affiliates, LLC	Ownership	100.000	UnitedHealth Group Incorporated		
		00000	93-1047471				SCA-Colorado Springs, LLC	DE	NIA	SC Affiliates, LLC	Ownership	100.000	UnitedHealth Group Incorporated		
		00000	47-4028383				SCA-Davenport, LLC	DE	NIA	SC Affiliates. LLC	Ownership	100.000	UnitedHealth Group Incorporated		
		00000	81-1594261				SCA-Dublin, LLC	DE	NI A	SC Affiliates, LLC	Ownership	100.000	UnitedHealth Group Incorporated		
		00000	81-3301305				SCA-Encinitas, Inc.	DE	NI A	Surgical Health, LLC	Ownership	100.000	. UnitedHealth Group Incorporated		
		00000	62-1541235				SCA-Eugene, Inc.	TN	NI A	SC Affiliates, LLC	Ownership	100.000	UnitedHealth Group Incorporated		
		00000	62-1551099				SCA-Florence, LLC	DE	NI A	SC Affiliates, LLC	Ownership	100.000	UnitedHealth Group Incorporated		
		00000	93-1067967				SCA-Fort Collins, Inc.	CO	NI A	SC Affiliates, LLC	Ownership	100.000	UnitedHealth Group Incorporated		
		00000	62-1502719				SCA-Fort Walton, Inc.	TN	NI A	SC Affiliates, LLC	Ownership	100.000	UnitedHealth Group Incorporated		
		00000	47-3641516	l			SCA-Franklin, LLC	DE	NI A	SC Affiliates, LLC	Ownership	100.000	UnitedHealth Group Incorporated		
		00000	81-2727879				SCA-Frederick, LLC	DE	NIA	SC Affiliates. LLC	Ownership	100.000	UnitedHealth Group Incorporated		
		00000	62-1547690				SCA-Gainesville. LLC	DE	NIA	SC Affiliates. LLC	Ownership.	100.000	UnitedHealth Group Incorporated		
		00000	81-1956407					DE	NIA						
							SCA-Gladiolus, LLC			SC Affiliates, LLC	Ownership	100.000	UnitedHealth Group Incorporated		
		00000	81-2376695				SCA-Grove Place, LLC	DE	NI A	SC Affiliates, LLC	Ownership	100.000	UnitedHealth Group Incorporated		
		00000	47-3466283				SCA-Hagerstown, LLC	DE	NIA	SC Affiliates, LLC	Ownership	100.000	UnitedHealth Group Incorporated		
		00000	81-4605501				SCA-Hamden, LLC	DE	NI A	SC Affiliates, LLC	. Ownership	100.000	UnitedHealth Group Incorporated		
		00000	47-5229514	l			SCA-Hilton Head, LLC	SC	NIA	SC Affiliates, LLC	Ownership	100.000	UnitedHealth Group Incorporated		
		00000	62-1506650				SCA-Hono Iulu. LLC	DF	NI A	SC Affiliates, LLC	Ownership		UnitedHealth Group Incorporated	1	
		טטטטע	105-1000000				OUNTHURBURAL LEG	UE	NI/L	OU ATTITIBLES, LLU	. Towner still	100.000	John teurearth droup incorporated		

				PA		A - DE I AI	L OF INSURANCE	J⊑ I	JOLL	ING COMPANT	SISIEIVI				
1	2	3	4	5	6	7	8	9	10	11	12	13	14	15	16
	_	-	-		-						Type	If			
											of Control	Control			
											(Ownership,	is		Is an	
						Name of Securities			Relation-		Board,	Owner-		SCA	
						Exchange		Domi-	ship		Management,	ship		Filina	
		NAIC					Names of	-				- 1			
0		NAIC	ID	Carlana!		if Publicly Traded	Names of	ciliary	to	Discretic Constrained by	Attorney-in-Fact,	Provide	Lille and a Company line of	Re-	
Group	O No	Company	ID Normalis a re	Federal RSSD	Olle	(U.S. or	Parent, Subsidiaries Or Affiliates	Loca-	Reporting	Directly Controlled by	Influence,	Percen-	Ultimate Controlling	quired?	
Code	Group Name	Code	Number	RSSD	CIK	International)		tion	Entity	(Name of Entity/Person)	Other)	tage	Entity(ies)/Person(s)	(Y/N)	<del>-</del>
		00000	81-3445356 81-4905342				SCA-Houston Executive, LLC	DE	NIA	SCA Pacific Holdings, Inc.	Ownership Ownership	100.000	UnitedHealth Group Incorporated		
		00000	81-4905342				SCAI Holdings, LLCSCA-IIIinois, LLC	DE	NI A NI A	SCA HoldCo, IncSCA Surgery Holdings, LLC	Ownership	100.000	UnitedHealth Group Incorporated		
		00000	81-4292506				SCA-Main Street, LLC	DE	NIA	SCA Surgery Hordings, LLC	Ownership	100.000	UnitedHealth Group Incorporated UnitedHealth Group Incorporated		
		00000	47-1751165				SCA-Marina Del Ray LLC	FL	NI A	SC Affiliates, LLC	Owner ship	100.000	UnitedHealth Group Incorporated		
		00000	62-1184188				SCA-Mecklenburg Development Corp.	NC	NIA	SC Affiliates, LLC	Ownership.	100.000	UnitedHealth Group Incorporated		
		00000	81-1771410				SCA-Merritt, LLC	DE	NIA	SC Affiliates, LLC	Ownership	100.000	UnitedHealth Group Incorporated		
		00000	80-0070617				SCA-Mobile, LLC	DE	NIA	SC Affiliates, LLC	Ownership.	100.000	UnitedHealth Group Incorporated		1
		00000	81-1320467				SCA-Mokena Properties, LLC	DE	NI A	SCA-Mokena, LLC	Ownership	_100.000	UnitedHealth Group Incorporated		
		00000	81-1065674				SCA-Mokena, LLC	DE	NI A	SC Affiliates, LLC	Ownership	100.000	UnitedHealth Group Incorporated		
		00000	62-1506655	.			SCA-Mt. Pleasant, LLC	DE	NI A	SC Affiliates, LLC	Ownership	100.000	UnitedHealth Group Incorporated		<u>                                     </u>
		00000	81-2850365	.			SCA-Naperville, LLC	DE	NI A	SC Affiliates, LLC	Ownership	100.000	UnitedHealth Group Incorporated		
		00000	81-1347328				SCA-ND VBP, Inc.	DE	NI A	SC Affiliates, LLC	Ownership	100.000	UnitedHealth Group Incorporated		
		00000	47-4418919				SCA-New Jersey, LLC	DE	NI A	SC Affiliates, LLC	Ownership	100.000	UnitedHealth Group Incorporated		
		00000	47-1760663				SCA-Newport Beach, LLC	CA	NI A	SC Affiliates, LLC	Ownership	100.000	UnitedHealth Group Incorporated		-
		00000					Scanner Centromed S.A.	CHL	NI A	Administradora Médica Centromed S.A	Ownership	84.500	UnitedHealth Group Incorporated		2
		00000	62-1589343				SCA-Northeast Georgia Health, LLC	TN	NI A	SCA-Gainesville, LLC	Ownership	51.000	UnitedHealth Group Incorporated		1
		00000	62-1538850				SCA-Paoli, LLC	DE	NI A	SC Affiliates, LLC	Ownership	100.000	UnitedHealth Group Incorporated		
		00000	47-2785908				SCA-Phoenix, LLC	DE	NI A	SC Affiliates, LLC	Ownership	100.000	UnitedHealth Group Incorporated		
		00000	81-4304317				SCA-River Valley, LLC	DE	NIA NIA	SC Affiliates, LLC	Ownership	100.000	UnitedHealth Group Incorporated		
		00000	47-1647512 81-2963561				SCA-Rockville, LLC	FL DE	NIA	SC Affiliates, LLC	Ownership.	100.000	UnitedHealth Group Incorporated		
		00000	94-3138088				SCA-San Diego, Inc SCA-San Luis Obispo, LLC	DE	NIA	SC Affiliates, LLC	Ownership	100.000	UnitedHealth Group Incorporated UnitedHealth Group Incorporated		
		00000	47-1685878				SCA-Sand Lake, LLC	FL	NIA	SC Affiliates, LLC	Ownership.	100.000	UnitedHealth Group Incorporated		
		00000	88-0185362				SCA-Santa Rosa, Inc.	NV	NI A	SC Affiliates, LLC	Ownership	100.000	UnitedHealth Group Incorporated		
		00000	62-1179532				SCA-Shelby Development Corp.	TN	NI A	SC Affiliates, LLC	Ownership	100.000	UnitedHealth Group Incorporated		
		00000	81-3300613				SCA-Somerset, LLC	DE	NIA	SCA Surgery Holdings, LLC	Ownership	100.000	UnitedHealth Group Incorporated		1
		00000	22-3117714				SCA-South Jersey, LLC	DE	NI A	SC Affiliates, LLC	Ownership	100.000	UnitedHealth Group Incorporated		
							,,,			National Surgery Centers-Santa Monica, LLC					
		00000	20-3148262				SCA-Sovereign Santa Monica, LLC	DE	NI A	, , , , , , , , , , , , , , , , , , ,	Ownership	100.000	UnitedHealth Group Incorporated		
		00000	47-2676325				SCA-Sparta, LLC	DE	NI A	SC Affiliates, LLC	Ownership	100.000	UnitedHealth Group Incorporated		
		00000	47-4106989				SCA-St. Louis, LLC	MO	NI A	Surgical Health, LLC	Ownership	100.000	UnitedHealth Group Incorporated		
		00000	47-2890788				SCA-Wilson IIC	DE	NI A	SCA Surgery Holdings, LLC	Ownership	100.000	UnitedHealth Group Incorporated		
		00000	81-1159878				SCA-Winchester, LLC	DE	NI A	SC Affiliates, LLC	Ownership	100.000	UnitedHealth Group Incorporated		
		00000	62-1525777				SCA-Winter Park, Inc.	TN	NI A	SC Affiliates, LLC	Ownership	100.000	UnitedHealth Group Incorporated		
		00000	27-2635371	-			SCP Specialty Infusion, LLC	DE	NI A	BriovaRx Infusion Services, Inc.	Ownership	100.000	UnitedHealth Group Incorporated		
		00000	98-1097822				ScriptSwitch Limited	GBR	NI A	Optum UK Solutions Group Limited	Ownership	100.000	UnitedHealth Group Incorporated		
		00000	00 1000710				Ories Ormitae Internal II Co. (1.14)	DD4	NI A	Amil Assistência Médica Internacional S.A.	0	100 000	I la de alle a lei Constante de la constante d		
		00000	98-1202716				Seisa Serviços Integrados de Saúde Ltda	BRA	NI A	Comed Cove   Empress of Attending to Office	Ownership	100.000	UnitedHealth Group Incorporated		
		00000	98-1202716	1			Seisa Serviços Integrados de Saúde Ltda	BRA	NIA	Cemed Care - Empresa de Atendimento Clínico Geral Ltda.	Ownership.	0.000	UnitedHealth Group Incorporated		
		טטטטע	30-1202/10				ocisa serviços integrados de saude L(da	And	NI A	North American Medical Management -	Owner Strip	v.vv	on techearth droup incorporated		1
		00000	20-4763091				Senior Care Partners, Inc.	IL	NIA	Illinois. Inc.	Ownership.	100.000	UnitedHealth Group Incorporated		
		00000	27-1533951		0001487203		Serguinox Holdings LLC	DE	NI A	BriovaRx Infusion Services, Inc.	Ownership	100.000	UnitedHealth Group Incorporated		
			1000001	1			Servicios de Entrenamiento en Competencias			S		130.000			1
		00000		1			Clínicas Ltda.	CHL	NIA	Clínica Santa María S.A.	Ownership	99.900	UnitedHealth Group Incorporated		
			1				Servicios de Entrenamiento en Competencias		I						
		00000	l	1			Clínicas Ltda.	CHL	NI A	Sociedad de Inversiones Santa María S.A	Ownership	0.100	UnitedHealth Group Incorporated		1
		00000					Servicios Integrados de Salud Ltda.	CHL	NI A	Clínica Dávila y Servicios Médicos S.A	Ownership	99.900	UnitedHealth Group Incorporated		
		00000	l				Servicios Integrados de Salud Ltda	CHL	NI A	Clínica Santa María S.A	Ownership	0.100	UnitedHealth Group Incorporated		ļ
		00000					Servicios Médicos Amed Quilpué S.A	CHL	NI A	Centromed Quilpué S.A.	Ownership	99.900	UnitedHealth Group Incorporated		
		00000					Servicios Médicos Amed Quilpué S.A	CHL	NI A	Laboratorios Médicos Amed Quilpué S.A	Ownership	0.100	UnitedHealth Group Incorporated		
		00000	ļ				Servicios Médicos Bío Bío Limitada	CHL	NI A	Clínica Bío Bío S.A.	Ownership	99.000	UnitedHealth Group Incorporated		<b></b>
		00000	l				Servicios Médicos Bío Bío Limitada	CHL	NI A	Saden S.A.	Ownership	1.000	UnitedHealth Group Incorporated		

4	•			· -	_	<b>-</b>	•	_	40	44	40	40		4.4	4.5	10
1	2	3	4	5	6	/	8	9	10	11	_12	13		14	15	16
											Type	If				
											of Control	Control				
											(Ownership,	is			ls an	
						Name of Securities			Relation-		Board,	Owner-			SCA	
								<b>D</b>								
						Exchange		Domi-	ship		Management,	ship			Filing	
		NAIC				if Publicly Traded	Names of	ciliary	to		Attorney-in-Fact,	Provide			Re-	
Group		Company	ID	Federal		(U.S. or	Parent, Subsidiaries	Loca-	Reporting	Directly Controlled by	Influence,	Percen-	Uli	timate Controlling	quired?	?
Code	Group Name	Code	Number	RSSD	CIK	International)	Or Affiliates	tion	Entity	(Name of Entity/Person)	Other)	tage		tity(ies)/Person(s)	(Y/N)	*
Oodc	Group Hame	00000	Number	TOOD	Oiix	internationar)	Servicios Médicos Ciudad del Mar Ltda.	CHL	NIA	Clínica Ciudad del Mar S.A.	Ownership	99.000		th Group Incorporated	(1/14)	+
		00000					Servicios Médicos Ciudad del Mar Ltda		NIA	Saden S.A.	Ownership	1.000				
														th Group Incorporated		
		00000					Servicios Médicos Santa María Limitada	CHL	NI A	Sociedad de Inversiones Santa María S.A	Ownership	99.176		th Group Incorporated		
		00000					Servicios Médicos Santa María Limitada	CHL	NI A	Clínica Santa María S.A.	Ownership	0.824		th Group Incorporated		
		00000					Servicios Médicos Vespucio Ltda	CHL	NI A	Clínica Vespucio S.A.	Ownership	99.000		th Group Incorporated		
		00000					Servicios Médicos Vespucio Ltda	CHL	NI A	Saden S.A.	Ownership	1.000		th Group Incorporated		
		00000	45-4233576				SharedClarity LLC	DE	NI A	United HealthCare Services, Inc.	Ownership	100.000	UnitedHealt	th Group Incorporated		
		00000	58-1978974				SHC Atlanta, LLC	DE	NI A	Surgical Health, LLC	Ownership	100.000	UnitedHealt	th Group Incorporated		
		00000	58-2013443				SHC Austin, Inc.	TX	NI A	Surgical Health, LLC	Ownership	100.000		th Group Incorporated		
		00000	58-2062812				SHC Hawthorn. Inc.	IL	NI A	Surgical Health, LLC	Ownership.	100.000		th Group Incorporated		
		00000	58-2101924				SHC Melbourne, Inc.	FL	NIA	Surgical Health, LLC	Ownership	100.000		th Group Incorporated		
		00000	62-1223273				Shelby Surgery Properties, Inc.	TN	NIA	SC Affiliates, LLC	Ownership.	100.000	UnitedHealt	th Group Incorporated		
		00000	02-1220270				Sierra Health and Life Insurance Company.	110	NI /	So Allillates, LLC	Owner strip		OIII Leurica I I	in droup incorporated		
0707 United	Health Group Incorporated	71420	94-0734860					NV	IA	Sierra Health Services, Inc.	Ownership	100.000	Haddan Hadda	th Cuarra Imaar		
	meaith Group incorporated						Inc.							th Group Incorporated		
		00000	88-0200415		0000754009		Sierra Health Services, Inc.	NV	NI A	UnitedHealthcare, Inc.	Ownership	100.000		th Group Incorporated		
		00000	88-0254322				Sierra Health-Care Options, Inc.	NV	NI A	Sierra Health Services, Inc.	Ownership	100.000		th Group Incorporated		
		00000	88-0385705				Sierra Home Medical Products, Inc	NV	NI A	Sierra Health Services, Inc	Ownership	100.000		th Group Incorporated		
		00000	88-0264562				Sierra Nevada Administrators, Inc.	NV	NI A	Sierra Health Services, Inc.	Ownership	100.000	UnitedHealt	th Group Incorporated		
							Sistema de Administración Hospitalaria S.A.C.				·					
		00000						PER	NIA	Pacífico S.A. Entidad Prestadora de Salud	Ownership	99.870	UnitedHealt	th Group Incorporated		1
		00000					Sociedad de Inversiones Santa María S.A.	CHL	NIA	Clínica Santa María S.A.	Ownership			th Group Incorporated		
		00000					Sociedad de Inversiones Santa María S.A.	CHL	NIA	Clínica Dávila y Servicios Médicos S.A.	Ownership.	0.257		th Group Incorporated		
		00000					Sociedad Editorial para la Ciencia Limitada	COL	NIA	Banmédica S.A.	Ownership			th Group Incorporated		2
			20-8433398													
		00000					Somerset Outpatient Surgery, L.L.C.	NJ	NI A	SCA-Somerset, LLC	Ownership	59.999		th Group Incorporated		1
		00000	88-0201420				Southwest Medical Associates, Inc.	NV	NI A	Sierra Health Services, Inc.	Ownership	100.000		th Group Incorporated		
		00000	38-2609888				Southwest Michigan Health Network Inc	MI	NI A	UnitedHealthcare, Inc.	Ownership	100.000		th Group Incorporated		
		00000	36-4369359				Southwest Surgery Center, LLC	IL	NI A	SCA-Mokena, LLC	Ownership	60.000	UnitedHealt	th Group Incorporated		1
							Southwest Surgical Center of Bakersfield,			Bakersfield Physicians Plaza Surgical						
		00000	77-0458353				L.P		NI A	Center, L.P.	Ownership	99.000	UnitedHealt	th Group Incorporated		28
		00000	75-2516426				Space Coast Surgical Center, Ltd.	FL	NI A	SCA-Merritt, LLC	Ownership	50.080		th Group Incorporated		29
		00000	55-0790742				Specialists in Urology Surgery Center, LLC	FL	NI A	SCA Specialists of Florida, LLC	Ownership	60.000	UnitedHealt	th Group Incorporated		1
		00000	41-1921983				Specialty Benefits, LLC	DE	NIA	United HealthCare Services, Inc.	Ownership	100.000		th Group Incorporated		
		00000	20-3412545				Specialty Surgical Center, LLC	NJ	NIA	SCA-Sparta, LLC	Ownership	57.449		th Group Incorporated		11
		00000	71-0886811				Spectera of New York, IPA, Inc.	NY	NIA	Spectera, Inc.	Ownership	100.000		th Group Incorporated		
		00000	52-1260282				Spectera of New York, IPA, Inc.	MD	NIA	Specialty Benefits, LLC	Ownership.	100.000				
														th Group Incorporated		
		00000	81-1387232				SPINETRACK 20/20 Inc.	CA	NIA	SCA-ND VBP, Inc.	Ownership	100.000		th Group Incorporated		
		00000					Sports and Spinal Physical Therapy, Inc	DC	NI A	Orthology, Inc.	Ownership	100.000		th Group Incorporated		
		00000	46-5587702				Spotlite, Inc.	DE	NI A	Rally Health, Inc.	Ownership	100.000		th Group Incorporated		
		00000	62-1770924				SRPS, LLC	DE	NI A	P2 Lower Acquisition, LLC	Ownership	100.000		th Group Incorporated		
		00000	41-1348916				St. Cloud Surgical Center, LLC	DE	NI A	Surgery Center Holding, LLC	Ownership	100.000	UnitedHealt	th Group Incorporated		
		00000	20-1211544				Stonegate Surgery Center, L.P.	TX	NI A	SCA Stonegate Holdings, LLC	Ownership	52.440	UnitedHealt	th Group Incorporated		30
		00000	27-2944223				Streamlines Health, LLC	MN	NI A	Savvvsherpa. LLC	Ownership	100.000		th Group Incorporated		
		00000	06-1082848				SunSurgery, LLC	DE	NI A	Surgical Care Affiliates, LLC	Ownership.	100.000		th Group Incorporated		1
		00000	62-1739361				Surgery Center Holding, LLC	DE	NI A	Surgical Care Affiliates, LLC	Ownership	100.000		th Group Incorporated		
		00000	45-0581955				Surgery Center of Athens, LLC	GA	NIA	Athens ASC Holdings, LLC	Ownership	100.000		th Group Incorporated		
									NIA							
		00000	62-1509341				Surgery Center of Boca Raton, Inc.	FL		Surgical Health, LLC	Ownership	100.000		th Group Incorporated		
		00000	62-1506370				Surgery Center of Clarksville, L.P.	TN	NIA	SCA of Clarksville, Inc.	Ownership	51.000		th Group Incorporated		31
		00000	63–1214140				Surgery Center of Colorado Springs, LLC	DE	NI A	SC Affiliates, LLC	Ownership	100.000		th Group Incorporated		
		00000	42-1166764				Surgery Center of Des Moines, LLC	DE	NI A	Surgery Center Holding, LLC	Ownership	100.000		th Group Incorporated		
		00000	72-1349752				Surgery Center of Easton, LLC	DE	NI A	SC Affiliates, LLC	Ownership	100.000		th Group Incorporated		
		00000	62-1179537				Surgery Center of Louisville, LLC	DE	NI A	SC Affiliates, LLC	Ownership	100.000		th Group Incorporated		
		00000	63-1231944	l	l		Surgery Center of Maui, LLC	DE	NI A	SC Affiliates, LLC	Ownership	100.000		th Group Incorporated		
		00000	63-1194204				Surgery Center of Muskogee, LLC	DE	NIA	SC Affiliates, LLC	Ownership			th Group Incorporated		
		00000	11-3701564				Surgery Center of Muskogee, LLC	MD	NIA	SCA-Rockville, LLC	Ownership	59.000		th Group Incorporated		4
			4001076-11				Jourgery Center of Mockville, L.L.C.	IND	NI A	OUATROUKVIITE, LLU	Owner Sirip		on reunealt	in droup incorporated		<u></u>

				FA		A - DE I AI	L OF INSURANC	, C T	TOLL	HING COMPAIN I	SISIEIVI				
1	2	3	4	5	6	7	8	9	10	11	12	13	14	15	16
											Type	If		'	
											of Control	Control		'	
											(Ownership,	is		ls an	
						Name of Securities			Relation-		Board,	Owner-		SCA	
						Exchange		Domi-	ship		Management,	ship		Filina	
		NAIC				if Publicly Traded	Names of	ciliary	to		Attorney-in-Fact,	Provide		Re-	
Group		Company	ID	Federal		(U.S. or	Parent, Subsidiaries	Loca-	Reporting	Directly Controlled by	Influence,	Percen-	Ultimate Controlling	quired?	
Code	Group Name	Code	Number	RSSD	CIK	International)	Or Affiliates	tion	Entity	(Name of Entity/Person)	Other)	tage	Entity(ies)/Person(s)	(Y/N)	*
Code	Gloup Name	00000	63-1212214	NOOD	CIR	international)	Surgery Center of Southern Pines, LLC	DE	NIA	Surgery Center Holding, LLC	Ownership	100.000	UnitedHealth Group Incorporated	(1/14)	+
		00000	63-1184216				Surgery Center of Summerlin, LLC	DE	NIA	SC Affiliates, LLC	Ownership	100.000	UnitedHealth Group Incorporated		
		00000	62-1491963				Surgery Center of Vero Beach, Inc.	TN	NIA	Surgical Health, LLC	Ownership	100.000	UnitedHealth Group Incorporated		
		00000	26-1767806				Surgery Center of Wilson, LLC	NC	NIA	SCA-Wilson, LLC	Ownership	76.450	UnitedHealth Group Incorporated		1
							Surgery Centers of Des Moines, Ltd., an Iowa						direction of the control of the cont		
		00000	36-3562598				Limited Partnership	IA	NI A	Surgery Center of Des Moines, LLC	Ownership	51.000	UnitedHealth Group Incorporated		32
		00000	68-0282268				Surgery Centers-West Holdings, LLC	DE	NI A	Surgical Care Affiliates, LLC	Ownership	100.000	UnitedHealth Group Incorporated		
							Surgical Care Affiliates Political Action							'	
		00000	33-1187498	.			Committee	AL	NI A	Surgical Care Affiliates, LLC	Ownership	100.000	UnitedHealth Group Incorporated		ļ <sup>1</sup>
		00000	20-8922307				Surgical Care Affiliates, LLC	DE	NI A	SCAI Holdings, LLC	Ownership	100.000	UnitedHealth Group Incorporated		
		00000	46-2971080	-			Surgical Care Partners of Melbourne, LLC	DE	NI A	SHC Melbourne, Inc.	Ownership	68.327	UnitedHealth Group Incorporated		1
				1			Surgical Center of South Jersey, Limited				L			1 '	1
		00000	22-2709324	-			Partnership	NJ	NI A	SCA-South Jersey, LLC	Ownership	51.000	UnitedHealth Group Incorporated		32
		00000	63-1138507 58-1997354				Surgical Center of Tuscaloosa Holdings, LLC.	AL	NI A	Surgical Care Affiliates, LLC	Ownership	100.000	UnitedHealth Group Incorporated		
		00000	58-1997354 58-1941168				Surgical Health of Orlando, Inc.	FL	NI A	Surgical Health, LLC	Ownership	100.000	UnitedHealth Group Incorporated		
		00000	26-5429310				Surgical Holdings, Inc.	DE	NI A NI A	Surgical Care Affiliates, LLC Surgical Care Affiliates, LLC	Ownership	100.000	UnitedHealth Group Incorporated UnitedHealth Group Incorporated		
		00000	27-0168681				Surgical Hospital Holdings of Oklahoma, LLC	DE	NIA	SCA Surgery Holdings, LLC	Ownership	100.000	UnitedHealth Group Incorporated		
		90000	21-0100001				Surgical hospital horumgs of oktaholia, LEC.	UL		Surgical Hospital Holdings of Oklahoma, LL		100.000	on tealeatti aroup moorporateu		
		00000	73-1521890				Surgical Hospital of Oklahoma, L.L.C.	0K	NIA	ourgreat hospital horarings of oktanoma, LL	Ownership	56.000	UnitedHealth Group Incorporated	'	1
		00000	75-2157730				Surgicare of Belleville, LLC	DE	NIA	Surgery Center Holding, LLC	Ownership	100.000	UnitedHealth Group Incorporated		
		00000	64-0629000				Surgicare of Jackson, LLC	DE	NIA	Surgery Center Holding, LLC	Ownership	100.000	UnitedHealth Group Incorporated		
		00000	75-2287141				Surgicare of Joliet, Inc.	IL	NI A	Surgery Center Holding, LLC	Ownership	100.000	UnitedHealth Group Incorporated		
		00000	75-2501191				Surgicare of La Veta, Inc.	CA	NI A	Surgery Centers-West Holdings, LLC	Ownership	100.000	UnitedHealth Group Incorporated		
		00000	41-1437636				Surgicare of Minneapolis, LLC	DE	NI A	Surgery Center Holding, LLC	Ownership	100.000	UnitedHealth Group Incorporated		
							Surgicare of Minneapolis, Ltd., a Minnesota							'	
		00000	41-1624905				Limited Partnership	MN	NI A	Surgicare of Minneapolis, LLC	Ownership	50.000	UnitedHealth Group Incorporated		33
		00000	75-2459713				Surgicare of Mobile, LLC	DE	NI A	Surgery Center Holding, LLC	Ownership	100.000	UnitedHealth Group Incorporated		
		00000	75-2448926				Surgicare of Oceanside, Inc.	CA	NI A	Surgery Center Holding, LLC	Ownership	100.000	UnitedHealth Group Incorporated		
		00000	75-2184730				Surgicare of Owensboro, LLC	DE	NI A	Surgery Center Holding, LLC	Ownership	100.000	UnitedHealth Group Incorporated		
		00000	75-2200171 95-3329855				Surgicare of Salem, LLC Surgicenters of Southern California, Inc	CA	NIA NIA	Surgery Center Holding, LLC	Ownership	100.000 100.000	UnitedHealth Group Incorporated UnitedHealth Group Incorporated		
		00000	46-1536748				Symphonix Health Holdings, LLC	DE	NIA	United HealthCare Services, Inc.	Ownership	100.000	UnitedHealth Group Incorporated		-
0707	UnitedHealth Group Incorporated	84549	38-2044243				Symphonix Health Insurance, Inc.	IL	IA	Symphonix Health Holdings, LLC	Ownership	100.000	UnitedHealth Group Incorporated		
	on tealearth aroup meorperatea	00000	47-4751035				TeamWD Holdings. Inc.	DE	NIA	AmeriChoice Corporation	Ownership.	100.000	UnitedHealth Group Incorporated		
		00000	47-4850893				TeamWD lowa, Inc.	DE	NIA	TeamMD Holdings, Inc.	Ownership	100.000	UnitedHealth Group Incorporated		
		00000	35-2584893				TeamMD Physicians of Texas, Inc.	TX	NI A	TeamMD Holdings, Inc.	Ownership.	100.000	UnitedHealth Group Incorporated		
		00000	30-0445773	.			TeamMD Physicians, P.C.	IA	NI A	TeamMD lowa, Inc.	Ownership	100.000	UnitedHealth Group Incorporated		
		00000					Tecnologías de Información en Salud S.A	CHL	NI A	Clínica Dávila y Servicios Médicos S.A	Ownership	50.000	UnitedHealth Group Incorporated		
		00000	ļ				Tecnologías de Información en Salud S.A	CHL	NI A	Clínica Santa María S.A.	Ownership	50.000	UnitedHealth Group Incorporated		!
		00000					The Advisory Board (Chile) SpA	<u>C</u> HL	NI A	The Advisory Board Company	Ownership	100.000	UnitedHealth Group Incorporated		
		00000	52-1468699	-			The Advisory Board Company	DE	NI A	OptumInsight, Inc.	Ownership	100.000	UnitedHealth Group Incorporated		l
		00000	56-1970224		0001284028		The Lewin Group, Inc.	NC	NI A	Optum Public Sector Solutions, Inc.	Ownership	100.000	UnitedHealth Group Incorporated		
		00000	72-1349755	-			The Surgery Center of Easton, L.P.	TN	NI A	Surgery Center of Easton, LLC	. Ownership	57.000	UnitedHealth Group Incorporated		34
		00000	26-1479919				Thomas Johnson Surgery Center, LLC	MD	NI A	SCA-Frederick, LLC	Ownership	60.000	UnitedHealth Group Incorporated		1
		00000	77-0367271	-			Thousand Oaks Endoscopy Center, LLC	CA DE	NI A NI A	Endoscopy Center Affiliates, Inc.	Ownership	56.400	UnitedHealth Group Incorporated	<sup> </sup>	1
		00000	25-1825549 63-1194203				Three Rivers Holdings, Inc.	UE	NI A NI A	AmeriChoice Corporation	Ownership	100.000	UnitedHealth Group Incorporated UnitedHealth Group Incorporated		35
		00000	59-3143128	1			Three Rivers Surgical Care, L.P Tmesys, LLC	FL	NI A NI A	PMSI Holdings, LLC	Ownership	100.000	UnitedHealth Group Incorporated		cc
		0000	00 0170120				imoojo, LEV			Esho — Empresa de Serviços Hospitalares	omioi oni p		om touriour til Group Illourpulateu		
		00000	98-1287904	1			Topimagem Diagnóstico por Imagem Ltda.	BRA	NIA	S.A.	Ownership	89.000	UnitedHealth Group Incorporated	1 '	2
		00000	52-1431155				Travel Express Incorporated	MD	NIA	FrontierMEDEX. Inc.	Ownership	100.000	UnitedHealth Group Incorporated		
		00000	47-5088596				TriMed, LLC	UT	NI A	National MedTrans, LLC	Ownership	100.000	UnitedHealth Group Incorporated		
		00000	46-5530255				Trio Motion, LLC	DE	NI A	Savvysherpa, LLC	Ownership		UnitedHealth Group Incorporated		

				PA		A - DE I AI	L OF INSURANCE	<b>→</b> □ Γ	JULU	ING COMPANT	SISIEIVI				
1	2	3	4	5	6	7	8	9	10	11	12	13	14	15	16
											Type	If		-	
											of Control	Control			
											(Ownership,	is		ls an	
						Name of Securities			Relation-		Board,	Owner-		SCA	
						Exchange		Domi-	ship		Management,	ship		Filing	
		NAIC					Names of	-	- 1			- 1			
0		NAIC	ID	F11		if Publicly Traded	Names of	ciliary	to	Directly Constrails of by	Attorney-in-Fact,	Provide	Lilting at a Countralities of	Re-	
Group	One we Name	Company		Federal	Olle	(U.S. or	Parent, Subsidiaries	Loca-	Reporting	Directly Controlled by	Influence,	Percen-	Ultimate Controlling	quired?	
Code	Group Name	Code	Number	RSSD	CIK	International)	Or Affiliates	tion	Entity	(Name of Entity/Person)	Other)	tage	Entity(ies)/Person(s)	(Y/N)	
		00000	94-3077084				U.S. Behavioral Health Plan, California	CA	IA	United Behavioral Health	Ownership	100.000	UnitedHealth Group Incorporated		
		00000	98-1388279				UHC Finance (Ireland) Unlimited Company	IRL	NI A	UHCFI LLC	Ownership	100.000	UnitedHealth Group Incorporated		·
		00000	98-1113428 41-1913059				UHC Global Health Services BC Ltd.	CAN	NIA	UnitedHealthcare Global Canada Limited	Ownership	100.000	UnitedHealth Group Incorporated		
		00000	95-2931460		0001225831		UHC International Services, Inc UHC of California	DE	NI A	UnitedHealth Group Incorporated United HealthCare Services, Inc.	Ownership	100.000	UnitedHealth Group Incorporated		
		00000	82-3143073		0001223631		UHCF1 LLC	DE	NIA	OptumRx, Inc.	Ownership	100.000	UnitedHealth Group Incorporated UnitedHealth Group Incorporated		·
		00000	02-3143073				UNUFI LLU		NI A	UnitedHealthcare Global Medical (UK)	owner strip	100.000	officeurearth droup incorporated		
		00000	98-1103713				UHCG - FZE	ARE	NIA	Limited	Ownership.	100.000	UnitedHealth Group Incorporated		
		00000	98-1372063				UHCG Holdings (Ireland) Limited	IRL	NIA	United HealthCare Services, Inc.	Ownership	100.000	UnitedHealth Group Incorporated		
		00000	98-1372064				UHCG Services (Ireland) Limited	IRL	NIA	UHCG Holdings (Ireland) Limited	Ownership	100.000	UnitedHealth Group Incorporated		
							o. 55 Co. 1. 500 (11 orana) Emilion			Polar II Fundo de Investimento em			and the discount of the discou		
		00000	98-1122490				UHG Brasil Participações S.A.	BRA	NIA	Participações Multiestrategia	Ownership	100.000	UnitedHealth Group Incorporated		
		00000	41-1921008				UHIC Holdings, Inc.	DE	NIA	United HealthCare Services, Inc.	Ownership	100.000	UnitedHealth Group Incorporated		
		00000	39-1995276				UMR, Inc.	DE	NI A	United HealthCare Services, Inc.	Ownership.	100.000	UnitedHealth Group Incorporated		
		00000					Unidad Médica Diagnóstico S.A.	COL	NIA	Colmedica Medicina Prepagada	Ownership	0.000	UnitedHealth Group Incorporated		2
0707	UnitedHealth Group Incorporated	91529	52-1996029				Unimerica Insurance Company	WI	IA	OptumHealth Holdings, LLC	Ownership	100.000	UnitedHealth Group Incorporated		
	····						Unimerica Life Insurance Company of New York			•					
0707	UnitedHealth Group Incorporated	11596	01-0637149				. ,	NY	IA	UnitedHealthcare Insurance Company	Ownership	100.000	UnitedHealth Group Incorporated		
		00000	25-1877716				Unison Administrative Services, LLC	PA	NI A	Three Rivers Holdings, Inc	Ownership	100.000	UnitedHealth Group Incorporated		
		00000	20-5917714				Unison Health Plan of Delaware, Inc	DE	IA	Three Rivers Holdings, Inc	Ownership	100.000	UnitedHealth Group Incorporated		
		00000	94-2649097				United Behavioral Health	CA	NI A	OptumHealth Holdings, LLC	Ownership	100.000	UnitedHealth Group Incorporated		
							United Behavioral Health of New York, I.P.A.,								
		00000	41-1868911				Inc.	NY	NI A	United Behavioral Health	Ownership	100.000	UnitedHealth Group Incorporated		
		00000	41-1941615				United Health Foundation	MN	NI A	UnitedHealth Group Incorporated	Ownership	100.000	UnitedHealth Group Incorporated		
		00000	41-1289245	3410132	0001310133		United HealthCare Services, Inc.	MN	UIP	UnitedHealth Group Incorporated	Ownership	100.000	UnitedHealth Group Incorporated		
							United Resource Networks IPA of New York,								
		00000	30-0318238				Inc.	NY	NI A	OptumHealth Care Solutions, LLC	Ownership	100.000	UnitedHealth Group Incorporated		
		00000	01-0538317				UnitedHealth Advisors, LLC	ME	NIA	United HealthCare Services, Inc.	Ownership	100.000	UnitedHealth Group Incorporated		
		00000	41-1321939	4665014	0000731766	New York Stock Exchange	UnitedHealth Group Incorporated	DE	P			0.000			4
		00000					UnitedHealth Group International Finance	LDI	AU A		0 1:	400.000			
		00000 00000	98-1079826				(Ireland) Unlimited Company	IRL	NIA	UnitedHealthcare Europe S.á r.l UnitedHealth Group Incorporated	Ownership	100.000	UnitedHealth Group Incorporated UnitedHealth Group Incorporated		
		00000	98-1080118				UnitedHealth Group International GP UnitedHealth Group International L.P	CYM	NIA	UnitedHealth Group Incorporated	Ownership	100.000	UnitedHealth Group Incorporated		
		00000	46-3311984				UnitedHealth Group Ventures, LLC	DE	NIA	UnitedHealth Group Incorporated	Ownership	100.000	UnitedHealth Group Incorporated		
		00000	41-1917398				UnitedHealth International, Inc.	DE	NIA	UnitedHealth Group Incorporated	Ownership	100.000	UnitedHealth Group Incorporated		
		00000	71-101/100				UnitedHealth Military & Veterans Services,	UL	NI /	on touroutti di dup indoi poi ateu	omici sittp		om tourcartif droup moorporated		1
		00000	26-2574977				LLC	DE	NIA	United HealthCare Services, Inc.	Ownership	100.000	UnitedHealth Group Incorporated		
		00000	98-0559902				UnitedHealth UK Limited	GBR	NIA	Optum Solutions UK Holdings Limited	Ownership	100.000	UnitedHealth Group Incorporated		
0707	UnitedHealth Group Incorporated	95174	33-0115163		0001225840		UnitedHealthcare Benefits of Texas, Inc.	TX	IA	United HealthCare Services. Inc.	Ownership.	100.000	UnitedHealth Group Incorporated		
	The state of the s						UnitedHealthcare Benefits Plan of California								
		00000	47-3221444					CA	IA	United HealthCare Services, Inc.	Ownership	100.000	UnitedHealth Group Incorporated		1
							UnitedHealthcare Community Plan of								
		00000	46-4348775				California, Inc.	CA	IA	United HealthCare Services, Inc.	Ownership	100.000	UnitedHealth Group Incorporated		
							UnitedHealthcare Community Plan of Georgia,				,				
0707	UnitedHealth Group Incorporated	13168	26-2688274				Inc.	GA	IA	AmeriChoice Corporation	Ownership	100.000	UnitedHealth Group Incorporated		ļl
1				1	1	1	UnitedHealthcare Community Plan of Ohio, Inc.			·					1
0707	UnitedHealth Group Incorporated	12323	56-2451429	.				H	IA	Three Rivers Holdings, Inc	Ownership	100.000	UnitedHealth Group Incorporated		ļ
							UnitedHealthcare Community Plan of Texas,			-					1
0707	UnitedHealth Group Incorporated	11141	91-2008361				L.L.C.	TX	IA	Ovations, Inc.	Ownership	100.000	UnitedHealth Group Incorporated		
9707	UnitedHealth Group Incorporated	95467	38-3204052				UnitedHealthcare Community Plan, Inc	MI	IA	AmeriChoice Corporation	Ownership	100.000	UnitedHealth Group Incorporated		
							UnitedHealthcare Consulting & Assistance								
		00000	98-1200034				Service (Beijing) Co., Ltd	CHN	NI A	UnitedHealthcare International I B.V	Ownership	100.000	UnitedHealth Group Incorporated		
		00000	98-1199879	-			UnitedHealthcare Europe S.á r.I.	LUX	NI A	UnitedHealthcare International I S.á r.l.	Ownership	100.000	UnitedHealth Group Incorporated		
		00000	98-1104429				UnitedHealthcare Global Canada Limited	CAN	NI A	UnitedHealthcare International I B.V	Ownership	100.000	UnitedHealth Group Incorporated		

				PA	KI 17	4 - DE I AI	L OF INSURANCE	, C r	JOLD	ING COMPANT	3131EW				
1	2	3	4	5	6	7	8	9	10	11	12	13	14	15	16
											Type	If			
											of Control	Control			
											(Ownership,	is		Is an	
						Name of Securities			Relation-		Board,	Owner-		SCA	
						Exchange		Domi-	ship		Management,	ship		Filing	
		NAIC				if Publicly Traded	Names of	ciliary	to		Attorney-in-Fact,	Provide		Re-	
Group		Company	ID	Federal		(U.S. or	Parent, Subsidiaries	Loca-	Reporting	Directly Controlled by	Influence,	Percen-	Ultimate Controlling	quired?	
Code	Group Name	Code	Number	RSSD	CIK	International)	Or Affiliates	tion	Entity	(Name of Entity/Person)	Other)	tage	Entity(ies)/Person(s)	(Y/N)	*
							UnitedHealthcare Global Medical (UK) Limited								
		00000	.98-1029201					GBR	NI A	UnitedHealthcare International I B.V.	Ownership	100.000	UnitedHealth Group Incorporated		
		00000	98-1099116 98-1099116				UnitedHealthcare India Private Limited UnitedHealthcare India Private Limited	IND	NIA NIA	UnitedHealthcare International II B.V UnitedHealth International, Inc	Ownership	99.994 0.007	_UnitedHealth Group Incorporated _UnitedHealth Group Incorporated		
0707	UnitedHealth Group Incorporated	79413	36-2739571				UnitedHealthcare Insurance Company	CT	IA	UHIC Holdings, Inc.	Ownership	100.000	UnitedHealth Group Incorporated		
	antonion til arond moorporaton		200 21 0001 1 222				UnitedHealthcare Insurance Company of				S		on tourser in aroup monporatou		
0707	UnitedHealth Group Incorporated	60318	36-3800349				Illinois	IL	IA	UnitedHealthcare Insurance Company	Ownership	100.000	UnitedHealth Group Incorporated		
							UnitedHealthcare Insurance Company of New								
0707	UnitedHealth Group Incorporated	60093	11-3283886				York	NY	IA	UnitedHealthcare Insurance Company	Ownership	100.000	UnitedHealth Group Incorporated		
0707	Illa: A a Mila a I Ala Carron I a a a a a a a a a	10001	00 1000700				UnitedHealthcare Insurance Company of the	п	1.6	UnitedHealthcare Services Company of the	0	100,000	Haidadha Ida Casaa Isaaa aadad		
0707	UnitedHealth Group Incorporated	12231	20-1902768				River Valley UnitedHealthcare Insurance Designated	IL	IA	River Valley, Inc.	Ownership	100.000	UnitedHealth Group Incorporated	-	
		00000	98-1372065				Activity Company	IRL	NIA	UHCG Holdings (Ireland) Limited	Ownership	100.000	UnitedHealth Group Incorporated		
		00000	86-0618309				UnitedHealthcare Integrated Services, Inc	AZ	IA	Ovations, Inc.	Ownership	100.000	UnitedHealth Group Incorporated		
		00000	41-1988797				UnitedHealthcare International Asia, LLC	DE	NI A	UnitedHealth Group Incorporated	Ownership	100.000	UnitedHealth Group Incorporated		
		00000	98-1100512				UnitedHealthcare International I B.V	NLD	NI A	UnitedHealth Group International L.P	Ownership	100.000	UnitedHealth Group Incorporated		
										UnitedHealthcare International VI S.à r.I.					
		00000	98-1079595				UnitedHealthcare International I S.á r.l	LUX	NI A		Ownership	100.000	UnitedHealth Group Incorporated		
		00000	98–1100980				UnitedHealthcare International II B.V	NLD	NI A	OptumHealth International B.V UnitedHealthcare International VI S.à r.l.	Ownership	100.000	UnitedHealth Group Incorporated		
		00000	98-1079459				UnitedHealthcare International II S.á r.l	LUX	NIA	Unitedhearthcare international vi 5.a f.i.	Ownership	100.000	UnitedHealth Group Incorporated		
		00000	98-1340853				UnitedHealthcare International III B.V.	NLD	NIA	UnitedHealthcare Europe S.á r.I.	Ownership	100.000	UnitedHealth Group Incorporated		
		00000	98-1077436				UnitedHealthcare International III S.á r.l.	_LUX	NI A	Optum Services (Ireland) Limited	Ownership	69.999	UnitedHealth Group Incorporated		
										UnitedHealthcare International II S.á r.I.	·				
		00000	98-1077436				UnitedHealthcare International III S.á r.l	LUX	NI A		Ownership	30.001	.UnitedHealth Group Incorporated		
		00000	98-1372054				UnitedHealthcare International IV B.V.	NLD	NI A	UnitedHealthcare International V S.á r.l.	Ownership	100.000	UnitedHealth Group Incorporated		
		00000	98-1080926				UnitedHealthcare International IV S.á r.l	LUX	NI A	UnitedHealthcare International IV B.V UnitedHealth Group International Finance	Ownership	100.000	UnitedHealth Group Incorporated		
		00000	98-1387355				UnitedHealthcare International IX S.à r.l	LUX	NI A	(Ireland) Unlimited Company	Ownership	100.000	UnitedHealth Group Incorporated		
			100 100/000				officultural official fix officers			UnitedHealthcare International III S.á r.l.	omici di i p		on toursarth aroup moorporated		
		00000	98-1257473				UnitedHealthcare International V S.á r.l	LUX	NI A		Ownership	100.000	UnitedHealth Group Incorporated		
		00000	98-1372058				UnitedHealthcare International VI S.à r.I	LUX	NI A	UnitedHealth Group International L.P.	Ownership	100.000	UnitedHealth Group Incorporated		
		00000	98–1372060				UnitedHealthcare International VII S.à r.l.	LUX	NI A	UnitedHealth Group International L.P.	Ownership	100.000	UnitedHealth Group Incorporated		
		00000	98-1372062		1		UnitedHealthcare International VIII S.à r.I.	LUX	NI A	UnitedHealthcare International VII S.à r.I.	Ownership	100.000	UnitedHealth Group Incorporated		
0707	UnitedHealth Group Incorporated	97179	86-0207231				UnitedHealthcare Life Insurance Company	LUX	I A	Golden Rule Financial Corporation	Ownership	100.000	UnitedHealth Group Incorporated	-	
	UnitedHealth Group Incorporated	95784	63-0899562				UnitedHealthcare of Alabama, Inc.	AL	IA	UnitedHealthcare, Inc.	Ownership.	100.000	UnitedHealth Group Incorporated		
	UnitedHealth Group Incorporated	96016	86-0507074				UnitedHealthcare of Arizona, Inc	AZ	IA	UnitedHealthcare, Inc.	Ownership	100.000	UnitedHealth Group Incorporated		
	UnitedHealth Group Incorporated	95446	63-1036819				UnitedHealthcare of Arkansas, Inc	AR	IA	UnitedHealthcare, Inc.	Ownership	100.000	UnitedHealth Group Incorporated		
	UnitedHealth Group Incorporated	95090	84-1004639				UnitedHealthcare of Colorado, Inc.	CO	IA	UnitedHealthcare, Inc.	Ownership	100.000	UnitedHealth Group Incorporated	-	
	UnitedHealth Group Incorporated	95264	. 59-1293865				UnitedHealthcare of Florida, Inc.	FL	IA	UnitedHealthcare, Inc.	Ownership	100.000	UnitedHealth Group Incorporated		
	UnitedHealth Group Incorporated UnitedHealth Group Incorporated	95850 95776	. 58-1653544 36-3280214				UnitedHealthcare of Georgia, Inc UnitedHealthcare of Illinois, Inc	GA	ΙΑ ΙΛ	UnitedHealthcare, Inc UnitedHealthcare, Inc.	Ownership	100.000	UnitedHealth Group Incorporated UnitedHealth Group Incorporated	-	
	UnitedHealth Group Incorporated	96644	62-1240316				UnitedHealthcare of Kentucky, Ltd	KY	IA	UnitedHealthcare, Inc.	Ownership	5.820	UnitedHealth Group Incorporated	-	36
	UnitedHealth Group Incorporated	96644	62-1240316				UnitedHealthcare of Kentucky, Ltd.	KY	IA	United HealthCare Services, Inc.	Ownership	94.180	UnitedHealth Group Incorporated		36
	UnitedHealth Group Incorporated	95833	72-1074008				UnitedHealthcare of Louisiana, Inc	LA	IA	UnitedHealthcare, Inc.	Ownership	100.000	UnitedHealth Group Incorporated		
	UnitedHealth Group Incorporated	95716	63-1036817				UnitedHealthcare of Mississippi, Inc.	MS	IA	UnitedHealthcare, Inc.	Ownership	100.000	UnitedHealth Group Incorporated		
	UnitedHealth Group Incorporated	95149	05-0413469				UnitedHealthcare of New England, Inc.	RI	IA	United HealthCare Services, Inc.	Ownership	100.000	UnitedHealth Group Incorporated	-	
	UnitedHealth Group Incorporated	13214	26-2697886				UnitedHealthcare of New Mexico, Inc.	NM	IA	UnitedHealthcare Insurance Company	Ownership	100.000	UnitedHealth Group Incorporated	-	
	UnitedHealth Group Incorporated UnitedHealth Group Incorporated	95103	06-1172891 56-1461010				UnitedHealthcare of New York, Inc UnitedHealthcare of North Carolina. Inc.	NY NC	ΙΑ	AmeriChoice Corporation UnitedHealthcare, Inc.	Ownership	100.000	UnitedHealth Group Incorporated UnitedHealth Group Incorporated	-	
	UnitedHealth Group Incorporated	95186	31-1142815				UnitedHealthcare of Ohio, Inc.	OH	IA	United HealthCare Services, Inc.	Ownership	100.000	UnitedHealth Group Incorporated	-	
	UnitedHealth Group Incorporated	96903	33-0115166				UnitedHealthcare of Oklahoma, Inc.	OK	IA	United HealthCare Services, Inc.	Ownership	100.000	UnitedHealth Group Incorporated		
	UnitedHealth Group Incorporated	95893	93-0938819		0001225824		UnitedHealthcare of Oregon, Inc.	0R	IA	United HealthCare Services, Inc.	Ownership	100.000	UnitedHealth Group Incorporated	. [	[

## **SCHEDULE Y**

## PART 1A - DETAIL OF INSURANCE HOLDING COMPANY SYSTEM

	PART 1A - DETAIL OF INSURANCE HOLDING COMPANY SYSTEM														
1	2	3	4	5	6	7	8	9	10	11	12	13	14	15	16
	_	-	•		,	-					Type	If			
											of Control	Control			
											(Ownership,	is		ls an	
						Name of Securities			Relation-		Board,	Owner-		SCA	
						Exchange		Domi-	ship		Management,	ship		Filina	
		NAIC				if Publicly Traded	Name of	ciliary				Provide		Re-	
0		_	ID.	Fadanal			Names of		to	Discording Constrained by	Attorney-in-Fact,		Lillian ata Cantan Ilian		
Group	One on Name	Company	ID Normalia a sa	Federal	Olle	(U.S. or	Parent, Subsidiaries	Loca-	Reporting	Directly Controlled by	Influence,	Percen-	Ultimate Controlling	quired?	
Code	Group Name	Code	Number	RSSD	CIK	International)	Or Affiliates	tion	Entity	(Name of Entity/Person)	Other)	tage	Entity(ies)/Person(s)	(Y/N)	
0707	UnitedHealth Group Incorporated	95220 95765	25-1756858 95-3939697				UnitedHealthcare of Pennsylvania, Inc.	PA	IA	Three Rivers Holdings, Inc.	Ownership	100.000	UnitedHealth Group Incorporated		
0707 0707	UnitedHealth Group Incorporated UnitedHealth Group Incorporated	95025	52-1130183				UnitedHealthcare of Texas, Inc UnitedHealthcare of the Mid-Atlantic, Inc	TX	IA	UnitedHealthcare, Inc UnitedHealthcare. Inc.	Ownership	100.000	UnitedHealth Group Incorporated UnitedHealth Group Incorporated		
0707	UnitedHealth Group Incorporated	95591	47-0676824				UnitedHealthcare of the Midlands, Inc.	NE	IA	UnitedHealthcare, Inc.	Ownership	100.000	UnitedHealth Group Incorporated		
0707	UnitedHealth Group Incorporated	96385	43-1361841				UnitedHealthcare of the Midwest, Inc.	MO	IA	UnitedHealthcare, Inc.	Ownership	100.000	UnitedHealth Group Incorporated		
0707	UnitedHealth Group Incorporated	95501	41-1488563				UnitedHealthcare of Utah, Inc.	UT	14	UnitedHealthcare, Inc.	Ownership	100.000	UnitedHealth Group Incorporated		
0707	UnitedHealth Group Incorporated	48038	91-1312551		0001225843		UnitedHealthcare of Washington, Inc.	WA	IA	United HealthCare Services, Inc.	Ownership	100.000	UnitedHealth Group Incorporated		
0707	UnitedHealth Group Incorporated	95710	39-1555888				UnitedHealthcare of Wisconsin, Inc.	WI	IA	UnitedHealthcare, Inc.	Ownership.	100.000	UnitedHealth Group Incorporated		
							UnitedHealthcare Plan of the River Valley,			UnitedHealthcare Services Company of the					
0707	UnitedHealth Group Incorporated	95378	36-3379945				Inc.	IL	RE	River Valley, Inc.	Ownership.	100.000	UnitedHealth Group Incorporated		
		00000	47-0854646				UnitedHealthcare Service LLC	DE	NI A	UnitedHealthcare Insurance Company	Ownership	100.000	UnitedHealth Group Incorporated		
							UnitedHealthcare Services Company of the								
		00000	36-3355110				River Valley, Inc.	DE	UDP	UnitedHealthcare, Inc	Ownership	100.000	UnitedHealth Group Incorporated		
		00000	01-0518346				UnitedHealthcare Specialty Benefits, LLC	ME	NIA	Specialty Benefits, LLC	Ownership	100.000	UnitedHealth Group Incorporated		
		00000	41-1922511				UnitedHealthcare, Inc.	DE	UIP	United HealthCare Services, Inc	Ownership	100.000	UnitedHealth Group Incorporated		
		00000	26-4219191				UpFront Insurance, Agency, LLC	MN	NI A	Savvysherpa, LLC	Ownership	100.000	UnitedHealth Group Incorporated		
		00000	33-0812827				Upland Outpatient Surgical Center, L.P.	CA	NI A	NSC Upland, LLC	Ownership	80.000	UnitedHealth Group Incorporated		37
		00000	26-0382877		0001453198		Urgent Care Holdings, Inc.	DE	NI A	Optum Clinics Intermediate Holdings, Inc	Ownership	100.000	UnitedHealth Group Incorporated		
		00000	26-3667220				Urgent Care MSO, LLC	DE	NI A	Urgent Care Holdings, Inc.	Ownership	100.000	UnitedHealth Group Incorporated		
		00000	75-2613230				Urology Associates of North Texas, P.L.L.C.	TX	NIA	USMD Affiliated Services	Ownership	100.000	UnitedHealth Group Incorporated		
		00000	20-8048861 27-2956222				USMD Administrative Services, L.L.C USMD Affiliated Services	TX	NIA	USMD Inc.	Ownership	100.000	UnitedHealth Group Incorporated		
		00000	27-2956222		0001507881		USMD Holdings, Inc.	DE	NIA	WellMed Medical Management, Inc.	Ownership	100.000	UnitedHealth Group Incorporated UnitedHealth Group Incorporated		
		00000	20-8050318		0001404693		USMD Inc.	TX	NIA	USMD Holdings. Inc.	Owner ship	100.000	UnitedHealth Group Incorporated		
		00000	35-2446102		0001404033		USMD PPM. LLC	TX	NIA	USMD Inc.	Ownership	100.000	UnitedHealth Group Incorporated		
		00000	87-0757396				Valley Physicians Network, Inc.	CA	NIA	PrimeCare Medical Network, Inc.	Ownership	100.000	UnitedHealth Group Incorporated		
		00000					Vida Tres Internacional S.A.	CH <b>L</b>	NIA	Banmédica S.A.	Ownership	100.000	UnitedHealth Group Incorporated		
		00000					Vida Tres Internacional S.A.	CHL	NI A	Saden S.A.	Ownership	0.000	UnitedHealth Group Incorporated		
		00000					Vidaintegra S.A.	CHL	NI A	Banmédica S.A.	Ownership	100.000	UnitedHealth Group Incorporated		
		00000					Vidaintegra S.A.	CHL	NI A	Saden S.A.	Ownership	0.000	UnitedHealth Group Incorporated		
		00000					Virtual Therapeutics Corporation	DE	NI A	Savvysherpa, LLC	Ownership	66.600	UnitedHealth Group Incorporated		2
		00000	36-3469841				Wauwatosa Outpatient Surgery Center, LLC	DE	NIA	Surgery Centers-West Holdings, LLC	Ownership	100.000	UnitedHealth Group Incorporated		
							Wauwatosa Surgery Center, Limited Partnership								
		00000	36-3469839					WI	NIA	Wauwatosa Outpatient Surgery Center, LLC	Ownership	51.000	UnitedHealth Group Incorporated		38
		00000	20-5429310				Wayland Square Surgicare Acquisition, L.P	RI	NI A	Wayland Square Surgicare GP, Inc.	Ownership	59.000	. UnitedHealth Group Incorporated		39
		00000	75-2500274				Wayland Square Surgicare GP, Inc.	RI	NIA	Surgery Center Holding, LLC WellMed Medical Management, Inc.	Ownership	100.000	UnitedHealth Group Incorporated		
		00000	. 74-2797745 . 74-2786364				WellMed Medical Management of Florida, Inc WellMed Medical Management, Inc	FL	NIA	WellMed Medical Management, Inc Collaborative Care Holdings, LLC	Ownership	80.000	UnitedHealth Group Incorporated		
		0000	41-2250215				WellMed Medical Management, Inc   WellMed Networks - DFW, Inc	TX	NIA	WellMed Medical Management, Inc	Ownership	0.000	UnitedHealth Group Incorporated UnitedHealth Group Incorporated		2
		00000	27-2809113				West Coast Endoscopy Holdings, LLC	DE	NIA	SCA Surgery Holdings, LLC	Ownership	100.000	UnitedHealth Group Incorporated		
		00000	45-0636596				WESTMED Practice Partners LLC	DE	NIA	Collaborative Care Holdings, LLC	Ownership.	100.000	UnitedHealth Group Incorporated		
		00000	46-5548304				Winchester Endoscopy, LLC	IL	NIA	SCA-Winchester LLC	Ownership	51.000	UnitedHealth Group Incorporated		1
		00000	62-1587564				Winter Park, LLC	TN	NIA	SCA-Winter Park, Inc.	Ownership.	51.000	UnitedHealth Group Incorporated		1
		00000	52-2102846		0001314524		XLHealth Corporation	MD	NI A	United HealthCare Services, Inc.	Ownership	100.000	UnitedHealth Group Incorporated		
		00000	98-1107695				XLHealth Corporation India Private Limited	IND	NIA	XLHealth Corporation	Ownership	100.000	UnitedHealth Group Incorporated		
1							Your Health Options Insurance Services, Inc.				1				
		00000	11-3764012					CA	NI A	PrimeCare Medical Network, Inc.	Ownership	100.000	UnitedHealth Group Incorporated		
										North American Medical Management -	1				
		00000	27-0172594				Your Partner in Health Services, Inc.	IL	NIA	Illinois, Inc.	Ownership	100.000	UnitedHealth Group Incorporated		
												0.000			
												0.000			
												0.000			
									l			0.000		l	

## SCHEDULE Y

## PART 1A - DETAIL OF INSURANCE HOLDING COMPANY SYSTEM

1	2	3	4	5	6	7	8	9	10	11	12	13	14	15	16
											Type	lf			1
											of Control	Control			
											(Ownership,	is		ls an	1
						Name of Securities			Relation-		Board,	Owner-		SCA	
						Exchange		Domi-	ship		Management,	ship		Filing	1
		NAIC				if Publicly Traded	Names of	ciliary	to		Attorney-in-Fact,	Provide		Re-	
Group Code		Company	ID	Federal		(U.S. or	Parent, Subsidiaries	Loca-	Reporting	Directly Controlled by	Influence,	Percen-	Ultimate Controlling	quired?	
Code	Group Name	Code	Number	RSSD	CIK	International)	Or Affiliates	tion	Entity	(Name of Entity/Person)	Other)	tage	Entity(ies)/Person(s)	(Y/N)	*
	-											0.000			

Asterisk	Explanation
1	TBD - Minority owned information will be disclosed in a future reporting period.
2	The remaining percentage is owned by either: 1) non-affiliated entity(ies), 2) external shareholders, or 3) outside investors.
3	The remaining percentage is owned by Company Officers and/or Directors
4	The remaining percentage is owned by the former controlling shareholders.
5	NSC Lancaster, LLC holds a 81.24% limited partnership interest and a 1% general partnership interest in Antelope Valley Surgery Center, L.P.
3	Surgery Center Holding, LLC holds a 51% general partnership interest and a 23.94% limited partnership interest in B.R.A.S.S. Partnership in Commendam
7	Bakersfield-SC, LLC holds a 25% general partnership interest and a 71% limited partnership interest in Bakersfield Physicians Plaza Surgical Center, L.P.
3	Blackstone Valley Surgicare GP, LLC holds a 40% general partnership interest and a 59% limited partnership interest in Blackstone Valley Surgicare Acquisition, L.P.
9	SCA-Citrus, Inc. holds a 52% general partnership interest and a 5% limited partnership interest in Citrus Regional Surgery Center, L.P.
10	SCA-Colorado Springs, LLC holds a 51% general partnership interest and a 44% limited partnership interest in Colorado Springs Surgery Center, Ltd.
11	Connecticut Surgical Center, LLC holds a 51% general partnership interest and a 14% limited partnership interest in Connecticut Surgery Center, Limited Partnership.
12	The remaining percentage is owned by: External Shareholders (0.353520%) and Treasury Shares (0.016254%).
13	SCA-Florence, LLC holds a 50% general partnership interest in Florence Surgery Center, L.P.
14	Gadsden Surgery Center, LLC holds a 51% general partnership interest and a 6.5% limited partnership interest in Gadsden Surgery Center, Ltd.
15	SCA-Northeast Georgia Health, LLC holds a 51% general partnership interest and a 35% limited partnership interest in Gainesville Surgery Center, L.P.
16	Surgery Centers-West Holdings, LLC holds a 71% limited partnership interest and a 1% general partnership interest in Golden Triangle Surgicenter, L.P.
17	Surgery Center of Vero Beach, Inc. holds a 40% general partnership interest and a 59% limited partnership interest in Indian River Surgery Center, Ltd.
18	Redlands Ambulatory Surgery Center holds a 51% general partnership interest and a 7.22% limited partnership interest in Inland Surgery Center, L.P. SC Affiliates also holds a 13.03% limited partnership interest in Inland Surgery Center, L.P.
19	Surgery Center of Louisville, LLC holds a 51% general partnership interest and a 14.4% limited partnership interest in Louisville S.C., Ltd.
20	SCA-Eugene, Inc. holds a 51% general partnership interest and a 41% limited partnership interest in McKenzie Surgery Center, L.P.
21	Mississippi Surgery Holdings, LLC holds a 41% general partnership interest and a 59% limited partnership interest in Mississippi Surgical Center Limited Partnership.
2	SCA-Mt. Pleasant, LLC holds a 51% general partnership interest and a 44.41% limited partnership interest in Mt. Pleasant Surgery Center, L.P.
23	Northern Rockies Surgicenter, Inc. holds a 51% general partnership interest and a 4.25% limited partnership interest in Northern Rockies Surgery Center, L.P.
4	Northwest Surgicare, LLC holds a 51% general partnership interest and a 5% limited partnership interest in Northwest Surgicare, Ltd., an IL Limited Partnership
5	The remaining 2% is owned by external shareholders. Corporate secretarial services for this entity are the responsibility of the portfolio company.
26	Pasteur Plaza Surgery Center GP, Inc. holds a 51% general partnership interest and a 27.706% limited partnership interest in Pasteur Plaza Surgery Center, L.P.
7	Pomerado Outpatient Surgical Center, Inc. holds a 50.75% general partnership interest and 6% limited partnership interest in Pomerado Outpatient Surgical Center, L.P.
8	Bakersfield Physicians Plaza Surgical Center, L.P. holds a 99% general partnership interest and Physicians Plaza Holdings, LLC holds a 1% limited partnership interest in Southwest Surgical Center of Bakersfield, L.P.
9	SCA-Merritt, LLC holds a 50.08% general partnership interest in Space Coast Surgery Center, Ltd.
0	SCA Stonegate Holdings, LLC holds a 52% general partnership interest in Stonegate Surgery Center, L.P.
31	SCA of Clarksville, Inc. holds a 51% general partnership interest and a 49% limited partnership interest in Surgery Center of Clarksville, L.P.
32	Surgery Center of Des Moines, LLC holds a 51% general partnership interest and a 14.85% limited partnership interest in Surgery Centers of Des Moines, Ltd., an IA Limited Partnership
3	Surgicare of Minneapolis, LLC holds a 50% general partnership interest and a 30.5% limited partnership interest in Surgicare of Minneapolis, Ltd., a MN Limited Partnership.
34	Surgery Center of Easton, LLC holds a 57% general partnership interest in The Surgery Center of Easton, L.P.
35	Muskogee Surgical Investors, LLC holds a 51% general partnership interest and a 17.5% limited partnership interest in Three Rivers Surgical Care, L.P.
36	The general partnership interest of 89.77% is held by United HealthCare Services, Inc. (UHS) and 10.23% is held by UnitedHealthCare, Inc. (UHC). UHS also holds 100% of the limited partnership interests. When combining general and limited partner interests, UHS owns 94.18% and UHC owns 5.82%
37	NSC Upland, LLC holds an 80% general partnership interest and a 12.81% limited partnership interest in Upland Outpatient Surgical Center, L.P.
38	Wauwatosa Outpatient Surgery Center, LLC holds a 51% limited partnership interest in Wauwatosa Surgery Center, Limited Partnership.
39	Wayland Square Surgicare GP, Inc. holds a 40% general partnership interest and a 59% limited partnership interest in Wayland Square Surgicare Acquisition, L.P.

## SUPPLEMENTAL EXHIBITS AND SCHEDULES INTERROGATORIES

The following supplemental reports are required to be filed as part of your statement filing. However, in the event that your company does not transact the type of business for which the special report must be filed, your response of NO to the specific interrogatory will be accepted in lieu of filing a "NONE" report and a bar code will be printed below. If the supplement is required of your company but is not being filed for whatever reason enter SEE EXPLANATION and provide an explanation following the interrogatory questions.

		Response
1.	Will the Medicare Part D Coverage Supplement be filed with the state of domicile and the NAIC with this statement?	N0
	Explanation:	
1.	The Company does not offer stand-alone Medicare Part D product.	
1.	Bar Code:  Medicare Part D Coverage Supplement [Document Identifier 365]	

## **OVERFLOW PAGE FOR WRITE-INS**

Addition	al Write-ins for Assets Line 25						
			Current Statement Date				
		1	2	3			
				Net Admitted Assets	Prior Year Net		
		Assets	Nonadmitted Assets	(Cols. 1 - 2)	Admitted Assets		
2504.	Prepaid Commissions	7,633	7,633	0	0		
2505.	Service Fee Billing	5,966	5,966	0	0		
2506.	Miscellaneous Receivables	2,932	2,932	0	0		
2597.	Summary of remaining write-ins for Line 25 from overflow page	16,531	16,531	0	0		

## **SCHEDULE A - VERIFICATION**

Real Estate

		1	2
			Prior Year Ended
		Year to Date	December 31
1.	Book/adjusted carrying value, December 31 of prior year		
2.	Cost of acquired:		
	2.1 Actual cost at time of acquisition		
	2.2 Additional investment made after acquisition		
3.	Current year change in encumbrances		
4.	Total gain (loss) on disposals		
5.	Deduct amounts received on disposals		
6.	Total foreign exchange change in book/adjusted rying		
7.	Deduct current year's other than temporary impairment recognized		
8.	Deduct current year's depreciation		
9.	Book/adjusted carrying value at the end of current period (Lines 1+2+3+4-5+6-7-8)		
10.	Deduct total nonadmitted amounts		
11.	Statement value at end of current period (Line 9 minus Line 10)		

## **SCHEDULE B - VERIFICATION**

Mortgage Loans

	Mortgage Loans	ı	1
		1	2
			Prior Year Ended
		Year to Date	December 31
1.	Book value/recorded investment excluding accrued interest, December 31 of prior year		
2.	Cost of acquired:		
	2.1 Actual cost at time of acquisition		
	2.2 Additional investment made after acquisition		
3.	Capitalized deferred interest and other		
4.	Accrual of discount		
5.	Unrealized valuation increase (decrease)		
6.	Total gain (loss) on disposals		
7.	Deduct amounts received on disposals		
8.	Deduct amortization of premium and mortgage in lest plantage and mitmed sees		
9.	Total foreign exchange change in book value/receded investment exchange accrued interest		
10.	Deduct current year's other than temporary impairment recognized		
11.	Book value/recorded investment excluding accrued interest at end of current period (Lines 1+2+3+4+5+6-7-8+9-10)		
12.	Total valuation allowance		
13.	Subtotal (Line 11 plus Line 12)		
14.	Deduct total nonadmitted amounts		
15.	Statement value at end of current period (Line 13 minus Line 14)		

## **SCHEDULE BA - VERIFICATION**

Other Long-Term Invested Assets

	Other Long-Term Invested Assets		
		1	2
			Prior Year Ended
		Year to Date	December 31
1.	Book/adjusted carrying value, December 31 of prior year	13,660,076	15,752,782
2.	Cost of acquired:		
	2.1 Actual cost at time of acquisition	0	0
	2.2 Additional investment made after acquisition		0
3.	Capitalized deferred interest and other  Accrual of discount	0	0
4.	Accrual of discount	0	0
5.	Unrealized valuation increase (decrease)		0
6.	Total gain (loss) on disposals	0	0
7.	Deduct amounts received on disposals	0	2,424
8.	Deduct amortization of premium and depreciation	517,430	2,090,282
9.	Total foreign exchange change in book/adjusted carrying value	0	0
10.	Deduct current year's other than temporary impairment recognized	0	0
11.	Book/adjusted carrying value at end of current period (Lines 1+2+3+4+5+6-7-8+9-10)	13, 191,826	13,660,076
12.	Deduct total nonadmitted amounts	0	0
13.	Statement value at end of current period (Line 11 minus Line 12)	13, 191, 826	13,660,076

## **SCHEDULE D - VERIFICATION**

Bonds and Stocks

		1	2
			Prior Year Ended
		Year to Date	December 31
1.	Book/adjusted carrying value of bonds and stocks, December 31 of prior year	577, 108, 274	622,912,802
2.	Cost of bonds and stocks acquired	71,427,286	166,980,704
3.	Accrual of discount	68,407	131,312
4.	Unrealized valuation increase (decrease)	0	0
5.	Total gain (loss) on disposals	(13,432)	963,977
6.	Deduct consideration for bonds and stocks disposed of	76,338,414	205,250,586
7.	Deduct amortization of premium	1,789,154	8,629,935
8.	Total foreign exchange change in book/adjusted carrying value	0	0
9.	Deduct current year's other than temporary impairment recognized		0
10.	Total investment income recognized as a result of prepayment penalties and/or acceleration fees		0
11.	Book/adjusted carrying value at end of current period (Lines 1+2+3+4+5-6-7+8-9+10)	570,413,128	577, 108, 274
12.	Deduct total nonadmitted amounts	0	0
13.	Statement value at end of current period (Line 11 minus Line 12)	570,413,128	577, 108, 274

## **SCHEDULE D - PART 1B**

Showing the Acquisitions, Dispositions and Non-Trading Activity
During the Current Quarter for all Bonds and Preferred Stock by NAIC Designation

During th	1	r all Bonds and Prefe	3	4	5	6	7	8
	Book/Adjusted Carrying Value	Acquisitions	Dispositions	Non-Trading Activity	Book/Adjusted Carrying Value	Book/Adjusted Carrying Value	Book/Adjusted Carrying Value	Book/Adjusted Carrying Value
	Beginning	During	During	During	End of	End of	End of	December 31
NAIC Designation	of Current Quarter	Current Quarter	Current Quarter	Current Quarter	First Quarter	Second Quarter	Third Quarter	Prior Year
BONDS								
1. NAIC 1 (a)	543,055,202	1,668,909,497	1,679,948,015	(1,726,914)	530,289,770	0	0	543,055,202
2. NAIC 2 (a)	64,873,695	11,349,024	8,875,765	890,294	68,237,248	0	0	64,873,695
3. NAIC 3 (a)	0	0	0	0	0	0	0	0
4. NAIC 4 (a)	0	941,428	0	(941,428)	0	0	0	0
5. NAIC 5 (a)	0	0	0	0	0	0	0	0
6. NAIC 6 (a)	0	0	0	0	0	0	0	0
7. Total Bonds	607,928,897	1,681,199,949	1,688,823,780	(1,778,048)	598,527,018	0	0	607,928,897
PREFERRED STOCK								
8. NAIC 1	0	0	0	0	0	0	0	0
9. NAIC 2		0	0	0	0	0	0	0
10. NAIC 3	0	0	0	0	0	0	0	0
11. NAIC 4	0	0	0	0	0	0	0	0
12. NAIC 5.	0	0	٥	0	n	0	0	٥
13. NAIC 6	0	n	0	0	0	0		٥
	0	0	0	0	0	0	0	0
14. Total Preferred Stock	007.000.007	1 001 100 010	1 000 000 700	(4.770.040)	ů	0	,	007.000.007
15. Total Bonds and Preferred Stock	607,928,897	1,681,199,949	1,688,823,780	(1,778,048)	598,527,018	0	0	607,928,897

(a) Book/Adjusted Carrying Value column for the end of the current reporting period includes the following amount of short-term and cash equivalent bonds by NAIC designation:

## **SCHEDULE DA - PART 1**

Short-Term Investments

	1 Book/Adjusted	2	3	4 Interest Collected	5 Paid for Accrued Interest
	Carrying Value	Par Value	Actual Cost	Year-to-Date	Year-to-Date
9199999 Totals	27,342,837	xxx	27,367,278	37,240	26,623

## **SCHEDULE DA - VERIFICATION**

Short-Term Investments

	Short-reini investments	1	2
		Year To Date	Prior Year Ended December 31
1.	Book/adjusted carrying value, December 31 of prior year	25,322,173	72,588,794
2.	Cost of short-term investments acquired		
3.	Accrual of discount	21,176	39,765
4.	Unrealized valuation increase (decrease)		
5.	Total gain (loss) on disposals	0	0
6.	Deduct consideration received on disposals	1,606,971,935	7,387,919,970
7.	Deduct amortization of premium	29,715	99,520
8.	Total foreign exchange change in book/adjusted carrying value	0	0
9.	Deduct current year's other than temporary impairment recognized	0	0
10.	Book/adjusted carrying value at end of current period (Lines 1+2+3+4+5-6-7+8-9)	27,342,837	25 , 322 , 173
11.	Deduct total nonadmitted amounts	0	0
12.	Statement value at end of current period (Line 10 minus Line 11)	27,342,837	25,322,173

## Schedule DB - Part A - Verification - Options, Caps, Floors, Collars, Swaps and Forwards NONE

Schedule DB - Part B - Verification - Futures Contracts

## NONE

Schedule DB - Part C - Section 1 - Replication (Synthetic Asset) Transactions (RSATs) Open **NONE** 

Schedule DB-Part C-Section 2-Reconciliation of Replication (Synthetic Asset) Transactions Open **NONE** 

Schedule DB - Verification - Book/Adjusted Carrying Value, Fair Value and Potential Exposure of Derivatives

NONE

## **SCHEDULE E - PART 2 - VERIFICATION**

(Cash Equivalents)

	Transaction Transaction	1	2
		'	_
			Prior Year Ended
		Year To Date	December 31
1.	Book/adjusted carrying value, December 31 of prior year	136,578,552	7,924,332
2.	Cost of cash equivalents acquired	1,340,536,440	137,781,407
3.	Accrual of discount	1,874	1,320
4.	Unrealized valuation increase (decrease)	(4,460)	(2,995)
5.	Total gain (loss) on disposals	0	0
6.	Deduct consideration received on disposals	1,304,594,265	9, 125,000
7.	Deduct amortization of premium	797	512
8.	Total foreign exchange change in book/adjusted carrying value	0	0
9.	Deduct current year's other than temporary impairment recognized	0	0
10.	Book/adjusted carrying value at end of current period (Lines 1+2+3+4+5-6-7+8-9)	172,517,344	136,578,552
11.	Deduct total nonadmitted amounts	0	0
12.	Statement value at end of current period (Line 10 minus Line 11)	172,517,344	136,578,552

# Schedule A - Part 2 - Real Estate Acquired and Additions Made **NONE**

Schedule A - Part 3 - Real Estate Disposed NONE

Schedule B - Part 2 - Mortgage Loans Acquired and Additions Made **N O N E** 

Schedule B - Part 3 - Mortgage Loans Disposed, Transferred or Repaid

NONE

## **SCHEDULE BA - PART 2**

Showing Other Long-Term Invested Assets ACQUIRED AND ADDITIONS MADE During the Current Quarter

	-			T III TOOLOG 7 LOOGLO 7 LO QOIT LEB 7 LITB 7 LBB					1			
1	2	Location		5	6	7	8	9	10	11	12	13
		3	4								Commitment	
						Date	Type	Actual Cost	Additional		for	
CUSIP				Name of Vendor	NAIC	Originally	and	at Time of	Investment Made	Amount of	Additional	Percentage of
Identification	Name or Description	City	State		Designation		Strategy		After Acquisition	Encumbrances	Investment	Ownership
Enterpri	ise N Guar Fed LIHTC PrvPlc CS		US.	Enterprise		02/01/2018		0	49, 180	٥	0	0.000
3399999. Non-Guarar	nteed Federal Low Income Housing Tax Credit - I	Unaffiliated						0	49,180	0	0	XXX
4499999. Total - Unaf	filiated							0	49,180	0	0	XXX
4599999. Total - Affilia	ated							0	0	0	0	XXX
					·		·					
							I					
4699999 - Totals					•			0	49, 180	0	0	XXX

## **SCHEDULE BA - PART 3**

Showing Other Long-Term Invested Assets DISPOSED, Transferred or Repaid During the Current Quarter

1	2	Location		5	6	7	8			n Book/Adj				15	16	17	18	19	20
	_	3	4	1				9	10	11	12	13	14	1					1
			·				Book/		. •	Current	i		1	Book/					1
							Adjusted			Year's		Total	Total	Adjusted					1
							Carrying		Current	Other		Change in		Carrying					1
							Value		Year's	Than	Capital-		Exchange			Foreign			1
							Less	Unrealized		Temporary	ized		Change in	Less		Exchange			1
							Encum-		ciation) or	Impair-	Deferred	Carrying	Book/	Encum-		Gain	Realized	Total	1
					Date		brances,	Increase	(Amorti-	ment	Interest	Value	Adjusted	brances		(Loss)	Gain	Gain	Invest-
CUSIP				Name of Purchaser or	Originally	Disposal	Prior	(De-	zation)/	Recog-	and	(9+10-	Carrying	on	Consid-	on	(Loss) on	(Loss) on	ment
Identification	Name or Description	City	State	Nature of Disposal	Acquired	Date	Year	crease)	Accretion	nized	Other	Ì1+12)	Value	Disposal	eration	Disposal	Disposal	Disposal	Income
	US Bancorp Guar Fed LIHTC Fd 2012-5 Prv P		MO	Paydown	07/02/2012		178,913	۵	(178,913)	0	٥	(178,913)	٥	178,913	٥	0	0	Ω	٥
3199999. Gu	aranteed Federal Low Income Housin	ng Tax Credit - Unaffiliated					178,913	0	(178,913)	0	0	(178,913)	0	178,913	0	0	0	0	0
	Enterprise N Guar Fed LIHTC PrvPlc CS			Paydown	08/27/2013		338,517	0	(338,517)	0	0	(338,517)	0	338,517	0	0	0	0	0
	n-Guaranteed Federal Low Income He	ousing Tax Credit - Unaffil	iated				338,517	0	(338,517)	0	0	(338,517)	0	338,517	0	0	0	0	0
4499999. To	tal - Unaffiliated						517,430	0	(517,430)	0	0	(517,430)	0	517,430	0	0	0	0	0
4599999. To	tal - Affiliated						0	0	0	0	0	0	0	0	0	0	0	0	0
							<u> </u>			l	·								
						I													ļ
																			·
											ļ								<u> </u>
						<del> </del>	<del> </del>			}	}			·			·		·
4600000 To	tala						547,400	^	(547, 400)			(547, 400)		F47, 400					
4699999 - To	lais						517,430	0	(517,430)	. 0	0	(517,430)	0	517,430	0	0	0	0	, 0

## **SCHEDULE D - PART 3**

Show All Long-Term Bonds and Stock Acquired During the Current Quarter

			SHOW All	Long-Term Bonds and Stock Acquired During the Current Quarter		T			1
1	2	3	4	5	6	7	8	9	10
									NAIC Desig-
									nation or
					Number of			Paid for Accrued	Market
CUSIP			Date		Shares of			Interest and	Indicator
Identification	Description	Foreign	Acquired	Name of Vendor	Stock	Actual Cost	Par Value	Dividends	(a)
912828-3F-5 US Treasury Note			02/06/2018	Various		2,689,381	2,770,000	11,264	
912828-D2-3 US Treasury Note			01/31/2018	Harris Nesbitt Corp		1, 195, 141	1,200,000	4,471	
912828-W9-7 US Treasury Note 912828-XU-9 US Treasury Note			01/31/2018 02/09/2018	Nomura Securities		1,189,922 36,413,203	1,200,000	5,110 89,959	
, , , , , , , , , , , , , , , , , , , ,			02/09/2010	Dailk Of New York			, ,		_
0599999. Subtotal - Bonds - U.: 35880C-XA-7 FRISCO TX INDEP GO I	S. Governments Non Call 5.000% 08/15/23		04 (00 (0040	ш од 1		41,487,647	42,170,000	110,804	
			01/09/2018	Morgan Stanley		1,518,166	1,300,000	42,611	
	S. Political Subdivisions of States, Territories and Possess	ions	04 (40 (0040	ID II OI		1,518,166	1,300,000	42,611	
	ev Bond Non Call 5.000% 07/01/23		01/12/2018	JP Morgan Chase		4,458,267	3,825,000	8,500	
3199999. Subtotal - Bonds - U.			04 (00 (00 40	[n till i		4,458,267	3,825,000	8,500	
	Note Call MW 3.375% 01/15/19		01/08/2018	Merrill Lynch Goldman Sachs		104,035 448.092	103,000 450.000	1,690 4.197	
	orp Note Non-Carr 2.125% 03/16/19		02/22/2018	Market Axess		448,092	450,000	4, 197 5,775	
	o Note MW Prv Plc 1.500% 04/11/19		01/16/2018	Merrill Lynch		124.041	125.000		1FE
	orp Note Call 2.561% 02/05/26		01/31/2018	Merrill Lynch		1,200,000	1,200,000		1FE.
	p Note Call MW 4.300% 03/25/28		03/06/2018	Merrill Lynch		1,395,105	1,415,000		2FE
126650-DB-3 CVS HEALTH CORP Corp	p Note Non Call 2.687% 03/09/20		03/06/2018	Merrill Lynch		245,000	245,000	0	2FE
	te Call 2.000% 03/20/19		02/21/2018	Various		596,836	600,000	5,100	
	ote Call MW 3.550% 05/01/28		02/01/2018	Barclays Group Inc.		250 , 114	251,000		1FE
	rp Note MW 6.125% 03/15/19		02/13/2018	Cantor Fitzgerald		152,751	147,000	3,752	
	p Note Non Call Prv Plc 2.387% 10/30/19		02/26/2018	Goldman Sachs		589,375	586,000	1, 127	
	p Note Non Call Prv Plc 2.354% 02/22/21		02/15/2018	CitiGroup CitiGroup		725,000 1,144,897	725,000 1,145,000		1FE 2FE.
	Note MW 1.850% 05/30/19		01/18/2018	Wells Fargo		796,728	800,000	2.138	
	orp Note Call MW 2.375% 07/01/19		02/13/2018	Cantor Fitzgerald		204.758	205.000	595	
	orp Note Call MW 3.500% 03/01/28		02/01/2018	UBS Financial Services		720.665	725.000	0.00	
	rp Note MW 2.800% 02/15/21		02/01/2018	JP Morgan Chase		1,259,320	1,260,000	0	2FE
31677Q-BB-4 FIFTH THIRD BANK Co	prp Note Call 2.375% 04/25/19		03/05/2018	Market Axess		597,990	600,000	5,225	1FE
	ORT 2018-2 A1 ABS Prv Pic 3.130% 03/15/23		03/21/2018	JP Morgan Chase		2,389,968	2,390,000	0	
	ALC 2018-1 A3 ABS Prv Plc 2.600% 06/15/21		02/05/2018	Wachovia Bank		1,579,799	1,580,000		1FE
	orp Note Call 4.125% 04/01/19		02/13/2018	Wachovia Bank		251,375	248,000	3,808	
	orp Note MW 1.950% 03/01/19		02/14/2018	Market Axess Market Axess		307,758	309,000	2,762 7.303	
	orp Note Non Call Prv Plc 2.300% 04/16/19		02/21/2018	Market axess Mizuho Investor Sec Co		941,428	900,000		2FE
	Note Call 2.250% 07/25/19		02/22/2018	Market Axess			945,000		1FE
	Note Call 2.230% 07/23/19		02/05/2018	Barclays Group Inc.		1.184.182	1, 185, 000		2FE
	orp Note Call 3.750% 03/01/28		01/24/2018	Goldman Sachs		520,112	525.000	5.633	
	p Note Call MW 4.125% 03/15/28		02/28/2018	JP Morgan Chase		514, 161	515,000		2FE
774341-AB-7 ROCKWELL COLLINS Co.	orp Note MW 5.250% 07/15/19		02/07/2018	Merrill Lynch		259,465	250,000	875	2FE
	Note MW 2.400% 02/01/20		01/09/2018	RBC Capital Markets		599,184	600,000	0	
	p Note Call 2.350% 01/23/20		01/18/2018	US Bank		499,775	500,000	0	1FE
	orp Note Cont Call 4.000% 04/30/19		02/06/2018	Various		355,435	350,000	3,811	
	orp Note Call MW 4.000% 03/01/28		02/13/2018			719,439	725,000 286.000		
	IPD NOTE NW 3.350% 05/22/19		01/30/2018	Wachovia Bank		287,468 1,699,851	1,700,000		1FE
· · · · · · · · · · · · · · · · · · ·			01/30/2010	liacitovia datik			23.984.000	57.356	
	dustrial and Miscellaneous (Unaffiliated)					23,963,206	,,	*.,***	
8399997. Total - Bonds - Part 3						71,427,286	71,279,000	219,271	
8399998. Total - Bonds - Part 5	5					XXX	XXX	XXX	XXX
8399999. Total - Bonds						71,427,286	71,279,000	219,271	
8999997. Total - Preferred Stoo						0	XXX	0	XXX
8999998. Total - Preferred Stoo	cks - Part 5					XXX	XXX	XXX	XXX
8999999. Total - Preferred Stoo						0	XXX	0	_
9799997. Total - Common Stoo						0	XXX	0	XXX
9799997. Total - Common Stoc						XXX	XXX	U	XXX
								XXX	
9799999. Total - Common Stoc						0	XXX	0	XXX
9899999. Total - Preferred and	Common Stocks					0	XXX	0	XXX
9999999 - Totals					<u> </u>	71,427,286	XXX	219,271	XXX
(a) Fan all announce stants because	ng the NAIC market indicator "U" provide: the number of su	ch iceuse		0	<u> </u>	-			

## **SCHEDULE D - PART 4**

					Show All Lo	ng-Term Bo	onds and Sto	ck Sold, Red	deemed or C	Otherwise I	Disposed of	of During th	he Current	t Quarter							
1	2	3	4	5	6	7	8	9	10			ok/Adjusted			16	17	18	19	20	21	22
										11	12	13	14	15							NAIC
												Current	Total Change in	Total Foreign							NAIC Desig-
												Year's	Book/	Exchange	Book/				Bond		nation
									Prior Year		Current	Other Than	Adjusted	Change in	Adjusted	Foreign			Interest/	Stated	or
									Book/	Unrealized	Year's	Temporary	Carrying	Book	Carrying	Exchange	Realized		Stock	Con-	Market
CUSIP					Number of				Adjusted	Valuation	(Amor-	Impairment	Value	/Adjusted	Value at	Gain	Gain	Total Gain	Dividends	tractual	In-
Ident-	Daniel della	For-	Disposal	Name	Shares of	Consid-	D	Actual	Carrying	Increase/	tization)/	Recog-	(11 + 12 -	Carrying	Disposal	(Loss) on	(Loss) on	(Loss) on	Received	Maturity	dicator
ification	Description  GNMA Pool 283327 MBS 9.000% 12/15/19	eign	Date 03/01/2018 .	of Purchaser	Stock	eration	Par Value	Cost	Value	(Decrease)	Accretion	nized	13)	Value	Date 52	Disposal	Disposal	Disposal	DuringYear	Date 12/15/2019	(a)
	US Treasury Note 3.500% 02/15/18		02/15/2018 .	Paydown		42,400,000	42,400,000	47 , 291 , 156	42,531,139	0	(131, 139)	0	(131, 139)	)	42,400,000	0	0	0	742,000	02/15/2019	1
912828-Q4-5	US Treasury Note 0.875% 03/31/18		_03/31/2018 _	Maturity		2,350,000	2,350,000	2,349,725	2,349,924	0	76	0	76	0	2,350,000	0	0	0	10,281	03/31/2018	. 1
	US Treasury Note 0.875% 01/31/18 US Treasury Note 0.750% 02/28/18		01/31/2018 _	Maturity		3,000,000 2.350.000	3,000,000 2.350.000	3,002,344 2.348.537	3,000,127 2.349.761	0	(127)	0	(127)		3,000,000 2.350.000	0	0	0	13,125	01/31/2018	1
	Subtotal - Bonds - U.S. Governments			- maturity		50.100.052	50.100.052	54.991.814	50.231.003	0	(130.951)	0			50.100.052	0	0	0	774.220	XXX	XXX
	RALEIGH NC GO Non Call 5.000% 02/01/18		02/01/2018 .	Maturity		2, 180,000	2, 180,000	2,556,246	2, 187, 048	0	(7,048)	0	(7,048)		2, 180,000		0	0	54,500		1FE
	Subtotal - Bonds - U.S. Political Subdi	vision	, , ,		sessions	2,180,000	2,180,000	2,556,246	2,187,048	0	(7,048)	0	(.,,	_	2,180,000	0	0	0	54,500	XXX	XXX
3128PC-2X-9 3128PE-4K-1	FHLMC Pool J01690 MBS 5.500% 04/01/21 FHLMC Pool J03526 MBS 6.000% 10/01/21		03/01/2018 03/01/2018	Paydown		1,878 6,557	1,878 6,557	1,877 6,666	1,875 6,590	0	3	0	3		1,878 6,557	0 n	0	0	17 70	04/01/2021 10/01/2021	1
	FHLMC Pool J03530 MBS 6.000% 10/01/21		03/01/2018 .	Paydown	-	1,422	1,422	1,443	1,428	0	(6)	0	(6)		1,422	0	0	0	14	10/01/2021	1
3128PL-PR-7	FHLMC Pool J08532 MBS 5.500% 08/01/23		03/01/2018	Paydown	-	17,949	17,949	18 , 150	18,053	0	(104)	0	( 104)	0	17,949	0	0	0	181	08/01/2023	1
3128PU-WF-5 3128PV-A4-2	FHLMC Pool J15146 MBS 4.500% 04/01/26 FHLMC Pool J15427 MBS 4.500% 05/01/26		03/01/2018 . 03/01/2018 .	Paydown		1,745 3,736	1,745 3,736	1,855 3,973	1,823 3,908	0	(78)	0	(78)		1,745 3,736	0	0	0	13	04/01/2026 05/01/2026	1
3128PV-F3-9	FHLMC Pool J15586 MBS 4.500% 06/01/26		03/01/2018 .	Paydown		5,774	5,774	6, 138	6,039	0	(265)	0	(265)		5,774	0	0	0	44	06/01/2026	1
312906-FZ-8 312926-2P-2	FHLMC FHR 1105 CIs EZ CMO 7.950% 07/01/21 .		02/01/2018	Paydown		0	0 500	0 509	0	0	0	0	0	0	0 500	0	0	0	<u>0</u>	07/01/2021	1
312926-2P-2	FHLMC Pool A80782 MBS 6.000% 08/01/38 FHLMC Pool C04305 MBS 3.000% 11/01/42		03/01/2018 03/01/2018	Paydown		500 11,021	11,021	11,493	508 11,459	0	(8)	0	(8)		11,021	0	0	0	59	08/01/2038 11/01/2042	1
312972-LE-0	FHLMC Pool B19325 MBS 5.000% 05/01/20		03/01/2018 .	Paydown	-	2,821	2,821	2,764	2,797	0	24	0	24	0	2,821	0	0	0	22	05/01/2020	. 1
3132GF-JS-7 3132GV-JF-0	FHLMC Pool Q02073 MBS 4.500% 07/01/41 FHLMC Pool Q09862 MBS 3.500% 08/01/42		03/01/2018 .	Paydown		115, 135 14,716	115, 135 14, 716	124,616	124,518	0	(9, 383)	0	(9,383)		115, 135	0	0	0		07/01/2041	1
3132HQ-DB-5	FHLMC Pool Q13698 MBS 3.000% 08/01/42		03/01/2018 .	Paydown		8,820	8,820	9,236	9,209	0	(389)	0	(389)		8,820	0	0	0	49	12/01/2042	1
3132HQ-M4-1	FHLMC Pool Q13979 MBS 3.000% 12/01/42		03/01/2018	Paydown		5,587	5,587	5,849	5,831	0	(244)	0	(244)		5,587	0	0	0	27	12/01/2042	1
3132JA-PW-9 3132MA-VC-2	FHLMC Pool Q19036 MBS 3.500% 06/01/43 FHLMC Pool Q29911 MBS 3.500% 11/01/44		03/01/201803/01/2018	Paydown		11,542 34,184	11,542 34,184	11,964	11,950 35,900	0	(408)	0	(408)		11,542 34,184	0	0	0	67 210	06/01/2043	11
3132QL-BR-3	FHLMC Pool Q30047 MBS 3.500% 11/01/44		_03/01/2018 _	Paydown		4,581	4,581	4,743	4,738	0	(157)	0	(157)	0	4,581	0	0	0	28	11/01/2044	. 1
3132QM-6F-3 3132QN-XX-2	FHLMC Pool Q31769 MBS 4.000% 03/01/45 FHLMC Pool Q32493 MBS 4.000% 04/01/45		03/01/2018 _ 03/01/2018 _	Paydown		78,426 4.761		83,364 5.057		0	(4,795)	0	(4,795)		78,426 4.761	0	0	0	527	03/01/2045 04/01/2045	1
3136AN-GF-8	FHLMC Pool Q32493 MBS		03/01/2018 .	Paydown	-		4,761 26,708	27,806	27,407	0	(289)	0	(289)		26,708	0	0	0	129	04/01/2045	1
3137BP-VM-8	FHLMC FHMS K152 A1 CMBS 2.830% 05/25/30		03/01/2018 .	Paydown	-	6,664	6,664	6,797	6,772	0	(108)	0	(108)	0	6,664	0	0	0	33	05/25/2030	. 1
31385X-EW-3 3138A2-BQ-1	FNMA Pool 555549 MBS 5.000% 06/01/18 FNMA Pool AH0946 MBS 4.000% 12/01/40		_03/01/2018 _ _03/01/2018 _	Paydown		16,308 6,523	16,308 6,523	16,899 6,856	16,319 6,835	0	(11)	0	(11)		16,308 6,523	0	0	0	131 44	06/01/2018 12/01/2040	1
3138AP-DP-0	FNMA Pool A19109 MBS 4.000% 05/01/42		03/01/2018 .	Paydown		20,633	20,633	22,267	22, 154	0	(1,521)	0	(1,521)		20,633	0	0	0	137	05/01/2042	1
3138AT-CX-6 3138AW-EN-9	FNMA Pool AJ1885 MBS 3.000% 03/01/42 FNMA Pool AJ4640 MBS 4.000% 10/01/41		03/01/2018 _ 03/01/2018 _	Paydown		89 2,913	89 2,913	95 3,075	94	0	(5) (152)	0	(5)		89 2,913	0	0	0	0	03/01/2042 10/01/2041	1
3138E9-YH-7	FNMA Pool AJ4640 MBS		03/01/2018 .	Paydown		43,286	43,286	45,525	44,917	0	(1,631)	0	(1,631)		43,286	0	0	0	23	04/01/2041	1
3138EE-7J-2	FNMA Pool AK9896 MBS 3.500% 07/01/42		03/01/2018	Paydown	-	5,683	5,683	6,063	6,036	0	(353)	0	(353)	0	5,683	0	0	0	33	07/01/2042	. 1
3138EN-LE-7 3138EQ-K8-4	FNMA Pool AL5724 MBS		03/01/2018 . 03/01/2018 .	Paydown	-	28,864 26,981	28,864 26,981	31,398 28,785	31,335 28,753	0 n	(2,472)	0 n	(2,472)		28,864 26,981	0 n	0 n	0 n	268 . 160	10/01/2044	1
3138ER-FX-3	FNMA Pool AL9181 MBS 3.000% 10/01/46		03/01/2018	Paydown		50,170	50,170	51,981	51,940	0	(1,772)	0	(1,770)		50,170	0	0	0	258	10/01/2046	1
3138M4-E3-2	FNMA Pool AP1053 MBS 3.500% 07/01/42		03/01/2018 .	Paydown		5,898	5,898	6,294	6,265	0	(368)	0	(368)		5,898	0	0	0	34	07/01/2042	1
3138M4-TC-6 3138M7-6J-9	FNMA Pool AP1446 MBS 3.500% 08/01/42 FNMA Pool AP4472 MBS 3.500% 08/01/42		03/01/2018 . 03/01/2018 .	Paydown	-	33,440 4,459	33,440 4.459	35,776 4,757	35,610 4,736	0 n	(2, 170)	0 n	(2, 170)			0 n	0	0	280	08/01/2042 08/01/2042	1
3138M9-3C-3	FNMA Pool AP6194 MBS 3.500% 08/01/42		03/01/2018	Paydown	-	2,043	2,043	2, 191	2, 181	0	(137)	0	(137)	0	2,043	0	0	0	12	08/01/2042	1
3138M9-VP-3 3138MK-VC-7	FNMA Pool AP6021 MBS 3.000% 04/01/43 FNMA Pool AQ4210 MBS 3.000% 11/01/42		03/01/201803/01/2018	Paydown		50,752 14,506	50,752 14,506	52,005 15,281	51,944 15,224	0	(1,191) (718)	0	(1, 191)		50,752	0	0	0	335 72	04/01/2043	1
3138MS-A4-1	FNMA Pool AQ4210 MBS 3.000% 11/01/42 FNMA Pool AQ9926 MBS 3.000% 12/01/42		03/01/2018 _	Paydown		3,839	3,839	4,037	4,023	0	(185)	0	(185)		3,839	0	0	0	19	12/01/2042	1
3138NW-XS-3	FNMA Pool AR0688 MBS 3.000% 12/01/42		03/01/2018	Paydown		32, 159	32, 159		33,647	٥	(1,487)	0	(1,487)	0	32,159	0	0	0	159	12/01/2042	1
3138WC-F3-2 3138WG-YP-3	FNMA Pool AS2885 MBS 3.500% 07/01/44 FNMA Pool AS7017 MBS 3.500% 04/01/46		03/01/2018 .	Paydown		25,662 8.046	25,662 8,046	26,303 8,491	26,274 8,479	0 n	(612)	0 n	(612)		25,662	0 n	0 n	0 n	96 . 47	07/01/2044	1
3138X9-WS-4	FNMA Pool AU9656 MBS 4.500% 09/01/43		_03/01/2018 _	Paydown		15,641	15,641	16,966	16,932	0	(1,291)	0	(1,291)	00	15,641	0	0	0	68	09/01/2043	1
3138XE-TZ-1	FNMA Pool AV3267 MBS 5.000% 12/01/43		03/01/2018 _	Paydown		493,717	493,717	553, 194	551,851	0	(58, 134)	0	(58, 134)		493,717	0	0	0	2,915	12/01/2043	
3138Y7-D9-0 3138YA-FD-2	FNMA Pool AX5527 MBS 3.500% 06/01/46 FNMA Pool AX8263 MBS 4.000% 12/01/44		03/01/2018	Paydown		4, 126 9, 066	4, 126 9, 066	4,392 9,656	4,387 9,641	0 n	(261)	0	(261)		4, 126 9, 066	0	0	0	24	12/01/2046	1
3138YB-DG-5	FNMA Pool AX9102 MBS 4.500% 11/01/44		_03/01/2018 _	Paydown		70, 164	70, 164		76, 179	0	(6,015)	0	(6,015)	0	70 , 164	0	0	0		11/01/2044	1
3138YN-MS-3	FNMA Pool AY8468 MBS 4.000% 08/01/45		03/01/2018 _	Paydown		111,440	111,440	118,893	111,656	0	(7,216)	0	(7,216)		111,440	0	0	0		08/01/2045	1
3 I398U-IE-/	FHLMC FHR 3747 HG CMO 2.400% 07/15/37		03/01/2018 .	Paydown	-	111, 127	111,127	112,898	111,256	L	( 129)	L0	( 129)	) <b> </b> 0	111, 127	ļ0	<u> </u>	0	428	07/15/2037	<u> </u>

## **SCHEDULE D - PART 4**

					Show All Lo	ng-Term Bo	onds and Stoo	ck Sold, Rec	leemed or C	Otherwise I	Disposed o	of During tl	he Current	Quarter							
1	2	3	4	5	6	7	8	9	10			ok/Adjusted	Carrying Va		16	17	18	19	20	21	22
										11	12	13	14	15							
													Total	Total							NAIC
												Current	Change in	Foreign	D 1 /				D I		Desig-
									Deisa Vasa		0	Year's	Book/	Exchange	Book/				Bond	04-4-4	nation
									Prior Year		Current	Other Than	,	Change in	Adjusted	Foreign	Dealized		Interest/	Stated	Or
CUSIP					Number of				Book/	Unrealized	Year's	Temporary	Carrying	Book	Carrying	Exchange		Total Cain	Stock Dividends	Con-	Market In-
Ident-		For-	Disposal	Name	Shares of	Consid-		Actual	Adjusted Carrying	Valuation Increase/	(Amor- tization)/	Impairment Recog-	t Value (11 + 12 -	/Adjusted	Value at Disposal	Gain (Loss) on	Gain (Loss) on	Total Gain (Loss) on	Received	tractual Maturity	dicator
ification	Description	eian	Disposar	of Purchaser	Stock	eration	Par Value	Cost	Value	(Decrease)	Accretion	nized	13)	Carrying Value	Disposai	Disposal	Disposal	Disposal	DuringYear	Date	(a)
31402Q-R6-0	FNMA Pool 735009 MBS	cigii	03/01/2018 .	Paydown	Olock	2, 184	2.184	2,146	2,170	(Decrease)	14	111260	13)	Value	2.184	0	0	0	During rear	05/01/2019	1
31407N-FK-4	FNMA Pool 835470 MBS 5.000% 09/01/20		03/01/2018 .	Paydown		3,711	3,711	3,636	3,674	0	37	0	37	0	3,711	0	0	0	27	09/01/2020	1
31407S-GA-4	FNMA Pool 839093 MBS 5.000% 10/01/20		03/01/2018 .	Paydown		3,981	3,981	3,903	3,942	0	39	0	39	0	3,981	0	0	0	33	10/01/2020	1
3140E0-6Q-3 3140EW-AM-7	FNMA Pool AZ8078 MBS 3.500% 08/01/45 FNMA Pool BC1811 MBS 3.000% 04/01/46		03/01/2018 . 03/01/2018 .	Paydown Paydown Paydown		1,279 6,688	1,279 6,688	1,329 6,940	1,328 6,935		(49)	0	(49)		1,279 6,688	0	0			08/01/2045 04/01/2046	1
3140F0-US-1	FNMA Pool BC5092 MBS 3.500% 04/01/40		03/01/2018 .	Paydown		47,234	47,234	50,291	50,220	0	(2,986)	0	(2,986)	0	47,234	0	0	0	161	11/01/2043	1
3140F1-YH-9	FNMA Pool BC6111 MBS 3.500% 06/01/46		03/01/2018 .	Paydown		35,714	35,714	38,353	38,300	0	(2,586)	0	(2,586)	0	35,714	0	0	0	209	06/01/2046	. 1
3140F5-DT-7	FNMA Pool BC9113 MBS 3.500% 05/01/46		03/01/2018 _	Paydown		82, 191	82, 191	87,995	87,870	0	(5,680)	0	(5,680)	0	82, 191	0	0	0	247 53	05/01/2046	1
3140F9-RX-5 3140GP-4K-1	FNMA Pool BD2301 MBS 3.000% 06/01/46 FNMA Pool BH1725 MBS 4.000% 06/01/47		03/01/2018 .	Paydown Paydown Paydown		10,320 21,488	10,320 L	10,761 22,696	10,749		(429)		(429)		10,320		0	 n		06/01/2046	1
	FNMA Pool 900724 MBS 5.500% 08/01/21		03/01/2018 .	Paydown		2,047	2,047	2,047	2,043	0	4	0	4	0	2,047	0	0	0	16	08/01/2021	1
31412V-AG-3	FNMA Pool 935707 MBS 5.000% 11/01/24		03/01/2018 _	Paydown		8,620	8,620	9, 182	8,973	0	(352)	0	(352)	0	8,620	0	0	0	73	11/01/2024	. 1
31414F-K9-1 31416B-RB-6	FNMA Pool 964820 MBS 5.000% 08/01/23 FNMA Pool 995182 MBS 5.500% 06/01/20		03/01/2018 .	Paydown Paydown Paydown		27,042 11,143	27,042 11,143	27,296 12,185	27 , 153 11 , 521	0	(111)	0	(111)	0	27,042	0	0	0	302 98	08/01/2023 06/01/2020	1
31416T-2S-7	FNMA Pool AA9784 MBS 5.000% 07/01/24		03/01/2018 .	Pavdown		11, 143	12,402	12, 163	12.690	0	(287)	0	(287)	0	12.402	0	0	0	103	07/01/2024	1
31416V-Y6-5	FNMA Pool AB0732 MBS 4.000% 06/01/39		_03/01/2018 _	Paydown		145,291	145,291	154,417	154,295	0	(9,004)	0	(9,004)	0	145,291	0	0	0	1,366	_06/01/2039	1
	FNMA Pool AB4052 MBS 4.000% 12/01/41		03/01/2018 _	Paydown	.	37,309	37,309	39,775	39,688	0	(2,379)	0	(2,379)	0	37,309	0	0	0	274	12/01/2041	1
	FNMA Pool AB9566 MBS 3.000% 06/01/43		03/01/2018 _	Paydown		20,349	20,349	20,851	20,827	0	(478)	0	(478)		20,349	0	0	0	107	06/01/2043	1
	Subtotal - Bonds - U.S. Special Reven  AT&T INC Corp Note MW 1.750% 01/15/18	ues	01/15/2018 .	Maturity		2,041,055	2,041,055	2,186,912 1,313,664	2,178,530	0	(137,473)	0	(137,473)	0	2,041,055	0	0	0	12,906 11,550	XXX 01/15/2018	XXX 2FE
00200n=0ii=0	AmeriCredit Auto AMCAR 2014-2 C ABS 2.180%		01/13/2010 _	. maturity		1,320,000	1,320,000		1,313,007		100		100		1,320,000		0		11,300	01/13/2010	21 L
03064V-AE-8	06/08/20		03/08/2018 .	Paydown		599,490	599,490	599,387	599,467	0	23	0	23	٥	599,490	0	0	0	2,322	06/08/2020	1FE
200050 15 0	AmeriCredit Auto AMCAR 2013-4 D ABS 3.310%		00 (00 (00 40			0 550 000	0.550.000	0 507 040	0.504.400		(44, 400)		(44, 400)		0.550.000				40.000	10 (00 (0010	
03065C-AF-6	10/08/19BANK OF AMER CRP Corp Note Non Call 2.000%		03/08/2018 .	Paydown		2,550,000	2,550,000	2,597,813	2,561,128	0	(11, 128)	0	(11, 128)	0	2,550,000	0	0	0	19,692	10/08/2019	. 1FE
06051G-ET-2	01/11/18		_01/11/2018 _	Maturity		750,000	750,000	755,468	750 , 105	0	(105)	0	(105)	0	750,000	0	0	0	7,500	01/11/2018	1FE
	BANK OF AMER CRP Corp Note Call MW 2.503%																				
06051G-FZ-7 067383-AD-1	10/21/22CR BARD INC Corp Note MW 1.375% 01/15/18		01/31/2018 . 01/15/2018 .	Merrill Lynch		1,201,710 250,000	1,230,000 . 250,000	1,216,064 250,038	1,217,398	0	216	0	216		1,217,614 250.000	0	(15,904)	(15,904)	8,637 1,719	10/21/2022	1FE
007363-AD-1	COMM MORTGAGE TR COMM 2014 CR16 A1 CMBS		01/13/2010 _	. maturity		230,000	230,000	230,036	230,001	0	\'/				230,000		0		,,,,,,,,,,,,,,,,,,,,,,,,,,,,,,,,,,	01/13/2010	21 L
12591V-AA-9	1.445% 02/10/19		03/01/2018 .	Paydown		224,636	224,636	224,631	224,564	0	72	0	72	٥	224,636	0	0	0	571	02/10/2019	. 1FM
12594D-AB-4	CNH Equipment Tr CNH 2016-B A2A ABS 1.310% 10/15/19		03/15/2018 _	Davidania		497,835	497,835	497,833	497,828	0	7		7	0	497 ,835		0		993	10/15/2019	455
12094U-AB-4	COMM MORTGAGE TR COMM 2014-CR17 A1 CMBS		U3/ 13/2018 _	Paydown		497,830	497,830	497,833	497,828		/			0	497 ,835	0	0		993	10/ 15/2019	IFE
12631D-AW-3	1.275% 05/10/47		03/01/2018 .	Paydown		102,432	102,432	102,431	102,401	0	31	0	31	0	102,432	0	0	0	227	05/10/2047	. 1FM
110105 # 1	COF-CALLO2/18 Corp Note Call 1.650%		04 (05 (0040	400 0000		4 700 000	4 700 000	4 000 000	4 000 000						4 700 000				44.000	00 (05 (00 10	
14042E-4L-1	02/05/18		01/05/2018 .	. Call 100.0000		1,700,000	1,700,000	1,699,660	1,699,989					0	1,700,000	0	0		11,688	02/05/2018	. 2FE
17275R-AZ-5	02/21/18		02/21/2018 .	. Maturity		1,500,000	1,500,000	1,500,000	1,500,000	0	0	0	0	0	1,500,000	0	0	0		02/21/2018	1FE
	CITIGROUP INC Corp Note Non Call 1.800%																				
172967-JH-5	02/05/18Citigroup Commercial Mtge Tr CGCMT 2014-GC21		02/05/2018 .	. Maturity		600,000	600,000	602,814	600 , 181	0	(181)	0	(181)	0	600,000	0	0	0	5,400	02/05/2018	2FE
17322M-AS-5	A1 CMBS 1.242% 05/10/47		03/01/2018 .	Pavdown		166,522	166,522	166,518	166,475	0	47	0	47	0	166.522	0	0	0	360	05/10/2047	1FM
	CITIGROUP COMMERCIAL MORTGAGE CGCMT 2014-GC23						•								, .						
17322V-AR-7	A2 CMBS 2.851% 07/10/47		03/01/2018 .	Paydown		243,393	243,393	250,691	245,619	0	(2,227)	0	(2,227)	0	243,393	0	0	0	959	07/10/2047	. 1FM
17326F-AA-5	CITIGROUP COMMER CGCMT 2017-C4 A1 CMBS 2.121% 10/12/50		03/01/2018 .	Paydown		22,626	22,626	22,626	22.626	0	0	0	0	0	22.626	0	0	0	84	10/12/2050	1EM
20030N-AR-2	COMCAST CORP Corp Note MW 5.875% 02/15/18 _		02/15/2018 .	. Maturity		249,000	249,000	260,984	250,348	0	(1,348)	0	(1,348)	0	249,000	0	0	0	7,314	02/15/2018	1FE
000054 05 5	DAIMLER FINANCE Corp Note Non Call Prv Plc		00 (00 (00 :-			700 4	705.055	705.000	_		]			_	705						
233851-DC-5	2.354% 02/22/21		03/06/2018 _	. Wachovia Bank	-	726, 102	725,000	725,000	0	J0	0	l0	l0	0	725,000	0	1, 102	1, 102	664	02/22/2021	. 1FE
24422E-SB-6	03/12/18	l	03/12/2018 .	. Maturity		500,000	500,000	501,835	500 , 197	0	(197)	0	(197)	0	500,000	0	0	0	3,250	03/12/2018	1FE
	DOMINION RES Corp Note Non Call Prv Pic										(101)		(101)								
25746U-CU-1	2.556% 06/01/19		03/06/2018 .	_ Wachovia Bank	-	401,398	400,000	400,000	400,000	0	0	0	0	0	400,000	0	1,398	1,398	2,229	06/01/2019	2FE
26208B_4 L0	Drive Auto Recei DRIVE 2016-CA B ABS Prv Plc 2.370% 11/16/20		03/15/2018 _	Paydown		425 . 154	425.154	425.102	425. 131	0	22		23	n	425 . 154	0	0	0	2.238	11/16/2020	1FE
	4.0/00 11/10/40		ווט בון וטע בן ווע איני וויטע ב	- [ ι α y u υ w i i	·					L	L20	LU	Z0	LU	104	LU	L	U		11/10/2020	. 11

## **SCHEDULE D - PART 4**

Show All Long-Term Bonds and Stock Sold, Redeemed or Otherwise Disposed of During the Current Quarter

					OHOW 7 III EO		mae ama ete	on cora, moa			2.0p000a .	. <u> </u>	ne Current Quarter							
1	2	3	4	5	6	7	8	9	10	Ch	ange In Bo	ok/Adjusted	Carrying Value	16	17	18	19	20	21	22
										11	12	13	14 15							
													Total Total							NAIC
												Current	Change in Foreign							Desig-
												Year's	Book/ Exchange	Book/				Bond		nation
									Prior Year		Current	Other Than	Adjusted Change in		Foreign			Interest/	Stated	or
									Book/	Liproplimod			, ,	Carrying		Realized		Stock	Con-	Market
CUSIP					Number of					Unrealized		Temporary	, 5	, ,			Total Cain			
			D:	N1	Number of	0		A . ( )	Adjusted	Valuation	(Amor-	Impairment	Value /Adjusted	Value at	Gain	Gain	Total Gain	Dividends	tractual	ln-
Ident-			Disposal	Name	Shares of	Consid-		Actual	Carrying	Increase/	tization)/	Recog-	(11 + 12 - Carrying	Disposal	(Loss) on	(Loss) on	(Loss) on	Received	Maturity	dicator
ification	Description	eign	Date	of Purchaser	Stock	eration	Par Value	Cost	Value	(Decrease)	Accretion	nized	13) Value	Date	Disposal	Disposal	Disposal	DuringYear	Date	(a)
	EXXON MOBIL CORP Corp Note Non Call 2.056%																			
30231G-AM-4			03/01/2018	Maturity		1,000,000	1,000,000	997,180	999,823	0	177	0		1,000,000	0	0	0	3,827	03/01/2018	. 1FE
	FIFTH THIRD BANK Corp Note Call 1.450%											_					_			l
31677Q-AV-1			02/28/2018	Maturity		700,000	700,000	700,336	700,012	0	(12)	0	(12)0	700,000	0	0	0	5,0/5	02/28/2018 _	. 1FE
000544 40 0	GM Financial Sec GMCAR 2017-1A A2B ABS Prv		00/40/0040	D 4		070 500	070 500	070 500	070 500					070 500				707	00 (40 (0000	455
36254A-AU-8	PIC 1.906% 03/16/20		03/16/2018	Paydown		270,508	270,508	270,508	270,508	0	0	0		270,508	0	0	0		03/16/2020 _	. IFE
446438-RL-9			02/26/2018	Maturity		265,000	_265,000	266,261	265,059		(59)	0	(59) 0	265,000				0.050	_02/26/2018 _	1FE
440430-nL-9	Hyundai Auto Lea HALST 2016-B A3 ABS Prv Plc		02/20/2010	maturity		200,000	200,000	200,201	200,009		(39)	0	(39)	203,000				2,230	02/20/2010	. IFE
44891B-AD-7	1.520% 10/15/19		03/15/2018	Paydown		94.910	94.910	94,884	94,895	n	15	0	15 0	94,910	0	0	0	300	10/15/2019	1EE
T4001D AD 1	INGERSOLL-RAND Corp Note MW 50BP 6.875%		90/ 13/ 2010	1 aydowii										54,510					10/ 13/ 2013	
45687A-AA-0			03/15/2018	Call 101.8618		891.291	875.000	1,038,242	901.110	0	(9.820)	0	(9.820) 0	891.291	0	0	0	35.091	08/15/2018	2FE
	MORGAN STANLEY BAML TRUST MSBAM 2014-C15 A1							,,,,,,,,,,,,,,,,,,,,,,,,,,,,,,,,,,			(0,020)		(0,020)							
61763K-AW-4	CMBS 1.313% 04/15/47		03/01/2018	Paydown		146 . 463	146 . 463	146,460	146,391	0	72	0	720	146,463	0	0	0	333	04/15/2047	. 1FM
	PECO ENERGY CO Corp Note MW 5.350% 03/01/18	3		.,		,	,	,	,					,						
693304-AL-1			03/01/2018	Maturity		600,000	600,000	624, 180	603,880	0	(3,880)	0	(3,880)0	600,000	0	0	0	16,050	_03/01/2018 _	. 1FE
	PACIFIC GAS&ELEC Corp Note MW 8.250%																			
694308-GN-1	10/15/18		02/18/2018	Call 103.7870		112,090	108,000	116,046	113,423	0	(1,334)	0	(1,334)0	112,090	0	0	0	3,044	10/15/2018	. 1FE
	REALTY INCOME Corp Note Call MW 25BP 2.000%	6																		
756109-AM-6			01/31/2018	Maturity		665,000	665,000	656,235	664,819	0	181	0	1810	665,000	0	0	0	6 , 650	01/31/2018	_ 2FE
	REPUBLIC SVCS Corp Note MW 20BP 3.800%																			
760759-AL-4	05/15/18		03/08/2018	CitiGroup		952,043	950,000	1,014,857	956,541	0	(3,270)	0	(3,270)0	953,270	0	(1,229)	(1,229)	11,432	05/15/2018	. 2FE
0000411 15 0	Santander Drive SDART 2015-4 B ABS 2.260%		00/45/0040			044 450	044 450	044 440	244.442		40		1 40 0	044.450			_	0.005	00 (45 (0000	455
80284M-AE-0	VENTAS REALTY LP Corp Note Cont Call 4.000%	,	03/15/2018	Paydown		614,452	614,452	614,418	614,442		10	0		614,452	0	0	0	2,295	06/15/2020 _	. 1FE
92276M-AY-1	04/30/19	0	02/23/2018	Redemption 101.8300		356.405	350.000	355,435	0		(230)	0	(230)	355.204		1 001	1 001	4 004	04/30/2019	OFF
922/0W-A1-1	WACHOVIA CORP Corp Note Non Call 5.750%								0		(200)		(230)			1,201	1,201	4,394	91 02/ 30/ 20 19	2FE
92976W-BH-8			02/01/2018	Maturity		900,000	900.000	958,869	903.383	0	(3,383)	0	(3,383)0	900.000	0	0	n	25 875	_02/01/2018 _	1FE
	World Omni Auto WOART 2017-B A2B ABS 1.877%	K	02/01/2010	maturity		,000,000					(0,000)		(0,300)					25,015	02/01/2010 _	
98161T-AC-9			03/15/2018	Pavdown		18.847	18.847	18,847	18.847	0	0	0	0 0	18.847	0	0	0	77	02/16/2021	1FE
	BRIT SKY BROADCA Corp Note MW 40BP Prv Plc			,			, , , , , , , , , , , , , , , , , , , ,		,											
111013-AG-3	6.100% 02/15/18	D	02/15/2018	Maturity		400,000	400,000	349,516	399,066	0	934	0	9340	400,000	0	0	0	12,200	02/15/2018	_ 2FE
3899999. 5	Subtotal - Bonds - Industrial and Misce	ellaneo	us (Unaffili	ated)		22.017.307	22.014.268	22.334.833	20.985.524	0	(35, 223)	0	(35.223) 0	22.030.737	0	(13,432)	(13,432)	224.843	XXX	XXX
	Total - Bonds - Part 4	0.1.0.1.00	, ac (	atou)		76.338.414	76.335.375	82.069.805	75.582.105	0	(310,695)	0	(310.695) 0	76.351.844	0	(13,432)	(13,432)	1.066.469	XXX	XXX
						XXX	XXX	XXX	XXX	XXX	(0.11,100)	XXX	1. ,,	XXX	XXX	XXX	XXX	XXX	XXX	XXX
	Total - Bonds - Part 5										XXX	<b>†</b>			^^^					
	Total - Bonds					76,338,414	76,335,375	82,069,805	75,582,105	0	(310,695)	0	(310,695) 0	76,351,844	0	(13,432)	(13,432)	1,066,469	XXX	XXX
	Total - Preferred Stocks - Part 4					0	XXX	0	0	0	0	0	0 0	0		0	0	0	XXX	XXX
8999998. 7	Total - Preferred Stocks - Part 5					XXX	XXX	XXX	XXX	XXX	XXX	XXX	XXX XXX	XXX	XXX	XXX	XXX	XXX	XXX	XXX
8999999. 7	Total - Preferred Stocks					0	XXX	0	0	0	0	0	0 0	0	0	0	0	0	XXX	XXX
	Total - Common Stocks - Part 4					0	XXX	0	0	0	0	0	0 0	0		n	0	0	XXX	XXX
	Total - Common Stocks - Part 5					XXX	XXX	XXX	XXX	XXX	XXX	XXX	XXX XXX	XXX	XXX	XXX	XXX	XXX	XXX	XXX
									^^^			^^^	t	1	^^^	^^^		^^^		
	Fotal - Common Stocks					0	XXX	0	0	0	0	0	0 0	0	0	0	0	0	XXX	XXX
	Total - Preferred and Common Stocks	3				0	XXX	0	0	0	0	0	0 0	0	0	0	0	0	XXX	XXX
9999999 -	Totals					76,338,414	XXX	82,069,805	75,582,105	0	(310,695)	0	(310,695) 0	76,351,844	0	(13,432)	(13,432)	1,066,469	XXX	XXX

<sup>(</sup>a) For all common stock bearing the NAIC market indicator "U" provide: the number of such issues......

## Schedule DB - Part A - Section 1 - Options, Caps, Floors, Collars, Swaps and Forwards Open NONE

Schedule DB - Part B - Section 1 - Futures Contracts Open NONE

Schedule DB - Part B - Section 1B - Brokers with whom cash deposits have been made **NONE** 

Schedule DB - Part D - Section 1 - Counterparty Exposure for Derivative Instruments Open NONE

Schedule DB - Part D-Section 2 - Collateral for Derivative Instruments Open - Pledged By NONE

Schedule DB - Part D-Section 2 - Collateral for Derivative Instruments Open - Pledged To **NONE** 

CRA 2.30.14.3.3 and 2.30.14.3.4				
Member Months	East 468,029	Middle 508,058	West 381,127	Total TN 1,357,214
Revenues:	400,029	300,030	301,127	1,337,214
TennCare Capitation	176,163,853	187,002,542	135,650,289	498,816,685
Other Revenue - ECF Administration Revenue Other Revenue - Estimated TennCare Health Insurer Reimbursement Fee	2 504,875 3,889,679	398,576 4,207,279	386,549 2,957,847	1,290,000 11,054,806
Total Revenues	180,558,407	191,608,397	138,994,686	511,161,490
Estimated Expenses: Hospital and Medical (w/o Mental Health)				
Capitated Physician Services	-	-	-	-
Fee-for Service Physician Services	26,187,872	26,624,300	16,567,051	69,379,222
Inpatient Hospital Services Outpatient Hospital Services	24,238,030 13,080,103	30,191,065 15,304,644	20,562,857 10,608,740	74,991,952 38,993,488
Emergency Room Services	10,635,712	8,949,082	6,759,904	26,344,698
Dental Services	-	-	-	-
Vision Services	530,938	713,915	690,660	1,935,514
Pharmacy Services Home Health Services	1,650,088	853,064	685,662	3,188,815
Chiropractic Services	-	-	-	-
Radiology Services	1,737,918	2,017,797	988,201	4,743,916
Laboratory Services Durable Medical Equipment Services	2,275,321 1,909,181	2,582,849 1,899,842	1,582,911 1,478,885	6,441,082 5,287,909
Transportation Services	728,806	753,870	794,693	2,277,369
Outside Referrals	-	-	-	-
Medical Incentive Pool and Withhold Adj Occupancy, Depreciation and Amortization	-	_	-	-
Nursing Facility Care	28,766,342	23,903,845	22,074,733	74,744,919
HCBS Services	7,623,761	7,959,283	8,323,934	23,906,977
Other Medical and Hospital Services - Write-Ins	9,494,358	11,943,214	10,103,708	31,541,280
Subtotal Medical and Hospital	128,858,430	133,696,771	101,221,939	363,777,140
Mental Health and Substance Abuse Services				
Inpatient Psychiatric Facility Services	2,118,790	2,770,965	3,612,297	8,502,052
Inpatient Substance Abuse Treatment and Detox Outpatient Mental Health Services	215,649 4,360,144	373,828 6,993,387	129,480 2,102,213	718,957 13,455,745
Outpatient Welliam Feath Services Outpatient Substance Abuse Treatment and Detox	298,388	447,895	174,774	921,057
Housing/Residential Treatment	1,114,547	1,645,115	914,717	3,674,380
Specialized Crisis Services	34,805	51,743	21,772	108,320
Psychiatric Rehab and Support Services Case Management	1,644,343 140,331	3,184,424 690,219	2,162,430 610,522	6,991,197 1,441,071
Forensics	-	-	-	-
Other Judicial	-	-	-	-
Pharmacy Lab Services	-	-	-	-
Transportation	72,570	55,319	35,613	163,501
Medical Incentive Pool and Withhold Adjustments	· -	· -	-	· -
Occupancy, Depreciation and Amortization Other Mental Health and Substance Abuse Services	4 000 046	-	- 00 477	-
PCP and Specialist Services	1,002,916 -	221,295	90,477	1,314,688 -
Other Mental Health Services - Write-Ins	912,818	902,842	384,043	2,199,703
Subtotal MH&SAS	11,915,301	17,337,032	10,238,338	39,490,671
Subtotal Hospital, Medical, MH&SAS, CHOICES	140,773,731	151,033,803	111,460,277	403,267,810
LESS:				
Net Reinsurance Recoveries Incurred	-	-	-	-
Copayments Subrogation and Corrdination of Benefits	-	-	-	-
Subtotal Reinsurance, Copay, Subrogation	-	-		
Total Hospital, Medical, MHS&S	140,773,731	151,033,803	111,460,277	403,267,810
Administation: Compensation	_	_	_	_
Direct and Allocated Admin expenses	-	-	-	-
Marketing	-	-	-	-
Interest Expense Premium Tax Expense	- 15,288,616	- 16,412,141	- 10 045 429	12 646 195
Occupancy, Depreciation, and Amortization	15,266,616	10,412,141	10,945,428 -	42,646,185 -
Insurer Fee	10,665,163	11,497,800	8,099,184	30,262,148
Other Administration - Write-Ins	19,915,908	21,544,446	15,485,716	56,946,070
Fines and Penalties - Other Write-Ins  Total Administration Expenses	45,000 45,914,687	52,800 49,507,187	34,530,829	98,300
Total Expenses	186,688,418	200,540,990	145,991,105	533,220,514
Edwardings Han				
Extraordinary Item Provision for Income Tax	<b>2</b> 952,382	538,694	231,581	1,722,656
Net Income (Loss)	(7,082,393)	(9,471,286)	(7,228,000)	(23,781,679)
Write-Ins for Other Revenues:				
Total Other Revenues				
		<del></del>		
Write-Ins for Other Medical and Hospital: Other Miscellaneous	8,489,619	10,846,758	9,652,834	28 080 244
Other Miscellaneous Other Capitated Services	1,004,739	1,096,456	9,652,834 450,874	28,989,211 2,552,069
Total Other Medical and Hospital	9,494,358	11,943,214	10,103,708	31,541,280
Detail of Other Mill and OCC	<u>_</u>	<del></del>	<del></del>	<del></del>
Detail of Other MH and SAS:				
Total Other MH and SAS				
Write-Ins for Other Administration: Administrative Services Fee	14,900,195	15,932,466	11,429,617	42,262,277
Behaviorial Healthcare Services	1,394,810	1,635,508	1,139,917	4,170,234
Spectera Administration Fees	-	-	-	-
Other Miscellaneous Total Other Administration	3,620,903 19,915,908	3,976,473 21,544,446	2,916,183 15,485,716	10,513,559 56,946,070
rotal Other Authiniduation	10,510,500	41,044,440	10,400,710	30,340,070

 <sup>1.</sup>The statutory quarterly filing Statement of Revenue and Expenses and the 2A includes TennCare incentives which are presented as Other Revenue per the direction of the TDCI. As these incentives are not considered written premiums or earned premiums per the NAIC guidelines these amounts have been excluded from the statutory quarterly filing Exhibit of Premiums, Enrollment, and Utilization.

<sup>2.</sup> The provision for federal income taxes incurred is different from that which would be obtained by applying the statutory federal income tax rate of 21% to net income before federal income taxes, plus capital gains tax primarily as a result of the new annual health insurer fee under section 9010 of the ACA that requires the Company to expense 100% of the estimated annual fee on January 1, 2018 which is nondeductible for tax purposes. The Company estimates its health insurer fee on the Medicaid product line to be \$30,262,148 in 2018 YTD, which will be payable in September 2018 and is included in Other Administration – Write-Ins in the Report 2A.

## UnitedHealthcare Community Plan - East Tennessee Report 2A - TennCare Income Statement CRA 2.30.14.3.3 and 2.30.14.3.4

CRA 2.30.14.3.3 and 2.30.14.3.4	Current Qtr YTD Total as of 03/31/2018	Current Qtr YTD Total as of 03/31/2018	Prior Year as of 12/31/2017
Member Months	468,029	468,029	1,875,305
Revenues: TennCare Capitation	176,163,853	176,163,853	689,711,514
Other Revenue - TennCare Bonuses Other Revenue - ECF Administration Revenue	1 - 2 504,875	- 504,875	1,126,520 -
Other Revenue - Estimated TennCare Health Insurer Reimbursement Fee  Total Revenues	3,889,679 180,558,407	3,889,679 180,558,407	1,102,944 691,940,978
Estimated Expenses:			
Hospital and Medical (w/o Mental Health) Capitated Physician Services	_	_	_
Fee-for Service Physician Services Inpatient Hospital Services	26,187,872 24,238,030	26,187,872 24,238,030	105,705,608 87,095,335
Outpatient Hospital Services	13,080,103	13,080,103	57,049,474
Emergency Room Services Dental Services	10,635,712 -	10,635,712 -	45,504,345 -
Vision Services Pharmacy Services	530,938 -	530,938 -	2,672,815 -
Home Health Services Chiropractic Services	1,650,088	1,650,088 -	6,167,275
Radiology Services Laboratory Services	1,737,918 2,275,321	1,737,918 2,275,321	7,305,547 7,947,218
Durable Medical Equipment Services	1,909,181	1,909,181	8,444,920
Transportation Services Outside Referrals	728,806 -	728,806 -	3,611,013 -
Medical Incentive Pool and Withhold Adj Occupancy, Depreciation and Amortization	<del>-</del> -	-	<del>-</del> -
Nursing Facility Care HCBS Services	28,766,342 7,623,761	28,766,342 7,623,761	116,075,126 33,700,593
Other Medical and Hospital Services - Write-Ins Subtotal Medical and Hospital	9,494,358 128,858,430	9,494,358	28,908,389 510,187,656
·	120,000,400	120,030,430	310,107,030
Mental Health and Substance Abuse Services Inpatient Psychiatric Facility Services	2,118,790	2,118,790	6,799,888
Inpatient Substance Abuse Treatment and Detox Outpatient Mental Health Services	215,649 4,360,144	215,649 4,360,144	846,898 12,208,609
Outpatient Substance Abuse Treatment and Detox Housing/Residential Treatment	298,388 1,114,547	298,388 1,114,547	945,067 3,124,338
Specialized Crisis Services	34,805	34,805	43,748
Psychiatric Rehab and Support Services Case Management	1,644,343 140,331	1,644,343 140,331	5,216,788 (147,208)
Forensics Other Judicial	- -	-	<del>-</del> -
Pharmacy Lab Services	-	-	-
Transportation Medical Incentive Pool and Withhold Adjustments	72,570	72,570 -	135,605
Occupancy, Depreciation and Amortization	-	-	-
Other Mental Health and Substance Abuse Services PCP and Specialist Servcies	1,002,916 -	1,002,916 -	3,624,498 -
Other Mental Health Services - Write-Ins Subtotal MH&SAS	912,818 11,915,301	912,818 11,915,301	6,643,824 39,442,055
Subtotal Hospital, Medical, MH&SAS, CHOICES	140,773,731	140,773,731	549,629,712
LESS: Net Reinsurance Recoveries Incurred	_	_	_
Copayments	-	-	-
Subrogation and Corrdination of Benefits Subtotal Reinsurance, Copay, Subrogation	<u> </u>	<u> </u>	
Total Hospital, Medical, MHS&S Administation:	140,773,731	140,773,731	549,629,712
Compensation Direct and Allocated Admin expenses	- -	-	- -
Marketing Interest Expense	-	-	-
Premium Tax Expense	15,288,616	15,288,616	47,925,076
Occupancy, Depreciation, and Amortization Insurer Fee	10,665,163	10,665,163	-
Other Administration - Write-Ins Fines and Penalties - Other Write-Ins	19,915,908 45,000	19,915,908 45,000	75,570,911 136,808
Total Administration Expenses Total Expenses	45,914,687 186,688,418	45,914,687 186,688,418	123,632,796 673,262,507
Extraordinary Item			
Provision for Income Tax	2 952,382 (7,082,393)	952,382 (7,082,393)	6,537,465 12,141,006
Net Income (Loss)	(7,082,393)	(7,082,393)	12,141,000
Write-Ins for Other Revenues:  Total Other Revenues			
Write-Ins for Other Medical and Hospital: Other Miscellaneous	8,489,619	8,489,619	28,811,751
Other Capitated Services Total Other Medical and Hospital	1,004,739 9,494,358	1,004,739 9,494,358	96,638 28,908,389
Detail of Other MH and SAS:			
Other Miscellaneous	<u> </u>		6,643,824
Total Other MH and SAS		-	6,643,824
Write-Ins for Other Administration: Administrative Services Fee	14,900,195	14,900,195	59,283,514
Behaviorial Healthcare Services Spectera Administration Fees	1,394,810	1,394,810	5,341,851 -
Other Miscellaneous Total Other Administration	3,620,903 19,915,908	3,620,903 19,915,908	10,945,546 75,570,911
Total Outer Numinionauen	008,618,61	13,313,300	10,010,911

## UnitedHealthcare Community Plan - Middle Tennessee Report 2A - TennCare Income Statement CRA 2.30.14.3.3 and 2.30.14.3.4

CRA 2.30.14.3.3 and 2.30.14.3.4			
Member Months	Current Qtr YTD  Total as of 03/31/2018	YTD Total as of 03/31/2018	Prior Year as of 12/31/2017
Revenues:	508,058	508,058	2,010,830
TennCare Capitation	187,002,542 2 398,576	187,002,542	702,811,201
Other Revenue - ECF Administration Revenue Other Revenue - Estimated TennCare Health Insurer Reimbursement Fee	2 398,576 4,207,279	398,576 4,207,279	- 811,415
Total Revenues	191,608,397	191,608,397	703,622,615
Estimated Expenses:			
Hospital and Medical (w/o Mental Health) Capitated Physician Services	_	-	_
Fee-for Service Physician Services	26,624,300	26,624,300	115,415,366
Inpatient Hospital Services Outpatient Hospital Services	30,191,065 15,304,644	30,191,065 15,304,644	123,075,182 64,066,457
Emergency Room Services	8,949,082	8,949,082	37,201,148
Dental Services Vision Services	- 712.015	- 712.015	- 2 422 096
Pharmacy Services	713,915 -	713,915 -	2,432,086
Home Health Services	853,064	853,064	3,159,021
Chiropractic Services Radiology Services	- 2,017,797	- 2,017,797	- 8,988,471
Laboratory Services	2,582,849	2,582,849	9,046,346
Durable Medical Equipment Services Transportation Services	1,899,842 753,870	1,899,842 753,870	8,912,525 4,240,418
Outside Referrals	-	-	4,240,410
Medical Incentive Pool and Withhold Adj	-	-	-
Occupancy, Depreciation and Amortization  Nursing Facility Care	23,903,845	- 23,903,845	97,007,868
HCBS Services	7,959,283	7,959,283	32,922,953
Other Medical and Hospital Services - Write-Ins	11,943,214	11,943,214 133,696,771	27,152,451
Subtotal Medical and Hospital	133,696,771	133,090,771	533,620,292
Mental Health and Substance Abuse Services			
Inpatient Psychiatric Facility Services Inpatient Substance Abuse Treatment and Detox	2,770,965 373,828	2,770,965 373,828	9,512,858 1,483,522
Outpatient Mental Health Services	6,993,387	6,993,387	18,276,475
Outpatient Substance Abuse Treatment and Detox	447,895	447,895	1,160,723
Housing/Residential Treatment Specialized Crisis Services	1,645,115 51,743	1,645,115 51,743	4,221,759 68,354
Psychiatric Rehab and Support Services	3,184,424	3,184,424	9,155,608
Case Management Forensics	690,219	690,219	2,716,301
Other Judicial	-	-	-
Pharmacy	-	-	-
Lab Services Transportation	- 55,319	- 55,319	99,891
Medical Incentive Pool and Withhold Adjustments	· <del>-</del>	-	· -
Occupancy, Depreciation and Amortization Other Mental Health and Substance Abuse Services	- 221,295	- 221,295	- 688,642
PCP and Specialist Servcies	-	-	-
Other Mental Health Services - Write-Ins Subtotal MH&SAS	902,842 17,337,032	902,842	4,000,990 51,385,123
Subtotal Hospital, Medical, MH&SAS, CHOICES	151,033,803	151,033,803	585,005,415
LESS:			
Net Reinsurance Recoveries Incurred	-	-	-
Copayments	-	-	-
Subrogation and Corrdination of Benefits Subtotal Reinsurance, Copay, Subrogation			<del></del>
Total Hospital, Medical, MHS&S	151,033,803	151,033,803	585,005,415
Administation: Compensation	_	_	_
Direct and Allocated Admin expenses	-	-	-
Marketing	-	-	-
Interest Expense Premium Tax Expense	- 16,412,141	- 16,412,141	50,000,960
Occupancy, Depreciation, and Amortization	-	-	-
Insurer Fee Other Administration - Write-Ins	11,497,800 21,544,446	11,497,800 21,544,446	- 77,555,325
Fines and Penalties - Other Write-Ins	52,800	52,800	158,567
Total Administration Expenses Total Expenses	<u>49,507,187</u> 200,540,990	49,507,187 200,540,990	127,714,852 712,720,267
Total Expenses	200,040,030	200,040,000	112,120,201
Extraordinary Item	- 2 538,694	-	- (2.404.470)
Provision for Income Tax  Net Income (Loss)	(9,471,286)	538,694 (9,471,286)	(3,184,178) (5,913,474)
Write-Ins for Other Revenues:			
Total Other Revenues	-		
Write-Ins for Other Medical and Hospital:			
Other Miscellaneous	10,846,758	10,846,758	27,047,292
Other Capitated Services Total Other Medical and Hospital	1,096,456 11,943,214	1,096,456 11,943,214	105,158 27,152,451
	,,,,,,,,,,,,,,,,,,,,,,,,,,,,,,,,,,,,,,,	,,	, - ,
Detail of Other MH and SAS: Other Miscellaneous	<u>-</u>	-	4,000,990
Total Other MH and SAS			4,000,990
Write-Ins for Other Administration:	<u></u>	<u></u>	<u></u>
Administrative Services Fee	15,932,466	15,932,466	59,939,151
Behaviorial Healthcare Services	1,635,508	1,635,508	6,146,275
Spectera Administration Fees Other Miscellaneous	- 3,976,473	- 3,976,473	- 11,469,900
Total Other Administration	21,544,446	21,544,446	77,555,325

## UnitedHealthcare Community Plan - West Tennessee Report 2A - TennCare Income Statement West Tennessee CRA 2.30.14.3.3 and 2.30.14.3.4

West Tennessee CRA 2.30.14.3.3 and 2.30.14.3.4	Current Qtr YTD	VTD Total and	Dalan Vannas of
	Total as of 03/31/2018	YTD Total as of 03/31/2018	Prior Year as of 12/31/2017
Member Months Revenues:	381,127	381,127	1,555,953
TennCare Capitation Other Revenue - ECF Administration Revenue	135,650,289 <b>2</b> 386,549	135,650,289 386,549	540,222,752
Other Revenue - Estimated TennCare Health Insurer Reimbursement Fee	2,957,847	2,957,847	666,877
Total Revenues	138,994,686	138,994,686	540,889,628
Estimated Expenses:	-		
Hospital and Medical (w/o Mental Health) Capitated Physician Services	-	-	-
Fee-for Service Physician Services Inpatient Hospital Services	16,567,051	16,567,051 20,562,857	70,750,689
Outpatient Hospital Services	20,562,857 10,608,740	10,608,740	79,861,712 46,841,658
Emergency Room Services Dental Services	6,759,904	6,759,904	27,806,216
Vision Services	690,660	690,660	2,506,179
Pharmacy Services Home Health Services	- 685,662	- 685,662	- 2,140,787
Chiropractic Services	· -	-	-
Radiology Services Laboratory Services	988,201 1,582,911	988,201 1,582,911	4,642,747 6,041,899
Durable Medical Equipment Services	1,478,885	1,478,885	6,859,280
Transportation Services Outside Referrals	794,693	794,693 -	4,624,573 -
Medical Incentive Pool and Withhold Adj	-	-	-
Occupancy, Depreciation and Amortization  Nursing Facility Care	22,074,733	- 22,074,733	- 87,824,910
HCBS Services	8,323,934	8,323,934	34,569,173
Other Medical and Hospital Services - Write-Ins Subtotal Medical and Hospital	10,103,708 101,221,939	10,103,708	20,122,547
Mental Health and Substance Abuse Services	<u> </u>		
Inpatient Psychiatric Facility Services	- 3,612,297	3,612,297	10,819,379
Inpatient Substance Abuse Treatment and Detox	129,480	129,480	528,723
Outpatient Mental Health Services Outpatient Substance Abuse Treatment and Detox	2,102,213 174,774	2,102,213 174,774	5,561,357 465,630
Housing/Residential Treatment	914,717	914,717	3,777,379
Specialized Crisis Services Psychiatric Rehab and Support Services	21,772 2,162,430	21,772 2,162,430	36,888 7,326,211
Case Management Forensics	610,522	610,522	2,819,852
Other Judicial	- -	-	-
Pharmacy Lab Services	<u>-</u>	-	-
Transportation	35,613	35,613	108,274
Medical Incentive Pool and Withhold Adjustments Occupancy, Depreciation and Amortization	-	-	-
Other Mental Health and Substance Abuse Services	90,477	90,477	298,392
PCP and Specialist Servcies Other Mental Health Services - Write-Ins	- 384,043	- 384,043	- 2,426,998
Subtotal MH&SAS	10,238,338	10,238,338	34,169,083
Subtotal Hospital, Medical, MH&SAS, CHOICES	111,460,277	111,460,277	428,761,455
LESS: Net Reinsurance Recoveries Incurred	-		
Copayments	-	-	-
Subrogation and Corrdination of Benefits Subtotal Reinsurance, Copay, Subrogation	<del></del> _	<u> </u>	
Total Hospital, Medical, MHS&S	111,460,277	111,460,277	428,761,455
Administation: Compensation	-	_	_
Direct and Allocated Admin expenses	-	-	-
Marketing Interest Expense	- -	-	-
Premium Tax Expense	10,945,428	10,945,428	36,860,062
Occupancy, Depreciation, and Amortization Insurer Fee	- 8,099,184	- 8,099,184	-
Other Administration - Write-Ins	15,485,716	15,485,716	59,470,362
Fines and Penalties - Other Write-Ins Total Administration Expenses	500 34,530,829	34,530,829	(261,856) 96,068,568
Total Expenses	145,991,105	145,991,105	524,830,023
Extraordinary Item	-	-	-
Provision for Income Tax	2 231,581	231,581 (7,228,000)	5,620,862
Net Income (Loss)	(7,228,000)	(7,228,000)	10,438,744
Write-Ins for Other Revenues:	<u> </u>		
Total Other Revenues	<del>-</del>	-	-
Write-Ins for Other Medical and Hospital:	0.050.004	0.050.004	20.044.400
Other Miscellaneous Other Capitated Services	9,652,834 450,874	9,652,834 450,874	20,044,499 78,048
Total Other Medical and Hospital	10,103,708	10,103,708	20,122,547
Detail of Other MH and SAS:	-		
Other Miscellaneous Total Other MH and SAS	<del>-</del>	<del>-</del>	2,426,998 2,426,998
	-		_,,
Write-Ins for Other Administration: Administrative Services Fee	- 11,429,617	11,429,617	47,009,083
Behaviorial Healthcare Services Spectera Administration Fees	1,139,917	1,139,917	4,428,553
Other Miscellaneous	2,916,183	2,916,183	8,032,726
Total Other Administration	15,485,716	15,485,716	59,470,362



Carrier:

UnitedHealthcare Plan of the River Valley, Inc.

Date:

April 13, 2018

Valuation Date:

March 2018

Subject:

Tenncare Claim Reserve Estimate (IBNR) as of March 2018 - Risk Business - Eastern

Tennessee - Long Term Care

I, Jonathan Rasmussen, am Director of Actuarial Services for United HealthCare Community and State. I am a member of the American Academy of Actuaries and am qualified to render the actuarial opinion contained herein.

In my opinion, the claim reserve estimate (IBNR) of \$15,538,985 provides good and sufficient provision for all unpaid claim liabilities and was computed in accordance with currently accepted actuarial standards.

Note that, as of March 2018, this block of business had approximately 3,800 members.

Jonathan Rasmussen, FSA, MAAA

Director of Actuarial Services

United HealthCare Community and State

9800 Health Care Lane,

Minnetonka, MN 55343

(952) 931-6408



Carrier:

UnitedHealthcare Plan of the River Valley, Inc.

Date:

April 13, 2018

Valuation Date:

March 2018

Subject:

Tenncare Claim Reserve Estimate (IBNR) as of March 2018 – Risk Business – Eastern

Tennessee - Excluding Long Term Care

I, Jonathan Rasmussen, am Director of Actuarial Services for United HealthCare Community and State. I am a member of the American Academy of Actuaries and am qualified to render the actuarial opinion contained herein.

In my opinion, the claim reserve estimate (IBNR) of \$38,749,723 provides good and sufficient provision for all unpaid claim liabilities and was computed in accordance with currently accepted actuarial standards.

Note that, as of March 2018, this block of business had approximately 148,400 members.

Jonathan Rasmussen, FSA, MAAA

Director of Actuarial Services

United HealthCare Community and State

9800 Health Care Lane,

Minnetonka, MN 55343

(952) 931-6408



Carrier:

UnitedHealthcare Plan of the River Valley, Inc.

Date:

April 13, 2018

Valuation Date:

March 2018

Subject:

Tenncare Claim Reserve Estimate (IBNR) as of March 2018 - Risk Business - Middle

Tennessee - Long Term Care

I, Jonathan Rasmussen, am Director of Actuarial Services for United HealthCare Community and State. I am a member of the American Academy of Actuaries and am qualified to render the actuarial opinion contained herein.

In my opinion, the claim reserve estimate (IBNR) of \$13,373,105 provides good and sufficient provision for all unpaid claim liabilities and was computed in accordance with currently accepted actuarial standards.

Note that, as of March 2018, this block of business had approximately 3,400 members.

Jonathan Rasmussen, FSA, MAAA

Director of Actuarial Services

United HealthCare Community and State

9800 Health Care Lane,

Minnetonka, MN 55343

(952) 931-6408



Carrier:

UnitedHealthcare Plan of the River Valley, Inc.

Date:

April 13, 2018

Valuation Date:

March 2018

Subject:

Tenncare Claim Reserve Estimate (IBNR) as of March 2018 – Risk Business – Middle

Tennessee – Excluding Long Term Care

I, Jonathan Rasmussen, am Director of Actuarial Services for United HealthCare Community and State. I am a member of the American Academy of Actuaries and am qualified to render the actuarial opinion contained herein.

In my opinion, the claim reserve estimate (IBNR) of \$46,818,163 provides good and sufficient provision for all unpaid claim liabilities and was computed in accordance with currently accepted actuarial standards.

Note that, as of March 2018, this block of business had approximately 161,900 members.

Jonathan Rasmussen, FSA, MAAA

Director of Actuarial Services

United HealthCare Community and State

9800 Health Care Lane,

Minnetonka, MN 55343

(952) 931-6408



Carrier:

UnitedHealthcare Plan of the River Valley, Inc.

Date:

April 13, 2018

Valuation Date:

March 2018

Subject:

Tenncare Claim Reserve Estimate (IBNR) as of March 2018 – Risk Business – Western

Tennessee - Long Term Care

l, Jonathan Rasmussen, am Director of Actuarial Services for United HealthCare Community and State. I am a member of the American Academy of Actuaries and am qualified to render the actuarial opinion contained herein.

In my opinion, the claim reserve estimate (IBNR) of \$12,956,251 provides good and sufficient provision for all unpaid claim liabilities and was computed in accordance with currently accepted actuarial standards.

Note that, as of March 2018, this block of business had approximately 3,100 members.

Jonathan Rasmussen, FSA, MAAA

Director of Actuarial Services

United HealthCare Community and State

9800 Health Care Lane,

Minnetonka, MN 55343

(952) 931-6408



Carrier:

UnitedHealthcare Plan of the River Valley, Inc.

Date:

April 13, 2018

Valuation Date:

March 2018

Subject:

Tenncare Claim Reserve Estimate (IBNR) as of March 2018 – Risk Business – Western

Tennessee – Excluding Long Term Care

I, Jonathan Rasmussen, am Director of Actuarial Services for United HealthCare Community and State. I am a member of the American Academy of Actuaries and am qualified to render the actuarial opinion contained herein.

In my opinion, the claim reserve estimate (IBNR) of \$33,701,382 provides good and sufficient provision for all unpaid claim liabilities and was computed in accordance with currently accepted actuarial standards.

Note that, as of March 2018, this block of business had approximately 120,100 members.

Jonathan Rasmussen, FSA, MAAA

Director of Actuarial Services

United HealthCare Community and State

9800 Health Care Lane,

Minnetonka, MN 55343

(952) 931-6408



April 13, 2018

#### STATEMENT OF ACTUARIAL OPINION

Statutory Quarterly Statement of United Healthcare Plan of the River Valley, Inc.

Medicaid Risk Business in Eastern Tennessee, Long Term Care

As of and for the Period Ended March 31, 2018

I, Jonathan Rasmussen, am a Member of the American Academy of Actuaries (Academy) and Director of Actuarial Services for United Healthcare Plan of the River Valley, Inc.'s Medicaid plans. I meet the Academy qualification standards for rendering this statement of actuarial opinion.

This statement is for United Healthcare Plan of the River Valley, Inc.'s Medicaid Long Term Care risk business in Eastern Tennessee, which had approximately 3,800 members in March 2018. This business became effective August 1, 2010.

I have examined the actuarial assumptions and methods used in determining the loss reserves listed below, as prepared for filing with regulatory officials as of March 31, 2018.

I have determined that the appropriate level for claims liability for this block of business is \$15,538,985.

Note that in the annual statement, both Medicaid and non-Medicaid businesses are combined.

My examination included such review of the actuarial assumptions and actuarial methods and of the underlying basic liability records and such tests of the actuarial calculations as I considered necessary.

In my opinion the amounts carried in the balance sheet on account of the actuarial items identified above:

- a) Are computed in accordance with presently accepted actuarial standards consistently applied and are fairly stated in accordance with sound actuarial principles;
- b) Are based on actuarial assumptions which are in accordance with or stronger than those called for in related contract provisions and are appropriate for the purpose for which the statement was prepared;
- c) Meet the requirements of the laws of the State of Tennessee;

- d) Make good and sufficient provision for all unpaid claims and other actuarial liabilities of the organization guaranteed under the terms of its contracts and agreements;
- e) Are computed on the basis of actuarial assumptions and methods consistent in all material respects with those used in computing the corresponding items in the annual statement of the preceding year-end; and
- f) Include provision, in the aggregate, for all actuarial reserves and related statement items which ought to be established.

The actuarial methods, considerations and analyses used in forming my opinion conform to the appropriate Standards of Practice as promulgated from time to time by the Actuarial Standards Board, whose standards form the basis of this statement of opinion.

This statement has been prepared for inclusion with United Healthcare Plan of the River Valley, Inc.'s statutory quarterly statement for filing with regulatory authorities of the State of Tennessee and is intended for no other purpose.

April 13, 2018

Jonathan Rasmussen, FSA, MAAA

Director of Actuarial Services

United HealthCare Community and State

9800 Health Care Lane,

Minnetonka, MN 55343

(952) 931-6408



April 13, 2018

#### STATEMENT OF ACTUARIAL OPINION

Statutory Quarterly Statement of United Healthcare Plan of the River Valley, Inc.

Medicaid Risk Business in Eastern Tennessee, Excluding Long Term Care

As of and for the Period Ended March 31, 2018

l, Jonathan Rasmussen, am a Member of the American Academy of Actuaries (Academy) and Director of Actuarial Services for United Healthcare Plan of the River Valley, Inc.'s Medicaid plans. I meet the Academy qualification standards for rendering this statement of actuarial opinion.

This statement is for United Healthcare Plan of the River Valley, Inc.'s Medicaid risk business in Eastern Tennessee, which had approximately 148,400 members in March 2018. This business became effective July 1, 2009.

I have examined the actuarial assumptions and methods used in determining the loss reserves listed below, as prepared for filing with regulatory officials as of March 31, 2018.

I have determined that the appropriate level for claims liability for this block of business is \$38,749,723.

Note that in the annual statement, both Medicaid and non-Medicaid businesses are combined.

My examination included such review of the actuarial assumptions and actuarial methods and of the underlying basic liability records and such tests of the actuarial calculations as I considered necessary.

In my opinion the amounts carried in the balance sheet on account of the actuarial items identified above:

- a) Are computed in accordance with presently accepted actuarial standards consistently applied and are fairly stated in accordance with sound actuarial principles;
- b) Are based on actuarial assumptions which are in accordance with or stronger than those called for in related contract provisions and are appropriate for the purpose for which the statement was prepared;
- c) Meet the requirements of the laws of the State of Tennessee;
- d) Make good and sufficient provision for all unpaid claims and other actuarial liabilities of the organization guaranteed under the terms of its contracts and agreements;

- e) Are computed on the basis of actuarial assumptions and methods consistent in all material respects with those used in computing the corresponding items in the annual statement of the preceding year-end; and
- f) Include provision, in the aggregate, for all actuarial reserves and related statement items which ought to be established.

The actuarial methods, considerations and analyses used in forming my opinion conform to the appropriate Standards of Practice as promulgated from time to time by the Actuarial Standards Board, whose standards form the basis of this statement of opinion.

This statement has been prepared for inclusion with United Healthcare Plan of the River Valley, Inc.'s statutory quarterly statement for filing with regulatory authorities of the State of Tennessee and is intended for no other purpose.

April 13, 2018

Jonathan Rasmussen, FSA, MAAA

Director of Actuarial Services

United HealthCare Community and State

9800 Health Care Lane.

Minnetonka, MN 55343

(952) 931-6408



April 13, 2018

#### STATEMENT OF ACTUARIAL OPINION

Statutory Quarterly Statement of United Healthcare Plan of the River Valley, Inc.

Medicaid Risk Business in Middle Tennessee, Long Term Care

As of and for the Period Ended March 31, 2018

I, Jonathan Rasmussen, am a Member of the American Academy of Actuaries (Academy) and Director of Actuarial Services for United Healthcare Plan of the River Valley, Inc.'s Medicaid plans. I meet the Academy qualification standards for rendering this statement of actuarial opinion.

This statement is for United Healthcare Plan of the River Valley, Inc.'s Medicaid Long Term Care risk business in Middle Tennessee, which had approximately 3,400 members in March 2018. This business became effective March 1, 2010.

I have examined the actuarial assumptions and methods used in determining the loss reserves listed below, as prepared for filing with regulatory officials as of March 31, 2018.

I have determined that the appropriate level for claims liability for this block of business is \$13,373,105.

Note that in the annual statement, both Medicaid and non-Medicaid businesses are combined.

My examination included such review of the actuarial assumptions and actuarial methods and of the underlying basic liability records and such tests of the actuarial calculations as I considered necessary.

In my opinion the amounts carried in the balance sheet on account of the actuarial items identified above:

- a) Are computed in accordance with presently accepted actuarial standards consistently applied and are fairly stated in accordance with sound actuarial principles;
- b) Are based on actuarial assumptions which are in accordance with or stronger than those called for in related contract provisions and are appropriate for the purpose for which the statement was prepared;
- c) Meet the requirements of the laws of the State of Tennessee;
- d) Make good and sufficient provision for all unpaid claims and other actuarial liabilities of the organization guaranteed under the terms of its contracts and agreements;

- e) Are computed on the basis of actuarial assumptions and methods consistent in all material respects with those used in computing the corresponding items in the annual statement of the preceding year-end; and
- f) Include provision, in the aggregate, for all actuarial reserves and related statement items which ought to be established.

The actuarial methods, considerations and analyses used in forming my opinion conform to the appropriate Standards of Practice as promulgated from time to time by the Actuarial Standards Board, whose standards form the basis of this statement of opinion.

This statement has been prepared for inclusion with United Healthcare Plan of the River Valley, Inc.'s statutory quarterly statement for filing with regulatory authorities of the State of Tennessee and is intended for no other purpose.

April 13, 2018

Jonathan Rasmussen, FSA, MAAA

**Director of Actuarial Services** 

United HealthCare Community and State

9800 Health Care Lane,

Minnetonka, MN 55343

(952) 931-6408



April 13, 2018

### STATEMENT OF ACTUARIAL OPINION

Statutory Quarterly Statement of United Healthcare Plan of the River Valley, Inc.

Medicaid Risk Business in Middle Tennessee, Excluding Long Term Care

As of and for the Period Ended March 31, 2018

I, Jonathan Rasmussen, am a Member of the American Academy of Actuaries (Academy) and Director of Actuarial Services for United Healthcare Plan of the River Valley, Inc.'s Medicaid plans. I meet the Academy qualification standards for rendering this statement of actuarial opinion.

This statement is for United Healthcare Plan of the River Valley, Inc.'s Medicaid risk business in Middle Tennessee, which had approximately 161,900 members in March 2018. This business became effective April 1, 2007.

I have examined the actuarial assumptions and methods used in determining the loss reserves listed below, as prepared for filing with regulatory officials as of March 31, 2018.

I have determined that the appropriate level for claims liability for this block of business is \$46,818,163.

Note that in the annual statement, both Medicaid and non-Medicaid businesses are combined.

My examination included such review of the actuarial assumptions and actuarial methods and of the underlying basic liability records and such tests of the actuarial calculations as I considered necessary.

In my opinion the amounts carried in the balance sheet on account of the actuarial items identified above:

- a) Are computed in accordance with presently accepted actuarial standards consistently applied and are fairly stated in accordance with sound actuarial principles;
- b) Are based on actuarial assumptions which are in accordance with or stronger than those called for in related contract provisions and are appropriate for the purpose for which the statement was prepared;
- c) Meet the requirements of the laws of the State of Tennessee;
- d) Make good and sufficient provision for all unpaid claims and other actuarial liabilities of the organization guaranteed under the terms of its contracts and agreements;

- e) Are computed on the basis of actuarial assumptions and methods consistent in all material respects with those used in computing the corresponding items in the annual statement of the preceding year-end; and
- f) Include provision, in the aggregate, for all actuarial reserves and related statement items which ought to be established.

The actuarial methods, considerations and analyses used in forming my opinion conform to the appropriate Standards of Practice as promulgated from time to time by the Actuarial Standards Board, whose standards form the basis of this statement of opinion.

This statement has been prepared for inclusion with United Healthcare Plan of the River Valley, Inc.'s statutory quarterly statement for filing with regulatory authorities of the State of Tennessee and is intended for no other purpose.

April 13, 2018

Jonathan Rasmussen, FSA, MAAA

Director of Actuarial Services

United HealthCare Community and State

9800 Health Care Lane,

Minnetonka, MN 55343

(952) 931-6408



April 13, 2018

#### STATEMENT OF ACTUARIAL OPINION

Statutory Quarterly Statement of United Healthcare Plan of the River Valley, Inc.

Medicaid Risk Business in Western Tennessee, Long Term Care

As of and for the Period Ended March 31, 2018

I, Jonathan Rasmussen, am a Member of the American Academy of Actuaries (Academy) and Director of Actuarial Services for United Healthcare Plan of the River Valley, Inc.'s Medicaid plans. I meet the Academy qualification standards for rendering this statement of actuarial opinion.

This statement is for United Healthcare Plan of the River Valley, Inc.'s Medicaid Long Term Care risk business in Western Tennessee, which had approximately 3,100 members in March 2018. This business became effective August 1, 2010.

I have examined the actuarial assumptions and methods used in determining the loss reserves listed below, as prepared for filing with regulatory officials as of March 31, 2018.

I have determined that the appropriate level for claims liability for this block of business is \$12,956,251.

Note that in the annual statement, both Medicaid and non-Medicaid businesses are combined.

My examination included such review of the actuarial assumptions and actuarial methods and of the underlying basic liability records and such tests of the actuarial calculations as I considered necessary.

In my opinion the amounts carried in the balance sheet on account of the actuarial items identified above:

- a) Are computed in accordance with presently accepted actuarial standards consistently applied and are fairly stated in accordance with sound actuarial principles;
- b) Are based on actuarial assumptions which are in accordance with or stronger than those called for in related contract provisions and are appropriate for the purpose for which the statement was prepared;
- c) Meet the requirements of the laws of the State of Tennessee;
- d) Make good and sufficient provision for all unpaid claims and other actuarial liabilities of the organization guaranteed under the terms of its contracts and agreements;

- e) Are computed on the basis of actuarial assumptions and methods consistent in all material respects
  with those used in computing the corresponding items in the annual statement of the preceding yearend; and
- f) Include provision, in the aggregate, for all actuarial reserves and related statement items which ought to be established.

The actuarial methods, considerations and analyses used in forming my opinion conform to the appropriate Standards of Practice as promulgated from time to time by the Actuarial Standards Board, whose standards form the basis of this statement of opinion.

This statement has been prepared for inclusion with United Healthcare Plan of the River Valley, Inc.'s statutory quarterly statement for filing with regulatory authorities of the State of Tennessee and is intended for no other purpose.

April 13, 2018

Jonathan Rasmussen, FSA, MAAA

Director of Actuarial Services

United HealthCare Community and State

9800 Health Care Lane,

Minnetonka, MN 55343

(952) 931-6408



April 13, 2018

#### STATEMENT OF ACTUARIAL OPINION

Statutory Quarterly Statement of United Healthcare Plan of the River Valley, Inc.

Medicaid Risk Business in Western Tennessee, Excluding Long Term Care

As of and for the Period Ended March 31, 2018

I, Jonathan Rasmussen, am a Member of the American Academy of Actuaries (Academy) and Director of Actuarial Services for United Healthcare Plan of the River Valley, Inc.'s Medicaid plans. I meet the Academy qualification standards for rendering this statement of actuarial opinion.

This statement is for United Healthcare Plan of the River Valley, Inc.'s Medicaid risk business in Western Tennessee, which had approximately 120,100 members in March 2018. This business became effective March 1, 2008.

I have examined the actuarial assumptions and methods used in determining the loss reserves listed below, as prepared for filing with regulatory officials as of March 31, 2018.

I have determined that the appropriate level for claims liability for this block of business is \$33,701,382.

Note that in the annual statement, both Medicaid and non-Medicaid businesses are combined.

My examination included such review of the actuarial assumptions and actuarial methods and of the underlying basic liability records and such tests of the actuarial calculations as I considered necessary.

In my opinion the amounts carried in the balance sheet on account of the actuarial items identified above:

- a) Are computed in accordance with presently accepted actuarial standards consistently applied and are fairly stated in accordance with sound actuarial principles;
- b) Are based on actuarial assumptions which are in accordance with or stronger than those called for in related contract provisions and are appropriate for the purpose for which the statement was prepared;
- c) Meet the requirements of the laws of the State of Tennessee;
- d) Make good and sufficient provision for all unpaid claims and other actuarial liabilities of the organization guaranteed under the terms of its contracts and agreements;

- e) Are computed on the basis of actuarial assumptions and methods consistent in all material respects with those used in computing the corresponding items in the annual statement of the preceding year-end; and
- f) Include provision, in the aggregate, for all actuarial reserves and related statement items which ought to be established.

The actuarial methods, considerations and analyses used in forming my opinion conform to the appropriate Standards of Practice as promulgated from time to time by the Actuarial Standards Board, whose standards form the basis of this statement of opinion.

This statement has been prepared for inclusion with United Healthcare Plan of the River Valley, Inc.'s statutory quarterly statement for filing with regulatory authorities of the State of Tennessee and is intended for no other purpose.

April 13, 2018

Jonathan Rasmussen, FSA, MAAA

Director of Actuarial Services

United HealthCare Community and State

9800 Health Care Lane,

Minnetonka, MN 55343

(952) 931-6408

## STATEMENT AS OF MARCH 31, 2018 OF UNITEDHEALTHCARE PLAN OF THE RIVER VALLEY, INC.

## EXHIBIT OF PREMIUMS, ENROLLMENT AND UTILIZATION

Tennessee	1	•	hensive	4	5	6	7	8	9	10
	1	(Hospital	s (viedical)							
		2	3							
				Medicare	Vision	Dental	Federal Employees			•
	Total	Individual	Group	Supplement	Only	Only	Health Benefit Plan	Medicare	Medicaid	Other
Total Members at end of:										
1. Prior Year	504,486	1	462					51,581	452,443	
2. First Quarter	495,765		348				1	54,792	440,625	
3. Second Quarter										
4. Third Quarter										
5. Current Year										
6. Current Year Member Months	1,520,229		1,035					161,980	1,357,214	
Total Member Ambulatory Encounters for Year:										
7. Physician	1,528,824		734					410,775	1,117,315	
8. Non-Physician	965,966		58					186,302	779,606	
9. Total	2,494,790		792					597,077	1,896,921	
10. Hospital Patient Days Incurred	931,984		43					53,631	878,310	
11. Number of Inpatient Admissions	62,711		4					7,198	55,509	
12. Health Premiums Written	725,940,115		464,733					215,603,892	509,871,490	
13. Life Premiums Direct	<b>→</b>					=				
14. Property/Casualty Premiums Written	140		(w)					-	-	
15. Health Premiums Earned	726,410,591		464,733		-			216,074,146	509,871,712	
16. Property/Casualty Premiums Earned	40							-	ž l	
17. Amount Paid for Provision of Health Care Services	598,493,471		231,957					178,569,897	419,691,617	
18. Amount Incurred for Provision of Health Care Servicies	570,122,078		(6,003)					166,860,271	403,267,810	

## STATEMENT AS OF MARCH 31, 2018 FOR UNITEDHEALTHCARE PLAN OF THE RIVER VALLEY, INC.

## **EXHIBIT 2 - ACCIDENT AND HEALTH PREMIUMS DUE AND UNPAID**

Individually list all debtors with account balances the greater of 10% of gross Premiums Receivable or \$10,000.

Name of Debtor	1-30 Days	31-60 Days	61-90 Days	Over 90 Days	Non Admitted	Admitted
Total Individuals	-	-	-	-	-	(#F
Group subscribers:	-	-	-	-	: <b>#</b>	-
Federal Employees	1,727,861	205,538	-	1-	-	1,933,399
Group subscriber subtotal	- 1		-	-	(##)	-
Premiums due and unpaid not individually listed	379,281	:E-:	7,830	6,989	7,868	386,232
Total group	2,107,142	205,538	7,830	6,989	7,868	2,319,631
Premiums due and unpaid from Medicare entities	-	-	-	4,564	4,564	-
Premiums due and unpaid from Medicaid entities	16,838,718	18,435,390	18,367,874	146,669,464	iffs:	200,311,446
Accident and health premiums due and unpaid (Page 2, Line 15)	18,945,860	18,640,928	18,375,704	146,681,017	12,432	202,631,077

Note: Special Needs Program activity is reported within Premiums due and unpaid from Medicaid entities.

## STATEMENT AS OF MARCH 31, 2018 OF UNITEDHEALTHCARE PLAN OF THE RIVER VALLEY, INC.

## **Exhibit 3 - Health Care Receivables**

	2	3	4	5	6	7
	1 - 30 Days	31 - 60 Days	61 - 90 Days	Over 90 Days	Nonadmitted	Admitted
OptumRx, Inc.	\$ 37,575,828	\$ 1,216,715	\$ 1,202,262	\$ 2,532,323	\$ 2,589,782	\$ 39,937,346
0199998 Aggregate Pharmaceutical Rebate Receivables						
Not Individually Listed	_ ≅	2	748	-	20	<b>S</b>
0199999 Total Pharmaceutical Rebate Receivables	37,575,828	1,216,715	1,202,262	2,532,323	2,589,782	39,937,346
0299998 Aggregate Claim Overpayment Receivables				<u>,,</u>		
Not Individually Listed	11,736,370	821,874	1,058,583	11,659,962	18,281,938	6,994,851
0299999 Total Claim Overpayment Receivables	11,736,370	821,874	1,058,583	11,659,962	18,281,938	6,994,851
0399998 Aggregate Loans and Advances to Providers				***************************************		***************************************
Not Individually Listed	S AND SAN SHIP HIS SHIP AND SAN	499,432	71	523,846	1,023,349	
0399999 Total Loans and Advances to Providers		499,432	71	523,846	1,023,349	
0499998 Aggregate Capitation Arrangement						
Receivables Not Individually Listed	a a	E		:=:	26	<u> </u>
0499999 Total Capitation Arrangement Receivables	-	-	4	-		-
0599998 Aggregate Risk Sharing Receivables Not				,,,,,,,,,,,,,,,,,,,,,,,,,,,,,,,,,,,,,,,		
Individually Listed	=	-		330,903	330,903	8
0599999 Total Risk Sharing Receivables	-	-	-	330,903	330,903	-
0699998 Aggregate Other Receivables Not Individually						
Listed		; <del>=</del> :			(#)	
0699999 Total Other Receivables	7	\=		: <u>+</u> :		-
0799999 Gross Health Care Receivables	\$ 49,312,198	\$ 2,538,021	\$ 2,260,916	\$ 15,047,034	\$ 22,225,972	\$ 46,932,197

### STATEMENT AS OF MARCH 31, 2018 OF THE UNITEDHEALTHCARE PLAN OF THE RIVER VALLEY, INC.

## **Exhibit 5 - Amounts Due From Parent, Subsidiaries and Affiliates**

							Adm	ittea
	1	2	3	4	5	6	7	8
_	Name of Affiliate	1 - 30 Days	31 -60 Days	61 - 90 Days	Over 90 Days	Nonadmitted	Current	Non-Current
0100001	United HealthCare Services, Inc.	268,874	-	-	-		268,874	
	***************************************							
0199999	Individually listed receivables	268,874				-	268,874	
0299999	Receivables not individually listed							
0399999	Total gross amounts receivable	268,874	-	-	-	-	268,874	***************************************

### STATEMENT AS OF MARCH 31, 2018 OF THE UNITEDHEALTHCARE PLAN OF THE RIVER VALLEY, INC.

## **Exhibit 6 - Amounts Due To Parent, Subsidiaries and Affiliates**

	1	2	3	4	5
3 - 1 <sub>0</sub> (4 1 - 1 - 1	Affiliate	Description	Amount	Current	Non-Current
0100001	United HealthCare Services, Inc.	Intercompany Payables	54,627,351	54,627,351	
0199999	Individually listed payables		54,627,351	54,627,351	
0299999	Payables not individually listed		-	-	
0399999	Total gross payables		54,627,351	54,627,351	

#### United Healthcare C & S - Tennessee Retroactive Revenue Accrual Summary March-18

	SILE S.A	ren i i	712 NO	1215 95	Total	TOTAL ST		livie in a	2 1910		. 1	12 72 7
1DD	Mid 'I	IN - TANF	1 Mid 7	IN-LTC	West '	IN - TANF	West	TN-LTC	East	TN-TANF	East	TN-LTC
IDB	Mbrs	Rev	Mbrs	Rev	Mbrs	Rev	Mbrs	Rev	Mbrs	Rev	Mbrs	Rev
Oct-17	209	127,613,00	2	8,706.69	168	93,209.05	1	7,800.12	207	116,507.01	3	19,469.62
Nov-17	483	276,504.15	5	26,046.36	404	206,368.76	4	23,529.11	474	257,422.76	10	54,776.99
Dec-17	843	460,744.59	17	96,131.79	707	349,226.31	12	68,443.29	823	431,895.74	22	123,606.48
Jan-18	1,374	708,666.03	41	236,496.12	1,141	528,228,75	23	143,766.64	1,289	659,617.22	44	247,305.38
Feb-18	2,437	1,418,188.68	47	325,583,80	1,943	891,432.49	23	180,704.41	2,175	1,207,763.18	48	345,942.28
Mar-18	Di Di	129	27	111	==	- 2	=1	#	22	5+0	:¥:	
Total	5,344	2,991,716.45	112	692,964,76	4,363	2,068,465.36	63	424,243.57	4,969	2,673,205.91	127	791,100.75

Prior Month	5,323	2,757,433.80	103	615,819.21	4,493	2,115,195.94	59	407,501.23	4,839	2,605,639.39	117	680,228.98
Change from Prior Month	21	234,282,65	9	77,145,55	(130)	(46,730.58)	4	16,742.34	130	67,566.52	10	110,871.77

	Pric	or Month	Curr	ent Month	Inc/(De	cr) in Accrual
	Mbre	Revenue	Mbrs	Revenue	Mbrs	Revenue
TANF	14,655	7,478,269.13	14,676	7,733,387.72	21	255,118.59
LTC	279	1,703,549.42	303	1,908,309.08	24	204,759.66
TOTALS	14,934	9,181,818.55	14,978	9,641,696.80	45	459,878.25

Comments

For purposes of switching our booking revenue from the 820 payment file to now what is in current membership, the current month is zeroed out. This is due to timing because membership is now taken in current month as opposed to the 820 payments based on Tenncare's membership counts taken in prior month.

12/31/2016 AR balance by component					Medicald	LTC Accrual for LTC	Medicald (A) Accrual for	(A) Accrual		Medicaid	LTC	
					Accrual for LTC	members not	Future retro	retro				
					members not receiving	receiving services	premium on	premium on				
					services (held in account		55600-03000-	55600-03000-				
	Tenncare Medicald				55600-03000-21297 on	55600-03000-21297	11070	11070				
	withhold	Tenncare LTC withhold			12/31/2017)	on 12/31/2017)	12/31/2017	12/31/2017				
0717	Withhold	Tellicale LTC Withhold			12/0//2017		46,261,775	2,357,985	48,619,760			
STAT reclass from A11027 to A11070 for rate change accrual		796					6,917,952	1,931,578	8,849,530			
Tenncare withhold GL Accrual for future retroactive premium							53,179,727	4,289,563	57,469,289	53,179,727	4,289,563	
GL Accrual for future retroactive premium									1			
GL Accrual for LTC members not receiving LTC services					742,504.11	(13,488,709)			(12,746,205)	742,504	(13,488,709)	
GL balance 12/31/2017	-	1.07			742,504	(13,488,709)	53,179,727	4,289,563	44,723,084	53,922,231	(9,199,146)	
OE BAILANCE 120112011												
								Premium to				
			Current Medicaid				Premium to	record sent				
	Prior Medicaid withhold		withhold on 2017	Current LTC withhold			record sent in	in 820	Total deposits			
	FIIOI Medicald Mithilord											
2018 Cash receipts related to 2017 service dates	paid	Prior LTC withhold paid	service dates	on 2017 service dates			820 remittance		related to 2017	(======================================		(0.484.004)
Jan-18	paid -	N®1	service dates 147,727	on 2017 service dates 18,221			(5,909,078)	(728,854)	(6,471,984)	(5,761,351)	(710,633)	(6,471,984)
	paid - (147,727)	(18,221)	service dates 147,727 1,185,312	on 2017 service dates 18,221 (112,653)			(5,909,078) (47,412,495)	(728,854) 4,506,112	(6,471,984) (41,999,672)	(46,374,909)	4,375,237	(41,999,672)
Jan-18	paid -	N®1	service dates 147,727	on 2017 service dates 18,221 (112,653)			(5,909,078)	(728,854) 4,506,112	(6,471,984)			
Jan-18 Feb-18	paid - (147,727)	(18,221)	service dates 147,727 1,185,312	on 2017 service dates 18,221 (112,653) 23,118			(5,909,078) (47,412,495) (2,532,536)	(728,854) 4,506,112 (924,723)	(6,471,984) (41,999,672)	(46,374,909)	4,375,237	(41,999,672) (4,443,486)
Jan-18	paid - (147,727)	(18,221) 112,653	147,727 1,185,312 63,313	on 2017 service dates 18,221 (112,653) 23,118		5.	(5,909,078) (47,412,495)	(728,854) 4,506,112 (924,723)	(6,471,984) (41,999,672)	(46,374,909)	4,375,237	(41,999,672) (4,443,486)
Jan-18 Feb-18 Mar-18 Apr-18 May-18 Jun-18	paid - (147,727)	(18,221) 112,653	147,727 1,185,312 63,313	on 2017 service dates 18,221 (112,653) 23,118			(5,909,078) (47,412,495) (2,532,536)	(728,854) 4,506,112 (924,723)	(6,471,984) (41,999,672) (4,443,486)	(46,374,909) (3,654,535)	4,375,237	(41,999,672) (4,443,486)
Jan-18 Feb-18 Mar-18 Apr-18 May-18 Jun-18 Jul-18	paid - (147,727)	(18,221) 112,653	service dates 147,727 1,185,312 63,313	on 2017 service dates 18,221 (112,653) 23,118	: :	*	(5,909,078) (47,412,495) (2,532,536)	(728,854) 4,506,112 (924,723)	(6,471,984) (41,999,672) (4,443,486)	(46,374,909) (3,654,535)	4,375,237 (788,952)	(41,999,672) (4,443,486)
Jan-18 Feb-18 Mar-18 Apr-18 May-18 Jun-18 Jul-18 Aug-18	paid - (147,727)	(18,221) 112,653	service dates 147,727 1,185,312 63,313	on 2017 service dates 18,221 (112,653) 23,118	*		(5,909,078) (47,412,495) (2,532,536)	(728,854) 4,506,112 (924,723)	(6,471,984) (41,999,672) (4,443,486)	(46,374,909) (3,654,535)	4,375,237 (788,952)	(41,999,672) (4,443,486)
Jan-18 Feb-18 Mar-18 Apr-18 May-18 Jun-18 Jul-18 Aug-18 Sep-18	paid - (147,727)	(18,221) 112,653	service dates 147,727 1,185,312 63,313	on 2017 service dates 18,221 (112,653) 23,118		*	(5,909,078) (47,412,495) (2,532,536)	(728,854) 4,506,112 (924,723)	(6,471,984) (41,999,672) (4,443,486)	(46,374,909) (3,654,535)	4,375,237 (788,952)	(41,999,672) (4,443,486)
Jan-18 Feb-18 Mar-18 Apr-18 May-18 Jun-18 Jul-18 Aug-18 Sep-18 Oct-18	paid - (147,727)	(18,221) 112,653	service dates 147,727 1,185,312 63,313	on 2017 service dates 18,221 (112,653) 23,118	* *	*	(5,909,078) (47,412,495) (2,532,536)	(728,854) 4,506,112 (924,723)	(6,471,984) (41,999,672) (4,443,486)	(46,374,909) (3,654,535)	4,375,237 (788,952)	(41,999,672) (4,443,486)
Jan-18 Feb-18 Mar-18 Apr-18 May-18 Jul-18 Jul-18 Aug-18 Sep-18 Oct-18 Nov-18	paid - (147,727)	(18,221) 112,653	service dates 147,727 1,185,312 63,313	on 2017 service dates 18,221 (112,653) 23,118	- - - -	*	(5,909,078) (47,412,495) (2,532,536)	(728,854) 4,506,112 (924,723)	(6,471,984) (41,999,672) (4,443,486)	(46,374,909) (3,654,535)	4,375,237 (788,952)	(41,999,672) (4,443,486)
Jan-18 Feb-18 Mar-18 Apr-18 May-18 Jun-18 Jul-18 Aug-18 Sep-18 Oct-18	paid - (147,727)	(18,221) 112,653	service dates 147,727 1,185,312 63,313	on 2017 service dates 18,221 (112,653) 23,118	**************************************	*	(5,909,078) (47,412,495) (2,532,536)	(728,854) 4,506,112 (924,723)	(6,471,984) (41,999,672) (4,443,486)	(46,374,909) (3,654,535)	4,375,237 (788,952)	(41,999,672) (4,443,486)
Jan-18 Feb-18 Mar-18 Apr-18 Apr-18 May-18 Jul-18 Aug-18 Sep-18 Oct-18 Nov-18 Dec-18	paid - (147,727)	(18,221) 112,653	service dates 147,727 1,185,312 63,313	on 2017 service dates 18,221 (112,653) 23,118		*	(5,909,078) (47,412,495) (2,532,536)	(728,854) 4,506,112 (924,723)	(6,471,984) (41,999,672) (4,443,486)	(46,374,909) (3,654,535)	4,375,237 (788,952)	(41,999,672) (4,443,486)
Jan-18 Feb-18 Mar-18 Apr-18 May-18 Jul-18 Jul-18 Aug-18 Sep-18 Oct-18 Nov-18	paid - (147,727)	(18,221) 112,653	service dates 147,727 1,185,312 63,313	on 2017 service dates 18,221 (112,653) 23,118	# ** **	# #	(5,909,078) (47,412,495) (2,532,536)	(728,854) 4,506,112 (924,723)	(6,471,984) (41,999,672) (4,443,486)	(46,374,909) (3,654,535)	4,375,237 (788,952)	(41,999,672) (4,443,486)