QUARTERLY STATEMENT

OF THE

AMERIGROUP Tennessee, Inc.

of

Nashville

in the state of

Tennessee

TO THE

Insurance Department

OF THE STATE OF

Tennessee

FOR THE YEAR ENDED SEPTEMBER 30, 2019

HEALTH



HEALTH QUARTERLY STATEMENT

AS OF SEPTEMBER 30, 2019 OF THE CONDITION AND AFFAIRS OF THE

AMERIGROUP Tennessee, Inc.

Organized under the Law of Tennessee . State of Demicke or Port of Entry . Th. Country of Demicke	NAIC Group Coo	(Current) (Prior)	Code 12941 Employers ID Num	DEI 20-4116391
Licensed as business type: Heyatin Maintenance Organization 1s 18MO Federally Qualified? Yes [] No [X] Morporated Organization O42820008	Organized under the Laws of	Tennessee	, State of Domicile or Port of Entry	TN
Is IMMO Federally Qualified? Yes { No X	Country of Domicile	United State	s of America	
Incorporated/Organized 2 Ceminury Bordevard, Suite 220 (Street and Humber) (City or Town, State, Country and Zip Code) (Also Copporation Lane (Street and Humber) (City or Town, State, Country and Zip Code) (City or Town, State, Country and Zip Code) (Also Code) (Fleephone Number) Mail Address 4425 Copporation Lane (Street and Humber) (City or Town, State, Country and Zip Code) (City or Town, State, Country and	Licensed as business type:	Health Maintena	nce Organization	
Statutory Home Office 22 Century Boulevard, Suite 220 (Sireet and Namber) (City or Town, State, Country and Zip Code) (Sireet and Number) 7757-490-4960 (City or Town, State, Country and Zip Code) (Area Code) (Telephone Number) 7757-490-4960 (City or Town, State, Country and Zip Code) (Sireet and Number) 7757-490-4960 (City or Town, State, Country and Zip Code) (Sireet and Number) 7757-490-4960 (City or Town, State, Country and Zip Code) (City or Town,	Is HMO Federally Qualified? Yes [] No	[X]		
(Street and Number) (City or Town, State, Country and Zep Code) Main Administrative Office 4425 Corporation Lame (City or Town, State, Country and Zep Code) (City or Town, State, Country and Zep Code) (City or Town, State, Country and Zep Code) Mail Address 4425 Corporation Lame (City or Town, State, Country and Zep Code) (City	Incorporated/Organized	04/26/2006	Commenced Business	04/01/2007
Street and Number T57-490-6900 (Area Code) (Telephone Number)	Statutory Home Office 22			
Main Address (City or Town, State, Country and 2go Code) (reveal Code) (Telephone Number) Mail Address (Street and Number or P.O. Box) (City or Town, State, Country and Zip Code) Pirmary Location of Books and Records (Street and Number) Virginia Beach, VA, US 23462 (City or Town, State, Country and Zip Code) (Name) (Area Code) (Telephone Number) (Name) (Area Code) (Telephone Number) (Rame) (Area Code) (Telephone Number) (City or Town, State, Country and Zip Code) (Rame) (Area Code) (Telephone Number) (City or Town, State, Country and Zip Code) (Rame) (Area Code) (Telephone Number) (Rame) (Area Code) (Telephone Number) (City or Town, State, Country and Zip Code) (Rame) (Area Code) (Telephone Number) (City or Town, State, Country and Zip Code) (Rame) (Area Code) (Telephone Number) (City or Town, State, Country and Zip Code) (Rame) (Area Code) (Telephone Number) (City or Town, State, Country and Zip Code) (Rame) (Area Code) (Telephone Number) (City or Town, State, Country and Zip Code) (Rame) (Area Code) (Telephone Number) (City or Town, State, Country and Zip Code) (Rame) (Area Code) (Telephone Number) (City or Town, State, Country and Zip Code) (Rame) (Area Code) (Telephone Number) (City or Town, State, Country and Zip Code) (Rame) (Area Code) (Telephone Number) (Rame) (Area Code) (Telephone Numbe	Main Administrative Office	4425 Corpo	ration Lane	
Mail Address 4429 Corporation Lane (Street and Number or P.O. Bod) (City or Town, State, Country and Zip Code) Primary Location of Books and Records Virginia Beach, VA, US 23462 (City or Town, State, Country and Zip Code) (City or Town, State	Virginia Beach		·	757-490-6900
(Sireel and Number or P. O. Box) (City or Town, State, Country and Zip Code) Primary Location of Books and Records (Sireel and Number) (City or Town, State, Country and Zip Code) (Rane) (· ·	·	
Primary Location of Books and Records Virginia Beach, VA. US 23462 (City or Town, State, Country and Zip Code) (Name) Statutory Statement Contact Bette Lou Gronseth (Name) (Rame) (Ceac Code) (Telephone Number) 757-518-3638 (Area Code) (Telephone Number) 757-518-56-7622 (FAX Number) OFFICERS OFFICERS OFFICERS OFFICERS OFFICERS OTHER Vincent Edward Scher, Treasurer Vincent Edward Scher, Treasurer DIRECTORS OR TRUSTEES Damiels Rushin Robert Thomas Gamet The efficers of this reporting period, being duly seven, each dispose and say that they are the described officers of and say of that on the reporting period states allowed until for the leave described saxes were the schedule property of the said reporting entity, seven and date from any lears or cleans, thereon, except as herein shaled, and that law statement, together with each each object and on the reporting period states allowed and such that is not condition and affairs of the said reporting entity, seven the described officers of a said reporting entity, and that on the reporting period states allowed and such that the said supporting entity and that on the reporting period states allowed and such that the said sporting entity as a first and that condition and affairs of the said reporting entity as of the reporting period states allowed and first income and deductions thereform for the period ended and that the statement is subject with each ended statement flostpack schedules and expendent and the statement incomes and expendent period ended the said reporting of the sent of the said reporting entities and of the conditions and efficience of the ended state of referred to its a fluid and the statement incomes, except as herein shaled, and that is not a statement flostpack schedules and expendent ended the ended statement. The electronic filing may be requested by vanous regulators in level of in additi				
City or Town, State, Country and Zip Code) (Area Code) (Telephone Number)	(Street	and Number or P.O. Box)	(City or Town	State, Country and Zip Code
Virginia Beach, VA, US 23462 T37-490-6900 (Area Code) (Telephone Number)	Primary Location of Books and Records	-		
Internet Website Address Statutory Statement Contact Bette Lou Gronseth (Ame) Rette Gronseth@amerigroup.com (E-mail Address) OFFICERS Vice President/Assistant Vice President/Vice Vice Vice Vice Vice Vice Vice Vice		h, VA, US 23462		
Statulory Statement Contact Rate Lou Gronseth American Chamber Care Code Crelephone Number	(City or Town, State,	Country and Zip Code)	(Area Coo	de) (Telephone Number)
Mane (Area Code) (Telephone Number) TST-SF-F-742	Internet Website Address	www.amer	igroup.com	
Bettle Gronsethig@amerigroup.com (E-mail Address) (FAX Number) (FAX Number) OFFICERS Vice President/Assistant Vice President/Assistant Secretary Jack Louis Young President/CEO Robert Thomas Garnett Secretary Jack Louis Young President/CEO Robert Thomas Garnett Secretary Kathleen Susan Kiefer	Statutory Statement Contact			
(E-mail Address) OFFICERS OFFICERS Vice President/Assistant Secretary President/CEO Robert Thomas Garnett OTHER Vincent Edward Scher, Treasurer DIRECTORS OR TRUSTEES Daniele Ruskin Find (Rick) Kenneth Noble, Assistant Treasurer DIRECTORS OR TRUSTEES Daniele Ruskin Robert Thomas Garnett Stale of Tennessee SS: Stale of Tennessee SS: Stale of Tennessee SS: The officers of this reporting entity being duly sworn, each depose and say that they are the described officers of said reporting entity, and that on the reporting period stated above, and of its income and deductions thereof, except as herein stated, and that this statement, together with related exhibits, schedules and explanations therein contained, annexed or referred to, is a full and true statement of all the assets and liabilities and of the normal and deductions thereins expressions require differences in reporting entity, and of its income and deductions theredd, and have been completed in accordance with the NAIC Annual Statement instructions and Accounting practices and Procedures manual except to the extent that (1) state line may differ or. (2) that state in accordance with the NAIC Annual Statement instructions and Accounting practices and Procedures manual except to the extent that (1) state line may differ or. (2) that state in accordance with the NAIC Annual Statement and Accounting practices and Procedures manual except to the extent that (1) state line may differ or. (2) that state in accordance with the NAIC Annual Statement instructions and Accounting practices and Procedures manual except to the extent that (1) state line may differ or. (2) that state in accordance with the NAIC Annual Statement and Accounting practices and Procedures manual except to the extent that (1) state line may differ or. (2) that state in accordance with the NAIC Annual Statement and Accounting Practices and Procedures manual except to the extent that (1) state line may be requested by various regulators in lite of or nearther than the reporti	Bette.Gronseth		•	
Chairperson Kristen Louise Metzger Secretary Jack Louis Young President/CEO Robert Thomas Gamett OTHER Vincent Edward Scher, Treasurer Eric (Rick) Kenneth Noble, Assistant Treasurer DIRECTORS OR TRUSTEES Daniele Ruskin Robert Thomas Gamett SS: The officers of this reporting entity being duly swom, each depose and say that they are the described officers of said reporting entity, and that on the reporting period stated above all of the herein described assets were the absolute property of the said reporting entity, free and clear from any liens or claims thereon, except as herein stated, and that fill statement, together with related exhibits, schedules and explanations therein contained, annexed or referred to, is a full and frue statement of all the sected and institute of the entire property of the said reporting entity, and that on the reporting period stated above all of the herein described assets were the absolute property of the said reporting entity, free and clear from any liens or claims thereon, except as herein stated, and that flier statement, together with related exhibits, schedules and explanations therein contained, annexed or referred to, is a full and frue statement of all the sected and foliations and procedures are contained to the extension of the sected and foliations required differences in reporting not related to accounting practices and procedures, according to the best of their information, knowledge and belief respectively. Purthermore, the scope of this statestablion by the described officers also includes the reflection filing with the NAIC, when required, that is a exact copy (except for formatting differences due to electronic filing) of the enclosed statement. The electronic filing with the NAIC, when required, that is a exact copy (except for formatting differences due to electronic filing) of the enclosed statement. The electronic filing with the NAIC, when required, that is a exact copy (except for formatting differences due to electronic filing). If no, I state the a				(FAX Number)
Chairperson Kristen Louise Metzger Secretary Secretary Kathleen Susan Kiefer OTHER Vincent Edward Scher, Treasurer Eric (Rick) Kenneth Noble, Assistant Treasurer DIRECTORS OR TRUSTEES Daniele Ruskin Robert Thomas Garnett State of Tennessee Nashville SS: The officers of this reporting entity being duly swom, each depose and say that they are the described officers of said reporting entity, and that on the reporting period stated above all of the herein described assets were the absolute property of the said reporting entity, free and clear from any liens or claims thereon, except as herein stated, and that the statement, together with related exhibits, schedules and explanations therein contained, annexed or referred to, is a full and true statement of all the assets and isabilities and of the condition and affairs of the said reporting entity as of the reporting period stated above, and of its income and deductions therein for the period ended, and have been completed in accordance with the NAIC Annual Statement instructions and Accounting Practices and Procedures, according to the best of their information. knowledge and belief in accordance with the NAIC Annual Statement instructions and accounting practices and procedures, according to the best of their information. knowledge and belief in accordance with the NAIC Annual Statement instructions and scenetial consequence of the state and explanation of the period ended, and have been completed respectively. Furthermore, the scope of this attentisation by the described officers also includes the related consequent of the related and explanation of the period ended and have been completed and accordance with the NAIC Annual Statement instructions and except the extent that '() state law may give required the extent that '() state law may give required the extent that '() state law may give required the extent that '() state law may give required the extent that '() state law may give required the extent that '() state law may give required the extent that		OFFI	CERS	
President/CEO Robert Thomas Gamett OTHER Vincent Edward Scher, Treasurer DIRECTORS OR TRUSTEES Baniele Ruskin Robert Thomas Gamett The officers of this reporting entity being duly swom, each depose and say that they are the described officers of said reporting entity, and that on the reporting period stated above and of six income and declored assets were the absolute property of the said reporting entity, tree and clear from any liens or claims thereon, except as herein stated, and that this statement, together with related exhibits, schedules and explanations therein contained, annexed or referred to, is a full and true statement of all the assets and liabilities and of the cortions and affairs of the said reporting entity here prioring entity as of the reporting period stated above, and of its income and deductions required differences in reporting not related to accounting practices and Procedures manual except to the extent that (1) state law may differ or, (2) that state unaccounting the state of the extent that (1) state law may differ or, (2) that state unaccounting practices and procedures, according to the set of their information knowledge and belief respectively. Furthermore, the scope of this attestation by the described officers also includes the related corresponding electronic filing with the NAIC, when required, that is are exact copy (except for formatting differences in reporting not related to accounting practices and procedures, according to the set of their information knowledge and belief respectively. Furthermore, the scope of this attestation by the described officers also includes the related corresponding electronic filing with the NAIC, when required, that is are exact copy (except for formatting differences in reporting entity and the scope of the accounting practices and procedures, according to the set of their information knowledge and belief respectively. Robert Thomas Carnett Vincent Edward Scher Treasurer Subscribed and swort to before me this As this an original filing?	Chairperson	Kristen Louise Metzger		Jack Louis Young
Vincent Edward Scher, Treasurer Directors or Trustes Directors or Directors				
State of Tennessee Solution of this reporting entity being duly swom, each depose and say that they are the described officers of said reporting entity, and that on the reporting period stated above all of the herein described assets were the absolute property of the said reporting entity, free and clear from any liens or claims thereon, except as herein stated, and that this statement, together with related exhibits, schedules and explanations therein contained, annexed or referred to, is a full and true statement of all the assets and liabilities and of the condition and affairs of the said reporting period stated above, and of its income and deductions therefrom for the period ended, and have been complete in accordance with the NAIC Annual Statement Instructions and Accounting Practices and Procedures manual except to the extent that (1) state law may differ or. (2) that state rules or regulations require differences in reporting not related to accounting practices and procedures manual except to the extent that (1) state law may differ or. (2) that state rules or regulations require differences in reporting not related to accounting practices and procedures manual except to the extent that (1) state law may differ or. (2) that state respectively. Furthermore, the scope of this attestation by the described officers also includes the related corresponding to the best of their information. Knowledge and belief respectively. Furthermore, the scope of this attestation by the described officers also includes the related corresponding lot the best of their information. Knowledge and belief respectively. Furthermore, the scope of this attestation by the described officers also includes the related corresponding to the extent that (1) state law may differ or. (2) that state the extent that (1) state law may differ or. (2) that state the extent that (1) state law may differ or. (2) that state the extent that (1) state law may differ or. (2) that state the extent that (1) state law may differ or. (2) that state the e		ОТІ	HER	
State of Tennessee Solution of Nashville SS: The officers of this reporting entity being duly swom, each depose and say that they are the described officers of said reporting entity, and that on the reporting period stated above all of the herein described assets were the absolute property of the said reporting entity, free and clear from any liens or claims thereon, except as herein stated, and that this statement, together with related exhibits, schedules and explanations therein contained, amexed or regired to, is a full and true statement of all the assets and isbilities and of the condition and affairs of the said reporting period stated above, and of its income and deductions therefrom for the period ended, and have been complete in accordance with the NAIC Annual Statement Instructions and Accounting Practices and Procedures manual except to the extent that: (1) state law may differ or, (2) that state uses the state of the complete of the extent that: (1) state law may differ or, (2) that state uses a conting to the best of their information, knowledge and belief respectively. Furthermore, the scope of this attestation by the described officers also includes the related corresponding electronic filing with the NAIC. when required, that is an exact copy (except for formatting differences due to electronic filing) of the enclosed statement. The electronic filing may be requested by various regulators in lieu of or in addition to the enclosed statement. Subscribed and swom to before me this day of State of the enclosed statement. State the amendment number are period to the enclosed statement and the enclosed statement in the enclosed statement in the enclosed statement in the enclosed statement. The electronic filing may be requested by various regulators in lieu of or in addition to the enclosed statement. State the amendment number are period to the enclosed statement in the	Vincent Edward Scher, Treas	urer Eric (Rick) Kenneth No	oble, Assistant Treasurer	
State of County of Nashville SS: The officers of this reporting entity being duly sworn, each depose and say that they are the described officers of said reporting entity, and that on the reporting period stated above all of the herein described assets were the absolute property of the said reporting entity, free and clear from any lens or claims thereon, except as herein stated, and that this statement, together with related exhibits, schedules and explanations therein contained, annexed or referred to, is a full and true statement of all the assets and liabilities and illumities and all fallies of the said reporting entity as of the reporting period stated above, and of its income and deductions therefrom for the period ended, and have been complete in accordance with the NAIC Annual Statement Instructions and Accounting Practices and Procedures manual except to the extent that (1) state liew may differ or (2) that state unless or regulations require differences in reporting not related to accounting practices and procedures, according to the best of their information, knowledge and belief respectively. Furthermore, the scope of this attestation by the described officers also includes the related corresponding electronic filing with the NAIC. When required, that is an exact copy (except for formating differences due to electronic filing) of the enclosed statement. The electronic filing may be requested by various regulators in lieu of or in addition to the enclosed statement. Robert Thomas Garnett Presides UCEO Treasurer Robert Thomas Garnett Vincent Edward Scher Treasurer 8. Is this an original filing? Yes [x] No [] 1. State the amendment number 2. Date filed 3. Number of pages attached				B 1 17 0
The officers of this reporting entity being duly sworn, each depose and say that they are the described officers of said reporting entity, and that on the reporting period stated above all of the herein described assets were the absolute property of the said reporting entity, free and clear from any liens or claims thereon, except as herein stated, and that this statement, together with related exhibits, schedules and explanations therein contained, annexed or referred to, is a full and true statement of all the assets and liabilities and of the condition and affairs of the said reporting entity as of the reporting period stated above, and of its income and deductions therefrom for the period ended, and have been completed in accordance with the NAIC Annual Statement Instructions and Accounting Practices and Procedures manual except to the extent that: (1) state haw may differ or. (2) that state rules or regulations require differences in reporting not related to accounting practices and procedures, according to the best of their information. Invokedge and belief respectively. Furthermore, the scope of this attestation by the described officers also includes the related corresponding electronic filing with the NAIC. When required, that is are exact copy (except for formatting differences due to electronic filing) of the enclosed statement. The electronic filing may be requested by various regulators in lieu of or in addition to the enclosed statement. Robert Thomas Garnett	Kristen Louise Metzger	Danier	e Ruskin	Robert Thomas Gamett
The officers of this reporting entity being duly sworn, each depose and say that they are the described officers of said reporting entity, and that on the reporting period stated above all of the herein described assets were the absolute property of the said reporting entity, free and clear from any liens or claims thereon, except as herein stated, and that this statement, together with related exhibits, schedules and explanations therein contained, annexed or referred to, is a full and true statement of all the assets and liabilities and of the condition and affairs of the said reporting entity as of the reporting period stated above, and of its income and deductions therefrom for the period ended, and have been completed in accordance with the NAIC Annual Statement Instructions and Accounting Practices and Procedures manual except to the extent that: (1) state law may differ or. (2) that state rules or regulations require differences in reporting not related to accounting practices and procedures, according to the best of their information. Invokedge and belief respectively. Furthermore, the scope of this attestation by the described officers also includes the related corresponding electronic filing with the NAIC. When required, that is are exact copy (except for formatting differences due to electronic filing) of the enclosed statement. The electronic filing may be requested by various regulators in lieu of or in addition to the enclosed statement. Robert Thomas Garnett	State of Tenness	see		
all of the herein described assets were the absolute property of the said reporting entity, free and clear from any liens or claims thereon, except as herein stated, and that this statement, together with related exhibits, schedules and explanations therein contained, annexed or referred to, is a full and true statement of all the assets and liabilities and of the condition and affairs of the said reporting entity as of the reporting period stated above, and of its income and deductions therefrom for the period ended, and have been complete in accordance with the NAIC Annual Statement Instructions and Accounting Practices and Procedures manual except to the extent that: (1) state law may differ or. (2) that state rules or regulations require differences in reporting not related to accounting practices and procedures, according to the best of their information. knowledge and belief respectively. Furthermore, the scope of this attestation by the described officers also includes the related corresponding electronic filing with the NAIC. when required, that is an exact copy (except for formatting differences due to electronic filing) of the encloses statement. The electronic filing may be requested by various regulators in lieu of or in addition to the encloses statement. Robert Thomas Garnett Preside I/CEO Robert Thomas Garnett Preside I/CEO Treasurer Subscribed and sworm to before me this day of Jovenship and the state of the procedure of t		Ile SS:		
	all of the herein described assets were the statement, together with related exhibits, so condition and affairs of the said reporting er in accordance with the NAIC Annual Stater rules or regulations require differences in respectively. Furthermore, the scope of this exact copy (except for formatting difference to the enclosed statement.) Robert Thomas Garnett Preside I/CEO Subscribed and sworn to before me this	e absolute property of the said reporting entity thedules and explanations therein contained, an intity as of the reporting period stated above, an ment Instructions and Accounting Practices an reporting not related to accounting practic is attestation by the described officers also in its due to electronic filing) of the enclosed stated to account the enclosed stated t	ward Scher surer a. Is this an original filing? b. If no, 1. State the amendment num 2. Date filed 3. Number of pages attached	ms thereon, except as herein stated, and that this statement of all the assets and liabilities and of the orm for the period ended, and have been completed dent that: (1) state law may differ or. (2) that state best of their information, knowledge and belief, onic filing with the NAIC, when required, that is an uested by various regulators in lieu of or in addition. Kathleen Susan Neter Secretary Yes [X] No []

ASSETS

			Current Statement Date		4
		1 Acceta	2	Net Admitted Assets	December 31 Prior Year Net
		Assets	Nonadmitted Assets	(Cols. 1 - 2)	Admitted Assets
1.	Bonds	459,475,650	0	459,475,650	442,564,363
2.	Stocks:				
	2.1 Preferred stocks				
	2.2 Common stocks	49,505,052	0	49,505,052	0
3.	Mortgage loans on real estate:				
	3.1 First liens			0	0
	3.2 Other than first liens			0	0
4.	Real estate:				
	4.1 Properties occupied by the company (less \$				
				0	0
	4.2 Properties held for the production of income (less				
	·			0	0
	\$ encumbrances)				
	4.3 Properties held for sale (less \$				
	encumbrances)			0	0
5.	Cash (\$(11,221,325)), cash equivalents				
	(\$2,015,897) and short-term				
	investments (\$	(9.205.428)		(9.205.428)	(4.299.696)
6.	Contract loans (including \$ premium notes)				
7.	Derivatives				0
8.	Other invested assets				0
9.	Receivables for securities				
10.	Securities lending reinvested collateral assets				
11.	Aggregate write-ins for invested assets				
12.	Subtotals, cash and invested assets (Lines 1 to 11)	514,877,599	0	514,877,599	476,702,590
13.	Title plants less \$ charged off (for Title insurers				
	only)			0	0
14.	Investment income due and accrued	4, 164, 415	0	4, 164, 415	4,397,044
15.	Premiums and considerations:				
_	15.1 Uncollected premiums and agents' balances in the course of collection	12 922 724	0	12 922 724	8 174 287
	15.2 Deferred premiums, agents' balances and installments booked but				,,
	deferred and not yet due (including \$				
				0	0
	, ,			0	0
	15.3 Accrued retrospective premiums (\$4,206,655) and				
	contracts subject to redetermination (\$)	4,206,655	0	4,206,655	4,419,187
16.	Reinsurance:				
	16.1 Amounts recoverable from reinsurers			0	0
	16.2 Funds held by or deposited with reinsured companies			0	0
	16.3 Other amounts receivable under reinsurance contracts			0	0
17.	Amounts receivable relating to uninsured plans	12.096.632	0		14,114,772
18.1	Current federal and foreign income tax recoverable and interest thereon		0	5,480,846	0
18.2			291,447	, ,	3,893,329
					0
19.	Guaranty funds receivable or on deposit				
20.	Electronic data processing equipment and software			0	0
21.	Furniture and equipment, including health care delivery assets			_	
	(\$				
22.	Net adjustment in assets and liabilities due to foreign exchange rates			0	0
23.	Receivables from parent, subsidiaries and affiliates			0	0
24.	Health care (\$225,537) and other amounts receivable	4,303,861	4,078,324	225,537	3,767,164
25.	Aggregate write-ins for other than invested assets	208,403	206,589	1,814	0
26.	Total assets excluding Separate Accounts, Segregated Accounts and				
	Protected Cell Accounts (Lines 12 to 25)	563,588,578	6,681,470	556,907,108	515,468,373
27.	From Separate Accounts, Segregated Accounts and Protected Cell				•
	Accounts				0
28.	Total (Lines 26 and 27)	563,588,578	6,681,470	556,907,108	515,468,373
	DETAILS OF WRITE-INS				
1101.					
1102.					
1103.					
1198.	Summary of remaining write-ins for Line 11 from overflow page		0		0
1199.	Totals (Lines 1101 through 1103 plus 1198)(Line 11 above)	0	0	0	0
2501.	Miscellaneous Receivables		1,820	0	0
			,		
2502.	Prepaid Expenses		204,769	0	0
2503.	State Income Tax Receivable			1,814	
2598.	Summary of remaining write-ins for Line 25 from overflow page		0	0	0
2599.	Totals (Lines 2501 through 2503 plus 2598)(Line 25 above)	208,403	206,589	1,814	0

LIABILITIES, CAPITAL AND SURPLUS

	LIADILITIES, CAP	, /	Current Period		Prior Year
		1	2	3	4
		Covered	Uncovered	Total	Total
1.	Claims unpaid (less \$ reinsurance ceded)	165,971,001		165,971,001	131,053,632
2.	Accrued medical incentive pool and bonus amounts	939,842		939,842	2, 101, 103
3.	Unpaid claims adjustment expenses	4,716,592		4,716,592	3,721,450
4.	Aggregate health policy reserves, including the liability of				
	\$ for medical loss ratio rebate per the Public				
	Health Service Act	54,200,925		54,200,925	50,225,688
5.	Aggregate life policy reserves			0	0
6.	Property/casualty unearned premium reserve				0
7.	Aggregate health claim reserves				0
8.	Premiums received in advance				0
9.	General expenses due or accrued				
10.1	Current federal and foreign income tax payable and interest thereon				
10.1	(including \$ on realized gains (losses))			0	501,449
10.0					
	Net deferred tax liability				0
11.	Ceded reinsurance premiums payable				0
12.	Amounts withheld or retained for the account of others				
13.	Remittances and items not allocated	95,961		95,961	1,529
14.	Borrowed money (including \$ current) and				
	interest thereon \$ (including				
	\$ current)			0	0
15.	Amounts due to parent, subsidiaries and affiliates	69,049,806		69,049,806	59,597,030
16.	Derivatives	•		0	0
17.	Payable for securities	,		0	0
18.	Payable for securities lending	15,102,325		15 , 102 , 325	38,437,923
19.	Funds held under reinsurance treaties (with \$				
	authorized reinsurers, \$0 unauthorized				
	reinsurers and \$0 certified reinsurers)			0	0
20.	Reinsurance in unauthorized and certified (\$				
	companies			0	0
21.	Net adjustments in assets and liabilities due to foreign exchange rates				0
22.	Liability for amounts held under uninsured plans				4,936,839
	Aggregate write-ins for other liabilities (including \$	25,526, 107		20,020,107	, , , , , , , , , , , , , , , , ,
23.	, , , , , , , , , , , , , , , , , , ,	4E 02E 204	0	4E 02E 204	25 002 020
	current)		0		
	Total liabilities (Lines 1 to 23)				
25.	Aggregate write-ins for special surplus funds				0
26.	Common capital stock				1,000
27.	Preferred capital stock				
28.	Gross paid in and contributed surplus				110,809,432
29.	Surplus notes				
30.	Aggregate write-ins for other than special surplus funds				0
31.	Unassigned funds (surplus)	XXX	XXX	39,851,111	76,349,287
32.	Less treasury stock, at cost:				
	32.1shares common (value included in Line 26				
	\$	XXX	XXX		
	32.2 shares preferred (value included in Line 27				
	\$)	XXX	XXX		
33.	Total capital and surplus (Lines 25 to 31 minus Line 32)				
34.	Total liabilities, capital and surplus (Lines 24 and 33)	XXX	XXX	556,907,108	515,468,373
0	DETAILS OF WRITE-INS	7001	7001	000,000.,100	0.0,.00,0.0
0001	Accrued Premium Tax	25 001 007		25 001 007	26, 157,061
2301.					
2302.	Other Premium Liability	, ,			7,810,642
2303.	Escheat Liability	· · ·			1,113,344
2398.	Summary of remaining write-ins for Line 23 from overflow page		0		12,882
2399.	Totals (Lines 2301 through 2303 plus 2398)(Line 23 above)	45,035,304	0	45,035,304	35,093,929
2501.	Estimated ACA Health Insurer fee		XXX		0
2502.					
2503.		XXX	XXX		
2598.	Summary of remaining write-ins for Line 25 from overflow page	xxx	XXX	0	0
2599.	Totals (Lines 2501 through 2503 plus 2598)(Line 25 above)	XXX	XXX	20,050,873	0
3001.		XXX	xxx		
3002.					
3003.					
3098.	Summary of remaining write-ins for Line 30 from overflow page				0
3099.	Totals (Lines 3001 through 3003 plus 3098)(Line 30 above)	XXX	XXX	0	0
JUJJ.	Totals (Lines 500 Filmough 5000 plus 5000)(Line 50 80000)	^^^	^^^	U	

STATEMENT OF REVENUE AND EXPENSES

	STATEMENT OF NEV		ent Year Date	Prior Year To Date	Prior Year Ended December 31
		1 Uncovered	2 Total	3 Total	4 Total
1.	Member Months	XXXXX		3,544,841	4,681,607
2.	Net premium income (including \$ non-health		, , , , , , , , , , , , , , , , , , , ,		
	premium income)	XXX	1,286,124,727	1,314,782,024	1,751,003,218
3.	Change in unearned premium reserves and reserve for rate credits				
4.	Fee-for-service (net of \$ medical expenses)	XXX			
5.	Risk revenue	XXX			
6.	Aggregate write-ins for other health care related revenues	XXX	0	0	0
7.	Aggregate write-ins for other non-health revenues	XXX	0	0	0
8.	Total revenues (Lines 2 to 7)	XXX	1,286,312,920	1,293,265,292	1,739,016,055
	Hospital and Medical:				
9.	Hospital/medical benefits				
10.	Other professional services				184,028,258
11.	Outside referrals				
12.	Emergency room and out-of-area				
13.	Prescription drugs				
14.	Aggregate write-ins for other hospital and medical				0
15.	Incentive pool, withhold adjustments and bonus amounts			· · ·	
16.	Subtotal (Lines 9 to 15)	0	1, 136,924,942	1,0/9,414,533	1,442,610,123
47	Less:				
17. 18.	Net reinsurance recoveries			1 070 414 522	1 442 610 122
19.	Non-health claims (net)			1,079,414,555	1,442,010,123
20.	Claims adjustment expenses, including \$				
20.	containment expenses		75 457 581	82 332 906	110 174 375
21.	·				180,093,373
22.	Increase in reserves for life and accident and health contracts				
	(including \$ increase in reserves for life only)				0
23.	Total underwriting deductions (Lines 18 through 22)			1,302,954,942	1,732,877,871
24.	Net underwriting gain or (loss) (Lines 8 minus 23)				
25.	Net investment income earned				
26.	Net realized capital gains (losses) less capital gains tax of				
	\$26,411		185,522	1,231,570	1,465,059
27.	Net investment gains (losses) (Lines 25 plus 26)	0	13,552,710	13,385,802	17,826,676
28.	Net gain or (loss) from agents' or premium balances charged off [(amount				
	recovered \$)				
	(amount charged off \$(4,601))]				
29.	Aggregate write-ins for other income or expenses	0	0	0	0
30.	Net income or (loss) after capital gains tax and before all other federal income taxes (Lines 24 plus 27 plus 28 plus 29)	XXX	(28, 126, 438)	3,693,904	23,961,706
31.	Federal and foreign income taxes incurred				
32.	Net income (loss) (Lines 30 minus 31)	XXX	(22,442,063)	(1,089,578)	14,836,314
	DETAILS OF WRITE-INS				
0601.		XXX			
0602.		XXX			
0603.					
0698.	Summary of remaining write-ins for Line 6 from overflow page			0	0
0699.	Totals (Lines 0601 through 0603 plus 0698)(Line 6 above)	XXX	0	0	0
0701.		XXX			
0702.					
0703.					
0798.	Summary of remaining write-ins for Line 7 from overflow page			0	0
0799.	Totals (Lines 0701 through 0703 plus 0798)(Line 7 above)	XXX	0	0	0
1401.	-				
1402.					
1403					
1498.	Summary of remaining write-ins for Line 14 from overflow page			0	0
1499.	Totals (Lines 1401 through 1403 plus 1498)(Line 14 above)	0		0	0
2901.					
2902.					
2903					
2998.	Summary of remaining write-ins for Line 29 from overflow page			0	0
2999.	Totals (Lines 2901 through 2903 plus 2998)(Line 29 above)	0		0	0
			<u>, </u>	<u> </u>	

STATEMENT OF REVENUE AND EXPENSES (Continued)

1	STATEMENT OF REVENUE AND EX	PENSES (C	onunuec	
		1 Current Year to Date	2 Prior Year to Date	3 Prior Year Ended December 31
	CAPITAL AND SURPLUS ACCOUNT			
33.	Capital and surplus prior reporting year	187, 159,719	233 , 172 , 332	233 , 172 , 332
34.	Net income or (loss) from Line 32	(22,442,063)	(1,089,578)	14,836,314
35.	Change in valuation basis of aggregate policy and claim reserves			
36.	Change in net unrealized capital gains (losses) less capital gains tax of \$977,617	3,677,704	(1,127,490)	(4,318,659)
37.	Change in net unrealized foreign exchange capital gain or (loss)			
38.	Change in net deferred income tax	(82,999)	(1,143,537)	(1,116,133)
39.	Change in nonadmitted assets	2,400,055	687,871	185,865
40	Change in unauthorized and certified reinsurance	0		0
41.	Change in treasury stock	0		0
42.	Change in surplus notes	0		0
43.	Cumulative effect of changes in accounting principles.			
44.	Capital Changes:			
	44.1 Paid in			0
	44.2 Transferred from surplus (Stock Dividend)	0		0
	44.3 Transferred to surplus.			
45.	Surplus adjustments:			
	45.1 Paid in	0		0
	45.2 Transferred to capital (Stock Dividend)			
	45.3 Transferred from capital			
46.	Dividends to stockholders		(55,600,000)	(55,600,000)
47.	Aggregate write-ins for gains or (losses) in surplus	0	0	0
48.	Net change in capital & surplus (Lines 34 to 47)	(16,447,303)	(58,272,734)	(46,012,613)
49.	Capital and surplus end of reporting period (Line 33 plus 48)	170,712,416	174,899,598	187, 159, 719
	DETAILS OF WRITE-INS			
4701.				
4702.				
4703.				
4798.	Summary of remaining write-ins for Line 47 from overflow page	0	0	0
4799.	Totals (Lines 4701 through 4703 plus 4798)(Line 47 above)	0	0	0

CASH FLOW

	0,1011 = 0 11			
		1 Current Year	2 Prior Year	3 Prior Year Ended
		To Date	To Date	December 31
	Cash from Operations			
1.	Premiums collected net of reinsurance			
2.	Net investment income		14,436,261	
3.	Miscellaneous income	0		
4.	Total (Lines 1 to 3)		1,303,645,043	1,765,421,58
5.	Benefit and loss related payments	1,098,077,640	1,099,187,103	1,453,000,54
6.	Net transfers to Separate Accounts, Segregated Accounts and Protected Cell Accounts			
7.	Commissions, expenses paid and aggregate write-ins for deductions		205,599,489	282,601,29
8.	Dividends paid to policyholders			
9.	Federal and foreign income taxes paid (recovered) net of \$26,411 tax on capital			
	gains (losses)	324,332	12,321,014	12,321,01
10.	Total (Lines 5 through 9)	1,253,544,377	1,317,107,606	1,747,922,84
11.	Net cash from operations (Line 4 minus Line 10)	47,373,656	(13,462,563)	17,498,73
	Cash from Investments			
12.	Proceeds from investments sold, matured or repaid:			
	12.1 Bonds	89,388,563	104,306,517	155,538,65
	12.2 Stocks			
	12.3 Mortgage loans			
	12.4 Real estate			
	12.5 Other invested assets			
	12.6 Net gains or (losses) on cash, cash equivalents and short-term investments			
	12.7 Miscellaneous proceeds		12,144,094	51,79
	12.8 Total investment proceeds (Lines 12.1 to 12.7)			155,590,44
13.	Cost of investments acquired (long-term only):			
10.	13.1 Bonds	102 031 225	116 651 305	145 979 84
	13.2 Stocks			
	13.3 Mortgage loans			
	13.4 Real estate			
	13.5 Other invested assets			
	13.6 Miscellaneous applications	0	16,025,302	38,437,92
	•	202,692,209	132,676,607	184,417,77
1.4	13.7 Total investments acquired (Lines 13.1 to 13.6)	202,092,209	132,070,007	
14.	Net increase (or decrease) in contract loans and premium notes		(10,005,000)	/00 007 00
15.	Net cash from investments (Line 12.8 minus Line 13.7 and Line 14)	(39,722,934)	(16,225,996)	(28,827,32
	Cash from Financing and Miscellaneous Sources			
16.	Cash provided (applied):			
	16.1 Surplus notes, capital notes			
	16.2 Capital and paid in surplus, less treasury stock			
	16.3 Borrowed funds			
	16.4 Net deposits on deposit-type contracts and other insurance liabilities			
	16.5 Dividends to stockholders	0	55,600,000	55,600,00
	16.6 Other cash provided (applied)	(12,556,454)	97,065,834	71,242,32
17.	Net cash from financing and miscellaneous sources (Line 16.1 through Line 16.4 minus Line 16.5 plus Line 16.6)	(12,556,454)	41,465,834	15,642,32
	RECONCILIATION OF CASH, CASH EQUIVALENTS AND SHORT-TERM INVESTMENTS			
18.	Net change in cash, cash equivalents and short-term investments (Line 11, plus Lines 15 and 17)	(4 905 732)	11 777 275	4 313 73
19.	Cash, cash equivalents and short-term investments (Line 11, plus Lines 15 and 17)			
13.	19.1 Beginning of year	(4 200 606)	(A C13 A)	(0 610 40
		(9,205,428)	3,163,841	(8,613,43 (4,299,69)
	19.2 End of period (Line 18 plus Line 19.1)	(3,200,420)	ა, 10ა,041	(4,288,08
	upplemental disclosures of cash flow information for non-cash transactions: 01. Depreciation	545,837	563,609 L	751,34
.0.00	O1. DOPTION INC.	J4J,001	, 500, 5008	131,34

Note: Supplemental disclosures of cash flow information for non-cash transactions:			
20.0001. Depreciation	545.837	563.609	751.345
	, , , , , , , , , , , , , , , , , , , ,		

EXHIBIT OF PREMIUMS, ENROLLMENT AND UTILIZATION

	1	Comprehe (Hospital &	ensive Medical)	4	5	6	7	8	9	10
	Total	2 Individual	3 Group	Medicare Supplement	Vision Only	Dental Only	Federal Employees Health Benefit Plan	Title XVIII Medicare	Title XIX Medicaid	Other
otal Members at end of:										
1. Prior Year	381,004	0	0	0	0	0	0	11,782	369,222	
2. First Quarter		0	0	0	0	0	0	0	386,583	
3. Second Quarter	395,826	0	0	0	0	0	0	0	395,826	
4. Third Quarter	398,551								398,551	
5. Current Year	0									
6. Current Year Member Months	3,607,727								3,607,727	
otal Member Ambulatory Encounters for Period:										
7 Physician	1,272,128								1,272,128	
8. Non-Physician	2,867,374								2,867,374	
9. Total	4,139,502	0	0	0	0	0	0	0	4,139,502	
10. Hospital Patient Days Incurred	245,939								245,939	
11. Number of Inpatient Admissions	35,847								35,847	
12. Health Premiums Written (a)	1,286,124,727							(4,329,527)	1,290,454,254	
13. Life Premiums Direct	0									
14. Property/Casualty Premiums Written	0									
15. Health Premiums Earned	1,286,312,920							(612, 178)	1,286,925,098	
16. Property/Casualty Premiums Earned	0									
17. Amount Paid for Provision of Health Care Services	1, 103, 168, 834							11,586,443	1,091,582,391	
18. Amount Incurred for Provision of Health Care Services	1,136,924,942							41,314	1,136,883,628	

⁽a) For health premiums written: amount of Medicare Title XVIII exempt from state taxes or fees \$(4,329,527)

CLAIMS UNPAID AND INCENTIVE POOL, WITHHOLD AND BONUS (Reported and Unreported)

Aging A	Analysis of Unpaid Claims					
1	2	3	4	5	6	7
Account	1 - 30 Days	31 - 60 Days	61 - 90 Days	91 - 120 Days	Over 120 Days	Total
Claims Unpaid (Reported)						
				ļ		
0299999 Aggregate accounts not individually listed-uncovered						
0399999 Aggregate accounts not individually listed-covered	47,617,092		788,525			55,388,76
0499999 Subtotals	47,617,092	4,160,902	788,525	474,949	2,347,293	55,388,76
0599999 Unreported claims and other claim reserves						110,582,240
0699999 Total amounts withheld						
0799999 Total claims unpaid						165,971,00
0899999 Accrued medical incentive pool and bonus amounts	·					939,842

UNDERWRITING AND INVESTMENT EXHIBIT

ANALYSIS OF CLAIMS UNPAID - PRIOR YEAR - NET OF REINSURANCE

ANALYSIS OF CLAIMS UNPAID - PRIO			T		T.	6		
		Claims Paid		ility _				
	Year to			Year to Date End of Current Quarter		ent Quarter		
	On Claims Incurred Prior	2 On	3 On Claims Unpaid	4 On	Claims Incurred in	Estimated Claim Reserve and Claim Liability		
	to January 1 of	Claims Incurred	Dec. 31	Claims Incurred	Prior Years	December 31 of		
Line of Business	Current Year	During the Year	of Prior Year	During the Year	(Columns 1 + 3)	Prior Year		
Comprehensive (hospital and medical)	2,391	12,709			2,391	0		
Medicare Supplement					0	0		
3. Dental Only					0	0		
4. Vision Only					0	0		
5. Federal Employees Health Benefits Plan					0	0		
6. Title XVIII - Medicare	10,934,018	497, 181	46,851		10,980,869	10,981,472		
7 Title XIX - Medicaid	131,221,600	955,817,536	1,810,628	164, 113,522	133,032,228	120,072,160		
8. Other health					0	0		
9. Health subtotal (Lines 1 to 8)	142, 158,009	956,327,426	1,857,479	164,113,522	144,015,488	131,053,632		
10. Healthcare receivables (a)	916,544	3,387,317			916,544	0		
11. Other non-health					0	0		
12. Medical incentive pools and bonus amounts	8,987,260		884,365	55,477	9,871,625	2, 101, 103		
13. Totals (Lines 9-10+11+12)	150,228,725	952,940,109	2,741,844	164, 168, 999	152,970,569	133, 154, 735		

⁽a) Excludes \$ loans or advances to providers not yet expensed.

For the purposes of the quarterly interim financial information, it is presumed that the users of the interim financial information have read or have access to the Annual Statement as of December 31, 2018. This presentation addresses only significant events occurring since the last Annual Statement.

1. Summary of Significant Accounting Policies and Going Concern

A. Accounting Practices

The accompanying financial statements of AMERIGROUP Tennessee, Inc. (the "Company") have been prepared in conformity with the National Association of Insurance Commissioners' ("NAIC") *Annual Statement Instructions* and in accordance with accounting practices prescribed by the NAIC *Accounting Practices and Procedures Manual* ("NAIC SAP"), subject to any deviations prescribed or permitted by the Tennessee Department of Commerce and Insurance (the "TDCI").

A reconciliation of the Company's net income and capital and surplus between NAIC SAP and practices prescribed and permitted by the TDCI is shown below:

		SSAP#	F/S Page	F/S Line #	September 30, 2019	December 31, 2018
Net	Income					
(1)	AMERIGROUP Tennessee, Inc. state basis (Page 4, Line 32, Columns 2 & 4)	XXX	XXX	XXX	\$ (22,442,063)	\$ 14,836,314
(2)	State Prescribed Practices that is an increase/(decrease) from NAIC SAP:					
(3)	State Permitted Practices that is an increase/(decrease) from NAIC SAP:					
(4)	NAIC SAP (1-2-3=4)	XXX	XXX	XXX	\$ (22,442,063)	\$ 14,836,314
Sur	plus					
(5)	AMERIGROUP Tennessee, Inc. state basis (Page 3, Line 33, Columns 3 & 4)	XXX	XXX	XXX	\$ 170,712,416	\$ 187,159,719
(6)	State Prescribed Practices that is an increase/(decrease) from NAIC SAP:					
(7)	State Permitted Practices that is an increase/(decrease) from NAIC SAP:					
(8)	NAIC SAP (5-6-7=8)	XXX	XXX	XXX	\$ 170,712,416	\$ 187,159,719

B. Use of Estimates in the Preparation of the Financial Statements

No significant change.

C. Accounting Policies

(1) No significant change.

- (2) Investment grade bonds not backed by other loans are stated at amortized cost, with amortization calculated based on the modified scientific method, using lower of yield to call or yield to maturity. Non-investment grade bonds are stated at the lower of amortized cost or fair value as determined by various third-party pricing sources.
- (3) (5) No significant change.
- (6) Loan-backed securities are stated at amortized cost. Pre-payment assumptions for loan-backed securities and structured securities were obtained from broker-dealer survey values or internal estimates. These assumptions are consistent with the current interest rate and economic environment. The retrospective adjustment method is used to value all loan-backed securities. Non-investment grade loan-backed securities are stated at the lower of amortized cost or fair value.
- (7) (14) No significant change.

D. Going Concern

Not applicable.

2. Accounting Changes and Corrections of Errors

Not applicable.

3. Business Combinations and Goodwill

Not applicable.

4. Discontinued Operations

Not applicable.

5. Investments

A. - C.

Not applicable.

D. Loan-Backed Securities

- Prepayment assumptions for single-class and multi-class mortgage-backed and assetbacked securities were obtained from broker-dealer survey values or internal estimates. The Company used various third-party pricing sources in determining the market value of its loan-backed securities.
- 2. The Company did not recognize other-than-temporary impairments on its loan-backed securities during the nine months ended September 30, 2019.
- 3. The Company did not recognize other-than-temporary impairments on its loan-backed securities at September 30, 2019.
- 4. The Company had no impaired securities for which an other-than-temporary impairment had not been recognized in earnings as a realized loss at September 30, 2019.
- 5. The Company had no impaired loan-backed securities at September 30, 2019.

E. Dollar Repurchase Agreements and/or Securities Lending Transactions

- 1. Not applicable.
- 2. No significant change.
- 3. Collateral Received

- a. No significant change.
- b. The fair value of that collateral and of the portion of that collateral that it has sold or repledged

15,109,313

- c. No significant change.
- 4. Not applicable.
- 5. No significant change.
- 6. Not applicable.
- 7. Not applicable.

F. Repurchase Agreements Transactions Accounted for as Secured Borrowing

The Company did not enter into repurchase agreement transactions accounted for as secured borrowing at September 30, 2019.

G. Reverse Repurchase Agreements Transactions Accounted for as Secured Borrowing

The Company did not enter into reverse repurchase agreement transactions accounted for as a secured borrowing at September 30, 2019.

H. Repurchase Agreements Transactions Accounted for as a Sale

The Company did not enter into repurchase agreement transactions accounted for as a sale at September 30, 2019.

I. Reverse Repurchase Agreements Transactions Accounted for as a Sale

The Company did not enter into reverse repurchase agreement transactions accounted for as a sale at September 30, 2019.

J. Real Estate

Not applicable.

K. Investments in Low-Income Housing Tax Credits

Not applicable.

L. Restricted Assets

No significant change.

M. Working Capital Finance Investments

Not applicable.

N. Offsetting and Netting of Assets and Liabilities

The Company had no netted assets and liabilities at September 30, 2019.

O. Structured Notes

Not applicable.

P. 5GI Securities

The Company has no 5GI Securities as of September 30, 2019.

Q. Short Sales

The Company did not have any short sales at September 30, 2019.

R. Prepayment Penalty and Acceleration Fees

	General Account
(1) Number of CUSIPs	5
(2) Aggregate Amount of Investment Income	\$ 81,450

6. Joint Ventures, Partnerships and Limited Liability Companies

Not applicable.

7. Investment Income

No significant change.

8. Derivative Instruments

Not applicable.

9. Income Taxes

No significant change.

10. Information Concerning Parent, Subsidiaries, Affiliates and Other Related Parties

A. Nature of the Relationship

No significant change.

B. Significant Transactions for the Period

The following significant transactions took place between the Company and its affiliates:

Effective January 1, 2019, all business previously written under the Medicare contract between the Company and the Centers for Medicare & Medicaid Services ("CMS") was novated to AMERIGROUP Texas, Inc. ("AGPTX"), an affiliate. The contract with CMS is retained by Anthem related entities. All CMS eligibility files and premiums written will be reported and written by AGPTX. The novation of the Company's Medicare plan to AGPTX was approved by CMS on May 21, 2018.

C. Intercompany Management and Service Arrangements

No significant change.

D. Amounts Due to or from Related Parties

At September 30, 2019, the Company reported no amounts due from affiliates and \$69,049,806 due to affiliates. The payable balance represents intercompany transactions that will be settled in accordance with the settlement terms of the intercompany agreement.

E. - O.

No significant change.

11. Debt

Not applicable.

12. Retirement Plans, Deferred Compensation, Postemployment Benefits and Compensated Absences and Other Postretirement Benefit Plans

A. Defined Benefit Plan

Not applicable.

- **B.** Not applicable.
- C. Not applicable.
- **D.** Not applicable.

E. Defined Contribution Plans

Not applicable.

F. Multiemployer Plans

The Company does not participate in a multiemployer plan.

G. Consolidated/Holding Company Plans

No significant change.

H. Post Employment Benefits and Compensated Absences

Not applicable.

I. Impact of Medicare Modernization Act on Postretirement Benefits (INT 04-17)

Not applicable.

13. Capital and Surplus, Shareholders' Dividend Restrictions and Quasi-Reorganizations

(1) - (8)

No significant change.

(9) Changes in Special Surplus Funds

The change in balances of special surplus funds from the prior year are due to changes in the amounts segregated for the estimated Affordable Care Act ("ACA") health insurer fee. The

annual fee under section 9010 of the ACA was suspended for 2019, therefore no surplus was segregated as of December 31, 2018.

(10) - (13)

No significant change.

14. Liabilities, Contingencies and Assessments

No significant change.

15. Leases

No significant change.

16. Information About Financial Instruments With Off-Balance Sheet Risk and Financial Instruments With Concentrations of Credit Risk

Not applicable.

17. Sale, Transfer and Servicing of Financial Assets and Extinguishments of Liabilities

A. Transfers of Receivables Reported as Sales

Not applicable.

B. Transfer and Servicing of Financial Assets

- (1) The Company participates in a securities lending program whereby marketable securities in its investment portfolio are transferred to independent brokers or dealers. At September 30, 2019 the fair value of securities loaned was \$14,788,866 and the carrying value of securities loaned was \$14,145,198.
- (2) (7) Not applicable.

C. Wash Sales

- 1. In the course of the Company's asset management, securities may be sold and reacquired within 30 days of the sale date to enhance the yield on the investments.
- 2. At September 30, 2019, there were no wash sales involving securities with an NAIC designation of 3 or below or unrated.

18. Gain or Loss to the Reporting Entity from Uninsured Plans and the Uninsured Portion of Partially Insured Plans

A. Administrative Services Only Plans

No significant change.

B. Administrative Services Contract Plans

No significant change.

C. Medicare or Other Similarly Structured Cost-Based Reimbursement Contract

No significant change.

19. Direct Premium Written/Produced by Managing General Agents/Third Party Administrators

Not applicable.

20. Fair Value Measurements

A.

(1) Fair Value Measurement at Reporting Date

Description for each class of asset or	ā	• 40	~		Œ		- '	et Asset Value	m
liability	(Lev	el 1)	<u>(I</u>	Level 2)	(L	evel 3)	('	'NAV")	Total
Bonds									
Industrial and misc	\$		\$ 12	2,124,409	\$	_	\$	_	\$12,124,409
Total bonds	\$	_	\$ 12	2,124,409	\$	_	\$	_	\$12,124,409
Common stock									
Industrial and misc	\$	_	\$ 49	0,505,052	\$	_	\$	_	\$49,505,052
Total common stocks	\$	_	\$ 49	0,505,052	\$	_	\$	_	\$49,505,052
Short Term Investments									
Industrial and misc	\$ 2,01	5,897	\$	_	\$	_	\$		\$ 2,015,897
Total Short Term Investments	\$ 2,01	5,897	\$	_	\$	_	\$	_	\$ 2,015,897
Total assets at fair value	\$ 2,01	5,897	\$ 61	,629,461	\$		\$		\$63,645,358

- (2) There are no investments in Level 3 as of September 30, 2019.
- (3) The Company's policy is to recognize transfers between Levels, if any, as of the beginning of the reporting period.
- (4) Fair values of bonds are based on quoted market prices, where available. These fair values are obtained primarily from third party pricing services, which generally use Level 1 or Level 2 inputs, for the determination of fair value to facilitate fair value measurements and disclosures. Level 2 securities primarily include United States government securities, corporate securities, securities from states, municipalities and political subdivisions, mortgage-backed securities and certain other asset-backed securities. For securities not actively traded, the pricing services may use quoted market prices of comparable instruments or discounted cash flow analyses, incorporating inputs that are currently observable in the markets for similar securities. Inputs that are often used in the valuation methodologies include, but are not limited to, broker quotes, benchmark yields, credit spreads, default rates and prepayment speeds. The Company has controls in place to review the pricing services' qualifications and procedures used to determine fair values. In addition, the Company periodically reviews the pricing services' pricing methodologies, data sources and pricing inputs to ensure the fair values obtained are reasonable.

Fair values of common and preferred stock are generally designated as Level 1 and are based on quoted market prices. For certain common and preferred stock, quoted market prices for the identical security are not always available and the fair value is estimated by reference to similar securities for which quoted prices are available. These securities are designated as Level 2.

Cash equivalents primarily consist of highly rated money market funds or bonds with original maturities of three months or less. Due to the high ratings and short-term nature of these investments, all cash equivalents are designated as Level 1.

There have been no significant changes in the valuation techniques during the current period.

B. Fair Value Measurements Under Other Accounting Pronouncements

Not applicable.

C. Financial Instruments

Type of Financial Instrument	Aggregate Fair Value	Admitted Assets	(Level 1)	(Level 2)	(Level 3)	Net Asset Value ("NAV")	Not Practicable (Carrying Value)
Bonds	\$ 475,097,622	\$ 459,475,650	\$ —	\$ 475,097,622	\$ —	\$ - \$	_
Unaffiliated Common Stock	49,505,052	49,505,052	_	49,505,052	_	_	_
Cash equivalents	2,015,897	2,015,897	2,015,897	_	_	_	_
Securities Lending Collateral	15,109,313	15,102,325	_	15,109,313	_	_	_

D. Not Practicable to Estimate Fair Value

There are no financial instruments that were not practicable to estimate at fair value.

21. Other Items

No significant change.

22. Events Subsequent

Subsequent events have been considered through November 14, 2019 for the statutory statement issued on November 15, 2019. There were no events occurring subsequent to September 30, 2019 requiring recognition or disclosure.

23. Reinsurance

No significant change.

24. Retrospectively Rated Contracts & Contracts Subject to Redetermination

A. - D.

No significant change.

E. Risk Sharing Provisions of the Affordable Care Act ("ACA")

(1)	Did the reporting entity write accident and health insurance premium that is	
	subject to the Affordable Care Act risk sharing provisions (YES/NO)?	No

(2) Impact of Risk-Sharing Provisions of the Affordable Care Act on Admitted Assets, Liabilities and Revenue for the Current Year.

Not applicable.

(3) Roll-forward of prior year ACA risk-sharing provisions for the following asset (gross of any nonadmission) and liability balances, along with the reasons for adjustments to prior year balance.

Not applicable.

(4) Roll-forward of Risk Corridors Asset and Liability Balances by Program Benefit Year.

Not applicable.

(5) ACA Risk Corridors Receivable as of Reporting Date.

Not applicable.

25. Change in Incurred Claims and Claim Adjustment Expenses

- **A.** The estimated cost of claims and claim adjustment expense attributable to insured events of prior years increased by \$25,432,099 during 2019. This is approximately 18.6% of unpaid claims and claim adjustment expenses of \$136,876,185 as of December 31, 2018. The deficiency reflects the increases in estimated claims and claims adjustment expenses as a result of claims payment during the year, and as additional information is received regarding claims incurred prior to 2019. Recent claim development trends are also taken into account in evaluating the overall adequacy of unpaid claims and unpaid claim adjustment expense.
- **B.** There were no significant changes in methodologies and assumptions used in calculating the liability for unpaid losses and loss adjustment expenses.

26. Intercompany Pooling Arrangements

Not applicable.

27. Structured Settlements

Not applicable.

28. Health Care Receivables

No significant change.

29. Participating Policies

Not applicable.

30. Premium Deficiency Reserves

The Company did not record any premium deficiency reserves at September 30, 2019.

31. Anticipated Salvage and Subrogation

No significant change.

GENERAL INTERROGATORIES

PART 1 - COMMON INTERROGATORIES

GENERAL

2.1 Has any change been made during the year of this statement in the charter, by-laws, articles of incorporation, or deed of settlement of the reporting entity? 2.1 If yes, date of change: 3.2 If yes, date of change: 3.3 Is the reporting entity a member of an Insurance Holding Company System consisting of two or more affiliated persons, one or more of via an insurer? 3.3 If the response to 3.2 is yes, provide a brief description of those changes. 3.3 If the response to 3.2 is yes, provide a brief description of those changes. 3.4 Is the reporting entity publicly traded or a member of a publicly traded group? 3.5 If the response to 3.4 is yes, provide the CIK (Central Index Key) code issued by the SEC for the entity/group. 4.1 Has the reporting entity been a party to a merger or consolidation during the period covered by this statement? 4.2 If yes, complete and file the merger history data file with the NAIC for the annual filing corresponding to this period. 4.2 If yes, provide the name of the entity, NAIC Company Code, and state of domicile (use two letter state abbreviation) for any entity that he ceased to exist as a result of the merger or consolidation. 4.2 If yes, provide the name of the entity, NAIC Company Code, and state of domicile (use two letter state abbreviation) for any entity that he ceased to exist as a result of the merger or consolidation. 4.2 If yes, provide the name of the entity, NAIC Company Code and state of domicile (use two letter state abbreviation) for any entity that he ceased to exist as a result of the merger or consolidation. 4.3 State as of what date the latest financial examination of the reporting entity was made or is being made. 5. State he as of date that the latest financial examination report became available from either the state of domicile or the reporting entity was made or the public from either the estate of domicile the reporting entity is is the release date or completed and on the date of the examination report domicile provided by the examination	1.1				Yes [] No [[X]
reporting entity? If yes, date of change: Is the reporting entity a member of an insurance Holding Company System consisting of two or more affiliated persons, one or more of vis an insurer? If yes, complete Schedule Y, Parts 1 and 1A. Have there been any substantial changes in the organizational chart since the prior quarter end? If the response to 3.2 is yes, provide a brief description of those changes. N/A If the response to 3.4 is yes, provide a brief description of those changes. N/A Is the reporting entity publicly traded or a member of a publicly traded group? If the response to 3.4 is yes, provide the CIK (Central Index Key) code issued by the SEC for the entity/group. If the response to 3.4 is yes, provide the CIK (Central Index Key) code issued by the SEC for the entity/group. If yes, complete and file the merger history data leve the NAIC for the annual filing corresponding to his period. If yes, provide the name of the entity, NAIC Company Code, and state of domicile (use two letter state abbreviation) for any entity that his cased to exist as a result of the merger or consolidation. If yes, accomplete and file the merger or consolidation. If yes, accomplete and file the merger or consolidation. If yes, accomplete and file the merger or consolidation. If yes, action are yellow the name of the entity, NAIC Company Code, and state of domicile (use two letter state abbreviation) for any entity that his cased to exist as a result of the merger or consolidation. If yes, action are yellow the merger or consolidation of the transpary and the period coverage of the period over the	1.2	If yes, has the report been filed with the domiciliary state?			Yes [] No [[]
Is the reporting entity a member of an insurance Holding Company System consisting of two or more affiliated persons, one or more of vision insurer?	2.1				Yes [] No [[X]
is an insurer? If yes, complete Schedule Y, Parts 1 and 1A. 2. Have there been any substantial changes in the organizational chart since the prior quarter end? 3.3 If the response to 3.2 is yes, provide a brief description of those changes. NA 3.4 Is the response to 3.4 is yes, provide the CiK (Central Index Key) code issued by the SEC for the entity/group. 3.5 If the response to 3.4 is yes, provide the CiK (Central Index Key) code issued by the SEC for the entity/group. 4.1 Has the reporting entity been a party to a merger or consolidation during the period covered by this statement? If yes, complete and file the merger history data file with the NAIC for the annual filing corresponding to this period. 4.2 If yes, provide the name of the entity, NAIC Company Code, and state of domicile (use two letter state abbreviation) for any entity that his ceased to exist as a result of the merger or consolidation. 4.2 If yes, provide the name of the entity, NAIC Company Code, and state of domicile (use two letter state abbreviation) for any entity that his ceased to exist as a result of the merger or consolidation. 5. If the reporting entity is subject to a management agreement, including third-party administrator(s), managing general agent(s), attorney in fact, or entities agreement, have there been any significant changes regarding the terms of the agreement or principals involved? If yes, attach an explanation. 6.1 State as of what date the latest financial examination report became available from either the state of domicile or the reporting entity, has the telescondition of the reporting entity was made or is being made. 6.2 State as of what date the latest financial examination report became available from either the state of the examination report was completed or released. 6.3 State as of what date the latest financial examination report became available to other states or the public from either the state of domicile for reporting entity. This is the release date or completion date of the examinati	2.2	If yes, date of change:			<u>-</u>	
If the response to 3.2 is yes, provide a brief description of those changes. N/A Is the reporting entity publicly traded or a member of a publicly traded group? If the response to 3.4 is yes, provide the CIK (Central Index Key) code issued by the SEC for the entity/group. If the response to 3.4 is yes, provide the CIK (Central Index Key) code issued by the SEC for the entity/group. If yes, complete and file the merger history data file with the NAC for the annual filing corresponding to this period. If yes, provide the name of the entity, NAC Company Code, and state of domicile (use two letter state abbreviation) for any entity that he ceased to exist as a result of the merger or consolidation. If the reporting entity is subject to a management agreement, including third-party administrator(s), managing general agent(s), attorney in-fact, or similar agreement, have there been any significant changes regarding the terms of the agreement or principals involved? If the reporting entity is subject to a management agreement, including third-party administrator(s), managing general agent(s), attorney in-fact, or similar agreement, have there been any significant changes regarding the terms of the agreement or principals involved? If the reporting entity is subject to a management agreement, including third-party administrator(s), managing general agent(s), attorney in-fact, or similar agreement, have there been any significant changes regarding the terms of the agreement or principals involved? If the reporting entity is subject to a management agreement, including third-party administrator(s), managing general agent(s), attorney in-fact, or similar agreement, have the reporting entity agent age		is an insurer?				[]
If the response to 3.4 is yes, provide the CIK (Central Index Key) code issued by the SEC for the entity/group. 1. Has the reporting entity bean a party to a merger or consolidation during the period covered by this statement? 1. Hyes, complete and file the merger history data file with the NAIC for the annual filing corresponding to this period. 2. If yes, provide the name of the entity, NAIC Company Code, and state of domicile (use two letter state abbreviation) for any entity that he ceased to exist as a result of the merger or consolidation. 2. 3. Audic Company Code State of Domicile 3. If the reporting entity is subject to a management agreement, including third-party administrator(s), managing general agent(s), attorney in-fact, or similar agreement, have there been any significant changes regarding the terms of the agreement or principals involved? 3. If the reporting entity is subject to a management agreement, including third-party administrator(s), managing general agent(s), attorney in-fact, or similar agreement, have there been any significant changes regarding the terms of the agreement or principals involved? 3. It the reporting entity is subject to a management agreement, including third-party administrator(s), managing general agent(s), attorney in-fact, or similar agreement, have there been any significant changes regarding the terms of the agreement or principals involved? 3. It the as of what date the latest financial examination of the reporting entity was made or is being made. 3. State as of what date the latest financial examination report became available from either the state of domicile or the reporting entity. This is the release date or completion date of the date the report was completed or released. 3. State as of what date the latest financial examination report became available to other states or the public from either the state of domicile the reporting entity. This is the release date or completion date of the examination report and not the date of the examination (ba	3.2	Have there been any substantial changes in the organizational chart sir	nce the prior quarter end?		Yes [] No [[X]
### ### ### ### ### ### ### ### ### ##	3.3		95.			
4.1 Has the reporting entity been a party to a merger or consolidation during the period covered by this statement? If yes, complete and file the merger history data file with the NAIC for the annual filing corresponding to this period. 4.2 If yes, provide the name of the entity, NAIC Company Code, and state of domicile (use two letter state abbreviation) for any entity that he ceased to exist as a result of the merger or consolidation. Name of Entity	3.4	Is the reporting entity publicly traded or a member of a publicly traded g	ıroup?		Yes [X] No [[]
If yes, complete and file the merger history data file with the NAIC for the annual filing corresponding to this period. If yes, provide the name of the entity, NAIC Company Code, and state of domicile (use two letter state abbreviation) for any entity that he ceased to exist as a result of the merger or consolidation. Name of Entity Name of Entity NaIC Company Code State of Domicile Name of Entity NaIC Company Code State of Domicile If the reporting entity is subject to a management agreement, including third-party administrator(s), managing general agent(s), attorney in-fact, or similar agreement, have there been any significant changes regarding the terms of the agreement or principals involved?	3.5	If the response to 3.4 is yes, provide the CIK (Central Index Key) code is	issued by the SEC for the entity/group.		0001156039	
1 Name of Entity 2 NAIC Company Code State of Domicile 1 Name of Entity 2 NAIC Company Code State of Domicile 1 Name of Entity Name of Enti	4.1				Yes [] No [[X]
Name of Entity NAIC Company Code State of Domicile 1. If the reporting entity is subject to a management agreement, including third-party administrator(s), managing general agent(s), attorney in-fact, or similar agreement, have there been any significant changes regarding the terms of the agreement or principals involved?	4.2		of domicile (use two letter state abbrev	iation) for any entity that has		
If yes, has the report been filed with the domiciliary state? Has any change been made during the year of this statement in the charter, by-laws, articles of incorporation, or deed of settlement of the reporting entity? If yes, date of change: Is the reporting entity a member of an insurance Holding Company System consisting of two or more affiliated persons, one or more of wis an insurer? If yes, complete Schedule Y, Parts 1 and 1 A. Have there been any substantial changes in the organizational chart since the prior quarter end? If the response to 3.2 is yes, provide a brief description of those changes. N/A Is the reporting entity publicly traded or a member of a publicly traded group? If the response to 3.4 is yes, provide the CIK (Central Index Key) code issued by the SEC for the entity/group. Has the reporting entity been a party to a merger or consolidation during the period covered by this statement? If yes, complete and file the merger history data file with the NAIC for the annual filing corresponding to this period. If yes, provide the name of the entity, NAIC Company Code, and state of domicile (use two letter state abbreviation) for any entity that ha ceased to exist as a result of the merger or consolidation. Name of Entity NAIC Company Code State of Domicile If the reporting entity is subject to a management agreement, including third, party administrator(s), managing general agent(s), attorney-in-fact, or similar agreement, have there been any significant changes regarding the terms of the agreement or principals involved? If yes, provide the latest financial examination of the reporting entity was made or is being made. State the as of dward date the latest financial examination report became available from either the state of domicile or the reporting entity. This is the release date or completion date of the examination report and not the date of the examination (balance sit date). State as of what date the latest financial examination report became available from either the						
 6.2 State the as of date that the latest financial examination report became available from either the state of domicile or the reporting entity. date should be the date of the examined balance sheet and not the date the report was completed or released. 6.3 State as of what date the latest financial examination report became available to other states or the public from either the state of domic the reporting entity. This is the release date or completion date of the examination report and not the date of the examination (balance state). 6.4 By what department or departments? State of Tennessee Department of Commerce and Insurance, TennCare Division Have all financial statement adjustments within the latest financial examination report been accounted for in a subsequent financial statement filed with Departments? Have all of the recommendations within the latest financial examination report been complied with? Has this reporting entity had any Certificates of Authority, licenses or registrations (including corporate registration, if applicable) suspent revoked by any governmental entity during the reporting period? If yes, give full information: Is the company a subsidiary of a bank holding company regulated by the Federal Reserve Board? If response to 8.1 is yes, please identify the name of the bank holding company. If response to 8.3 is yes, please provide below the names and location (city and state of the main office) of any affiliates regulated by a fregulatory services agency [i.e. the Federal Reserve Board (FRB), the Office of the Comptroller of the Currency (OCC), the Federal Dep Insurance Corporation (FDIC) and the Securities Exchange Commission (SEC)] and identify the affiliate's primary federal regulator. The Pederal Reserve Board (FRB), the Office of the Comptroller of the Currency (OCC), the Federal Pegental Reserve Board (FRB), the Office of the Comptroller of the Currency (OCC), the Federal Reserve Board (FRB),	5.	in-fact, or similar agreement, have there been any significant changes r	third-party administrator(s), managing regarding the terms of the agreement of	general agent(s), attorney- or principals involved?	'es [] No [X] N/	/A [
Domoile, as required by the Model Act? If yes, has the report been filed with the domiciliary state? Has any change been made during the year of this statement in the charter, by-laws, articles of incorporation, or deed of settlement of the reporting entity? If yes, date of change: Is the reporting entity a member of an Insurance Holding Company System consisting of two or more affiliated persons, one or more of whi is an Insurer? If yes, complete Schedule Y, Parts 1 and 1A. Have there been any substantial changes in the organizational chart since the prior quarter end? If the response to 3.2 is yes, provide a brief description of those changes. NA Is the reporting entity publicly traded or a member of a publicly traded group? If the response to 3.4 is yes, provide the CIK (Central Index Key) code issued by the SEC for the entity/group. Has the reporting entity been a party to a merger or consolidation during the period covered by this statement? If yes, complete and tile the merger history data file with the NAIC for the annual filing corresponding to this period. If yes, provide the name of the entity, NAIC Company Code, and state of domicile (use two letter state abbreviation) for any entity that has ceased to entit as a result of the merger or consolidation. If yes, provide the name of the entity, NAIC Company Code, and state of domicile (use two letter state abbreviation) for any entity that has ceased to entit as a result of the merger or consolidation. If the reporting entity is subject to a management agreement, including third-party administrator(s), managing general agent(c), attronspringed, company Code State of Domicile If the reporting entity is subject to a management agreement, including third-party administrator(s), managing general agent(c), attronspringed, company general agent(c), attronspringed, company general agent(c), attronspringed, company general agent(c), attronspringed or released the three been any significant changes gengrating the terms of the agreement or principa		12/31/2018				
the reporting entity. This is the release date or completion date of the examination report and not the date of the examination (balance sidate). 8.4 By what department or departments? 8.5 State of Tennessee Department of Commerce and Insurance, TennCare Division 8.5 Have all financial statement adjustments within the latest financial examination report been accounted for in a subsequent financial statement filed with Departments? 8.6 Have all of the recommendations within the latest financial examination report been complied with? 8.7.1 Has this reporting entity had any Certificates of Authority, licenses or registrations (including corporate registration, if applicable) suspensively any governmental entity during the reporting period? 8.2 If yes, give full information: 8.3 Is the company a subsidiary of a bank holding company regulated by the Federal Reserve Board? 8.4 If response to 8.1 is yes, please identify the name of the bank holding company. 8.5 If response to 8.3 is yes, please provide below the names and location (city and state of the main office) of any affiliates regulated by a for regulatory services agency [i.e. the Federal Reserve Board (FRB), the Office of the Comptroller of the Currency (OCC), the Federal Deplacement of the Comptroller of the Currency (OCC), the Federal Deplacement of the Comptroller of the Currency (OCC), the Federal Deplacement of the Comptroller of the Currency (OCC), the Federal Deplacement of the Currency (OCC) and the Securities Exchange Commission (SEC) and identify the affiliates primary federal regulator.	6.2					i
State of Tennessee Department of Commerce and Insurance, TennCare Division Have all financial statement adjustments within the latest financial examination report been accounted for in a subsequent financial statement filed with Departments? Have all of the recommendations within the latest financial examination report been complied with? Has this reporting entity had any Certificates of Authority, licenses or registrations (including corporate registration, if applicable) suspendenced by any governmental entity during the reporting period? If yes, give full information: Is the company a subsidiary of a bank holding company regulated by the Federal Reserve Board? If response to 8.1 is yes, please identify the name of the bank holding company. If response to 8.3 is yes, please provide below the names and location (city and state of the main office) of any affiliates regulated by a for regulatory services agency [i.e. the Federal Reserve Board (FRB), the Office of the Comptroller of the Currency (OCC), the Federal Dep Insurance Corporation (FDIC) and the Securities Exchange Commission (SEC)] and identify the affiliate's primary federal regulator.	6.3	the reporting entity. This is the release date or completion date of the e	xamination report and not the date of t	he examination (balance she	et	
 6.5 Have all financial statement adjustments within the latest financial examination report been accounted for in a subsequent financial statement filed with Departments? 6.6 Have all of the recommendations within the latest financial examination report been complied with? 7.1 Has this reporting entity had any Certificates of Authority, licenses or registrations (including corporate registration, if applicable) suspendictively any governmental entity during the reporting period? 7.2 If yes, give full information: 8.1 Is the company a subsidiary of a bank holding company regulated by the Federal Reserve Board? 8.2 If response to 8.1 is yes, please identify the name of the bank holding company. 8.3 Is the company affiliated with one or more banks, thrifts or securities firms? 8.4 If response to 8.3 is yes, please provide below the names and location (city and state of the main office) of any affiliates regulated by a for regulatory services agency [i.e. the Federal Reserve Board (FRB), the Office of the Comptroller of the Currency (OCC), the Federal Dep Insurance Corporation (FDIC) and the Securities Exchange Commission (SEC)] and identify the affiliate's primary federal regulator. 	6.4	, ,				
process as required by the Model Act? yee, has the report been filed with the domiciliary state? as any change been made during the year of this statement in the charter, by-laws, articles of incorporation, or deed of settlement of the porting entity? yes, date of change: the reporting entity a member of an Insurance Holding Company System consisting of two or more affiliated persons, one or more of whi an insurer? yes, complete Schedule Y, Parts 1 and 1A, aver there been any substantial changes in the organizational chart since the prior quarter end? the response to 3.2 is yes, provide a brief description of those changes. A the reporting entity publicly traded or a member of a publicly traded group? the response to 3.4 is yes, provide the CIK (Central Index Key) code issued by the SEC for the entity/group. as the reporting entity publicly traded or a member of a publicly traded group? the response to 3.4 is yes, provide the CIK (Central Index Key) code issued by the SEC for the entity/group. as the reporting entity publicly traded or a member of a publicly traded group? the response to 3.4 is yes, provide the CIK (Central Index Key) code issued by the SEC for the entity/group. as the reporting entity publicly traded or a member of a publicly traded group? the response to 3.4 is yes, provide the manner of the entity, NAIC company Code, and state of domicile (use two letter state abbreviation) for any entity that has assed to exist as a result of the merger or consolidation. Name of Entity NAIC Company Code NAIC Company Code NAIC Company Code State of Domicile The reporting entity is subject to a management agreement, including third-party administrator(s), managing general agent(s), attorney-fact, or similar agreement, have there been any significant changes regarding the terms of the agreement or principals involved? The reporting entity is subject to a management agreement including third-party administrator(s), managing general agent(s), attorney-fact, or similar agreement, have there		'es [] No [] N/	/A [X			
revoked by any governmental entity during the reporting period? 7.2 If yes, give full information: 8.1 Is the company a subsidiary of a bank holding company regulated by the Federal Reserve Board? 8.2 If response to 8.1 is yes, please identify the name of the bank holding company. 8.3 Is the company affiliated with one or more banks, thrifts or securities firms? 8.4 If response to 8.3 is yes, please provide below the names and location (city and state of the main office) of any affiliates regulated by a for regulatory services agency [i.e. the Federal Reserve Board (FRB), the Office of the Comptroller of the Currency (OCC), the Federal Dep Insurance Corporation (FDIC) and the Securities Exchange Commission (SEC)] and identify the affiliate's primary federal regulator.	6.6	'es [X] No [] N/	/A [
8.1 Is the company a subsidiary of a bank holding company regulated by the Federal Reserve Board? 8.2 If response to 8.1 is yes, please identify the name of the bank holding company. 8.3 Is the company affiliated with one or more banks, thrifts or securities firms? 8.4 If response to 8.3 is yes, please provide below the names and location (city and state of the main office) of any affiliates regulated by a for regulatory services agency [i.e. the Federal Reserve Board (FRB), the Office of the Comptroller of the Currency (OCC), the Federal Dep Insurance Corporation (FDIC) and the Securities Exchange Commission (SEC)] and identify the affiliate's primary federal regulator.	7.1		[X]			
 8.2 If response to 8.1 is yes, please identify the name of the bank holding company. 8.3 Is the company affiliated with one or more banks, thrifts or securities firms? 8.4 If response to 8.3 is yes, please provide below the names and location (city and state of the main office) of any affiliates regulatory services agency [i.e. the Federal Reserve Board (FRB), the Office of the Comptroller of the Currency (OCC), the Federal Dep Insurance Corporation (FDIC) and the Securities Exchange Commission (SEC)] and identify the affiliate's primary federal regulator. 1 2 3 4 	7.2	If yes, give full information:				
Demicile, as required by the Model Act? If yes, has the report been filled with the domiciliary state? If yes, has the report been filled with the domiciliary state? If yes, date of change: If yes, complete Schedule V, Parts 1 and 1A. If yes, complete Schedule V, Parts 1 and 1A. If we there been any substantial changes in the organizational chart since the prior quarter end? If the response to 3.2 is yes, provide a brief description of those changes. If the response to 3.2 is yes, provide a brief description of those changes. If the response to 3.4 is yes, provide the CIK (Central Index Key) code issued by the SEC for the entity/group. If the response to 3.4 is yes, provide the CIK (Central Index Key) code issued by the SEC for the entity/group. If the response to 3.4 is yes, provide the CIK (Central Index Key) code issued by the SEC for the entity/group. If the response to 3.4 is yes, provide the CIK (Central Index Key) code issued by the SEC for the entity/group. If the response to 3.4 is yes, provide the CIK (Central Index Key) code issued by the SEC for the entity/group. If the response to 3.4 is yes, provide the CIK (Central Index Key) code issued by the SEC for the entity/group. If the response to 3.4 is yes, provide the CIK (Central Index Key) code issued by the SEC for the entity/group. If the response to 3.5 is yes, provide the CIK (Central Index Key) code issued by the SEC for the entity/group. If the response to 3.6 is yes, provide the CIK (Central Index Key) code issued by the SEC for the entity/group. If the response to 3.6 is yes, provide the CIK (Central Index Key) code issued by the SEC for the entity/group. If the response to 3.6 is yes, precise provide and the with the NaIC for the annual filing corresponding to this period. If yes, provide the name of the entity NaIC for the annual filing corresponding to the security of the security of the security of the security of the se		Yes [] No [[X]			
8.4 If response to 8.3 is yes, please provide below the names and location (city and state of the main office) of any affiliates regulated by a foregulatory services agency [i.e. the Federal Reserve Board (FRB), the Office of the Comptroller of the Currency (OCC), the Federal Dep Insurance Corporation (FDIC) and the Securities Exchange Commission (SEC)] and identify the affiliate's primary federal regulator.	8.2	If response to 8.1 is yes, please identify the name of the bank holding c	company.			
regulatory services agency [i.e. the Federal Reserve Board (FRB), the Office of the Comptroller of the Currency (OCC), the Federal Dep Insurance Corporation (FDIC) and the Securities Exchange Commission (SEC)] and identify the affiliate's primary federal regulator.	8.3	Is the company affiliated with one or more banks, thrifts or securities firm	ms?		Yes [] No [[X]
	8.4	regulatory services agency [i.e. the Federal Reserve Board (FRB), the	Office of the Comptroller of the Current	cy (OCC), the Federal Depos		
Trimidio Name Location (oity, State) Fnb OCC		·		_	5 6 FDIC SEC	

GENERAL INTERROGATORIES

9.1	Are the senior officers (principal executive officer, principal financial officer, principal accounting officer or controller, or persons performing similar functions) of the reporting entity subject to a code of ethics, which includes the following standards? (a) Honest and ethical conduct, including the ethical handling of actual or apparent conflicts of interest between personal and professional relationships; (b) Full, fair, accurate, timely and understandable disclosure in the periodic reports required to be filed by the reporting entity; (c) Compliance with applicable governmental laws, rules and regulations; (d) The prompt internal reporting of violations to an appropriate person or persons identified in the code; and (e) Accountability for adherence to the code.	 Yes [)	(] No []
9.11	If the response to 9.1 is No, please explain:		
9.2 9.21	Has the code of ethics for senior managers been amended?	 Yes [] No [X]
9.3 9.31	Have any provisions of the code of ethics been waived for any of the specified officers?	 Yes [] No [X]
	FINANCIAL		
10.1 10.2	Does the reporting entity report any amounts due from parent, subsidiaries or affiliates on Page 2 of this statement? If yes, indicate any amounts receivable from parent included in the Page 2 amount:		
	INVESTMENT		
	Were any of the stocks, bonds, or other assets of the reporting entity loaned, placed under option agreement, or otherwise made available for use by another person? (Exclude securities under securities lending agreements.)	Yes [] No [X]
12.	Amount of real estate and mortgages held in other invested assets in Schedule BA:		
13. 14.1 14.2	Amount of real estate and mortgages held in short-term investments:		
	1 Prior Year-End Book/Adjusted Carrying Value	В	2 urrent Quarter ook/Adjusted arrying Value
	Bonds		
	Preferred Stock		
	Common Stock \$0		
	Short-Term Investments \$ 0 Mortgage Loans on Real Estate \$ 0		
	All Other\$0		
	Total Investment in Parent, Subsidiaries and Affiliates (Subtotal Lines 14.21 to 14.26) \$ 0		0
	Total Investment in Parent included in Lines 14.21 to 14.26 above\$		
15.1	Has the reporting entity entered into any hedging transactions reported on Schedule DB?	Yes [1 No [X]
	If yes, has a comprehensive description of the hedging program been made available to the domiciliary state?		
16.	For the reporting entity's security lending program, state the amount of the following as of the current statement date:		
	16.1 Total fair value of reinvested collateral assets reported on Schedule DL, Parts 1 and 2.	\$ 	15, 109, 303
	16.2 Total book adjusted/carrying value of reinvested collateral assets reported on Schedule DL, Parts 1 and 2	\$ 	15,102,325
	16.3. Total payable for securities lending reported on the liability page		

GENERAL INTERROGATORIES

For all agreements the	1 Name of Custod	ian(s)		2 Custodian A	ddress	
JP Morgan Chase Ban	k, N.A	ian(s)	383 Madison	Ave, New York, NY 10179		
For all agreements the location and a comple		the requirements of the NAIC	I C Financial Con	dition Examiners Handbool	k, provide the name,	
<u>.</u> 1		2		3		
Name	(s)	Location(s)			xplanation(s)	
Have there been any		ame changes, in the custodia	an(s) identified in	17.1 during the current qu	arter?	Yes [] No
	odian		Dete	3 e of Change	4	
Old Custo		New Custodian			Reason	
make investment dec	isions on behalf of the	stment advisors, investment re reporting entity. For assets ent accounts"; "handle sect	that are manage	er/dealers, including individed internally by employees	luals that have the authority to of the reporting entity, note as)) S
	1 Name of Firm or	r Individual	2 Affilia			
Anthem, Inc						
Loomis, Sayles & Con			U			
Western Asset Manage 17.5097 For those firr designated w	ms/individuals listed in the a "U") manage me	n the table for Question 17.5, ore than 10% of the reporting	do any firms/ing entity's assets?	dividuals unaffiliated with the		Yes [X] N
17.5097 For those firr designated w 17.5098 For firms/ind total assets u	ms/individuals listed in with a "U") manage movividuals unaffiliated wander management a	n the table for Question 17.5,	do any firms/ind g entity's assets? esignated with a of the reporting e	dividuals unaffiliated with the control of the cont	Question 17.5, does the	Yes [X] M
17.5097 For those firr designated w 17.5098 For firms/ind total assets u	ms/individuals listed in with a "U") manage movividuals unaffiliated wander management a	n the table for Question 17.5, ore than 10% of the reporting with the reporting entity (i.e. deggregate to more than 50% o	do any firms/ind g entity's assets? esignated with a of the reporting e	dividuals unaffiliated with the control of the cont	Question 17.5, does the	Yes [X] M
17.5097 For those firr designated w 17.5098 For firms/ind total assets to the firms or inditable below.	ms/individuals listed in it in a "U") manage mo ividuals unaffiliated wunder management a ividuals listed in the ta	n the table for Question 17.5, ore than 10% of the reporting with the reporting entity (i.e. deggregate to more than 50% of able for 17.5 with an affiliation	do any firms/ind g entity's assets? esignated with a of the reporting e	dividuals unaffiliated with the control of the cont	Question 17.5, does the	Yes [X] N he 5 Investm Manager
17.5097 For those firr designated w 17.5098 For firms/ind total assets u For those firms or ind table below.	ms/individuals listed in which a "U") manage moviduals unaffiliated wander management a sividuals listed in the ta	n the table for Question 17.5, ore than 10% of the reporting with the reporting entity (i.e. deggregate to more than 50% of able for 17.5 with an affiliation	do any firms/ind g entity's assets? esignated with a of the reporting e	dividuals unaffiliated with the control of the cont	Question 17.5, does the , provide the information for t 4 Registered With	Yes [X] Nhe
Western Asset Manage 17.5097 For those firr designated w 17.5098 For firms/ind total assets to the total assets of total asset	ms/individuals listed in the tividuals listed in the tividuals unaffiliated wander management a dividuals listed in the tividuals listed in the tividuals listed in the tividuals listed in the tividuals listed in the ti	n the table for Question 17.5, ore than 10% of the reporting with the reporting entity (i.e. deggregate to more than 50% of able for 17.5 with an affiliation	do any firms/ing entity's assets? esignated with a of the reporting en code of "A" (at	dividuals unaffiliated with the comment of the comm	Question 17.5, does the In provide the information for the securities of the securi	Yes [X] Mhe 5 Investm Manager Agreem (IMA) F
Western Asset Manage 17.5097 For those firr designated w 17.5098 For firms/ind total assets u For those firms or ind table below. 1 Central Registration Depository Number 105006	ms/individuals listed in ith a "U") manage mo ividuals unaffiliated wunder management a ividuals listed in the transcription of the control o	n the table for Question 17.5, ore than 10% of the reporting with the reporting entity (i.e. degregate to more than 50% of able for 17.5 with an affiliation 2	do any firms/ing entity's assets? esignated with a of the reporting on code of "A" (at	dividuals unaffiliated with the comment of the comm	Question 17.5, does the I, provide the information for the securities Exchange Securities Exchange Securities Exchange	Yes [X] N he 5 Investm Manager Agreem (IMA) F
Western Asset Manage 17.5097 For those firr designated w 17.5098 For firms/ind total assets u For those firms or ind table below. 1 Central Registration Depository Number 105006	ms/individuals listed in with a "U") manage me ividuals unaffiliated wunder management a ividuals listed in the transport of the control of t	n the table for Question 17.5, ore than 10% of the reporting with the reporting entity (i.e. degregate to more than 50% of able for 17.5 with an affiliation 2 Name of Firm or Individual agement	do any firms/ing entity's assets? esignated with a of the reporting en code of "A" (at	dividuals unaffiliated with the dividuals unaffiliated with the dividuals unaffiliated with the dividuals unaffiliated in the table for Centity's assets?	Registered With Securities Exchange Commission Securities Exchange Commission Securities Exchange Securities Exchange	Yes [X] N he 5 Investm Manager Agreem (IMA) F
Western Asset Manage 17.5097 For those firr designated w 17.5098 For firms/ind total assets u For those firms or ind table below. 1 Central Registration Depository Number 105006	ms/individuals listed in the a "U") manage moividuals unaffiliated wunder management a dividuals listed in the table between the community of the second of of the sec	n the table for Question 17.5, ore than 10% of the reporting with the reporting entity (i.e. degregate to more than 50% of able for 17.5 with an affiliation 2 Name of Firm or Individual agement	do any firms/ing entity's assets? esignated with a of the reporting e	dividuals unaffiliated with the dividuals unaffiliated with the dividuals unaffiliated with the dividuals unaffiliated in the table for Centity's assets?	Registered With Securities Exchange Commission Securities Exchange Commission Securities Exchange Commission Securities Exchange Commission Commission Securities Exchange	Yes [X] N he 5 Investm Manager Agreem (IMA) F
Western Asset Manage 17.5097 For those firr designated w 17.5098 For firms/ind total assets to the second total assets to the second table below. 1 Central Registration Depository Number 105006	ms/individuals listed in ith a "U") manage moividuals unaffiliated wunder management a ividuals listed in the transcription of the community of the second o	n the table for Question 17.5, ore than 10% of the reporting with the reporting entity (i.e. degregate to more than 50% of able for 17.5 with an affiliation 2 Name of Firm or Individual agement	do any firms/ing entity's assets? esignated with a of the reporting e	dividuals unaffiliated with the dividuals unaffiliated with the dividuals unaffiliated with the dividuals unaffiliated of the dividuals assets?	Question 17.5, does the I, provide the information for t 4 EI) Registered With Securities Exchange Commission Securities Exchange Commission Securities Exchange Commission Commission Commission Commission Commission Commission Commission Commission	Yes [X] N he 5 Investm Manager Agreem (IMA) F
Western Asset Manage 17.5097 For those firr designated w 17.5098 For firms/ind total assets to the second total assets to the second table below. 1 Central Registration Depository Number 105006	ms/individuals listed in ith a "U") manage moividuals unaffiliated wunder management a sividuals listed in the transfer Asset Management, Sayles & Columbia, Sayles &	n the table for Question 17.5, ore than 10% of the reporting vith the reporting entity (i.e. deggregate to more than 50% of able for 17.5 with an affiliation 2 Name of Firm or Individual agement	do any firms/ing entity's assets? esignated with a of the reporting e	dividuals unaffiliated with the dividuals unaffiliated with the dividuals unaffiliated with the dividuals unaffiliated of the dividuals assets?	Question 17.5, does the I, provide the information for t 4 EI) Registered With Securities Exchange Commission Securities Exchange Commission Securities Exchange Commission Commission Commission Commission Commission Commission Commission Commission	Yes [X] N he 5 Investm Manager Agreem (IMA) F
Western Asset Manage 17.5097 For those firr designated w 17.5098 For firms/ind total assets to the sellow. 1 Central Registration Depository Number 105006	ms/individuals listed in with a "U") manage moviduals unaffiliated wounder management a dividuals listed in the transport of the Purpus and securities, the report of necessary to permit available.	n the table for Question 17.5, ore than 10% of the reporting vith the reporting entity (i.e. deggregate to more than 50% of able for 17.5 with an affiliation 2 Name of Firm or Individual agement	do any firms/ing entity's assets? esignated with a of the reporting en code of "A" (at	dividuals unaffiliated with the comment of the comm	Registered With Securities Exchange Commission Securities Exchange	Yes [X] N he 5 Investm Manager Agreem (IMA) F
Western Asset Manage 17.5097 For those firr designated w 17.5098 For firms/ind total assets u For those firms or ind table below. 1 Central Registration Depository Number 105006	ment	n the table for Question 17.5, ore than 10% of the reporting with the reporting entity (i.e. deggregate to more than 50% of able for 17.5 with an affiliation 2 Name of Firm or Individual agement	do any firms/ing entity's assets? esignated with a of the reporting on code of "A" (at	dividuals unaffiliated with the dividuals unaffiliated with the dividuals unaffiliated with the dividuals unaffiliated with the dividuals unaffiliated of the dividuals assets?	Question 17.5, does the I, provide the information for the securities Exchange Commission Se	Yes [X] N he Solution No
Western Asset Manage 17.5097 For those firr designated w 17.5098 For firms/ind total assets to the security is not b. Issuer or obligation. The security was b. The reporting e	ms/individuals listed in with a "U") manage moviduals unaffiliated wounder management a dividuals listed in the transport of the Purp of the securities, the report of the purp of the pur	n the table for Question 17.5, ore than 10% of the reporting vith the reporting entity (i.e. deggregate to more than 50% of able for 17.5 with an affiliation 2 Name of Firm or Individual agement	do any firms/ing entity's assets? esignated with a of the reporting en code of "A" (at all of the NAIC In al	dividuals unaffiliated with the common contity's assets?	Question 17.5, does the In provide the information for the securities Exchange Commission Se	Yes [X] N he Solution No

GENERAL INTERROGATORIES

PART 2 - HEALTH

1. Operating Percentages:

	1.1 A&H loss percent					93.	2 %
	1.2 A&H cost containment percent					4.	8 %
	1.3 A&H expense percent excluding cost containment expenses					10.	1 %
2.1	Do you act as a custodian for health savings accounts?		Yes []	No [X]	
2.2	If yes, please provide the amount of custodial funds held as of the reporting date	.\$					
2.3	Do you act as an administrator for health savings accounts?		Yes []	No [X]	
2.4	If yes, please provide the balance of the funds administered as of the reporting date	.\$					
3.	Is the reporting entity licensed or chartered, registered, qualified, eligible or writing business in at least two states?		Yes []	No [X]	
3.1	If no, does the reporting entity assume reinsurance business that covers risks residing in at least one state other than the state of domicile of the reporting entity?		Yes []	No [X]	

SCHEDULE S - CEDED REINSURANCE

Showing All New Reinsurance Treaties - Current Year to Date

		Showing All New Reinsura	Showing All New Reinsurance Treaties - Current Year to Date 5 6 7						
1	2	3 4	5	6	7	8 Certified	9 Effective Date of		
NAIC Company Code	ID	Effective	Domiciliary	Type of Reinsurance		Reinsurer Rating	Certified Reinsurer		
Code	Number	Date Name of Reinsurer	Jurisdiction	Ceded	Type of Reinsurer	(1 through 6)	Rating		
							·		
							i		
							ſ		
							L		
							 		
									
·			-				i		
·							ſ		
							L		
ļ			-				ļ		
			-						
			-				ł		
							l		
·							[
			-						
							L		
			\				 		
							 		
							l		
			/\				l		
							ļ		
							 		
							 		
							l		
							l		
·			-						
							L		
ļ <u></u> .				-					
ļ -			-				}		
			-				 		
			-	-			l		
l				-					
-									
							L		
ļ <u></u> .									
ļ - -				-			ł		
				-			 		

SCHEDULE T - PREMIUMS AND OTHER CONSIDERATIONS

Current Year to Date - Allocated by States and Territories Direct Business Only Federal Employees Health Annuity Premiums & Other Property/ Casualty Total Columns 2 Active Accident and **Benefits** Health Status Medicaid Program Deposit-Type Premiums States, etc (a) Title XVIII Title XIX Premiums Consideration Premiums Through 7 Contracts 1. Alabama ALN. Alaska. 2. AK N 0 3. Arizona. ΑZ .N. 0 4. Arkansas AR N 0 California .. 5. CA N 0 6. Colorado. 0 CO N 7. Connecticut CT N 0 8. Delaware. 0 DE N District of Columbia . DC 9. N 0 10. Florida .. 0 FL N. Georgia 11. .. GA N 0 12. Hawaii ... ΗΙ .N. 0 13. Idaho .. ID N 0 Illinois. 14. Ш N 0 15. Indiana .. IN N 0 16. lowa .. IΑ N 0 17. Kansas KS N. 0 18. Kentucky. ΚY N 0 19. Louisiana. LA .N. 0 20. Maine .. MF N 0 21. Maryland .. MD N. 0 22. Massachusetts ... MA N 0 23. Michigan .. MI N 0 24. Minnesota 0 MN N 25. Mississippi .. MS N 0 26. Missouri . 0 MO N. 27. Montana. . MT N 0 28. Nebraska .. 0 NE .N. 29. Nevada NV N 0 30. New Hampshire NH N 0 31. New Jersey NJ N 0 32. New Mexico .. 0 . NM N 33. New York .. - NY N 0 North Carolina ... 34. NC N 0 35. North Dakota ND N. 0 36. Ohio. ОН N 0 37. Oklahoma -- OK .N. 0 38. Oregon .. OR N 0 39. Pennsylvania PA N 0 Rhode Island 40. 0 RI N South Carolina 41. .. SC N 0 42. South Dakota ... 0 SD N. (4.329.527) 1.290.454.254 1.286.124.727 43. Tennessee TN L 44. Texas. 0 TX .N. 45. Utah ... UT N 0 46. Vermont .. VT N. 0 47. Virginia VA N 0 48. Washington. WA N 0 West Virginia .. 49. .. WV N 0 Wisconsin 50. WI N 0 51. Wyoming. . WY N. 0 American Samoa AS 52. N 0 53. Guam .. - GU .N. 0 Puerto Rico .. 54. PR N 0 U.S. Virgin Islands ... VI 55. N 0 Northern Mariana 56. N 0 Islands MP 57. Canada CAN N 0 Aggregate Other 58. 0 0 0 OT XXX 0 0 0 0 0 .(4,329,527) 1,290,454,254 59. 1.286.124.727 Subtotal XXX 0 0 0 0 0 Reporting Entity 60. Contributions for Employee Benefit Plans XXX 61. Totals (Direct Business) (4,329,527) 1,290,454,254 0 0 0 1,286,124,727 0 XXX DETAILS OF WRITE-INS 58001. XXX 58002. XXX 58003 58998. Summary of remaining write-ins for Line 58 from overflow page. XXX ..0 ..0 ..0 .0 .0 .0 ..0 .0 Totals (Lines 58001 through 58003 plus 58998)(Line 58 58999 above)
(a) Active Status Counts 0 0 0 0 0 0 0 0 XXX

L - Licensed or Chartered - Licensed Insurance carrier or domiciled RRG	1	R - Registered - Non-domiciled RRGs0
E - Eligible - Reporting entities eligible or approved to write surplus lines in the state	0	Q - Qualified - Qualified or accredited reinsurer0
N - None of the above - Not allowed to write business in the state	56	

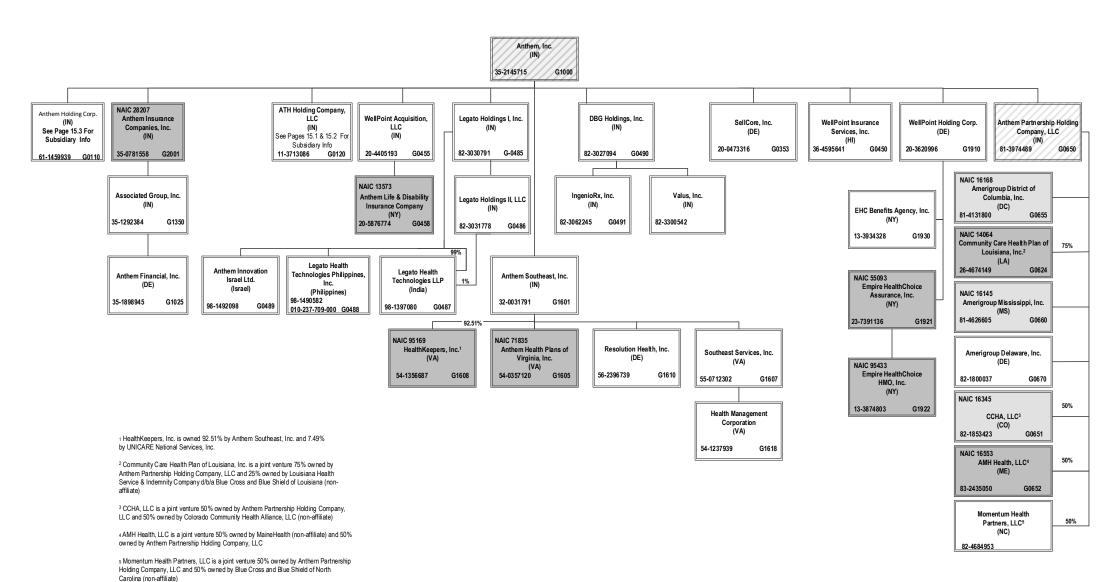
SCHEDULE Y – INFORMATION CONCERNING ACTIVITIES OF INSURER MEMBERS OF A HOLDING COMPANY GROUP PART 1 – ORGANIZATIONAL CHART

BCBSA Licensee

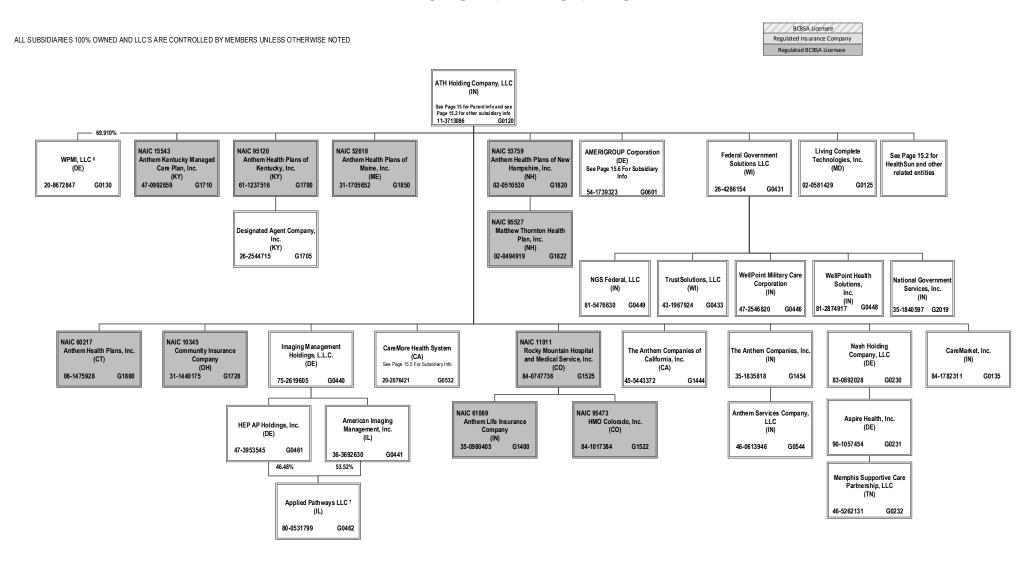
Regulated Insurance Company

Regulated BCBSA Licensee

ALL SUBSIDIARIES 100% OWNED AND LLC'S ARE CONTROLLED BY MEMBERS UNLESS OTHERWISE NOTED



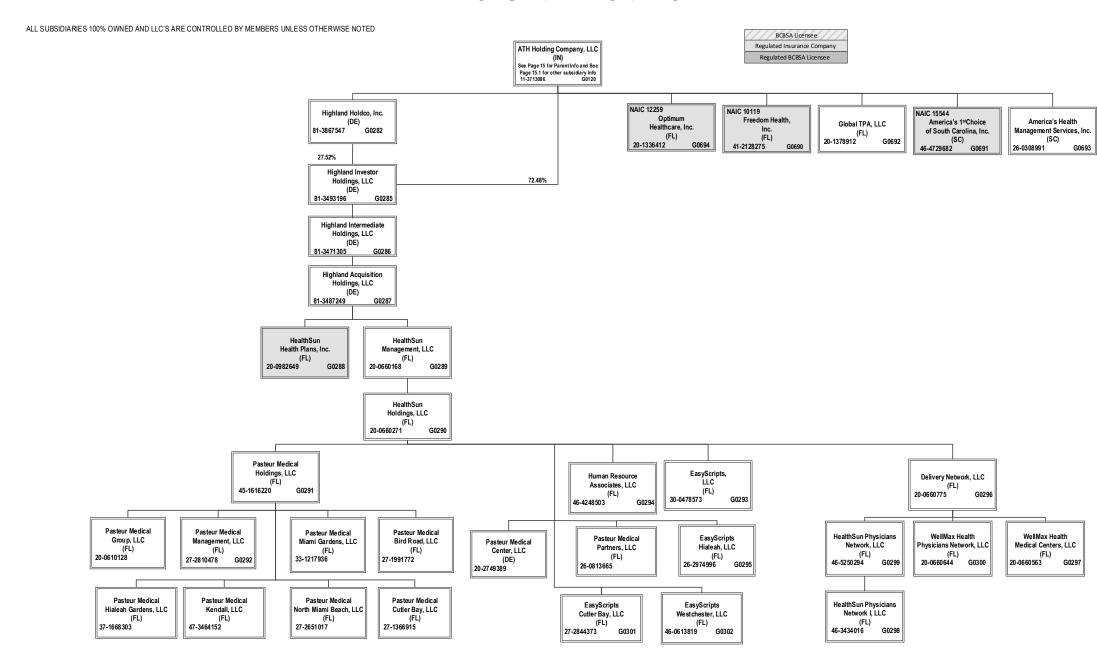
SCHEDULE Y – INFORMATION CONCERNING ACTIVITIES OF INSURER MEMBERS OF A HOLDING COMPANY GROUP PART 1 – ORGANIZATIONAL CHART



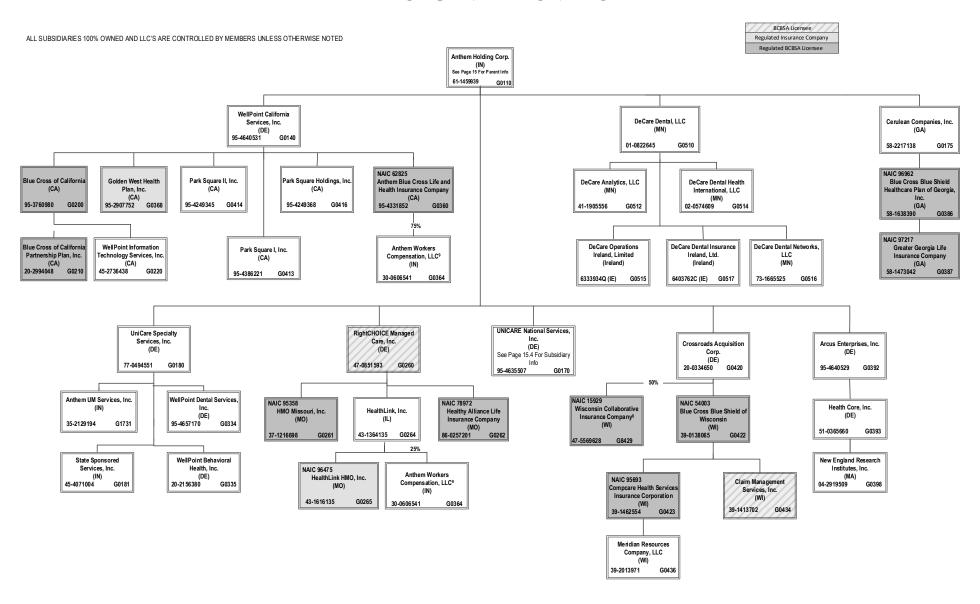
^{6 30.09%} of WPMI, LLC is owned by unaffiliated investors

⁷ Applied Pathways LLC is owned 53.52% by AIM and 46.48% by HEP AP Holdings, Inc.

SCHEDULE Y – INFORMATION CONCERNING ACTIVITIES OF INSURER MEMBERS OF A HOLDING COMPANY GROUP PART 1 – ORGANIZATIONAL CHART



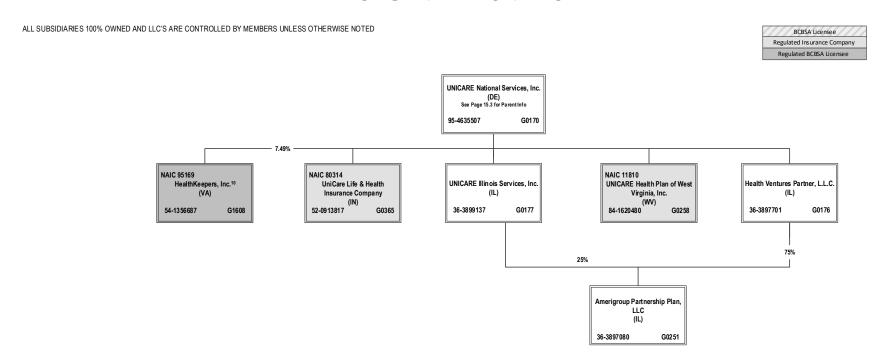
SCHEDULE Y – INFORMATION CONCERNING ACTIVITIES OF INSURER MEMBERS OF A HOLDING COMPANY GROUP PART 1 – ORGANIZATIONAL CHART



^{8 50%} of WCIC is owned by Aurora Health Care, Inc. (non-affiliate). Not consolidated for accounting purposes.

⁹ Anthem Workers' Compensation LLC is owned 75% by Anthem Blue Cross Life and Health Insurance Company and 25% by HealthLink, Inc.

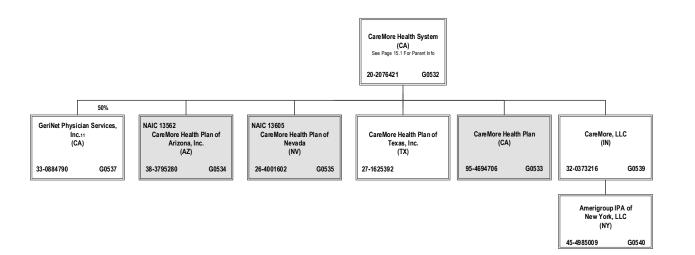
SCHEDULE Y – INFORMATION CONCERNING ACTIVITIES OF INSURER MEMBERS OF A HOLDING COMPANY GROUP PART 1 – ORGANIZATIONAL CHART



SCHEDULE Y – INFORMATION CONCERNING ACTIVITIES OF INSURER MEMBERS OF A HOLDING COMPANY GROUP PART 1 – ORGANIZATIONAL CHART

BCBSA Licensee
Regulated Insurance Company
Regulated BCBSA Licensee

ALL SUBSIDIARIES 100% OWNED AND LLC'S ARE CONTROLLED BY MEMBERS UNLESS OTHERWISE NOTED



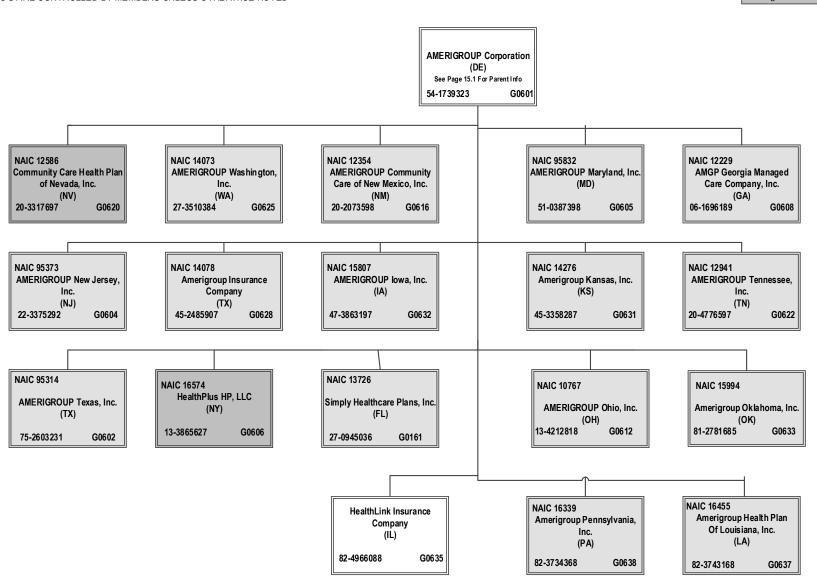
SCHEDULE Y – INFORMATION CONCERNING ACTIVITIES OF INSURER MEMBERS OF A HOLDING COMPANY GROUP PART 1 – ORGANIZATIONAL CHART

ALL SUBSIDIARIES 100% OWNED AND LLC'S ARE CONTROLLED BY MEMBERS UNLESS OTHERWISE NOTED

BCBSA Licensee

Regulated Insurance Company

Regulated BCBSA Licensee



SCHEDULE Y

PART 1A - DETAIL OF INSURANCE HOLDING COMPANY SYSTEM

				PA	ווחו	A - DE I AI	L OF INSURANC	∕⊏ ſ	JOLU	ING COMPANT	SISIEIVI				
1	2	3	4	5	6	7	8	9	10	11	12	13	14	15	16
											Type	If		l l	
											of Control	Control		l l	
											(Ownership,	is		ls an	
						Name of Securities			Relation-		Board,	Owner-		SCA	
						Exchange		Domi-	ship		Management,	ship		Filina	
		NAIC				if Publicly Traded	Names of	ciliary	to		Attorney-in-Fact,	Provide		Re-	
Group		Company	ID	Federal		(U.S. or	Parent, Subsidiaries	Loca-	Reporting	Directly Controlled by	Influence,	Percen-	Ultimate Controlling	quired?	
Code	Group Name	Code	Number	RSSD	CIK	International)	Or Affiliates	tion	Entity	(Name of Entity/Person)	Other)	tage	Entity(ies)/Person(s)	(Y/N)	*
	Anthem. Inc.	Code	36-3692630	nood	0001156039	international)	American Imaging Management, Inc.	IL	NIA	Imaging Management Holdings, L.L.C.	Ownership	100.000	Anthem. Inc.	(1/N)	
1 100/	Arrthem, Inc.		30-3092030		0001130039		America's 1st Choice of South Carolina, Inc.	!	NI A	Imaging management hordings, L.L.C.	Owner Strip	100.000	Anthem, Inc.	N	
. 0671	Anthem, Inc.	15544	46-4729682		0001156039		America's ist onotce of South Caroffna, Inc.	SC	14	ATH Holding Company, LLC	Ownership	100.000	Anthem, Inc.	N	
	Anthem. Inc.		26-0308991		0001156039		America's Health Management Services, Inc	SC	NIA	ATH Holding Company, LLC	Ownership	100.000	Anthem. Inc.	N	
007 1	Airtheil, Inc.		20-0300331		0001130033		AMERIGROUP Community Care of New Mexico, Inc.		NI //	Ann nording company, LLC	Owner strip		Anthem, mc.		
0671	Anthem. Inc.	12354	20-2073598		0001156039		Amendado dominante y dare di new mexico, inc.	NM	IA	AMERIGROUP Corporation	Ownership	100.000	Anthem. Inc.	N	
	Anthem. Inc.		54-1739323		0001156039		AMERIGROUP Corporation	DE	UDP	ATH Holding Company, LLC	Ownership	100.000	Anthem, Inc.	N	
	Anthem. Inc.		82-1800037		0001156039		AMERIGROUP Delaware. Inc.	DE	NIA	Anthem Partnership Holding Company, LLC	Ownership	100.000	Anthem. Inc.	N	1
0671	Anthem, Inc.	16168	81-4131800		0001156039		Amerigroup District of Columbia, Inc.	DC	IA	Anthem Partnership Holding Company, LLC	Ownership	_100.000	Anthem, Inc.	N	
0671	Anthem, Inc.	16455	82-3743168		0001156039		Amerigroup Health Plan of Louisiana, Inc	LA	IA	AMERIGROUP Corporation	Ownership	100.000	Anthem, Inc.	N	
	Anthem, Inc.	14078	45-2485907		0001156039		Amerigroup Insurance Company	TX	IA	AMERIGROUP Corporation	Ownership	100.000	Anthem, Inc.	N	
0671	Anthem, Inc.	15807	47-3863197		0001156039		AMERIGROUP Iowa, Inc.	IA	IA	AMERIGROUP Corporation	Ownership	100.000	Anthem, Inc.	N	
	Anthem, Inc.		45-4985009		0001156039		Amerigroup IPA of New York, LLC	NY	NI A	CareMore, LLC	Ownership	100.000	Anthem, Inc.	N	
0671	Anthem, Inc.	14276	45-3358287		0001156039		Amerigroup Kansas, Inc.	KS	IA	AMERIGROUP Corporation	Ownership	100.000	Anthem, Inc.	N	
	Anthem, Inc.		51-0387398		0001156039		AMERIGROUP Maryland, Inc.	MD	IA	AMERIGROUP Corporation	Ownership	100.000	Anthem, Inc.	N	
	Anthem, Inc.		81-4626605		0001156039		Amerigroup Mississippi, Inc.	MS	IA	Anthem Partnership Holding Company, LLC	Ownership	100.000	Anthem, Inc.		
	Anthem, Inc.		22-3375292		0001156039		AMERIGROUP New Jersey, Inc	NJ	IA	AMERIGROUP Corporation	Ownership	100.000	Anthem, Inc.	N	
	Anthem, Inc.		13-4212818		0001156039		AMERIGROUP Ohio, Inc.	OH	IA	AMERIGROUP Corporation	Ownership	100.000	Anthem, Inc.		
	Anthem, Inc.		81-2781685		0001156039		AMERIGROUP Oklahoma, Inc.	0K	IA	AMERIGROUP Corporation	Ownership	100.000	Anthem, Inc.		
	Anthem, Inc.		36-3897080		0001156039		Amerigroup Partnership Plan, LLC	IL	NI A	Health Ventures Partner, L.L.C.	Ownership	75.000	Anthem, Inc.	N	
	Anthem, Inc.		36-3897080		0001156039		Amerigroup Partnership Plan, LLC	IL	NI A	UNICARE Illinois Services, Inc.	Ownership	25.000	Anthem, Inc.	N	
	Anthem, Inc.		82-3734368		0001156039		Amerigroup Pennsylvania, Inc.	PA	IA	AMERIGROUP Corporation	Ownership	100.000	Anthem, Inc.		
	Anthem, Inc.		20-4776597 75-2603231		0001156039		AMERIGROUP Tennessee, Inc.	TN	RE	AMERIGROUP Corporation	Ownership	100.000	Anthem, Inc.	N N	
	Anthem, Inc.								IA	AMERIGROUP Corporation		100.000			
	Anthem, Inc.		27-3510384 06-1696189		0001156039		AMERIGROUP Washington, Inc.	WA GA	IA	AMERIGROUP Corporation	Ownership	100.000	Anthem, Inc.	N N	
	Anthem, Inc.		83-2435050		0001156039		AMH Health, LLC	GA	IA	Anthem Partnership Holding Company, LLC	Ownership	50.000	Anthem, Inc.	N	0102
1 /00/	Arrithem, Inc.	10000			0001130039		Anthem Blue Cross Life and Health Insurance	ME	IA	Anthem Parthership Hording Company, LLC	ownership	000.000	Anthem, Inc.	N	0102
0671	Anthem. Inc.	62825	95-4331852		0001156039		Company	CA	I.A.	WellPoint California Services, Inc.	Ownership	100.000	Anthem. Inc.	N	
	Anthem, Inc.		35-1898945		0001156039		Anthem Financial. Inc.	DE	NIA	Associated Group. Inc.	Ownership	100.000	Anthem. Inc.		
	Anthem. Inc.		61-1237516		0001156039		Anthem Health Plans of Kentucky, Inc.	KY	IA	ATH Holding Company, LLC	Ownership	100.000	Anthem. Inc.	N	1
	Anthem, Inc.		31-1705652		0001156039		Anthem Health Plans of Maine. Inc.	ME	IA	ATH Holding Company, LLC	Ownership	100.000	Anthem, Inc.	N	
	Anthem, Inc.		02-0510530		0001156039		Anthem Health Plans of New Hampshire. Inc.	NH	IA	ATH Holding Company, LLC	Ownership	100.000	Anthem. Inc.		1
0671	Anthem, Inc.		54-0357120	40003317	0001156039		Anthem Health Plans of Virginia, Inc.	VA	IA.	Anthem Southeast, Inc.	Ownership	100,000	Anthem, Inc.		
	Anthem, Inc.	60217	06-1475928		0001156039		Anthem Health Plans, Inc.	CT	IA	ATH Holding Company, LLC	Ownership	100.000	Anthem, Inc.	N	
0671	Anthem, Inc.		61-1459939		0001156039		Anthem Holding Corp.	IN	NI A	Anthem, Inc.	Ownership	100.000	Anthem, Inc.	N	
						New York Stock Exchange									
	Anthem, Inc.		35-2145715	.	0001156039	(NYSE)	Anthem, Inc.	IN	UIP		.		Anthem, Inc.	N	
	Anthem, Inc.		98-1492098		0001156039		Anthem Innovation Israel Ltd		NI A	Legato Holdings I, Inc.	Ownership	100.000	Anthem, Inc.	N	
	Anthem, Inc.		35-0781558	.	0001156039		Anthem Insurance Companies, Inc	IN	IA	Anthem, Inc.	Ownership	100.000	Anthem, Inc.	N	4
	Anthem, Inc.		47-0992859		0001156039		Anthem Kentucky Managed Care Plan, Inc	KY	IA	ATH Holding Company, LLC	Ownership	100.000	Anthem, Inc.	N	
0671	Anthem, Inc.	13573	20-5876774		0001156039		Anthem Life & Disability Insurance Company	NY	IA	WellPoint Acquisition, LLC	Ownership	100.000	Anthem, Inc.	N	
1	l	1		1			1		l	Rocky Mountain Hospital and Medical	I				
	Anthem, Inc.		35-0980405	-	0001156039		Anthem Life Insurance Company	IN	IA	Service, Inc.	Ownership	100.000	Anthem, Inc.		4
	Anthem, Inc.		81-3974489		0001156039		Anthem Partnership Holding Company, LLC	DE	NI A	Anthem, Inc.	Ownership	100.000	Anthem, Inc.		
	Anthem, Inc.		46-0613946	-	0001156039		Anthem Services Company, LLC	IN	NI A	The Anthem Companies, Inc.	Ownership	100.000	Anthem, Inc.	N	·
	Anthem, Inc.		32-0031791		0001156039		Anthem Southeast, Inc.	IN IN	NI A	Anthem, Inc.	Ownership	100.000	Anthem, Inc.	N	
0671	Anthem, Inc.		35-2129194	-	0001156039		Anthem UM Services, Inc.	IN	NI A	UNICARE Specialty Services, Inc Anthem Blue Cross Life and Health Insurance	Ownership	100.000	Anthem, Inc.	N	1
0671	Anthem. Inc.		30-0606541	1	0001156039		Anthem Workers' Compensation, LLC	IN	NIA	Company	Ownership	75.000	Anthem. Inc.	N	0109
	Anthem, Inc.		30-0606541	1	0001156039		Anthem Workers' Compensation, LLC	IN	NIA	HealthLink, Inc.	Ownership	25.000	Anthem. Inc.		0109
	Anthem, Inc.		80-0531799		0001156039		Applied Pathways, LLC	IL	NI A	American Imaging Management, Inc.	Owner Strip	53.520	Anthem. Inc.		0109
	Anthem, Inc.		80-0531799		0001156039		Applied Pathways, LLC	IL	NIA	HEP AP Holdings, Inc.	Ownership	46.480	Anthem, Inc.		0108
	Anthem, Inc.		95-4640529		0001156039		Arcus Enterprises, Inc.	DE	NIA	Anthem Holding Corp.	Ownership	100.000	Anthem. Inc.	N	0 100
I I I	AITERIOR, IIIC.		620000-		6000011000		nious Littorpriscs, Illo.	UL	INI /	AITTION INTUING OULD.	Umilion on II P	100.000		IV	4

SCHEDULE Y

PART 1A - DETAIL OF INSURANCE HOLDING COMPANY SYSTEM

				PA		A - DE I AI	L OF INSURANC	,⊏ I	TOLL	ING COMPANT	SISIEIVI				
1	2	3	4	5	6	7	8	9	10	11	12	13	14	15	16
											Type	If			1
											of Control	Control			1
											(Ownership,	is		ls an	1
						Name of Securities			Relation-		Board.	Owner-		SCA	1
						Exchange		Domi-	ship		Management,	ship		Filing	1
		NAIC				if Publicly Traded	Names of	ciliary	to		Attorney-in-Fact,	Provide		Re-	1
Group		Company	ID	Federal		(U.S. or	Parent. Subsidiaries	Loca-	Reporting	Directly Controlled by	Influence.	Percen-	Ultimate Controlling	quired?	1
Code	Group Name	Code	Number	RSSD	CIK	International)	Or Affiliates	tion	Entity	(Name of Entity/Person)	Other)	tage	Entity(ies)/Person(s)	(Y/N)	*
0671	Anthem. Inc.	Code	90-1057454	กออบ	0001156039	international)	Aspire Health, Inc.	DE	NIA	Nash Holding Company, LLC	Ownership	100.000	Anthem. Inc.	(1/N)	
0671	Anthem, Inc.		. 35-1292384		0001156039		Associated Group, Inc.	IN	NIA	Anthem Insurance Companies, Inc.	Ownership	100.000	Anthem, Inc.	N	
	Anthem, Inc.		11-3713086		0001156039		ATH Holding Company, LLC	IN	UIP	Anthem Inc.	Ownership	100.000	Anthem. Inc.	NN.	
1 100	Airtheil, Ilic.		. 11-37 13000		0001130033		Blue Cross Blue Shield Healthcare Plan of	1110	ווע	Airtheil, Ilic.	ownership		Airtheil, Ilic.		
0671	Anthem, Inc.	96962	58-1638390		0001156039		Georgia, Inc.	GA	IA	Cerulean Companies, Inc.	Ownership	100.000	Anthem. Inc.	N	1
0671	Anthem. Inc.	54003	39-0138065		0001156039		Blue Cross Blue Shield of Wisconsin	WI	IA	Crossroads Acquisition Corp.	Ownership	100.000	Anthem. Inc.	N	
	Anthem, Inc.		95-3760980		0001156039		Blue Cross of California	CA	IA	WellPoint California Services, Inc.	Ownership	100.000	Anthem, Inc.	N	0101
							Blue Cross of California Partnership Plan,			·	·				1
0671	Anthem, Inc.		20-2994048		0001156039		Inc.	CA	IA	Blue Cross of California	Ownership	100.000	Anthem, Inc.		0101
0671	Anthem, Inc.		. 84-1782311		0001156039		CareMarket, Inc.	IN	NI A	ATH Holding Company, LLC	Ownership	100.000	Anthem, Inc.	N	
0671	Anthem, Inc.		95-4694706		0001156039		CareMore Health Plan	CA	IA	CareMore Health System	Ownership	100.000	Anthem, Inc.	N	0101
0671	Anthem, Inc.	13562	38–3795280		0001156039		CareMore Health Plan of Arizona, Inc	AZ	IA	CareMore Health System	Ownership	100.000	Anthem, Inc.		
0671	Anthem, Inc.	13605	26-4001602		0001156039		CareMore Health Plan of Nevada	NV	IA	CareMore Health System	Ownership	100.000	Anthem, Inc.	N	·
0671	Anthem, Inc.		27-1625392		0001156039		CareMore Health Plan of Texas, Inc.	TX	NI A	CareMore Health System	Ownership	100.000	Anthem, Inc.	N	
0671	Anthem, Inc.		32-0373216		0001156039		CareMore, LLC	IN	NI A	CareMore Health System	Ownership	100.000	Anthem, Inc.	N	{
0671	Anthem, Inc.		. 20-2076421 58-2217138		0001156039		CareMore Health System	CA	NI A NI A	ATH Holding Company, LLC	Ownership	100.000	Anthem, Inc.		
0671 0671	Anthem, Inc.		. 39-1413702		0001156039		Cerulean Companies, Inc.	WI	NIA NIA	Blue Cross Blue Shield of Wisconsin	Ownership	100.000	Anthem, Inc.	NN	
	Anthem, Inc.	16345	82-1853423		0001156039		CCHA. LLC	CO	NIA	Anthem Partnership Holding Company, LLC	Ownership	50.000	Anthem, Inc.		0102
ו /סע	Arithem, Inc.	10343	02-1000420		0001100039		Community Care Health Plan of Louisiana, Inc.			Anthem Partnership hording company, LLC	ownership	000.000	Arrthem, Inc.		0 102
0671	Anthem. Inc.	14064	26-4674149		0001156039		Community care nearth Francis Louistana, Inc.	LA	IA	Anthem Partnership Holding Company, LLC	Ownership	75.000	Anthem. Inc.	N	0104
0671	Anthem. Inc.	12586	20-3317697		0001156039		Community Care Health Plan of Nevada, Inc	NV	IA	AMERIGROUP Corporation	Ownership	100.000	Anthem. Inc.	N	0104
	Anthem. Inc.	10345	31-1440175		0001156039		Community Insurance Company	0H	IA	ATH Holding Company, LLC	Ownership	100.000	Anthem, Inc.	N	
	,						Compcare Health Services Insurance			l locating company, 220					
0671	Anthem, Inc.	95693	39-1462554		0001156039		Corporation	WI	IA	Blue Cross Blue Shield of Wisconsin	Ownership	100.000	Anthem, Inc.	N	
0671	Anthem, Inc.		20-0334650		0001156039		Crossroads Acquisition Corp.	DE	NI A	Anthem Holding Corp.	Ownership	100.000	Anthem, Inc.	N	
0671	Anthem, Inc.		82-3027094		0001156039		DBG Holdings, Inc.	IN	NI A	Anthem, Inc.	Ownership	100.000	Anthem, Inc.		
0671	Anthem, Inc.		41-1905556		0001156039		DeCare Analytics, LLC	MN	NI A	DeCare Dental, LLC	Ownership	100.000	Anthem, Inc.	N	
0671	Anthem, Inc.		. 02-0574609		0001156039		DeCare Dental Health International, LLC	MN	NI A	DeCare Dental, LLC	Ownership	100.000	Anthem, Inc.	N	
0671	Anthem, Inc.				0001156039		DeCare Dental Insurance Ireland, Ltd.	IRL	NI A	DeCare Dental, LLC	Ownership	100.000	Anthem, Inc.		
0671	Anthem, Inc.		73-1665525		0001156039		DeCare Dental Networks, LLC	MN	NI A	DeCare Dental, LLC	Ownership	100.000	Anthem, Inc.	N	
0671 0671	Anthem, Inc.		01-0822645		0001156039		DeCare Dental, LLC	MN	NIA NIA	Anthem Holding Corp. DeCare Dental, LLC	Ownership	100.000	Anthem, Inc.	N	
0671	Anthem, Inc.		20-0660775		0001156039		Delivery Network, LLC	FL	NIA	HealthSun Holdings. LLC	Ownership	100.000	Anthem, Inc.	N N	
0671	Anthem, Inc.		26-2544715		0001156039		Designated Agent Company, Inc.	KY	NIA	Anthem Health Plans of Kentucky, Inc.	Ownership	100.000	Anthem. Inc.	N	
0671	Anthem, Inc.		27-2844373		0001156039		EasyScripts Cutler Bay, LLC	FL	NIA	HealthSun Holdings, LLC	Ownership	100.000	Anthem, Inc.	NN.	
	Anthem, Inc.		26-2974996		0001156039		EasyScripts Higleah, LLC	FL	NIA	HealthSun Holdings, LLC	Ownership	100.000	Anthem. Inc.	N	
0671	Anthem. Inc.	l	30-0478573		0001156039		EasyScripts LLC	FL	NI A	HealthSun Holdings, LLC	Ownership	100.000	Anthem. Inc.	N	
0671	Anthem, Inc.		46-0613819		0001156039		EasyScripts Westchester, LLC	FL	NI A	HealthSun Holdings, LLC	Ownership	100.000	Anthem, Inc.	N	
0671	Anthem, Inc.		13-3934328		0001156039		EHC Benefits Agency, Inc.	NY	NI A	WellPoint Holding Corp	Ownership	100.000	Anthem, Inc.	N	1
0671	Anthem, Inc.	55093	23-7391136		0001156039		Empire HealthChoice Assurance, Inc.	NY	IA	WellPoint Holding Corp	Ownership	100.000	Anthem, Inc.	N	
0671	Anthem, Inc.	95433	13-3874803		0001156039		Empire HealthChoice HMO, Inc	NY	IA	Empire HealthChoice Assurance, Inc	Ownership	100.000	Anthem, Inc.	N	1
0671	Anthem, Inc.		26-4286154		0001156039		Federal Government Solutions, LLC	WI	NI A	ATH Holding Company, LLC	Ownership	100.000	Anthem, Inc.	N	
0671	Anthem, Inc.	10119	41–2128275		0001156039		Freedom Health, Inc.	FL	IA	ATH Holding Company, LLC	Ownership	100.000	Anthem, Inc.	N	
0671	Anthem, Inc.		. 33-0884790		0001156039		GeriNet Physician Services, Inc.	CA	NI A	CareMore Health System	Ownership	50.000	Anthem, Inc.	N	0102
0671	Anthem, Inc.		. 20-1378912		0001156039		Global TPA, LLC	FL	NI A	ATH Holding Company, LLC	Ownership	100.000	Anthem, Inc.	N	
0671	Anthem, Inc.		95-2907752		0001156039		Golden West Health Plan, Inc.	CA	IA	WellPoint California Services, Inc.	Ownership	100.000	Anthem, Inc.	N	0101
0074	Andhan Inc	97217	E0 4470040		0001156039		Onester Oceanic Life Incomes Oce	04	1.4	Blue Cross Blue Shield Healthcare Plan of	Ownership	100.000	Andrew Inc	N	1
0671 0671	Anthem, Inc.		58-1473042		0001156039		Greater Georgia Life Insurance Company Health Core. Inc.	GA	IA NIA	Georgia, Inc.	Ownership	100.000	Anthem, Inc.	N N	
J6/1 0671	Anthem, Inc.		54-1237939		0001156039		Health Management Corporation	VA	NI A	Southeast Services, Inc.	Ownership	100.000	Anthem. Inc.	NN	
0671	Anthem, Inc.		. 36-3897701		0001156039		Health Ventures Partner, L.L.C.	IL	NIA	UNICARE National Services, Inc.	Ownership	100.000	Anthem. Inc.	N	
	Anthem, Inc.	95169	54-1356687		0001156039		HealthKeepers, Inc.	VA	IA	Anthem Southeast, Inc.	Ownership	92.510	Anthem, Inc.	NN.	
	Anthem. Inc.	95169	54-1356687		0001156039		HealthKeepers, Inc.	VA	IA	UNICARE National Services. Inc.	Ownership	7.490	Anthem. Inc.	N	

SCHEDULE Y

PART 1A - DETAIL OF INSURANCE HOLDING COMPANY SYSTEM

				ГА	ווחו	A - DE I AI	L OF INSURANC	, C I	HOLL	ING COMPAINT	SISIEI				
1	2	3	4	5	6	7	8	9	10	11	12	13	14	15	16
											Type	If			
											of Control	Control			
											(Ownership,	is		ls an	
						Name of Securities			Relation-		Board.	Owner-		SCA	
						Exchange		Domi-	ship		Management,	ship		Filing	
		NAIC				if Publicly Traded	Names of	ciliary			Attorney-in-Fact,	Provide		Re-	
			ID	Fastanal			Parent. Subsidiaries		to	Diversity Operatorally of the co	Influence.	Percen-	Lillation and a Company little of		
Group	O N	Company		Federal	0114	(U.S. or		Loca-	Reporting	Directly Controlled by			Ultimate Controlling	quired?	
Code	Group Name	Code	Number	RSSD	CIK	International)	Or Affiliates	tion	Entity	(Name of Entity/Person)	Other)	tage	Entity(ies)/Person(s)	(Y/N)	
0671	Anthem, Inc.	96475	43-1616135		0001156039		HealthLink HMO, Inc.	MO	IA	HealthLink, Inc.	Ownership	100.000	Anthem, Inc.	N	
0671	Anthem, Inc.		. 43-1364135		0001156039		HealthLink, Inc.	IL	NI A	RightCHOICE Managed Care, Inc.	Ownership	100.000	Anthem, Inc.	N	
0671	Anthem, Inc.		82-4966088		0001156039		HealthLink Insurance Company	IL	NIA	AMERIGROUP Corporation	Ownership	100.000	Anthem, Inc.	N	
0671	Anthem, Inc.	10122	. 13-3865627		0001156039		HealthPlus HP, LLC HealthSun Health Plans, Inc.	NY	IA	AMERIGROUP Corporation	Ownership	100.000	Anthem, Inc.	N	0100
0671	Anthem, Inc.	10122	20-0982649		0001156039			FL	IA	Highland Acquisition Holdings, LLC	Ownership	100.000	Anthem, Inc.	N	
0671 0671	Anthem, Inc.		20-0660271		0001156039		HealthSun Holdings, LLC HealthSun Management, LLC	FL	NIA NIA	HealthSun Management, LLC	Ownership	100.000	Anthem, Inc.	N N	
0671	Anthem. Inc.		46-5250294		0001156039		HealthSun Physicians Network, LLC	FL	NIA	Highland Acquisition Holdings, LLC Delivery Network, LLC	Ownership	100.000	Anthem, Inc.	NN	
0671			46-3434016		0001156039				NIA		Ownership	100.000	Anthem, Inc.		
0671	Anthem, Inc.	78972	86-0257201		0001156039		HealthSun Physicians Network I, LLC Healthy Alliance Life Insurance Company	FL	NIA	HealthSun Physicians Network, LLC RightCHOICE Managed Care, Inc.	Ownership	100.000	Anthem, Inc.	NN	
0671	Anthem, Inc.	70912	47-3953545		0001156039		HEP AP Holdings, Inc.	NO DE	NIA	Imaging Management Holdings, L.L.C.	Ownership	100.000	Anthem, Inc.	NN.	
0671	Anthem, Inc.		81-3867547		0001156039		Highland Holdco. Inc.	DE	NIA	ATH Holding Company, LLC	Ownership	100.000	Anthem. Inc.		
0671	Anthem, Inc.		81-3487249		0001156039		Highland Acquisition Holdings, LLC	DE	NI A	Highland Intermediate Holdings, LLC	Ownership	100.000	Anthem, Inc.	NN.	
0671	Anthem, Inc.		81-3471305		0001156039		Highland Intermediate Holdings, LLC	DE	NIA	Highland Investor Holdings, LLC	Ownership	100.000	Anthem, Inc.	NN.	
0671	Anthem, Inc.		. 81-3493196		0001156039		Highland Investor Holdings, LLC	DE	NIA	ATH Holding Company, LLC	Ownership	72.480	Anthem, Inc.	NN.	0107
0671	Anthem, Inc.		81-3493196		0001156039		Highland Investor Holdings, LLC	DE	NIA	Highland Holdco, Inc.	Ownership	27.520	Anthem, Inc.	NN	0107
1 100	Airtheil, Inc.		. 01-3493190		0001130039		Highland livestor holdings, LLC	UE	NIA	Rocky Mountain Hospital and Medical	owner strip	21.320	AITTHEIII, THE.		0 107
0671	Anthem. Inc.	95473	84-1017384		0001156039		HMO Colorado, Inc.	CO	IA	Service. Inc.	Ownership	100.000	Anthem. Inc.	N	
0671	Anthem, Inc.	95358	37-1216698		0001156039		HMO Missouri. Inc.	MO	IA	RightCHOICE Managed Care, Inc.	Ownership	100.000	Anthem. Inc.	N	
0671	Anthem, Inc.	90000	37-1210090		0001156039		Human Resource Associates, LLC	FL	NIA	HealthSun Holdings, LLC	Ownership		Anthem, Inc.	NN.	
0671	Anthem. Inc.		75–2619605		0001156039		Imaging Management Holdings, L.L.C.	PE	NIA	ATH Holding Company, LLC	Ownership	100.000	Anthem, Inc.	N	
0671	Anthem, Inc.		82-3062245		0001156039		IngenioRX, Inc.	IN	NIA	DBG Holdings, Inc.	Ownership	100.000	Anthem, Inc.	N	
0671	Anthem, Inc.		98-1397080		0001156039		Legato Health Technologies LLP	IN	NI A	Legato Holdings I, Inc.	Ownership	100.000	Anthem, Inc.		0105
1 100	Airtheil, Ilic.		30-1037000		0001130033		Legato Health Technologies Philippines, Inc.	114	NI /	Legato norumgs 1, mc.	owner strip		AITTHEIII, THE.		0 103
0671	Anthem, Inc		98-1490582		0001156039		Legate nearth reclinerogres intrippines, me.	PHL	NIA	Legato Holdings I. Inc.	Ownership	100.000	Anthem. Inc.	N	0106
0671	Anthem. Inc.		82-3030791		0001156039		Legato Holdings I, Inc.	IN	NIA	Anthem. Inc.	Ownership	100.000	Anthem. Inc.	N	0100
0671	Anthem, Inc.		82-3031178		0001156039		Legato Holdings II, LLC	IN	NI A	Legato Holdings I, Inc.	Ownership	100.000	Anthem. Inc.	N	
0671	Anthem. Inc.		02-0581429		0001156039		Living Complete Technologies, Inc.	MD	NIA	ATH Holding Company, LLC	Ownership	100.000	Anthem. Inc.	N	
	,,,,,,,,,,,,,,,,,,,,,,,,,,,,,,,,,,,,,,,		. 02 000 20				Ziring comprete resimeregree, mer			Anthem Health Plans of New Hampshire, Inc.			7.11(1)(1)(1)		
0671	Anthem. Inc.	95527	02-0494919		0001156039		Matthew Thornton Health Plan, Inc.	NH	IA	The state of the s	Ownership	100.000	Anthem. Inc.	N	
0671	Anthem. Inc.		46-5262131		0001156039		Memphis Supportive Care Partnership, LLC	TN	NIA	Nash Holding Company, LLC	Ownership	100.000	Anthem. Inc.	N	
	,									Compcare Health Services Insurance			,		
0671	Anthem. Inc.		39-2013971		0001156039		Meridian Resource Company, LLC	WI	NI A	Corporation	Ownership	100.000	Anthem. Inc.	N	
0671	Anthem, Inc.		82-4684953		0001156039		Momentum Health Partners, LLC	NC	NI A	Anthem Partnership Holding Company, LLC	Ownership	50.000	Anthem, Inc.	N	0102
0671	Anthem, Inc.		. 83-0892028		0001156039		Nash Holding Company, LLC	DE	NI A	ATH Holding Company, LLC	Ownership	100.000	Anthem, Inc.	N	
0671	Anthem, Inc.	.	35-1840597	.	0001156039		National Government Services, Inc.	IN	NI A	Federal Government Solutions, LLC	Ownership	100.000	Anthem, Inc.	N	
0671	Anthem, Inc.		. 04-2919509		0001156039		New England Research Institute, Inc.	MA	NI A	Health Core, Inc.	Ownership	100.000	Anthem, Inc.	N	
0671	Anthem, Inc.	.	81-5476630		0001156039		NGS Federal, LLC	IN	NI A	Federal Government Solutions, LLC	Ownership	100.000	Anthem, Inc.	N	ļl
0671	Anthem, Inc.	12259	20-1336412		0001156039		Optimum Healthcare, Inc.	FL	IA	ATH Holding Company, LLC	Ownership	100.000	Anthem, Inc.	N	
0671	Anthem, Inc.		95-4249368	.	0001156039		Park Square Holdings, Inc.	CA	NI A	WellPoint California Services, Inc	Ownership	100.000	Anthem, Inc.	N	
0671	Anthem, Inc.		. 95-4386221		0001156039		Park Square I, Inc.	CA	NIA	WellPoint California Services, Inc.	Ownership	100.000	Anthem, Inc.	N	
0671	Anthem, Inc.		95-4249345	.	0001156039		Park Square II, Inc.	CA	NI A	WellPoint California Services, Inc	Ownership	100.000	Anthem, Inc	N	ļ
0671	Anthem, Inc.		27-1991772		0001156039		Pasteur Medical Birds Road, LLC	FL	NI A	Pasteur Medical Holdings, LLC	Ownership	100.000	Anthem, Inc.	N	
0671	Anthem, Inc.		. 20-2749389		0001156039		Pasteur Medical Center, LLC	DE	NI A	HealthSun Holdings, LLC	Ownership	100.000	Anthem, Inc.	N	
0671	Anthem, Inc.		27-1366915		0001156039		Pasteur Medical Cutler Bay, LLC	FL	NI A	Pasteur Medical Holdings, LLC	Ownership	100.000	Anthem, Inc.	N	
0671	Anthem, Inc.	.	20-0610128	-	0001156039		Pasteur Medical Group, LLC	FL	NI A	Pasteur Medical Holdings, LLC	Ownership	100.000	Anthem, Inc.	N	
0671	Anthem, Inc.		37-1668303		0001156039		Pasteur Medical Hialeah Gardens, LLC	FL	NI A	Pasteur Medical Holdings, LLC	Ownership	100.000	Anthem, Inc.	N	
0671	Anthem, Inc.		45-1616220	-	0001156039		Pasteur Medical Holdings, LLC	FL	NI A	HealthSun Holdings, LLC	Ownership	100.000	Anthem, Inc.	N	
0671	Anthem, Inc.		47-3464152		0001156039		Pasteur Medical Kendall, LLC	FL	NIA	Pasteur Medical Holdings, LLC	Ownership	100.000	Anthem, Inc.	N	
0671	Anthem, Inc.		27-2810478		0001156039		Pasteur Medical Management, LLC	FL	NI A	Pasteur Medical Holdings, LLC	Ownership	100.000	Anthem, Inc.	N	
0671	Anthem, Inc.		. 33-1217936		0001156039		Pasteur Medical Miami Gardens, LLC	FL	NI A	Pasteur Medical Holdings, LLC	Ownership	100.000	Anthem, Inc.	N	
0671	Anthem, Inc.	-	27-2651017		0001156039		Pasteur Medical North Miami Beach, LLC	FL	NI A	Pasteur Medical Holdings, LLC	Ownership	100.000	Anthem, Inc.	N	
0671	Anthem, Inc.		. 26-0813665 56-2396739		0001156039		Pasteur Medical Partners, LLC	FL	NI A	HealthSun Holdings, LLC	Ownership	100.000	Anthem, Inc.	N	
0671	Anthem, Inc.		20-2396/39		0001156039		Resolution Health, Inc.	DE	NI A	Anthem Southeast, Inc.	Ownership	100.000	Anthem, Inc.	N	

SCHEDULE Y

PART 1A - DETAIL OF INSURANCE HOLDING COMPANY SYSTEM

1	2	3	4	5 6	7	8	9	10	11	12	13	14	15	16
										Type	lf			
										of Control	Control			
										(Ownership,	is		ls an	
					Name of Securities			Relation-		Board.	Owner-		SCA	
					Exchange		Domi-	ship		Management,	ship		Filing	
		NAIC			if Publicly Traded	Names of	ciliary	to		Attorney-in-Fact,	Provide		Re-	
Group		Company	ID	Federal	(U.S. or	Parent. Subsidiaries	Loca-		Directly Controlled by	Influence.	Percen-	Ultimate Controlling	auired?	,
Code	Group Name	Code	Number	RSSD CIK	International)	Or Affiliates		Entity		Other)			(Y/N)	*
					international)		tion		(Name of Entity/Person)		tage	Entity(ies)/Person(s)	(Y/N)	
96/1	Anthem, Inc.		47-0851593			RightCHOICE Managed Care, Inc.	DE	NI A	Anthem Holding Corp.	Ownership	100.000	Anthem, Inc.	N	
						Rocky Mountain Hospital and Medical Service			1.70		400 000			
	Anthem, Inc.	11011	84-0747736	0001156039		Inc	CO	IA	ATH Holding Company, LLC	Ownership	100.000	Anthem, Inc.	N	
	Anthem, Inc.	40700	20-0473316			SellCore, Inc.	DE	NI A	Anthem, Inc.	Ownership	100.000	Anthem, Inc.	N	
	Anthem, Inc.	13726	27-0945036	0001156039		Simply Healthcare Plans, Inc.	FL	IA	AMERIGROUP Corporation	Ownership	100.000	Anthem, Inc.	N	
	Anthem, Inc.		55-0712302			Southeast Services, Inc.	VA	NI A	Anthem Southeast, Inc.	Ownership	100.000	Anthem, Inc.	N	
	Anthem, Inc.		45-4071004	0001156039		State Sponsored Services, Inc.	IN	NI A	UNICARE Specialty Services, Inc.	Ownership	100.000	Anthem, Inc.	N	
	Anthem, Inc.		35-1835818			The Anthem Companies, Inc.	IN		ATH Holding Company, LLC	Ownership	100.000	Anthem, Inc.	N	
	Anthem, Inc.		45-5443372			The Anthem Companies of California, Inc			ATH Holding Company, LLC	Ownership	100.000	Anthem, Inc.	N	
	Anthem, Inc.		43-1967924			TrustSolutions, LLC	WI	NI A	Federal Government Solutions, LLC	Ownership	100.000	Anthem, Inc.	N	
	Anthem, Inc.	11810	84-1620480			UNICARE Health Plan of West Virginia, Inc.	WV	IA	UNICARE National Services, Inc.	Ownership	100.000	Anthem, Inc.	N	
	Anthem, Inc.		36-3899137			UNICARE IIIinois Services, Inc.	IL	NI A	UNICARE National Services, Inc.	Ownership	100.000	Anthem, Inc.	N	
	Anthem, Inc.	80314	52-0913817			UNICARE Life & Health Insurance Company	IN	IA	UNICARE National Services, Inc.	Ownership	100.000	Anthem, Inc.	N	
	Anthem, Inc.		95-4635507			UNICARE National Services, Inc.	DE	NI A	Anthem Holding Corp.	Ownership	100.000	Anthem, Inc.	N	
	Anthem, Inc.		77-0494551			UNICARE Specialty Services, Inc.	DE	NI A	Anthem Holding Corp	Ownership	100.000	Anthem, Inc.	N	
	Anthem, Inc.		82-3300542			Valus, Inc.	IN	NI A	DBG Holdings, Inc.	Ownership	100.000	Anthem, Inc.	N	
	Anthem, Inc.		20-0660563			WellMax Health Medical Centers, LLC	FL	NI A	Delivery Network, LLC	Ownership	100.000	Anthem, Inc.	N	
	Anthem, Inc.		20-0660644			WellMax Health Physicians Network, LLC	FL		Delivery Network, LLC	Ownership	100.000	Anthem, Inc.	N	
	Anthem, Inc.		20-4405193			WellPoint Acquisition, LLC	IN	NI A	Anthem, Inc.	Ownership	100.000	Anthem, Inc.	N	
	Anthem, Inc.		20-2156380			WellPoint Behavioral Health, Inc.	DE	NI A	UNICARE Specialty Services, Inc.	Ownership	100.000	Anthem, Inc.	N	
	Anthem, Inc.		95-4640531			WellPoint California Services, Inc	DE	NI A	Anthem Holding Corp	Ownership	100.000	Anthem, Inc.	N	
	Anthem, Inc.		95-4657170			WellPoint Dental Services, Inc.	DE		UNICARE Specialty Services, Inc.	Ownership	100.000	Anthem, Inc.	N	
	Anthem, Inc.		81-2874917			WellPoint Health Solutions, Inc	DE		Federal Government Solutions, LLC	Ownership	100.000	Anthem, Inc.	N	
0671	Anthem, Inc.		20-3620996	0001156039		WellPoint Holding Corp	DE	NI A	Anthem, Inc.	Ownership	100.000	Anthem, Inc.	N	
						WellPoint Information Technology Services,								
	Anthem, Inc.		45-2736438			Inc	CA		Blue Cross of California	Ownership		Anthem, Inc.	N	
	Anthem, Inc.		36-4595641			WellPoint Insurance Services, Inc	HI	NI A	Anthem, Inc.	Ownership	100.000	Anthem, Inc.	N	
	Anthem, Inc.		47-2546820			WellPoint Military Care Corporation	IN	NI A	Federal Government Solutions, LLC	Ownership	100.000	Anthem, Inc.	N	
	Anthem, Inc.	15929	47-5569628			Wisconsin Collaborative Insurance Company	WI	IA	Crossroads Acquisition Corp.	Ownership	50.000	Anthem, Inc.	N	0102
0671	Anthem, Inc.		20-8672847			WPMI, LLC	DE	NI A	ATH Holding Company, LLC	Ownership	69.910	Anthem, Inc.	N	0103
				1										

Asterisk	Explanation
0100	Insurer is deemed to be an insurance affiliate in column 10, but does not have an NAIC Company Code in column 3 because it is regulated by the New York State Department of Health.
0101	Insurer is deemed to be an insurance affiliate in column 10, but does not have an NAIC Company Code in column 3 because it is regulated by the California Department of Managed Health Care.
0102	50% owned by unaffiliated investors
0103	30.09% owned by unaffiliated investors
0104	25% owned by an unaffiliated investor
0105	Legato Health Technologies LLP is a Limited Liability Partnership formed under the laws of India, and is 99% owned by Legato Holdings I, Inc. an Indiana corporation, and 1% owned by Legato Holdings II, LLC, an Indiana Limited Liability company.
0106	Legato Health Technologies Philippines, Inc. was incorporated under with the Republic of the Philippines, and is 100% owned by Legato Holdings I, Inc. an Indiana corporation.
0107	Highland Investor Holding LLC is a Limited Liability Company formed under the laws of Delaware, and is 72.48% owned by Anthem Holding Company, LLC. an Indiana limited liability company, and 27.52% owned by Highland Holdco, Inc., a Delaware corporation.
0108	Applied Pathways, LLC is a Limited Liability Company formed under the laws of Illinois, and is 53.52% owned by American Imaging Management, Inc. an Illinois limited liability company, and 46.48% owned by HEP AP Holdings, Inc., a Delaware corporation.
0109	Anthem Worker's Compensation, LLC is owned 75% by Anthem Blue Cross Life and Health Insurance Company and 25% by HealthLink, Inc.

SUPPLEMENTAL EXHIBITS AND SCHEDULES INTERROGATORIES

The following supplemental reports are required to be filed as part of your statement filing. However, in the event that your company does not transact the type of business for which the special report must be filed, your response of NO to the specific interrogatory will be accepted in lieu of filing a "NONE" report and a bar code will be printed below. If the supplement is required of your company but is not being filed for whatever reason enter SEE EXPLANATION and provide an explanation following the interrogatory questions.

		_	Response
1.	Will the Medicare Part D Coverage Supplement be filed with the state of domicile and the NA	C with this statement?	NO
	Explanation:		
1.			
1.	Bar Code: Medicare Part D Coverage Supplement [Document Identifier 365]		18 18 18 18 18 18 18 18



OVERFLOW PAGE FOR WRITE-INS

Additional Write-ins for Liabilities Line 23

Addition	oditional write-ins for Liabilities Line 23												
			Current Period		Prior Year								
		1	2	3	4								
		Covered	Uncovered	Total	Total								
2304.	Other Liabilities	40,200		40,200	12,882								
2305.	Discrepant Members	57,508		57,508									
2397.	Summary of remaining write-ins for Line 23 from overflow page	97,708	0	97,708	12,882								

SCHEDULE A - VERIFICATION

Real Estate

		1	2
			Prior Year Ended
		Year to Date	December 31
1.	Book/adjusted carrying value, December 31 of prior year		
2.	Cost of acquired:		
	2.1 Actual cost at time of acquisition		
	2.2 Additional investment made after acquisition		
3.	Current year change in encumbrances		
4.	Total gain (loss) on disposals		
5.	Deduct amounts received on disposals		
6.	Total foreign exchange change in book/adjusted yill as		
7.	Deduct current year's other than temporary impaigent recognitions are seen and the second sec		
8.	Deduct current year's depreciation		
9.	Book/adjusted carrying value at the end of current period (Lines 1+2+3+4-5+6-7-8)		
10.	Deduct total nonadmitted amounts		
11.	Statement value at end of current period (Line 9 minus Line 10)		

SCHEDULE B - VERIFICATION

Mortgage Loans

	Mongage Loans	1	2
		•	Prior Year Ended
		Year to Date	December 31
1.	Book value/recorded investment excluding accrued interest, December 31 of prior year		
2.	Cost of acquired:		
	2.1 Actual cost at time of acquisition		
	2.2 Additional investment made after acquisition		
3.	Capitalized deferred interest and other		
4.	Accrual of discount		
5.	Unrealized valuation increase (decrease)		
6.	Total gain (loss) on disposals		
7.	Deduct amounts received on disposals	-	
8.	Deduct amortization of premium and mortgage in the state of the land ammitment less than the state of the sta	-	
9.	Total foreign exchange change in book value/recalled in the lent studing and the steep and the state of the s	-	
10.	Deduct current year's other than temporary impalent recent zed		
11.	Book value/recorded investment excluding accrued interest at end of current period (Lines 1+2+3+4+5+6-7-8+9-10)		
12.	Total valuation allowance		
13.	Subtotal (Line 11 plus Line 12)		
14.	Deduct total nonadmitted amounts		
15.	Statement value at end of current period (Line 13 minus Line 14)		

SCHEDULE BA - VERIFICATION

Other Long-Term Invested Assets

	Other Long-Term invested Assets		
	-	1	2
			Prior Year Ended
		Year to Date	December 31
1.	Book/adjusted carrying value, December 31 of prior year		
2.	Cost of acquired:		
	2.1 Actual cost at time of acquisition		
	2.2 Additional investment made after acquisition		
3.	Capitalized deferred interest and other		
4.	Accrual of discount		
5.	Unrealized valuation increase (decrease)		
6.	Total gain (loss) on disposals		
7.	Deduct amounts received on disposals		
8.	Deduct amortization of premium and depreciation		
9.	Total foreign exchange change in book/adjusted carrying value		
10.	Deduct current year's other than temporary impairment recognized		
11.	Book/adjusted carrying value at end of current period (Lines 1+2+3+4+5+6-7-8+9-10)		
12.	Deduct total nonadmitted amounts		
13.	Statement value at end of current period (Line 11 minus Line 12)		

SCHEDULE D - VERIFICATION

Bonds and Stocks

		1	0
		l	Duis 11 Va su Funda d
			Prior Year Ended
		Year to Date	December 31
1.	Book/adjusted carrying value of bonds and stocks, December 31 of prior year	442,564,363	459,038,226
2.	Cost of bonds and stocks acquired	202,692,209	145,979,847
3.	Accrual of discount		228,656
4.	Unrealized valuation increase (decrease)	4,655,317	(5,466,658)
5.	Total gain (loss) on disposals	204,438	1,297,477
6.	Deduct consideration for bonds and stocks disposed of	139,707,628	155,715,846
7.	Deduct amortization of premium	1,712,919	2,974,535
8.	Total foreign exchange change in book/adjusted carrying value		
9.	Deduct current year's other than temporary impairment recognized		
10.	Total investment income recognized as a result of prepayment penalties and/or acceleration fees	81,450	177, 196
11.	Book/adjusted carrying value at end of current period (Lines 1+2+3+4+5-6-7+8-9+10)	508,980,702	442,564,363
12.	Deduct total nonadmitted amounts		
13.	Statement value at end of current period (Line 11 minus Line 12)	508,980,702	442,564,363

SCHEDULE D - PART 1B

Showing the Acquisitions, Dispositions and Non-Trading Activity
During the Current Quarter for all Bonds and Preferred Stock by NAIC Designation

Sum	g the Current Quarter to	2	3	4	5	6	7	8
	Book/Adjusted		6		Book/Adjusted	Book/Adjusted	Book/Adjusted	Book/Adjusted
	Carrying Value Beginning	Acquisitions During	Dispositions During	Non-Trading Activity During	Carrying Value End of	Carrying Value End of	Carrying Value End of	Carrying Value December 31
NAIC Designation	of Current Quarter	Current Quarter	Current Quarter	Current Quarter	First Quarter	Second Quarter	Third Quarter	Prior Year
· ·								
BONDS								
1. NAIC 1 (a)	252,705,410	9,807,336	11, 114,662	(2,611,333)	254,426,799	252,705,410	248,786,751	252,035,441
2. NAIC 2 (a)	91,737,446	9,346,796	7,998,004	3,240,022	84,694,936	91,737,446	96,326,260	82,831,189
3. NAIC 3 (a)	98,965,735	7, 135, 865	4,251,209	(950,220)	94,362,187	98,965,735	100,900,171	92,670,672
4. NAIC 4 (a)	13,671,790	0	231,543	(659,233)	14,071,198	13,671,790	12,781,014	14,477,895
5. NAIC 5 (a)	265.308	0	0	416.146	267.551	265.308	681.454	549, 166
6. NAIC 6 (a)	0			ŕ	0	0	0	•
7. Total Bonds	457,345,689	26.289.997	23.595.418	(564.618)	447,822,671	457,345,689	459,475,650	442,564,363
7. Total Bollas	101,010,000	20,200,001	20,000,110	(001,010)	111,022,011	101,010,000	100, 110,000	112,001,000
PREFERRED STOCK								
8. NAIC 1	0				0	0	0	0
9. NAIC 2	0				0	0	0	0
10. NAIC 3	0				0	0	0	0
11. NAIC 4	0				0	0	0	0
12. NAIC 5	0				0	0	0	٥
13. NAIC 6					0	٥	0	۰
			0		0	0		0
14. Total Preferred Stock		0	3	-	0	0	0	0
15. Total Bonds and Preferred Stock	457,345,689	26,289,997	23,595,418	(564,618)	447,822,671	457,345,689	459,475,650	442,564,363

(a) Book/Adjusted Carrying Value column for the end of the current reporting period includes the following amount of short-term and cash equivalent bonds by NAIC designation:

NAIC 1 \$ ______0; NAIC 2 \$ _____0; NAIC 3 \$ _____0 NAIC 4 \$ _____0; NAIC 5 \$ _____0; NAIC 6 \$ _____0

Schedule DA - Part 1 - Short-Term Investments

NONE

Schedule DA - Verification - Short-Term Investments

NONE

Schedule DB - Part A - Verification - Options, Caps, Floors, Collars, Swaps and Forwards

NONE

Schedule DB - Part B - Verification - Futures Contracts

NONE

Schedule DB - Part C - Section 1 - Replication (Synthetic Asset) Transactions (RSATs) Open NONE

Schedule DB-Part C-Section 2-Reconciliation of Replication (Synthetic Asset) Transactions Open **NONE**

Schedule DB - Verification - Book/Adjusted Carrying Value, Fair Value and Potential Exposure of Derivatives

NONE

SCHEDULE E - PART 2 - VERIFICATION

(Cash Equivalents)

	, , ,	1	2
		Year To Date	Prior Year Ended December 31
1.	Book/adjusted carrying value, December 31 of prior year	1,396,592	5,205,666
2.	Cost of cash equivalents acquired	780,626,961	804,833,170
3.	Accrual of discount		
4.	Unrealized valuation increase (decrease)		
5.	Total gain (loss) on disposals	7,499	
6.	Deduct consideration received on disposals	780,015,155	808,642,244
7.	Deduct amortization of premium		
8.	Total foreign exchange change in book/adjusted carrying value		
9.	Deduct current year's other than temporary impairment recognized		
10.	Book/adjusted carrying value at end of current period (Lines 1+2+3+4+5-6-7+8-9)	2,015,897	1,396,592
11.	Deduct total nonadmitted amounts		
12.	Statement value at end of current period (Line 10 minus Line 11)	2,015,897	1,396,592

Schedule A - Part 2 - Real Estate Acquired and Additions Made **NONE**

Schedule A - Part 3 - Real Estate Disposed **NONE**

Schedule B - Part 2 - Mortgage Loans Acquired and Additions Made **NONE**

Schedule B - Part 3 - Mortgage Loans Disposed, Transferred or Repaid

NONE

Schedule BA - Part 2 - Other Long-Term Invested Assets Acquired and Additions Made NONE

Schedule BA - Part 3 - Other Long-Term Invested Assets Disposed, Transferred or Repaid NONE

SCHEDULE D - PART 3

Show All Long-Term Bonds and Stock Acquired During the Current Quarter

			Show All L	ong-Term Bonds and Stock Acquired During the Current Quarter					
1	2	3	4	5		7	8	9	10 NAIC Designation and Admini- strative
									Symbol/
OLIOID			Б.	Number				Paid for Accrued	Market
CUSIP Identification	Description	Foreign	Date Acquired	Shares Name of Vendor Stock	-	Actual Cost	Par Value	Interest and Dividends	Indicator (a)
	AT&T INC 3.600% 02/17/23	roreign	08/22/2019	US Bancorp		522,110	500,000		2FE
07274N-AE-3	BAYER US FINANCE II LLC SERIES 144A 3.875% 12/15/23		08/22/2019	Morgan Stanley		2,099,120	2,000,000	15,285	
	CIGNA CORP SERIES WI 3.750% 07/15/23		08/27/2019	Tax Free Exchange		1,541,282	1,542,000	6,746	
	CAPITAL ONE MUTI ASSET EXECU SERIES 2019-A3 CLASS A 2.060% 08/15/28		08/28/2019	RBC		909,758	910,000	0	1FE
	CENTERPOINT ENERGY INC 2.500% 09/01/24		08/12/2019	Bank of America		537,085 390.000	538,000 390.000	0 0	
	DIAMOND SPORTS GR DIAMON SERIES 144A 5.375% 08/15/26		07/18/2019	J P Morgan		640,000	640.000	0	
25278X-AE-9	DIAMONDBACK ENERGY INC		08/12/2019	Tax Free Exchange		459,015	460,000	6,130	
	DISCOVER BANK 2.450% 09/12/24		09/09/2019	Citigroup Global Markets		509,786	510,000	0	2FE
	EXTENDED STAY AMERICA SERIES 144A 4.625% 10/01/27		09/10/2019	Deutsche Bank		860,000	860,000	0	3FE
	FREEPORT-MCMORAN C&G 5.450% 03/15/43		08/01/2019	Morgan Stanley		637,500 2.047.043	680,000 2.000.000	14,412	
	IRON MOUNTAIN INC SERIES 144A 4.875% 09/15/29		09/04/2019	Bony/Barclays Capital Inc			550.000	12,40 <i>1</i>	3FE
	MPLX LP SERIES 144A 6.375% 05/01/24		09/05/2019	Tax Free Exchange		120,000	120,000	3,018	
55336V-BC-3	MPLX LP SERIES 144A 5.250% 01/15/25		09/05/2019	Tax Free Exchange		630,572	630,000	6,248	
	MPT OPER PARTNERSP FINL		07/17/2019	Bony/Barclays Capital Inc		925,350	930,000	0	
	OCCIDENTAL PETROLEUM COR 2.700% 08/15/22		08/06/2019	Banc of America Securities		1, 198, 716	1,200,000	0	2FE
	PRIME SECSRVC BRW FINANC SERIES 144A 5.750% 04/15/26			Deutsche Bank		204,000 L	200,000 544,000	256	3FE 2FE
	ROPER TECHNOLOGIES INC 2.350% 09/15/24		08/19/2019	J P Morgan		343, 130	380.000		
	RYDER SYSTEM INC SERIES MTN 2.500% 09/01/24		08/01/2019	US Bancorp		739.401	740.000	0	2FE
	TEGNA INC SERIES 144A 5.000% 09/15/29		09/11/2019	J P Morgan			750,000	0	3FE
	VOYA CLO LTD SERIES 2016-2A CLASS A1R 144A 3.453% 07/19/28			CS First Boston		1,250,000	1,250,000	0	1FE
	WALMART INC 2.550% 04/11/23		08/22/2019	CS First Boston		5,475,725	5,350,000	51 , 159	
	WESTERN GAS PARTNERS 5.450% 04/01/44		08/19/2019 09/10/2019	Various		651,109 L	710,000 160.000	15,009	2FE
	1011778 BC NEW RED FIN SERIES 144A 3.875% 01/15/28	Λ		Morgan Stanley		400,000	400.000		3FE
	GLOBAL AIR LEASE CO LTD SERIES 144A 6.500% 09/15/24	D	07/26/2019	Morgan Stanley		1,160,000	1,160,000	0	3FE
	otal - Bonds - Industrial and Miscellaneous (Unaffiliated)			3		26,289,999	26,104,000	131.180	XXX
	- Bonds - Part 3					26,289,999	26,104,000	131,180	XXX
8399998. Total	- Bonds - Part 5					XXX	XXX	XXX	XXX
8399999. Total	- Bonds					26.289.999	26,104,000	131.180	XXX
8999997. Total	- Preferred Stocks - Part 3					0	XXX	0	XXX
	- Preferred Stocks - Part 5					XXX	XXX	XXX	XXX
	- Preferred Stocks					0	XXX	Λ	XXX
	FRANKLIN TEMPLETON GLOBAL BOND	1	08/15/2019	Direct 4,60	09.280.230	50.237.615	7000	0	L
	SPRINT NEXTEL CORP		07/01/2019		00,000.000	0		0	L
	TEMPLETON GLOBAL BOND R6		09/16/2019	Direct	17,360.180	185,754		0	L
	TEMPLETON GLOBAL BOND R6		09/10/2019	Tax Free Exchange	09,280.230	50,237,615		0	L
	otal - Common Stocks - Industrial and Miscellaneous (Unaffiliated)					100,660,984	XXX	0	XXX
9799997. Total	- Common Stocks - Part 3					100,660,984	XXX	0	XXX
9799998. Total	- Common Stocks - Part 5	<u> </u>				XXX	XXX	XXX	XXX
9799999. Total	- Common Stocks					100,660,984	XXX	0	XXX
9899999. Total	- Preferred and Common Stocks				j	100,660,984	XXX	0	XXX
9999999 - Tota	ls					126,950,983	XXX	131.180	XXX
						,,000		.01,100	1

⁽a) For all common stock bearing the NAIC market indicator "U" provide: the number of such issues

SCHEDULE D - PART 4

					Show All Lo	ng-Term Bo	nds and Stoc	k Sold, Red	deemed or C	Otherwise	Disposed o	of During th	ne Current	Quarter							
1	2	3	4	5	6	7	8	9	10	Cl	nange In Boo	k/Adjusted	Carrying Va	lue	16	17	18	19	20	21	22
										11	12	13	14	15							NAIC
																					Desig-
													Total	Total							nation
												Current	Change in	Foreign							and
									D: 1/		_	Year's	Book/	Exchange	Book/				Bond		Admini-
									Prior Year	l	Current	Other Than		Change in	Adjusted	_Foreign			Interest/	Stated	strative
011010									Book/	Unrealized		Temporary	Carrying	Book	Carrying	Exchange			Stock	Con-	Symbol
CUSIP		1_ 1			Number of				Adjusted	Valuation	(Amor-	Impairment	Value	/Adjusted	Value at	Gain	Gain	Total Gain	Dividends	tractual	/Market
Ident-	5	For-	Disposal	Name	Shares of	Consid-	5 1/ 1	Actual	Carrying	Increase/	tization)/	Recog-	(11 + 12 -	Carrying	Disposal	(Loss) on	(Loss) on	(Loss) on	Received	Maturity	Indicator
ification	Description	eign	Date	of Purchaser	Stock	eration	Par Value	Cost	Value	(Decrease)		nized	13)	Value	Date	Disposal	Disposal	Disposal	DuringYear	Date	(a)
36179R-BW-8 36179R-D7-1	GNMA II POOL MA2753 3.000% 04/20/45		09/01/2019 . 09/01/2019 .	Paydown		55,295 126,207	55,295 126,207	56,401 131,177	56,358	0	(1,062)	0	(1,062)	0	55, 295 126, 207	0	0	0	1,111 2,958	04/20/2045 05/20/2045	. 1
36179R-D/-1	GNMA 11 POOL MA2826 3.500% 05/20/45		09/01/2019 .	Paydown		48,321	48,321	50,435	50,366	u	(4,802)	0	(4,802)	0	48,321	0	0		2,958	09/20/2045 09/20/2045	1
36179S-GK-7	GNMA 11 POOL MA3802 3.000% 07/20/46		09/01/2019 .	Paydown						0	(1,667)	0	(1,667)	0		0	0	0	1,727	07/20/2046	1
36179U-Q6-2	GNMA II POOL MA5877 4.500% 04/20/49		09/01/2019 .	Paydown		25,852	25,852	26,925	0	0	(1,072)	0	(1,072)	0	25,852	0	0	0	413	_04/20/2049	. 1
36180J-V6-8	GNMA POOL AD6937 3.500% 03/20/43		09/01/2019 _	Paydown		5,897	5,897	6,380	6,334	0	(436)	0	(436)	0	5,897	0	0	0	138	03/20/2043	. 1
36180K-B2-6	GNMA POOL AD7257 3.500% 03/15/43		09/01/2019 .	Paydown		48,422	48,422	52,145 9,670	51,898	0	(3,475)	0	(3,475)	0	48,422	0	0	0	1,001	03/15/2043	. 1
3620AC-Z3-1 36297F-RQ-7	GNMA POOL 726262 5.000% 09/15/39		09/01/2019 . 09/01/2019 .	Paydown		8,791 2,178	8,791 2,178	9,670	9,621 2,476		(829)	0	(829)		8,791 2,178	٥	0		277 80	09/15/2039 07/15/2039	1
	Subtotal - Bonds - U.S. Governments		93/01/2013 _	i ayuumi		407 . 101	407 . 101	423,469	395.868	0	(15,686)	0	(15.686)	0	407 . 101	0	0	0		XXX	XXX
3128M7-W6-9	FHLMC POOL G05769 5.000% 12/01/39		09/01/2019 _	Paydown		11,217	11,217	12,396	12,311	0	(13,000)	0	(13,000)	0	11,217	0	0	0	374	12/01/2039	1
3128M9-K2-7	FHLMC GOLD POOL G07213 3.500% 11/01/42		09/01/2019 .	Paydown		19,204	19,204	20,384	20,308	0	(1,104)	0	(1, 104)	0	19,204	0	0	0	432	11/01/2042	. 1
	FHLMC GOLD POOL G07295 3.500% 05/01/42		09/01/2019 .	Paydown		85,952		87,758	0	0	(1,806)	0	(1,806)	0		0	0	0	1,054	05/01/2042	. 1
	FHLMC GOLD POOL G08564 4.500% 12/01/43		09/01/2019 .	Paydown		29,396	29,396	31, 109	31,035	0	(1,639)	0	(1,639)	0	29,396	0	0	0	830	12/01/2043	. 1
	FGLMC POOL A95259 4.000% 12/01/40		09/01/2019 .	Paydown		21, 109	21, 109	22,435	22,352	0	(1,242)	0	(1,242)	0	21,109	0	0	0	575	12/01/2040	. 1
3132L7-YL-7 3132M4-KD-6	FHLMC POOL V82515 3.500% 06/01/46 FHLMC GOLD POOL Q24192 4.000% 01/01/44		09/01/2019 . 09/01/2019 .	Paydown		56,348 140,462	56,348 140,462	59,623 149,526	59,508	u	(3, 160)		(3, 160)		56,348	ں ۱		U	1,309	06/01/2046 01/01/2044	1
31335A-2S-6	FHLMC GOLD POOL G60785 4.000% 08/01/46		09/01/2019 .	Paydown		100,338	100,338	106,060	105,926	0	(5,588)	0	(5,588)	0	100.338	0	0	0	2,686	08/01/2044	1
31335A-HN-1	FHLMC GOLD POOL G60237 4.500% 06/01/42		09/01/2019 .	Paydown		30,794	30,794	33, 174	33, 107	0	(2,312)	0	(2,312)	0	30,794	0	0	0	935	_06/01/2042	. 1
	FHLMC GOLD POOL G60714 4.000% 01/01/46		09/01/2019 _	Paydown		125,377	125,377	132,566	132,387	0	(7,010)	0	(7,010)	0	125,377	0	0	0	3,444	01/01/2046	. 1
31368H-M4-2	FNMA POOL 190379 5.500% 05/01/37		09/01/2019 .	Paydown		54,437	54,437	60,799	60,551	0	(6,114)	0	(6, 114)	0	54,437	0	0	0	2,026	05/01/2037	. 1
3136AD-3F-4	FNMA SERIES 2013-45 CLASS CB 4.000% 12/25/42		09/01/2019 .	Paydown		24,882	24,882	27,425	26,697	١ ,	(1,815)	,	(1,815)		24,882	0	0		650	12/25/2042	4
3 130AD=31 =4	FHLMC MULTIFAMILY STRUCTURED SERIES 4182		99/01/2019 _	rayuowii		24,002	24,002		20,097		(1,013)	0	(1,013)		24,002	0	0			12/23/2042	
3137B0-XC-3	CLASS KT 3.500% 05/15/41		09/01/2019 .	Paydown		32,398	32,398	35,066	34, 171	0	(1,772)	0	(1,772)	0	32,398	0	0	0	739	05/15/2041	. 1
3138AX-XV-8	FNMA POOL AJ6091 4.000% 12/01/41		09/01/2019 .	Paydown		30,110	30,110	32,229	32,031	0	(1,921)	0	(1,921)	0	30,110	0	0	0	803	12/01/2041	. 1
3138E1-HX-8	FNMA POOL AJ8345 4.000% 12/01/41		09/01/2019 .	Paydown		14,541	14,541	15,554	15,486	0	(946)	0	(946)	0	14,541	0	0	0	388	12/01/2041	.]
3138EB-HW-8 3138EG-HT-4	FNMA POOL AK6544 3.000% 04/01/27FNMA POOL AL0241 4.000% 04/01/41		09/01/2019 . 09/01/2019 .	Paydown		23,990 12,919	23,990 12,919	25,486 13,878	25,033 13,770		(1,043)	0	(1,043)	0	23,990	0	0		480 345	04/01/2027 04/01/2041	. 1
3138EK-AR-6	FNMA POOL AL2715		09/01/2019 .	Paydown		12,919	117,808	120,210		0	(2,402)	0	(2,402)	0	117,808		0	0	1,373	11/01/2042	1
3138EK-NK-7	FNMA POOL AL3093 3.500% 02/01/43		09/01/2019 .	Paydown		48, 150	48,150	51,009	50,768	0	(2,618)	0	(2,618)	0	48,150	0	0	0		02/01/2043	1
3138EK-RG-2	FNMA POOL AL3186 5.500% 03/01/39		09/01/2019 _	Paydown		3,047	3,047	3,380	3,363	0	(316)	0	(316)	0	3,047	0	0	0	114	03/01/2039	. 1
3138EK-U9-4	FNMA POOL AL3307 4.000% 11/01/42		09/01/2019 .	Paydown		34,739	34,739	36, 135	36,027	0	(1,288)	0	(1,288)	0	34,739	0	0	0	938	11/01/2042	. 1
3138EK-WE-1 3138EL-BR-3	FNMA POOL AL3344 4.500% 10/01/42 FNMA POOL AL3647 4.000% 12/01/42		09/01/2019 . 09/01/2019 .	Paydown		14,370 11,774	14,370 11,774	15,399 12,565	15,336	0	(966)	0	(966)	0	14,370 11,774	0	0	0	433 319	10/01/204212/01/2042	. 1
3138EP-DB-7	FNMA POOL AL6397		09/01/2019 _	Pavdown	-	157.957	157,957	12,303	164.703	0	(6.747)	0	(6,747)	0	157.957	0	0	0	3.686	01/01/2042	1
	FNMA POOL AL9243 4.500% 06/01/44		09/01/2019 .	Paydown		107,031	107,031	115,677	115,443	0	(8,412)	0	(8,412)	0	107,031	0	0	0	3,222	06/01/2044	1
	FNMA POOL AL8212 4.000% 01/01/43		09/01/2019 .	Paydown		121,250	121,250	126,517	0	0	(5,267)	0	(5,267)	٥	121,250	0	0	0		01/01/2043	. 1
	FNMA POOL AS0357 4.000% 09/01/43		09/01/2019 .	Paydown		71,096	71,096			ō	(4,440)	0	(4,440)	ō	71,096	0	0	ō	1,956	09/01/2043	. 1
3138WC-TN-3 3138WD-2D-2	FNMA POOL AS3256		09/01/2019 . 09/01/2019 .	Paydown		156,880 23,845	156,880 23,845	167,433 24,475	167,078 24,455	0	(10, 198)	0	(10, 198) (610)	0	156,880	0	0		4,309 521	09/01/2044 02/01/2045	1
3138WD-RW-3	FNMA POOL AS4371 3.500% 02/01/45FNMA POOL AS4100 4.500% 12/01/44		09/01/2019 .	Paydown	-	4,673	4,673	5, 115	5, 105	n	(432)	0	(432)	n	4,673	 N	0	n	141	12/01/2045 12/01/2044	1
3138WE-RK-7	FNMA POOL AS4989 3.500% 05/01/45		09/01/2019 .	Paydown		136,634	136,634	140,519	140,395	0	(3,761)	0	(3,761)	0	136,634	0	0	0	3,195	05/01/2045	. 1
3138WJ-GH-5	FNMA POOL AS8299 3.000% 11/01/46		09/01/2019 _	Paydown		118,667	118,667	118,092	118,101	0	565	0	565	0	118,667	0	0	0	2,379	11/01/2046	. 1
3138Y3-MT-5	FNMA POOL AX2169 4.000% 11/01/44		09/01/2019 .	Paydown	-	58,824	58,824	62,675	62,429		(3,605)	0	(3,605)	0	58,824	0	0	0	1,619	11/01/2044	.]
31402Q-2V-2 31403D-DX-4	FNMA POOL 735288 5.000% 03/01/35 FNMA POOL 745418 5.500% 04/01/36	-	09/01/2019 . 09/01/2019 .	Paydown		10 , 132	10 , 132 12 , 586	11,002 13,695	10,900 13,594	0 n	(769)	۵	(769)	0 n	10 , 132	0 n	0		339	03/01/2035 04/01/2036	1
31405U-VB-0	FNMA POOL 743416 3.300% 04/01/36	1	09/01/2019 .	Paydown		92,338	92,338	96,377		0	(3,881)	0	(3,881)	0	92,338	0	0	0	1.886	08/01/2036	1
3140H9-GH-0	FNMA POOL BJ7399 4.500% 11/01/48		09/01/2019 _	Paydown		68,085	68,085	70,138	70,129	0	(2,044)	0	(2,044)	0	68,085	0	0	0	2,273	11/01/2048	1
3140HB-FH-6	FNMA POOL BJ9167 4.000% 05/01/48		09/01/2019 .	Paydown		85,841	85,841	87,622	87,620	0	(1,779)	0	(1,779)	0	85,841	0	0		2,318	05/01/2048	. 1
3140J9-D4-0	FNMA POOL BM4622 4.000% 09/01/48		09/01/2019 .	Paydown		85,735				ō	115	0	115	ō	85,735	0	0	<u>0</u>	2,419	09/01/2048	. 1
3140J9-J9-3 3140J9-UP-4	FNMA POOL BM4787		09/01/2019 . 09/01/2019 .	Paydown		48,650 71,327	48,650 71,327	49,627 76,365	49,616 0	0	(966)	0	(966)	0	48,650 71,327	0	0	0	1,335 2,299	10/01/2033 02/01/2030	. 1
	FNMA POOL BM5089 5.500% 02/01/30 FNMA POOL 932389 4.500% 01/01/40	-	09/01/2019 .	Paydown	-		58, 173		63,089	n	(5,037)	n	(5,037)	n	58 . 173	 n	n	n		02/01/2030 01/01/2040	1
	FNMA POOL 932303 4.300% 01/01/40FNMA POOL 995245 5.000% 01/01/39		09/01/2019 .	Paydown		21,497	21,497	23,512	23,371	0	(1,874)	0	(1,874)	0	21,497	0	0	0		01/01/2040	1
	FNMA POOL 995722 5 000% 05/01/38		09/01/2019	Paydown		18 245	18 245	19 802	19 664	n	(1,419)	n	(1 419)	n	18 245	0	n	0		05/01/2038	1

SCHEDULE D - PART 4

					Show All Lo	ong-Term Bo	onds and Sto	ck Sold, Red	deemed or C	Otherwise [Disposed (of During t	he Current	Quarter							
1	2	3	4	5	6	7	8	9	10	Ch	ange In Bo	ok/Adjusted	Carrying Va	lue	16	17	18	19	20	21	22
										11	12	13	14	15							NAIC
																					Desig-
													Total	Total							nation
												Current	Change in	Foreign							and
												Year's	Book/	Exchange	Book/				Bond		Admini-
									Prior Year		Current	Other Than		Change in	Adjusted	Foreign			Interest/	Stated	strative
									Book/	Unrealized	Year's	Temporary		Book	Carrying	Exchange	Realized		Stock	Con-	Symbol
CUSIP					Number of				Adjusted	Valuation	(Amor-	Impairmen		/Adjusted	Value at	Gain	Gain	Total Gain	Dividends	tractual	/Market
Ident-		For-	Disposal	Name	Shares of	Consid-		Actual	Carrying	Increase/	tization)/	Recog-	(11 + 12 -	Carrying		(Loss) on	(Loss) on	(Loss) on	Received	Maturity	
ification	Description	eian	Date	of Purchaser	Stock	eration	Par Value	Cost	Value	(Decrease)	Accretion	nized	13)	Value	Date	Disposal	Disposal	Disposal	DuringYear	Date	(a)
31416Y-XY-9	FNMA POOL AB3394 4.500% 08/01/41	- 3	09/01/2019 .	Pavdown		30.114	30 . 114	32,725	32,519	0	(2,406)	0	(2,406)	0	30.114	0	0	0	837	08/01/2041	1
	FNMA POOL AB9068 3.500% 04/01/43		_09/01/2019	Paydown		7,001	7,001	7,438	7,398	0	(397)	0	(397)	0	7,001	0	0	0	163	.04/01/2043	
	FNMA POOL AB9069 3.500% 04/01/43		09/01/2019	Paydown		16,726	16,726	17,807	17,730	0	(1,004)	۵	(1,004)	٥	16,726	0	0	0	422	04/01/2043 .	1
	FNMA POOL MA1770 4.500% 02/01/44		09/01/2019 .	Paydown		13,834	13,834	14,848	14,803	0	(968)	00	(968)	0	13,834	0	0	0	417	02/01/2044 .	1
	FNMA POOL MA1166 3.500% 09/01/32		09/01/2019 _	Paydown		36,407	36,407 15,260	38,615	38,190	0	(1,783)		(1,783)	0	36,407	0	0	0	867	09/01/2032 .	
	FNMA POOL AE3525 4.000% 03/01/41		09/01/2019 _	Paydown		15,260	· · · · · ·	16,410	16,334		(1,073)		(1,073)		15,260		0		408	03/01/2041 _	
	Subtotal - Bonds - U.S. Special Reven	ues	00 /00 /0040	Diago lette: 0.0		2,692,170	2,692,170	2,832,111	2,411,823	0	(130,503)	0	(130,503)	0	2,692,170	0		0	,	XXX	XXX
00206R-GD-8	AT&T INC 3.312% 06/12/24		08/22/2019	Piper Jeffries & Co Redemption 100.0000		509,896	503,000	503,000	503,000	0	0	ļ	0	0	503,000	0	6,896	6,896	13,618	06/12/2024 .	2FE
02376T-AC-2	5.600% 07/15/20		07/15/2019	nedeliption 100.0000		84,411			85,044	599	(421)	n	178	n		n	(811)	(811)	4,727	_07/15/2020 _	3FE
	BAYER US FINANCE II LLC SERIES 144A 2.736%			-														(011)	,,,,,,,,,,,,,,,,,,,,,,,,,,,,,,,,,		
07274N-AC-7	06/25/21		08/22/2019	. Mizuho Securities USA		2,065,845	2,065,000	2,065,000	2,065,000	0	0	0	0	0	2,065,000	0	845	845	45,078	06/25/2021	2FE
109696-AA-2	BRINKS CO THE SERIES 144A 4.625% 10/15/27.		07/25/2019	. Wachovia Securities		1,040,400	1,020,000	973,625	926,925	48,931	2,297	0	51,228	0	978 , 153	0	62,247	62,247	37,216	10/15/2027 .	3FE
	CARMAX AUTO OWNER TRUST SERIES 2017-3 CLASS																				
14314W-AD-3	A3 1.970% 04/15/22		09/15/2019 _	Paydown		169,023	169,023	168,990	169,006	0	17	0	1/	0	169,023	0	0	0	2,224	04/15/2022 _	1FE
24704A-AC-0	DELL EQUIPMENT FINANCE TRUST SERIES 2018-1		09/23/2019	Davidawa		303,827	303,827	303,827	303,827	0	,			0	303,827	0			5,643	10/22/2020 .	1FE
247U4A-AU-U	CLASS A2B 144A 2.346% 10/22/20 DELTA AIRLINES SERIES 2007-1 CLASS B EETC		09/23/2019	Redemption 100.0000		303,827	303,821	303,827	303,827						303,827	0		0		10/22/2020 .	IFE
247367-BJ-3	8.021% 08/10/22		_08/10/2019 _	Tiedempt Toll 100.0000		130,988	130,988	153,584	144, 111	0	(1,937)	0	(1,937)	0	142,174	0	(11, 186)	(11, 186)	10,507	_08/10/2022 _	2FE
	DIAMOND SPORTS GR DIAMON SERIES 144A 5.375%			-							,,,,,,,,		,,,,,,,,								
25277L-AA-4	08/15/26		07/26/2019 .	. Stifel Nicolaus & Co		30,675	30,000	30,000	0	0	0	0	0	0	30,000	0	675	675	0	08/15/2026 .	3FE
	DIAMONDBACK ENERGY INC SERIES 144A 4.750%																				
25278X-AC-3	11/01/24		08/12/2019 _	Tax Free Exchange		<u>4</u> 59,015	460,000	458,850	443,900	15,014	101	0	15, 115	0	459,015	0	0	0	17,055	11/01/2024 _	3FE
200000 44 4	FIRST DATA CORPORATION SERIES 144A 5.000%		_08/03/2019 _	0-11 400 5000		007 000	000 000	004 000	000 500	17 040	(0.054)		45 500		005 000	0	(F 000)	(F 000)	01 700	04 /45 /0004	OFF
32008D-AA-4 35671D-AU-9	01/15/24 FREEPORT-MCMORAN C&G 3.550% 03/01/22		08/14/2019 .	. Call 102.5000 Corporate Action		287,000 1.018	280,000	291,900	269,500	17,643	(2,054))	15,589	0	285,089 930	٥	(5,089)	(5,089) 88	21,700	01/15/2024 . 03/01/2022 .	
35671D-BH-7	FREEPORT-MCMORAN C&G 4.000% 11/14/21		08/14/2019	Corporate Action		1,134,375	1,100,000	1,113,750	1,069,750	39,935	(2,026)	0	37,909	0	1,107,659	0	26,716	26,716	33,244	11/14/2021 .	
35671D-CB-9	FREEPORT-MCMORAN INC 6.875% 02/15/23		_09/03/2019 _			1,297,206	1,230,000	1,031,075	1,074,121	0	21,021	0	21,021	0	1,095,142	0	134,858	134,858	155,997	02/15/2023	3FE
	FRESENIUS MED CARE II SERIES 144A 4.750%																				
35802X-AJ-2	10/15/24		08/05/2019 _	. Mitsubishi Securities		216,400	200,000	210,000	206,433	0	(622)	0	(622)	0	205,812	0	10,589	10,589	7,653	10/15/2024 .	2FE
	GRUBHUB HOLDINGS INC SERIES 144A 5.500%								_	_	_	_		_		_					
40010P-AA-6	07/01/27		07/30/2019 _	J P Morgan		214,725	210,000	210,000	0	0	0	0	0	0	210,000	0	4,725	4,725	1,636	07/01/2027 _	3FE
404119-BN-8	HCA INC 5.000% 03/15/24		09/16/2019 .	Bony/Barclays Capital		650,940	600,000	633,000	594,000	26,640	(2,566)		24,074	0	618,074	0	32,866	32,866	30,250	03/15/2024 _	SEE
404113-DN-0	HALFMOON PARENT INC SERIES 144A 3.750%		05/ 10/2015 _	. 1110						20,040	(2,300)		24,074		010,074					95/ 15/ 2024 _	21 L
40573L-AL-0	07/15/23		_08/27/2019 _	Tax Free Exchange		1,541,282	1,542,000	1,541,183	1,541,183	0	99		99	0	1,541,282	0	0	0	54,613	_07/15/2023 _	2FE
	HYUNDAI CAPITAL AMERICA SERIES 144A 3.229%																				
44891A-AV-9	07/08/21		08/22/2019	. RBC		2,070,290	2,070,000	2,070,000	2,070,000	0	0	0	0	0	2,070,000	0	290	290	64,501	07/08/2021 .	
811054-AG-0	EW SCRIPPS CO SERIES 144A 5.125% 05/15/25		07/12/2019 _	Morgan Stanley		225,975	230,000	232,313	212, 175	19,565	(197)	٥	19,368	0	231,543	0	(5,568)	(5,568)	7,891	05/15/2025 .	4FE
040400 01 7	SOUTHERN CAL EDISON SERIES E 3.700%		07/10/0010	Citigroup Global Markets		1 010 700	1 750 000	1 710 000	1 710 705	_	0.700	_	0.700	_	1 745 500	^	07.057	07.057	64 070	00/01/0005	100
842400-GN-7	08/01/25 SPRINT SPECTRUM SPEC I SERIES A-1 3.360%		07/12/2019 .	Redemption 100.0000		1,812,790	1,750,000	1,712,393	1,712,795	٥	2,738		2,738		1,715,533		97,257	97,257	61,872	08/01/2025 .	IFE
85208N-AA-8	09/20/21		09/20/2019	neuenption 100.0000		28 , 125	28 , 125	28 , 125	28 , 123	n	n	n	n	n	28, 123	n	2	2	709	09/20/2021 _	2FE
88160Q-AM-5	ANDEAVOR LOGIS LP CORP 6.375% 05/01/24		09/05/2019 _	Tax Free Exchange		120, 120	120,000	120,000	120,000	0	0	0	0	0	120,000	0	120	120	6,843	_05/01/2024	
88160Q-AN-3	TESORO LOGISTICS LP CORP 5.250% 01/15/25		_09/05/2019	Tax Free Exchange		631,202	630,000	630,975	630,685	0	(114)	00	(114)	0	630,572	0	630	630	39,323	01/15/2025	
[UNITED AIR 2014 2 B PTT SERIES B 4.625%			Redemption 100.0000			ĺ											1			
90932Q-AB-2	09/03/22		09/03/2019 _	-		73,456	73,456	74,558	74,069		(101)	٥	(101)	0	73,968	0	(511)	(511)	3,397	09/03/2022 .	2FE
0004014 44 7	VERIZON OWNER TRUST SERIES 2016-2A CLASS A		00/20/2040	Paudawn		77 000	77 000	76 000	77 000	_		_		_	77 000	^	_	_	050	0E /00 /0004	100
92348M-AA-7	144A		09/20/2019 _	Paydown		77,006	77,006	76,998	77,003	l	3	ļ	3	ļ0	77,006	0	} ⁰	l	859	05/20/2021	1FE
92911U-AC-2	4.403% 07/19/28		08/16/2019 .	Paydown		400,000	400,000	400,000	400,000	n	n	n	n	n	400,000	n	n	n	15,615	_07/19/2028 _	1FE
	WALMART INC 2.199% 06/23/20		_08/22/2019 _	J P Morgan		5,349,465	5,350,000	5,350,000	5,350,000	0	0	0	0	0	5,350,000	0	(535)	(535)	96,724	06/23/2020 _	
	Subtotal - Bonds - Industrial and Misce	ellaneo				20,925,455	20,657,836	20,472,391	20,071,580	168.327	16.238	0	184.565	0	20,496,146	0	355, 104	355.104	738.929	XXX	XXX
	otal - Bonds - Part 4		(24,024,726	23,757,107	23,727,971	22,879,271	168,327	(129,951)	0		0	23,595,417	0		355, 104	814,702	XXX	XXX
	otal - Bonds - Part 5					XXX	XXX	XXX	XXX	XXX	XXX	XXX	XXX	XXX	XXX	XXX	XXX	XXX	XXX	XXX	XXX
5055550. I	סומו בטוועט דעונט					\\\\\	////\	////\	////\	////\	////\	\\\\\	\\\\\	////\	/V\/\	////\	////	////\	////	////	////

SCHEDULE D - PART 4

Show All Long-Term Bonds and Stock Sold, Redeemed or Otherwise Disposed of During the Current Quarter

					CHOW 7 th Eo	ng renn be	mus and Stoc	nt Cola, 11cc	cernea or c	Tillel Wise I	Sisposca (or During ti	ic Garrent	Quarter							
1	2	3	4	5	6	7	8	9	10	Ch	ange In Bo	ok/Adjusted	Carrying Val	ue	16	17	18	19	20	21	22
										11	12	13	14	15							NAIC
																					Desig-
													Total	Total							nation
												Current	Change in	Foreign							and
												Year's	Book/	Exchange	Book/				Bond		Admini-
									Prior Year		Current	Other Than		Change in	Adjusted	Foreign			Interest/	Stated	strative
									Book/	Unrealized	Year's	Temporary	,	Book	Carrying	Exchange	Realized		Stock	Con-	Symbol
CUSIP					Number of				Adjusted	Valuation	(Amor-	Impairment		/Adjusted	Value at	Gain	Gain	Total Gain	Dividends	tractual	/Market
Ident-		For-	Disposal	Name	Shares of	Consid-		Actual	Carrying		tization)/		(11 + 12 -	Carrying	Disposal	(Loss) on	(Loss) on	(Loss) on	Received	Maturity	
ification	Description	_		of Purchaser	Stock		Par Value			Increase/	,		`	, ,	Disposal				DuringYear	Date	(a)
		eign	Dale	oi Fuichasei	SIUCK	eration	rai value	Cost	value	(Decrease)	Accretion	nized	13)	Value	Dale	Disposal	Disposal	Disposal	Duffing real		(a)
8399999.	Fotal - Bonds					24,024,726	23,757,107	23,727,971	22,879,271	168,327	(129,951)	0	38,376	0	23,595,417	0	355, 104	355, 104	814,702	XXX	XXX
8999997.	Total - Preferred Stocks - Part 4					0	XXX	0	0	0	0	0	0	0	0	0	0	0	0	XXX	XXX
8999998.	Total - Preferred Stocks - Part 5					XXX	XXX	XXX	XXX	XXX	XXX	XXX	XXX	XXX	XXX	XXX	XXX	XXX	XXX	XXX	XXX
8999999.	Total - Preferred Stocks					0	XXX	0	0	0	0	0	0	0	0	0	0	0	0	XXX	XXX
384255-41-0	FRANKLIN TEMPLETON GLOBAL BOND		09/10/2019 _	Tax Free Exchange	4,609,280.000	50,237,615		50,237,615					0		50,237,615			0	237,615		L
9099999.	Subtotal - Common Stocks - Industr	ial and	Miscellaneo	us (Unaffiliated)		50,237,615	XXX	50,237,615	0	0	0	0	0	0	50,237,615	0	0	0	237,615	XXX	XXX
9799997.	Fotal - Common Stocks - Part 4					50,237,615	XXX	50,237,615	0	0	0	0	0	0	50,237,615	0	0	0	237,615	XXX	XXX
9799998.	Fotal - Common Stocks - Part 5					XXX	XXX	XXX	XXX	XXX	XXX	XXX	XXX	XXX	XXX	XXX	XXX	XXX	XXX	XXX	XXX
9799999.	Total - Common Stocks					50,237,615	XXX	50,237,615	0	0	0	0	0	0	50,237,615	0	0	0	237,615	XXX	XXX
9899999.	Total - Preferred and Common Stoc	ks				50,237,615	XXX	50,237,615	0	0	0	0	0	0	50,237,615	0	0	0	237,615	XXX	XXX
9999999 -	Totals					74,262,341	XXX	73,965,586	22,879,271	168.327	(129,951)	0	38.376	0	73,833,032	0	355, 104	355.104	1,052,317	XXX	XXX

⁽a) For all common stock bearing the NAIC market indicator "U" provide: the number of such issues.....

Schedule DB - Part A - Section 1 - Options, Caps, Floors, Collars, Swaps and Forwards Open **NONE**

Schedule DB - Part B - Section 1 - Futures Contracts Open NONE

Schedule DB - Part B - Section 1B - Brokers with whom cash deposits have been made **NONE**

Schedule DB - Part D - Section 1 - Counterparty Exposure for Derivative Instruments Open NONE

Schedule DB - Part D-Section 2 - Collateral for Derivative Instruments Open - Pledged By NONE

Schedule DB - Part D-Section 2 - Collateral for Derivative Instruments Open - Pledged To **NONE**

SCHEDULE DL - PART 1 SECURITIES LENDING COLLATERAL ASSETS Reinvested Collateral Assets Owned Current Statement Date Lessets reported in aggregate on Line 10 of the Assets page and not included on Schedules A, B, BA, D, DB and E)

CUSIP	2	3	4 NAIC Designation and Administrative Symbol/	5	6 Book/Adjusted	7
entification	Description	Code	Market Indicator	Fair Value	Carrying Value	Maturity Dat
110-EP-9 110-FJ-2	. UNITED STATES OF AMERICA BOND FIXED 7.125% 15/FEB/2023 USD 100			13,856 6,079	13,856 6,079	02/15/2023
110-FP-8	UNITED STATES OF AMERICA BOND FIXED 5.375% 15/FEB/2031 USD 100		1	12,500	12,500	02/15/2031
110-QS-0 110-QX-9	. UNITED STATES OF AMERICA BOND FIXED 3.75% 15/AUG/2041 USD 100		11	28,765 19,134	28,765 19,134	08/15/2041 .
10-RA-8 110-RE-0	UNITED STATES OF AMERICA BOND FIXED .625% 15/FEB/2043 USD 100		1	11,722	11,722 41,510	02/15/2043
310-RE-U 310-RH-3	UNITED STATES OF AMERICA BOND FIXED 3.625% 15/FEB/2044 USD 100		1	2,797	41,510	02/15/2044 .
110-RL-4	UNITED STATES OF AMERICA BOND FIXED .75% 15/FEB/2045 USD 100		11		3,999	02/15/2045 .
10-RN-0 10-RT-7	UNITED STATES OF AMERICA BOND FIXED 2.875% 15/AUG/2045 USD 100			8,069 6,042	8,069 6,042	08/15/2045 .
110-RU-4 110-RX-8	. UNITED STATES OF AMERICA BOND FIXED 2.875% 15/NOV/2046 USD 100UNITED STATES OF AMERICA BOND FIXED 3% 15/MAY/2047 USD 100		11		1,814 3,381	11/15/204605/15/2047
28-2A-7	UNITED STATES OF AMERICA NOTES FIXED 1.5% 15/AUG/2026 USD 100		1	151,602	151,602	08/15/2026 _
128-2L-3 128-2P-4	UNITED STATES OF AMERICA NOTES FIXED .375% 15/JUL/2027 USD 100UNITED STATES OF AMERICA NOTES FIXED 1.875% 31/JUL/2022 USD 100		11		59,778 36.586	07/15/2027 _ 07/31/2022 _
28-2R-0	UNITED STATES OF AMERICA NOTES FIXED 2.25% 15/AUG/2027 USD 100		1	21,353	21,353	08/15/2027
128-2U-3 128-2Z-2	UNITED STATES OF AMERICA NOTES FIXED 1.875% 31/AUG/2024 USD 100			12,540 117,028	12,540 117,028	08/31/2024 _
28-3F-5	UNITED STATES OF AMERICA NOTES FIXED 2.25% 15/NOV/2027 USD 100		1	12,275	12,275	11/15/2027 .
128-3L-2 128-3P-3	. UNITED STATES OF AMERICA NOTES FIXED 1.875% 15/DEC/2020 USD 100				26,963 65,618	12/15/2020 . 12/31/2024
28-30-1	UNITED STATES OF AMERICA NOTES FIXED 2% 15/JAN/2021 USD 100		1	48,043	48,043	01/15/2021
128-3R-9 128-4W-7	UNITED STATES OF AMERICA NOTES FIXED .5% 15/JAN/2028 USD 100 UNITED STATES OF AMERICA NOTES FIXED 2.75% 15/AUG/2021 USD 100			8,070 15,478	8,070 15,478	01/15/2028 .
28-5D-8	. UNITED STATES OF AMERICA NOTES FIXED 2.875% 30/SEP/2023 USD 100		11	13,448	13,448	09/30/2023
128-5F-3 128-5J-5	UNITED STATES OF AMERICA NOTES FIXED 2.875% 15/0CT/2021 USD 100UNITED STATES OF AMERICA NOTES FIXED 3% 31/0CT/2025 USD 100				118,021 26,209	10/15/2021
28-5M-8	UNITED STATES OF AMERICA NOTES FIXED 3.125% 15/NOV/2028 USD 100			20,843	20,843	11/15/2028
128-50-9 128-5R-7	UNITED STATES OF AMERICA NOTES FIXED 2.75% 30/NOV/2020 USD 100 UNITED STATES OF AMERICA NOTES FIXED 2.625% 15/DEC/2021 USD 100		1	75,501	9,733 75,501	11/30/2020
128-5V-8 128-5Y-2	UNITED STATES OF AMERICA NOTES FIXED 2.5% 15/JAN/2022 USD 100		1			01/15/2022
28-6D-7	UNITED STATES OF AMERICA NOTES FIXED 2.5% 28/FEB/2021 USD 100		1	31,811	31,811	02/28/2021
28-6V-7 28-B2-5	UNITED STATES OF AMERICA NOTES FIXED 2.125% 31/MAY/2021 USD 100			195,884 2.958	195,884 2.958	05/31/2021
128-G3-8	UNITED STATES OF AMERICA NOTES FIXED 2.25% 15/NOV/2024 USD 100		1	21,632	21,632	11/15/2024
128-G8-7 128-H4-5	UNITED STATES OF AMERICA NOTES FIXED 2.125% 31/DEC/2021 USD 100		1	101,711	101,711 73,841	12/31/2021
28-H8-6	UNITED STATES OF AMERICA NOTES FIXED 1.5% 31/JAN/2022 USD 100		1	50,433	50,433	01/31/2022
28-K7-4 28-M5-6	. UNITED STATES OF AMERICA NOTES FIXED 2% 15/AUG/2025 USD 100			49,307 18.257	49,307 18,257	08/15/2025
28-N4-8	UNITED STATES OF AMERICA NOTES FIXED 1.75% 31/DEC/2020 USD 100		11	45,095	45,095	12/31/2020
128-N7-1 128-P4-6	UNITED STATES OF AMERICA NOTES FIXED .625% 15/JAN/2026 USD 100			62,521 38,750	62,521 38,750	01/15/2026
28-P7-9	UNITED STATES OF AMERICA NOTES FIXED 1.5% 28/FEB/2023 USD 100		1		22,633	02/28/2023
28-PX-2 28-Q3-7	UNITED STATES OF AMERICA NOTES FIXED 3.625% 15/FEB/2021 USD 100		11	71,913	71,913 12,715	02/15/2021
28-QV-5	UNITED STATES OF AMERICA NOTES FIXED .625% 15/JUL/2021 USD 100		1	19,451	19,451	07/15/2021
28-R6-9 28-S5-0	. UNITED STATES OF AMERICA NOTES FIXED 1.625% 31/MAY/2023 USD 100		11		80,576 104,195	05/31/2023
28-SV-3	UNITED STATES OF AMERICA NOTES FIXED 1.75% 15/MAY/2022 USD 100		1	5,646	5,646	05/15/2022
28-T6-7 28-TE-0	UNITED STATES OF AMERICA NOTES FIXED 1.25% 31/OCT/2021 USD 100			163 , 73557 . 598	163,735 57.598	10/31/2021
28-TJ-9	UNITED STATES OF AMERICA NOTES FIXED 1.625% 15/AUG/2022 USD 100		11	58,393	58,393	08/15/2022
128-TY-6 128-U2-4	UNITED STATES OF AMERICA NOTES FIXED 1.625% 15/NOV/2022 USD 100		1	139,983 74,288	139,983 74,288	11/15/2022
28-UH-1	UNITED STATES OF AMERICA NOTES FIXED .125% 15/JAN/2023 USD 100		1	39,947	39,947	01/15/2023
28-V4-9 28-V9-8	. UNITED STATES OF AMERICA NOTES FIXED .375% 15/JAN/2027 USD 100UNITED STATES OF AMERICA NOTES FIXED 2.25% 15/FEB/2027 USD 100				143,801 12,376	01/15/2027
128-VB-3	UNITED STATES OF AMERICA NOTES FIXED 1.75% 15/MAY/2023 USD 100			42,421	42,421 3,080	05/15/2023
128-VS-6 128-W7-1	. UNITED STATES OF AMERICA NOTES FIXED 2.5% 15/AUG/2023 USD 100		1	40,294	40,294	08/15/2023
128-WN-6 128-WU-0	UNITED STATES OF AMERICA NOTES FIXED 2% 31/MAY/2021 USD 100			4,667 31,358	4,667 31,358	05/31/2021
28-X4-7	UNITED STATES OF AMERICA NOTES FIXED 1.875% 30/APR/2022 USD 100		1	52,778	52,778	04/30/2022
28-XL-9 28-XQ-8	UNITED STATES OF AMERICA NOTES FIXED .375% 15/JUL/2025 USD 100			7,665	7,665 38.393	07/15/2025
28-Y2-0	UNITED STATES OF AMERICA NOTES FIXED 2.625% 15/JUL/2021 USD 100		11	3,746	3,746	07/15/2021
28-Y3-8 28-Y6-1	UNITED STATES OF AMERICA NOTES FIXED .75% 15/JUL/2028 USD 100			12,532 20,250	12,532 20,250	07/15/2028
	total - Bonds - U.S. Governments - Issuer Obligations			3,080,080	3,080,080	XXX
	al - U.S. Government Bonds			3,080,080	3,080,080	XXX
	al - All Other Government Bonds			0	0	XXX
	al - U.S. States, Territories and Possessions Bonds al - U.S. Political Subdivisions Bonds			0	0	XXX
	al - U.S. Special Revenues Bonds			0	0	XXX
0R-2T-5	BANK OF MONTREAL CHICAGO			67,903	67,903	09/09/2020
OR-2T-5 OR-R9-2	BANK OF MONTREAL CHICAGO		11	19,402	174,759 19,401	09/09/2020 07/10/2020
DR-R9-2	BANK OF MONTREAL CHICAGO		1	49,935	49,931	07/10/2020
)R-Y4-5)R-Y4-5	BANK OF MONTREAL CHICAGO			124,827	48,502 124,828	08/06/2020
7M-BN-4	BANK OF NOVA SCOTIA HOUSTON		11	48,502	48,502	09/08/2020
7M-BN-4 6B-4Q-6	CIBC NY		1	67,904	124,828 67,903	09/08/2020
6B-4Q-6 2U-QD-0	CIBC NY		11	174,760	174,759	08/06/2020
2U-QD-0	ROYAL BANK OF CANADA NY		1	249,636	97,005 249,656	07/08/2020 07/08/2020
9Y-5Q-5 9Y-5Q-5	SOCIETE GENERALE NEW YORK SOCIETE GENERALE NEW YORK		1		29, 101	06/19/2020
9Y-6E-1	SOCIETE GENERALE NEW YORK		1	48,528	48,509	08/14/2020
9Y-6E-1 DD-KU-2	SOCIETE GENERALE NEW YORK TORONTO DOMINION BANK		1	124,893 145.529	124,846 145,507	08/14/2020
DD-KU-2	TORONTO DOMINION BANK		1			11/05/2019
IK-DE-1 IK-DE-1	WELLS FARGO BANK SAN FRANCISCO N.A. WELLS FARGO BANK SAN FRANCISCO N.A.		1	48,502 124,828	48,502 124,828	08/20/2020
	total - Bonds - Industrial and Miscellaneous (Unaffiliated) - Issuer (Obligations	<u> </u>	2,218,758	2,218,651	XXX
99999. Tota	al - Industrial and Miscellaneous (Unaffiliated) Bonds	· · · · · · · · · · · · · · · · · · ·		2,218,758	2,218,651	XXX
	al - Hybrid Securities			0	0	XXX
	al - Parent, Subsidiaries and Affiliates Bonds			0	0	XXX
	total - SVO Identified Funds total - Bank Loans			0	0	XXX
	al - Issuer Obligations			5,298,838	5,298,731	XXX
99999. Tota	al - Residential Mortgage-Backed Securities			0	0,255,101	XXX
00000 T I	al - Commercial Mortgage-Backed Securities			0	0	XXX
	al - Other Loan-Backed and Structured Securities			0	0	XXX
99999. Tota					_	V///
99999. Tota 99999. Tota	al - SVO Identified Funds al - Bank Loans			0	0	XXX

SCHEDULE DL - PART 1 SECURITIES LENDING COLLATERAL ASSETS Reinvested Collateral Assets Owned Current Statement Date (Securities lending collateral assets reported in aggregate on Line 10 of the Assets page and not included on Schedules A, B, BA, D, DB and E)

CUSIP	2	3	4 NAIC Designation and Administrative Symbol/	5	6 Book/Adjusted	7
Identification	Description - Common Stocks	Code	Market Indicator	Fair Value	Carrying Value	Maturity Date XXX
7899999. Total	- Preferred and Common Stocks			0	0	XXX
000000-00-0 000000-00-0	SHINKIN CENTRAL BANK			48,502 124,828	48,502 124,828	10/08/2019
000000-00-0	MIZUHO BANK LIMITED LONDON			38,779 99,805		10/10/2019
000000-00-0	CITIGROUP GLOBAL MARKETS INC			194,010	194,010	11/04/2019
000000-00-0	CITIGROUP GLOBAL MARKETS INC					11/04/2019
000000-00-0	KBC, BRUSSELS			124,858	124,828 	12/03/2019
000000-00-0	CITIGROUP GLOBAL MARKETS INC			249,656	249,656	11/04/2019
000000-00-0 000000-00-0	KBC, BRUSSELS			19,403 49,936	19,401 49,931	03/12/2020 03/12/2020
000000-00-0 000000-00-0	KBC, BRUSSELS KBC, BRUSSELS			48,437	47,872 123,205	10/25/2019
000000-00-0	SUMITOMO MITSUI TRUST BANK LTD, LDN			97,003	97,005	11/20/2019
000000-00-0 000000-00-0	SUMITOMO MITSUI TRUST BANK LTD, LDN			249,651 67,903	249,656 67,903	11/20/2019
000000-00-0 000000-00-0	MORGAN STANLEY AUSTRALIA NEW ZEALAND NY			174,759 48,502	174,759 48,502	03/30/2020
000000-00-0	DBS BANK LIMITED, SINGAPORE			38,802		10/08/2019
000000-00-0 000000-00-0	UNITED OVERSEAS BANK LTD, NY			29, 101 124, 828	29, 101 124, 828	12/02/2019 10/15/2019
000000-00-0 000000-00-0	DBS BANK LIMITED, SINGAPORE					10/08/2019
000000-00-0	UNITED OVERSEAS BANK LTD, NY OP Corporate Bank plc				33,952	10/08/2019
000000-00-0	OP Corporate Bank plc				87,380 19,290	10/08/201911/18/2019
000000-00-0	DZ BANK LONDON					11/18/2019
000000-00-0	UNITED OF OMAHA LIFE INSURANCE			124,828	124,828	10/30/2019
000000-00-0	DZ BANK LONDON DZ BANK LONDON			33,625 33,625	33,589 33,591	03/17/2020
000000-00-0	DZ BANK LONDON				86,447	03/17/2020
000000-00-0 000000-00-0	DZ BANK LONDON			86,540 291,015		03/17/2020
000000-00-0 00850V-ZB-1	CITADEL CLEARING LLC					12/24/2019 12/11/2019
00850V-ZB-1	AGRIC BK OF CHINA LTD - NY BRANCH			49,701	49,645	12/11/2019
05586F-TA-5 05586F-TA-5	BNP PARIBAS, NY BNP PARIBAS, NY			97,023 249,702	97,005 249,656	11/06/2019
05971X-NF-4 05971X-NF-4	BANCO DEL ESTADO DE CHILE			48,500 124,821	48,502 124,828	11/22/2019
06119R-Z9-9	BANK OF CHINA, HONG KONG BRANCH			48,282	48,225	12/09/2019
06119R-Z9-9 06742T-PK-6	BANK OF CHINA, HONG KONG BRANCH BARCLAYS NEW YORK			124,260 96,937	124, 113 97,005	12/09/2019 02/05/2020
06742T-PK-6 22532X-LU-0	BARCLAYS NEW YORK			249,482 48,509	249,656 48,502	02/05/202012/20/2019
22532X-LU-0	CREDIT AGRICOLE CIB, NY			124,846	124,828	12/20/2019
22549L-TC-9	CREDIT SUISSE NY			116,406 299.587	116,406 299.587	10/02/2019
23341V-YE-5 23341V-YE-5	DNB NOR BANK ASA NEW YORK DNB NOR BANK ASA NEW YORK			38,794 99,841	38,802 99,862	03/10/2020
44988K-HB-8	ING (US) Funding LLC			48,510	48,502	11/04/2019
44988K-HB-853944R-X3-7	ING (US) Funding LLCLMA AMERICAS LLC			124,848	124,828 38,287	11/04/2019
53944R-X3-755379W-N3-6	LMA AMERICAS LLC MUFG Bank Ltd. New York Branch			99,845 		10/03/2019 02/24/2020
55379W-N3-6	MUFG Bank Ltd, New York Branch			124,815	124,828	02/24/2020
60710A-AA-0 60710A-AA-0	MIZUHO BANK LIMITED LONDON			19,401 49,930	19,401 49,931	11/27/2019
85325T-5W-1 85325T-5W-1	STANDARD CHARTERED NY			96,987 249,609	97,005 249,656	02/10/2020 02/10/2020
85325T-5X-9	STANDARD CHARTERED NY			38,802	38,802	02/26/2020
85325T-5X-9 85325T-6D-2	STANDARD CHARTERED NY			99,862 19,401	99,862 19,401	02/26/2020
85325T-6D-2 86564F-E7-4	STANDARD CHARTERED NY SUMITOMO MITSUI TRUST BANK LTD,NY			49,931 48,496	49,931 48,502	03/13/2020
86564F-E7-4	SUMITOMO MITSUI TRUST BANK LTD, NY			124,812	124,828	01/06/2020
86958J-7M-5 86958J-7M-5	SVENSKA NY			67,872 174,677	67,903 174,759	06/05/2020 06/05/2020
912796-SH-3 912796-TC-3	UNITED STATES OF AMERICA BILL ZERO CPN 26/MAR/2020 USD 100			24,973	24,973 1.042	03/26/2020
912810-EF-1	UNITED STATES OF AMERICA BOND FIXED 8.75% 15/MAY/2020 USD 100			27,099	27,099	05/15/2020
912828-3S-7 912828-4K-3	UNITED STATES OF AMERICA NOTES FIXED 2% 31/JAN/2020 USD 100			2,336 21,515	2,336 21,515	01/31/2020
912828-K3-3 912828-L3-2	UNITED STATES OF AMERICA NOTES FIXED . 125% 15/APR/2020 USD 100			160, 135 2,785	160 , 135 2 , 785	04/15/2020
912828-ND-8	UNITED STATES OF AMERICA NOTES FIXED 3.5% 15/MAY/2020 USD 100			36,551	36,551	05/15/2020
912828-NM-8 912828-NT-3	UNITED STATES OF AMERICA NOTES FIXED 1.25% 15/JUL/2020 USD 100UNITED STATES OF AMERICA NOTES FIXED 2.625% 15/AUG/2020 USD 100			40,707 117,550	40,707 117,550	07/15/2020
912828-VA-5 912828-VP-2	UNITED STATES OF AMERICA NOTES FIXED 1.125% 30/APR/2020 USD 100 UNITED STATES OF AMERICA NOTES FIXED 2% 31/JUL/2020 USD 100				2,212 584	04/30/2020 07/31/2020
912828-XE-5	UNITED STATES OF AMERICA NOTES FIXED 1.5% 31/MAY/2020 USD 100			1,750	1,750	05/31/2020
912828-XH-8912828-XM-7	UNITED STATES OF AMERICA NOTES FIXED 1.625% 30/JUN/2020 USD 100			29, 158 8, 385	29,158 8,385	06/30/2020
94989R-2B-3 94989R-2B-3	WELLS FARGO BANK SAN FRANCISCO N.A. WELLS FARGO BANK SAN FRANCISCO N.A.			48,514 124,857	48,502 124,828	10/25/2019 10/25/2019
	- Short-Term Invested Assets (Schedule DA type)		·	8,428,370	8,423,350	XXX
000000-00-0	BOFA SECURITIES, INC			48,502 62,187	48,502 62,187	10/01/2019
000000-00-0	BOFA SECURITIES, INC			124,828	124,828	10/01/2019
000000-00-0	NATIXIS NEW YORK BRANCH			160,046 29,101	160,046 29,101	10/01/2019
000000-00-0 000000-00-0	SHIZUOKA BANK NEW YORK UNITED OF OMAHA LIFE INSURANCE			74,897 19,401	74,897	10/18/2019 10/30/2019
000000-00-0	UNITED OF OMAHA LIFE INSURANCE			49,931	49,931	10/30/2019
000000-00-0	UNITED OVERSEAS BANK LTD, NY			38,802 99,862		10/11/2019
06119R-XB-6	BANK OF CHINA, HONG KONG BRANCH			48,468	48,216	10/11/2019
16955A-NW-4	BANK OF CHINA, HONG KONG BRANCH			124,739	124,092 29,101	10/11/2019
16955A-NW-445581C-Y1-7	CHINA CONSTRUCTION BANK CORP NY			74,897 67,773	74,897 67.502	10/01/2019
45581C-Y1-7	IND AND COM BK OF CHINA LTD, NY BR			174,423	173,725	11/01/2019
MIZZMD-SN-U	UNITED STATES OF AMERICA BILL ZERO CPN 17/OCT/2019 USD 100 UNITED STATES OF AMERICA BILL ZERO CPN 19/DEC/2019 USD 100	-	L	118,613	118,613 36,541	10/17/2019

SCHEDULE DL - PART 1 SECURITIES LENDING COLLATERAL ASSETS Reinvested Collateral Assets Owned Current Statement Date

(Securiti	es lending collateral assets reported in aggregate on Line 10	of the	Assets page and	I not included on Sch	nedules A, B, BA, D,	DB and E)
1	2	3	4	5	6	7
			NAIC			
			Designation and			
			Administrative			
CUSIP			Symbol/		Book/Adjusted	
Identification	Description	Code	Market Indicator	Fair Value	Carrying Value	Maturity Date
9199999. Tota	I - Cash Equivalents (Schedule E Part 2 type)			1,382,095	1,380,244	XXX
9999999 - Tota	als			15, 109, 303	15, 102, 325	XXX
General Interro	ogatories:					
 Total a 	activity for the year Fair Value \$(23,341,530) Book	/Adjuste	d Carrying Value \$	(23,335,598	3)	
Average	ge balance for the year Fair Value \$15,757,764 Book	/Adjuste	d Carrying Value \$	15,748,878	}	
Reinve	ested securities lending collateral assets book/adjusted carrying value in	ncluded	in this schedule by	NAIC designation:		
NAIC	1 \$15,102,325 NAIC 2 \$0 NAIC 3 \$	0	NAIC 4 \$	0 NAIC 5 \$	0 NAIC 6	\$0

SCHEDULE DL - PART 2 SECURITIES LENDING COLLATERAL ASSETS Reinvested Collateral Assets Owned Current Statement Date

1	es lending collateral assets included on Schedules A, B, BA, 2	3	4 NAIC Designation and	5	6	7
CUSIP	Description		Administrative Symbol/	F : V I	Book/Adjusted	
Identification	Description	Code	Market Indicator	Fair Value	Carrying Value	Maturity Date
	······					
			····			
		\ \\\	<i>Y</i> **			
						
		7				
		<i>.</i>				
9999999 - Total						XXX

General Interrogatories:	
1 Total activity for the year	

Fair Value \$ -----Fair Value \$ -----Total activity for the year
 Average balance for the year

SCHEDULE E - PART 1 - CASH Month End Depository Balances

		MOULT	End Depository	Dalarices				
1	2	3	4	5		ance at End of Eac		9
			Amount of	Amount of	6	uring Current Quart	er 8	
			Interest Received		б	/	8	
		Rate of		at Current				
Depository	Code	Interest	Quarter	Statement Date	First Month	Second Month	Third Month	*
101 S. Tryon Street, 19th								
Floor, Charlotte, NC 28255								
Bank of America		0.000	0	0	(6.295.816)	(16,266,505)	(14.717.345)	XXX
4 New York Plaza, 13th					, , , , , ,	, ,, ,,	, , , , , , , , , , , , , , , , , , , ,	
JP Morgan Chase Floor, New York, NY 10004		0.000	0	0	7,830,061	3,229,827	3,496,020	.XXX.
0199998. Deposits in depositories that do not								
exceed the allowable limit in any one depository (See								
instructions) - Open Depositories	XXX	XXX						XXX
0199999. Totals - Open Depositories	XXX	XXX	0	0	1,534,245	(13,036,678)	(11,221,325)	XXX
0299998. Deposits in depositories that do not								
exceed the allowable limit in any one depository (See								
instructions) - Suspended Depositories	XXX							XXX
0299999. Totals - Suspended Depositories	XXX	XXX	0	0	0	0	0	XXX
0399999. Total Cash on Deposit	XXX	XXX	0	0	1,534,245	(13,036,678)	(11,221,325)	XXX
0499999. Cash in Company's Office	XXX	XXX	XXX	XXX				XXX
		ļ						
								ļ
	ļ	 						 -

XXX XXX

0599999. Total - Cash

0

SCHEDULE E - PART 2 - CASH EQUIVALENTS

Show Investments	Owned	Fnd o	f Current	Quarter
OHOW HIVESHIEHIS	OWITEG	LIIU U	ı Ounen	Qualter

		Show Investments Ov	which End of Odificit	i Quarter				
1	2	3	4	5	6	7	8	9
						Book/Adjusted	Amount of Interest	Amount Received
CUSIP	Description	Code	Date Acquired	Rate of Interest	Maturity Date	Carrying Value	Due and Accrued	During Year
0599999. Total - U.S. Government Bonds						0	0	0
1099999. Total - All Other Government Bonds						0	0	0
1799999. Total - U.S. States, Territories and Po	ossessions Bonds					0	0	0
2499999. Total - U.S. Political Subdivisions Bor	inds					0	0	0
3199999. Total - U.S. Special Revenues Bonds	S					0	0	0
3899999. Total - Industrial and Miscellaneous (I	(Unaffiliated) Bonds					0	0	0
4899999. Total - Hybrid Securities						0	0	0
5599999. Total - Parent, Subsidiaries and Affilia	ates Bonds					0	0	0
6099999. Subtotal - SVO Identified Funds						0	0	0
6599999. Subtotal - Bank Loans						0	0	0
7799999. Total - Issuer Obligations						0	0	0
7899999. Total - Residential Mortgage-Backed	Securities					0	0	
7999999. Total - Commercial Mortgage-Backed						0	0	0
8099999. Total - Other Loan-Backed and Struct	stured Securities					0	0	0
8199999. Total - SVO Identified Funds	cured decurities					0	0	0
8299999. Total - Bank Loans						0	0	
						-	v	U
1 0000000 Total Panda						Λ .	0	
8399999. Total Bonds			00/04/2010	0.000	I	2 015 907	0	0
38141W-32-3 GOLDMAN SACHS FIN SQ TREASURY	tual Funds, as Identified by the SVO		09/04/2019	0.000		2,015,897	0	11,600
	tual Funds - as Identified by the SVO		09/04/2019	0.000		U	-	
38141W-32-3 GOLDMAN SACHS FIN SQ TREASURY	tual Funds - as Identified by the SVO			0.000		2,015,897	0	
38141W-32-3 GOLDMAN SACHS FIN SQ TREASURY	tual Funds - as Identified by the SVO		09/04/2019			2,015,897	0	
38141W-32-3 GOLDMAN SACHS FIN SQ TREASURY	tual Funds - as Identified by the SVO					2,015,897	0	
38141W-32-3 GOLDMAN SACHS FIN SQ TREASURY	tual Funds - as Identified by the SVO			0.000		2,015,897	0	
38141W-32-3 GOLDMAN SACHS FIN SQ TREASURY	tual Funds - as Identified by the SVO		.09/04/2019	0.000		2,015,897	0	
38141W-32-3 GOLDMAN SACHS FIN SQ TREASURY	tual Funds - as Identified by the SVO		.09/04/2019	0.000		2,015,897	0	
38141W-32-3 GOLDMAN SACHS FIN SQ TREASURY	tual Funds - as Identified by the SVO			0.000		2,015,897	0	
38141W-32-3 GOLDMAN SACHS FIN SQ TREASURY	tual Funds - as Identified by the SVO			0.000		2,015,897	0	
38141W-32-3 GOLDMAN SACHS FIN SQ TREASURY	tual Funds - as Identified by the SVO			0.000		2,015,897	0	
38141W-32-3 GOLDMAN SACHS FIN SQ TREASURY	tual Funds - as Identified by the SVO			0.000		2,015,897	0	
38141W-32-3 GOLDMAN SACHS FIN SQ TREASURY	tual Funds - as Identified by the SVO		.09/04/2019			2,015,897	0	
38141W-32-3 GOLDMAN SACHS FIN SQ TREASURY	tual Funds - as Identified by the SVO			0.000		2,015,897	0	
38141W-32-3 GOLDMAN SACHS FIN SQ TREASURY	tual Funds - as Identified by the SVO			0.000		2,015,897	0	
38141W-32-3 GOLDMAN SACHS FIN SQ TREASURY	tual Funds - as Identified by the SVO			0.000		2,015,897	0	
38141W-32-3 GOLDMAN SACHS FIN SQ TREASURY	tual Funds - as Identified by the SVO			0.000		2,015,897	0	
38141W-32-3 GOLDMAN SACHS FIN SQ TREASURY	tual Funds - as Identified by the SVO			0.000		2,015,897	0	
38141W-32-3 GOLDMAN SACHS FIN SQ TREASURY	tual Funds - as Identified by the SVO			0.000		2,015,897	0	
38141W-32-3 GOLDMAN SACHS FIN SQ TREASURY	tual Funds - as Identified by the SVO					2,015,897	0	



SUPPLEMENT FOR THE QUARTER ENDING SEPTEMBER 30, 2019 OF THE Amerigroup Tennessee, Inc.

MEDICARE PART D COVERAGE SUPPLEMENT

(Net of Reinsurance)

		(INEL OI	neirisurarice)			
NAIC	C Group Code 0671				NAIC Com	pany Code 12941
		Individual	Coverage	Group C	overage	5
		1	2	3	4	
		Insured	Uninsured	Insured	Uninsured	Total Cash
1.	Premiums Collected		XXX		XXX	-
2.	Earned Premiums		XXX		XXX	xxx
3.	Claims Paid		XXX		XXX	
4.	Claims Incurred		¥XX		XXX	xxx
5.	Reinsurance Coverage and Low Income Cost Sharing - Claims Paid Net of Reimbursements Applied (a)	×	<i>1</i>			
6.	Aggregate Policy Reserves - Change		XX	···	XXX	XXX
7.	Expenses Paid		XX		XXX	
8.	Expenses Incurred		XXX		XXX	XXX
9.	Underwriting Gain or Loss		XXX		XXX	XXX
10.	Cash Flow Result	XXX	XXX	XXX	XXX	

EXHIBIT 2 - ACCIDENT AND HEALTH PREMIUMS DUE AND UNPAID

1 Name of Debtor	2 1 - 30 Days	3 31 - 60 Days	4 61 - 90 Days	5 Over 90 Days	6 Nonadmitted	7 Admitted
0199999 Total individuals						
Group Subscribers:						
0299997. Group subscriber subtotal	0	0	0	0	0	0
0299998. Premiums due and unpaid not individually listed						
0299999. Total group	0	0	0	0	0	0
0399999. Premiums due and unpaid from Medicare entities	18,014	(961)	2,061	55,837		74,951
0499999. Premiums due and unpaid from Medicaid entities	12,847,773					12,847,773
0599999 Accident and health premiums due and unpaid (Page 2, Line 15)	12,865,787	(961)	2,061	55,837	0	12,922,724

EXHIBIT 3 - HEALTH CARE RECEIVABLES

1	2	3	4	5	6	7
Name of Debtor	1 - 30 Days	31 - 60 Days	61 - 90 Days	Over 90 Days	Nonadmitted	Admitted
Express Scripts	388,465			8,211	171,139	225,537
0199998. Aggregate Pharmaceutical Rebate Receivables Not Individually Listed						
0199999. Total Pharmaceutical Rebate Receivables	388,465	0	0	8,211	171, 139	225,537
0299998. Aggregate Claim Overpayment Receivables Not Individually Listed	581,426	238,341	203,600	2,525,094	3,548,461	
0299999. Total Claim Overpayment Receivables	581,426	238,341	203,600	2,525,094	3,548,461	0
0399998. Aggregate Loans and Advances to Providers Not Individually Listed						
0399999. Total Loans and Advances to Providers	0	0	0	0	0	0
0499998. Aggregate Capitation Arrangement Receivables Not Individually Listed						
049999. Total Capitation Arrangement Receivables	0	0	0	0	0	0
0599998. Aggregate Risk Sharing Receivables Not Individually Listed						
0599999. Total Risk Sharing Receivables	0	0	0	0	0	0
0699998. Aggregate Other Receivables Not Individually Listed	358,724				358,724	
0699999. Total Other Receivables	358,724	0	0	0	358,724	0
	4 000 045	000 044	000 000	0 500 005	4 070 004	005 507
0799999 Gross health care receivables	1,328,615	238,341	203,600	2,533,305	4,078,324	225,537

EXHIBIT 5 - AMOUNTS DUE FROM PARENT, SUBSIDIARIES AND AFFILIATES

1	2		3	4	5	6	Admitted	
Name of Affiliate							7	8
	1 - 30 Da	ays	31 - 60 Days	61 -90 Days	Over 90 Days	Nonadmitted	Current	Non-Current
							0	
0199999 Total - Individually listed receivables		(0	
0299999 Receivables not individually listed	Y		'				0	
0399999 Total gross amounts receivable		0					0	

For the Period Ending 09/30/19

For the Period Ending 09/30/19	Oursel Basis d	Vaca Ta Data Tatal	Danidana Vasa Tatal
Member Months	Current Period 395,546	Year-To-Date Total 1,143,090	Previous Year Total 1,399,968
Revenues:	450,007,000	420,007,002	400 400 000
TennCare Capitation Investment	150,007,830 1,794,156	428,007,092 4,210,507	489,196,323
Other Revenues	666,508	(82,051)	11,506,103
Total Revenues	152,468,494	432,135,548	500,702,426
Estimated Expenses: Hospital and Medical (w/o Mental Health) Capitated Physician Services	-		-
Fee-for Service Physician Services	28,255,485	85,844,249	91,243,550
Inpatient Hospital Services Outpatient Hospital Services	17,019,418 6,064,248	54,235,021 18,345,175	55,971,926 18,749,003
Emergency Room Services	7,187,948	21,082,359	19,743,448
Dental Services	-	-	-
Vision Services	228,269	651,677	1,067,583
Pharmacy Services Home Health Services	912,515	2,586,098	- 2,855,465
Chiropractic Services	-	-	-
Radiology Services Laboratory Services	3,713,060	10,453,962	10,608,068
Durable Medical Equipment Services	1,895,134 867,934	5,590,939 2,540,559	5,532,494 3,021,120
Transportation Services	2,198,799	6,262,762	7,924,535
Outside Referrals Occupancy, Depreciation and Amortization			-
Occupancy, Depreciation and Amortization Other Medical and Hospital Services - Write-Ins			-
Subtotal Medical and Hospital	68,342,809	207,592,801	216,717,190
Mental Health and Substance Abuse Services			-
Inpatient Psychiatric Facility Services	2,927,058	9,007,325	10,148,499
Inpatient Substance Abuse Treatment and Detox Outpatient Mental Health Services	731,764 5,473,910	2,251,831 16,548,397	4,612,286 15,258,249
Outpatient Mental Health Services Outpatient Substance Abuse Treatment and Detox	122,671	343,869	3,608,895
Housing/Residential Treatment	109,386	437,603	1,457,947
Specialized Crisis Services Psychiatric Rehab and Support Services	443,261 1,002,300	1,271,803 3,431,780	1,527,486 3,329,755
Case Management	263,023	1,380,962	8,504,577
Forensics	- 3,3	, , 	-,-,-,-,-
Other Judicial Pharmacy			-
Lab Services			-
Transportation			-
Occupancy, Depreciation and Amortization Other Mental Health and Substance Abuse Services			-
Other Mental Health and Substance Abuse Services PCP and Specialist Services			-
Tennessee Health Link	2,517,895	6,398,889	-
Other Mental Health Services - Write-Ins Subtotal MH&SAS	13,591,268	41,072,460	48,447,695
CHOICES			-
Nursing Facility Care HCBS Services	39,464,276 5,468,994	106,133,257 14,630,962	126,142,832 17,486,687
Subtotal CHOICES	44,933,270	120,764,219	143,629,519
Value Based Payouts Value Based Recoveries Other Medical Incentive Pool and Withhold Adjustments			- - -
Subtotal Hospital, Medical, MH&SAS, CHOICES	126,867,347	369,429,480	408,794,404
LESS:			
Net Reinsurance Recoveries Incurred			-
Copayments Subrogation and Coordination of Benefits			-
Subtotal Reinsurance, Copay, Subrogation		-	-
Total Hospital, Medical, MH&SAS Administration:	126,867,347	369,429,480	408,794,404
Administration: Compensation	7,878,220	23,500,794	16,947,128
Direct and Allocated Admin expenses	.,,		29,231,174
Marketing Interest Expense	252,824	609,037	73,487
Interest Expense Premium Tax Expense	8,502,393	24,711,359	- 29,707,355
Occupancy, Depreciation, and Amortization	660,287	2,031,746	433,214
Other Administration - Write-Ins Total Administration Expenses	3,627,880 20,921,604	9,684,256 60,537,192	10,055,325 86,447,684
Total Expenses	147,788,950	429,966,672	495,242,088
Extraordinary Item	-	-	-
Provision for Income Tax Net Income (Loss)	(96,083) 4,775,627	195,281 1,973,595	2,745,315 2,715,023
Write-Ins for Other Revenues			
HIF Reimbursement	-	- /00 07:11	10,072,483
ASO for ECF Total Other Revenues	666,508 666,508	(82,051) (82,051)	1,433,620 11,506,103
Write-Ins for Other Medical and Hospital		(0=,00.7)	11,000,100
Total Other Medical and Hospital			-
Write-Ins for Other MH & SS			-
Total Other MH & SS	<u> </u>	<u> </u>	<u> </u>
Write-Ins for Other Administration ACA Health Insurer Fee			- 7,121,160
Claims Adjustment Expense			(186,929)
Outsourced Services	1,265,792	3,793,320	1,380,102
Printing Postage, Express, and Telephone	231,903	726,397	508,779 497,094
Bad Debt	-	· •	-
Travel	181,057	511,727	462,405 23,800
Liquidated Damages Auditing, Actuarial, and Other consulting	846,937	2,629,878	23,800
Transfer Pricing Expense	510,486	1,438,869	0.45.51.1
Other Administration < \$175,000 YTD Total Other Administration	591,705 3,627,880	584,066 9,684,256	248,914 10,055,325
. Star Other Administration	3,021,000	9,004,200	10,000,020

For the Period Ending 09/30/19 Member Months	Current Period 478,136	Year-To-Date Total 1,414,596	Previous Year Total 1,842,670
Revenues:	470,130	1,414,590	1,042,070
TennCare Capitation	165,870,608	493,467,019	640,830,695
Investment Other Revenues	1,996,383 170,153	5,697,584 (1,706,660)	7,394,132 17,450,048
Total Revenues	168,037,144	497,457,943	665,674,875
Estimated Expenses: Hospital and Medical (w/o Mental Health) Capitated Physician Services			_
Fee-for Service Physician Services	39,318,078	- 114,747,541	- 132,102,387
npatient Hospital Services	24,935,050	76,362,054	91,976,395
Outpatient Hospital Services	8,357,602	24,700,742	26,927,091
Emergency Room Services Dental Services	8,211,954	23,857,741	27,748,335
/ision Services	286,647	828,341	1,563,505
Pharmacy Services	-	-	-
Home Health Services Chiropractic Services	2,950,995	8,951,973	11,822,595
Radiology Services	3,714,899	10,653,958	12,899,639
Laboratory Services	2,636,374	7,838,032	8,192,534
Durable Medical Equipment Services Transportation Services	1,376,950 4,453,472	4,199,321 13,178,792	4,135,258 15,699,967
Outside Referrals	4,400,472	13,170,792	10,039,307
Occupancy, Depreciation and Amortization			-
Other Medical and Hospital Services - Write-Ins Subtotal Medical and Hospital	96,242,022	285,318,493	333,067,707
Mental Health and Substance Abuse Services			-
npatient Psychiatric Facility Services	3,367,531	10,191,148	12,406,020
npatient Substance Abuse Treatment and Detox	841,883	2,547,787	4,481,372
Outpatient Mental Health Services Outpatient Substance Abuse Treatment and Detox	5,336,073 186,587	17,490,440 406,317	21,707,156 4,595,856
Housing/Residential Treatment	298,272	932,539	6,418,203
Specialized Crisis Services	863,526	2,500,473	3,151,301
Psychiatric Rehab and Support Services	1,197,790 364,113	3,819,433 1,436,366	5,249,917 14,719,098
Case Management Forensics	364,113	1,436,366	14,719,098
Other Judicial			-
Pharmacy			-
Lab Services Fransportation			-
Occupancy, Depreciation and Amortization			-
Other Mental Health and Substance Abuse Services			-
PCP and Specialist Services Fennessee Health Link	4 404 220	12 102 240	-
Other Mental Health Services - Write-Ins	4,481,329	12,103,240	-
Subtotal MH&SAS	16,937,103	51,427,743	72,728,923
CHOICES	07.445.054	04 500 040	-
Nursing Facility Care HCBS Services	27,445,851 7,562,137	81,528,619 21,849,181	106,337,394 30,187,581
Subtotal CHOICES	35,007,988	103,377,800	136,524,975
Value Based Payouts Value Based Recoveries Other Medical Incentive Pool and Withhold Adjustments			- - -
Subtotal Hospital, Medical, MH&SAS, CHOICES	148,187,113	440,124,036	542,321,605
LESS:			-
Net Reinsurance Recoveries Incurred			-
Copayments Subrogation and Coordination of Benefits			-
Subtotal Reinsurance, Copay, Subrogation	-	-	
Total Hospital, Medical, MH&SAS	148,187,113	440,124,036	542,321,605
Administration:	0.512.046	20.092.697	10 721 002
Compensation Direct and Allocated Admin expenses	9,512,046	29,082,687	19,731,903 43,482,881
Marketing	307,462	753,695	96,665
nterest Expense	40.075.504	00.500.704	
Premium Tax Expense Dccupancy, Depreciation, and Amortization	10,275,561 796,277	30,580,784 2,514,326	38,997,876 553,663
Other Administration - Write-Ins	4,397,538	11,984,455	12,975,862
Total Administration Expenses	25,288,883	74,915,947	115,838,849
Total Expenses Extraordinary Item	173,475,996	515,039,983	658,160,454
Provision for Income Tax	2,131,219	(3,348,713)	2,133,644
Net Income (Loss)	(7,570,071)	(14,233,327)	5,380,777
Write-Ins for Other Revenues			0 -
HIF Reimbursement	-	-	13,828,848
ASO for ECF	170,153	(1,706,660)	3,621,200
Total Other Revenues Write-Ins for Other Medical and Hospital	170,153	(1,706,660)	17,450,048
Total Other Medical and Hospital			
Write-Ins for Other MH & SS			-
Total Other MH & SS	_	<u>-</u>	
Vrite-Ins for Other Administration			
ACA Health Insurer Fee	-		10,304,143 45,357
Claims Adjustment Expense Outsourced Services	1,528,033	4,694,307	45,357 1,809,177
Printing	1,020,000		642,453
Postage, Express, and Telephone	279,470	898,930	616,296
Bad Debt Travel	219,037	- 633,271	- 527,897
Liquidated Damages	219,037	033,271	527,897 (1,264,741)
Auditing, Actuarial, and Other consulting	1,021,007	3,254,525	· · · · · · · · · · · · · · · · · · ·
Transfer Pricing Expense Other Administration < \$175,000 YTD	617,628 732,363	1,780,628 722,793	295,279
Total Other Administration	4,397,538	11,984,455	12,975,862

Report 2A			
For the Period Ending 09/30/19	Current Period	Year-To-Date Total	Previous Year Total
Member Months Revenues:	358,212	1,050,041	1,298,559
TennCare Capitation	125,430,428	365,450,987	419,223,147
Investment Other Revenues	1,508,183 2,483,028	3,536,082 1,788,712	10,114,238
Total Revenues Estimated Expenses:	129,421,639	370,775,781	429,337,385
Hospital and Medical (w/o Mental Health)			
Capitated Physician Services Fee-for Service Physician Services	- 27,345,462	- 82,202,774	- 86,588,765
Inpatient Hospital Services Outpatient Hospital Services	17,098,863	51,887,336	55,530,801 15,087,008
Emergency Room Services	4,824,871 6,975,950	16,505,503 20,256,928	19,375,960
Dental Services Vision Services	- 229,671	- 658,343	1,035,309
Pharmacy Services	-	-	-
Home Health Services Chiropractic Services	1,461,302 -	4,305,394 -	5,190,065
Radiology Services Laboratory Services	2,781,350 1,766,449	8,142,150 5,142,042	8,240,171 4,962,258
Durable Medical Equipment Services	705,588	2,117,542	2,300,969
Transportation Services Outside Referrals	3,249,640 -	9,255,984 -	10,012,163
Occupancy, Depreciation and Amortization	-	-	-
Other Medical and Hospital Services - Write-Ins Subtotal Medical and Hospital	66,439,146	200,473,997	208,323,469
Mental Health and Substance Abuse Services		_	
Inpatient Psychiatric Facility Services	4,208,882	12,767,749	12,579,217
Inpatient Substance Abuse Treatment and Detox Outpatient Mental Health Services	1,052,220 3,165,307	3,191,937 8,241,037	3,144,804 10,444,988
Outpatient Substance Abuse Treatment and Detox	91,518	262,599	1,204,801
Housing/Residential Treatment Specialized Crisis Services	390,994 350,715	1,234,679 1,010,153	2,969,444 1,155,826
Psychiatric Rehab and Support Services Case Management	621,333 180,525	1,984,936 917,901	2,478,455 4,322,000
Forensics	-	-	-,022,000
Other Judicial Pharmacy	-	-	-
Lab Services	-	-	-
Transportation Occupancy, Depreciation and Amortization	-	-	-
Other Mental Health and Substance Abuse Services PCP and Specialist Services	-	-	-
Tennessee Health Link	1,132,533	3,292,506	-
Other Mental Health Services - Write-Ins Subtotal MH&SAS	11,194,028	32,903,496	38,299,535
CHOICES			•
Nursing Facility Care	29,911,653	79,873,337	90,546,777
HCBS Services Subtotal CHOICES	5,300,323 35,211,976	14,079,282 93,952,619	16,801,307 107,348,084
			,
Value Based Payouts Value Based Recoveries		-	-
Other Medical Incentive Pool and Withhold Adjustments		-	-
Subtotal Hospital, Medical, MH&SAS, CHOICES	112,845,149	327,330,113	353,971,088
LESS:			
Net Reinsurance Recoveries Incurred Copayments	-	-	•
Subrogation and Coordination of Benefits	<u> </u>	<u> </u>	
Subtotal Reinsurance, Copay, Subrogation Total Hospital, Medical, MH&SAS	112,845,149	327,330,113	353,971,088
Administration:			
Compensation Direct and Allocated Admin expenses	7,129,587	21,587,799	14,661,844 24,478,182
Marketing Interest Expense	229,796	559,461	67,703
Premium Tax Expense	7,698,923	22,699,822	25,464,566
Occupancy, Depreciation, and Amortization Other Administration - Write-Ins	597,116 3,290,955	1,866,360 8,895,945	388,936 8,915,848
Total Administration Expenses	18,946,377	55,609,386	73,977,079
Total Expenses Extraordinary Item	131,791,526	382,939,499	427,948,167
Provision for Income Tax Net Income (Loss)	(3,370,467) 1,000,580	(2,397,090) (9,766,628)	1,788,117 (398,900)
Net income (Loss)	1,000,300	(3,700,020)	(590,900)
Write-Ins for Other Revenues HIF Reimbursement	_	_	8,612,261
ASO for ECF	2,483,028	1,788,712	1,501,976
Total Other Revenues Write-Ins for Other Medical and Hospital	2,483,028	1,788,712	10,114,238
Total Other Medical and Hospital	-	<u> </u>	
Write-Ins for Other MH & SS			
	<u> </u>		
Total Other MH & SS Write-Ins for Other Administration	-		-
ACA Health Insurer Fee	-	-	6,255,215
Claims Adjustment Expense Outsourced Services	- 1,145,389	- 3,484,539	(172,169) 1,280,225
Printing			461,114
Postage, Express, and Telephone Bad Debt	209,628	667,267 -	453,142 -
Travel	164,047	470,071	390,023
Liquidated Damages Auditing, Actuarial, and Other consulting	765,745	2,415,803	12,900
Transfer Pricing Expense Other Administration < \$175,000 YTD	462,553 543,592	1,321,743 536,522	235,399
Total Other Administration	3,290,955	8,895,945	8,915,848