COVID-19 Surveillance Update

Tennessee Department of Health

Magdalena Dorvil-Joanem, MD, MPH COVID-19 Surveillance TN Dept of Health



PHE Ending Impact on COVID Data

- The federal government COVID-19 Public Health Emergency (PHE) Declaration ended on May 11, 2023
- Impact on COVID data
 - Most COVID data are not directly affected by PHE ending
 - CDC announced sunset of community transmission levels
 - CDC provides hospital admission and mortality data as key surveillance metrics

COVID-19 Trends in TN & US

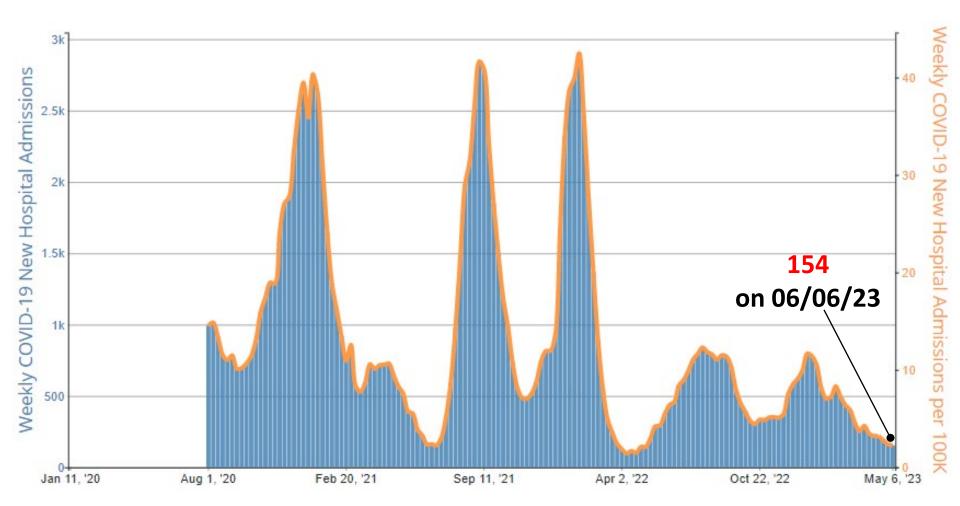
Tennessee

- Hospitalizations decreasing
- Deaths decreasing
- U.S.A.
 - Deaths decreasing
 - New hospitalizations decreasing





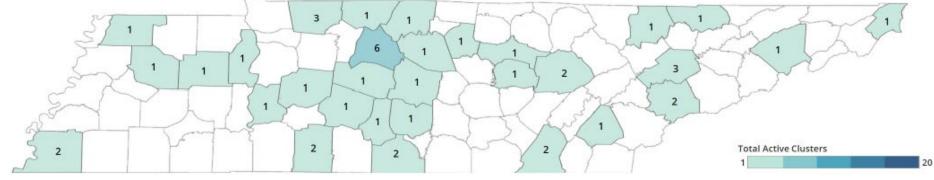
New Hospital Admissions



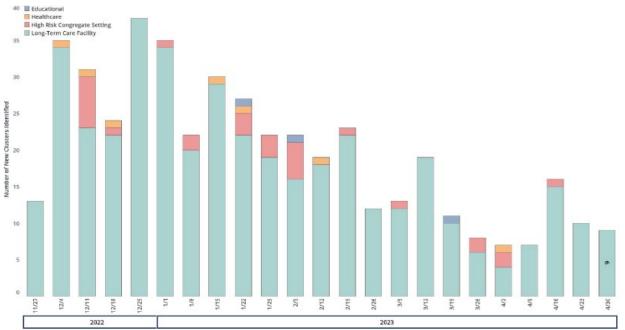
COVID Cluster in High-Risk Settings

High-risk settings include long-term care facilities, correctional facilities, shelters, and other congregate settings Active Clusters by County





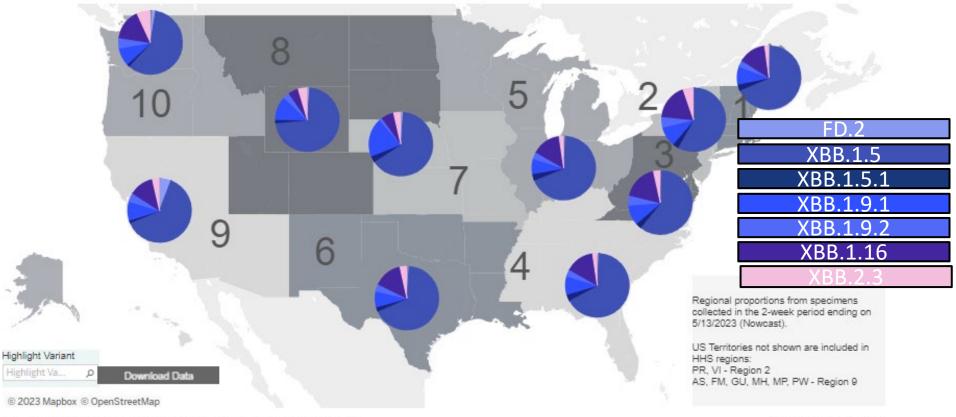
Confirmed Clusters by Week and Facility Type





Variant Proportions by HHS Region

Nowcast Estimates in for 4/30/2023 - 5/13/2023 by HHS Region



Lineages called using pangolin v4.2, pangolin-data v1.19 and usher v0.6.2.

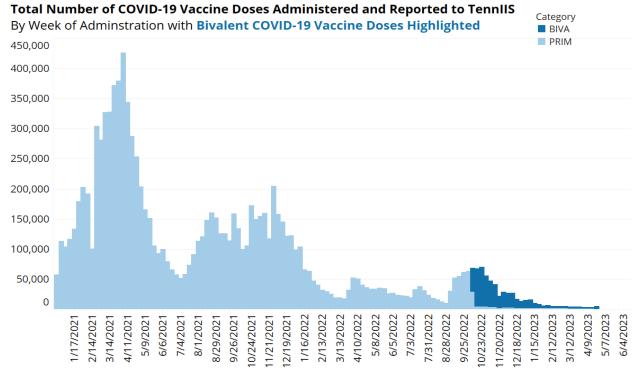
Updated May 12, 2023



Vaccine Update (as of 5/01/2023)

Tennesseans with Bivalent Booster (% of total population)

- 429,819 or 6.16% (previously 6.08%)¹
- National rate = 16.8% (previously 16.5%)²



Week of Vaccine Administration 🖈 🚽

¹ As reported by TennIIS: <u>https://www.tn.gov/health/cedep/ncov/covid-19-vaccine.html</u> ² As reported by CDC: <u>https://covid.cdc.gov/covid-data-tracker/#vaccinations</u>

