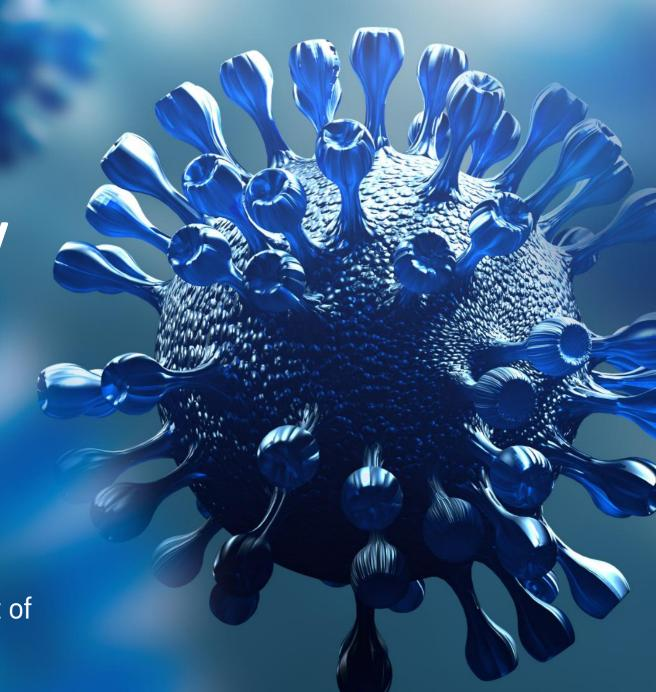
Respiratory
Illness
Update




TN

Department of **Health**

COVID-19 Trends in TN & US

- Tennessee
 - New cases decreasing
 - Emergency department visits decreasing
 - Hospitalizations decreasing
 - Deaths decreasing



- U.S.A.
 - New hospitalizations decreasing
 - Deaths decreasing

Severity Indicators

Hospitalizations \gt

Hospital Admissions

16.766

(October 1 to October 7, 2023)

Trend in Hospital Admissions

-8.2% in most recent week



Aug 19, 2023

Oct 7, 2023

Deaths >

% of All Deaths in U.S. Due to COVID-19

2.5%

(October 1 to October 7, 2023)

Trend in % COVID-19 Deaths

-3.8% in most recent week



Aug 19, 2023

Oct 7, 2023



COVID Cluster in High-Risk Settings

89
Total Active
Clusters

High-risk settings include long-term care facilities, correctional facilities, shelters, and other congregate settings

Active Clusters by County





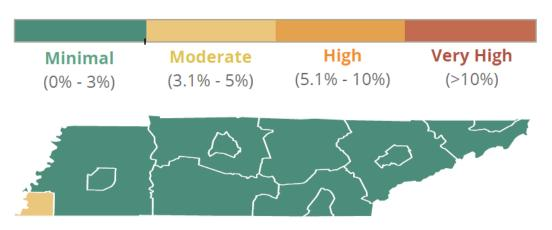
Influenza in Tennessee Snapshot

	SURVEILLANCE INDICATOR	TREND	CURRENT WEEK	PREVIOUS WEEK
	ILLNESS Percentage of outpatient visits due to influenza-like illness (ILI)		1.9%	1.9%
\$	LABORATORY Percentage of positive specimens & predominant strain of influenza		0.0% n/a	1.0% Influenza B
Ж	OUTBREAKS 2 or more ill persons of a shared setting		NEWLY REPORTED since September 16, 2023	SEASON TOTAL since October 1, 2022
4	DEATHS Newly reported and season total pediatric influenza-associated deaths		0	3



Influenza-Like Illness

Percent of Outpatient Visits for Influenza-Like Illness Week 38



Chattanooga/Hamilton County Metro	2.5%
East Region	1.3%
Jackson/Madison County Metro	0.7%
Knox County Metro	0.6%
Memphis/Shelby County Metro	3.2%
Mid Cumberland Region	1.6%
Nashville/Davidson County Metro	1.3%

Northeast Region	2.6%
Souteast Region	1.1%
South Central Region	0.0%
Sullivan County Metro	1.6%
Upper Cumberland Region	0.0%
West Region	0.3%



Current Flu Outbreaks

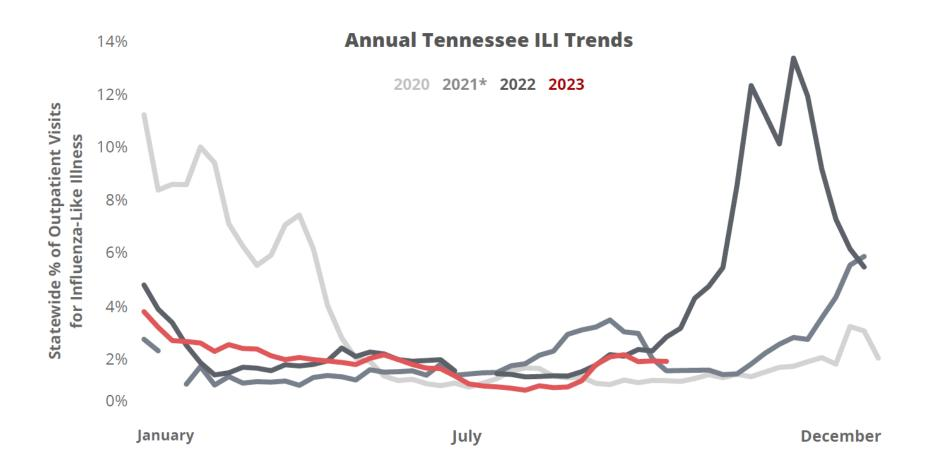
Flu Outbreaks Currently Open by Region



During the week of September 17, 2023, there were **2** influenza outbreaks in Tennessee -(ETR & WTR)



Seasonal Perspective





Bottom Line

- Respiratory Illness in Tennessee
 - COVID decreasing activity
 - Flu low activity ▼

