

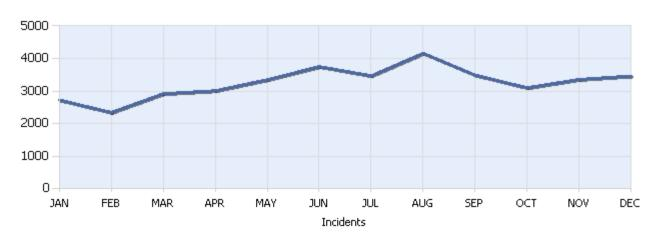


Quarter 4, 2016

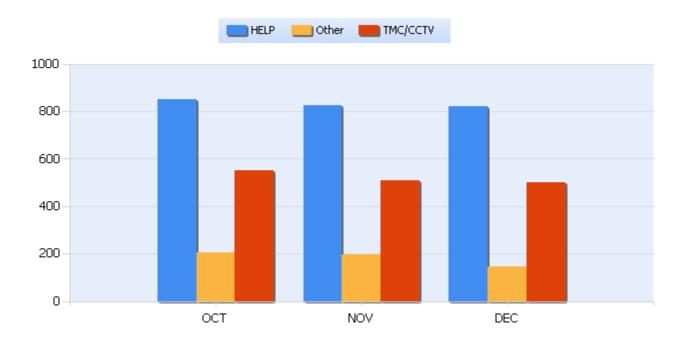
Total Incidents Managed This Quarter: 9927

#### **Incidents Managed YTD**

Total Incidents Managed YTD - 39162



### **Incidents By Detection Source**



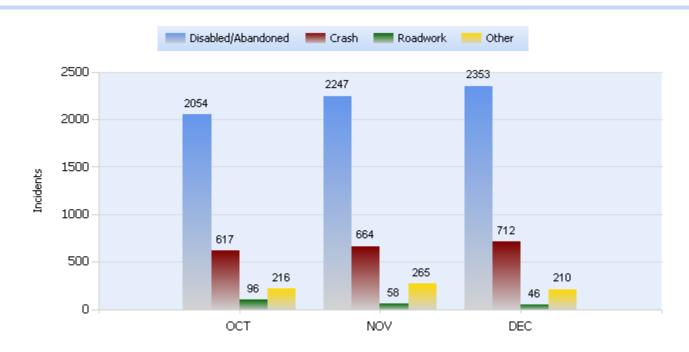




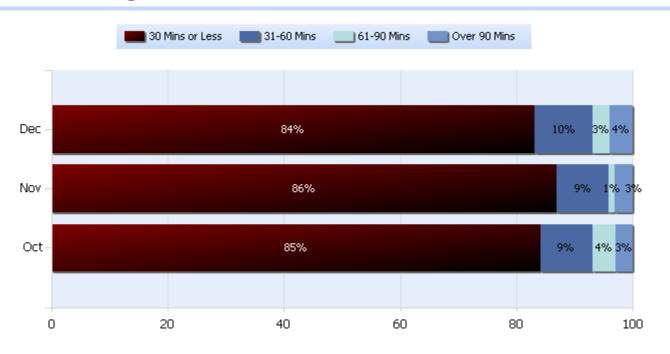
Quarter 4, 2016

Total Incidents Managed This Quarter: 9927

### **Total Roadway Incidents**



### **Lane Blockage Clearance Times Overall**



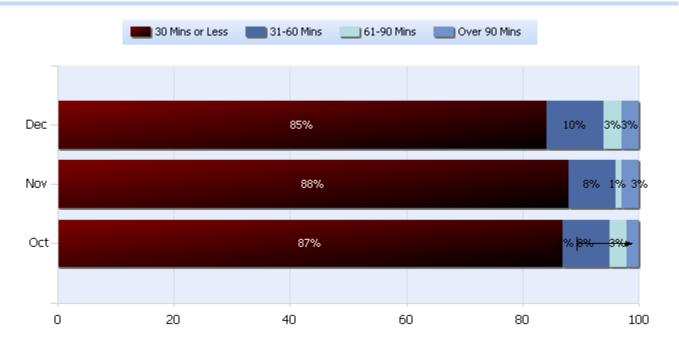




Quarter 4, 2016

Total Incidents Managed This Quarter: 9927

### **Lane Blockage Clearance Times Urban**



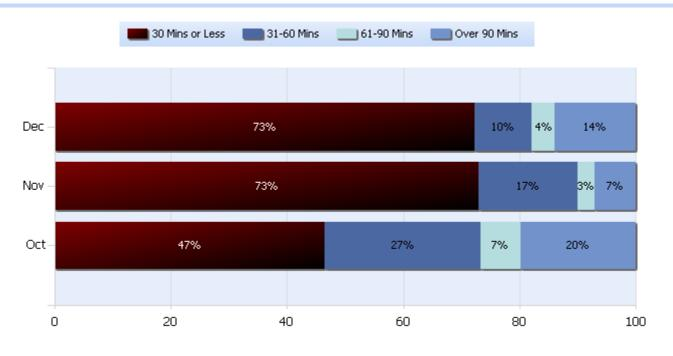




**Quarter 4, 2016** 

Total Incidents Managed This Quarter: 9927

### **Lane Blockage Clearance Times Rural**



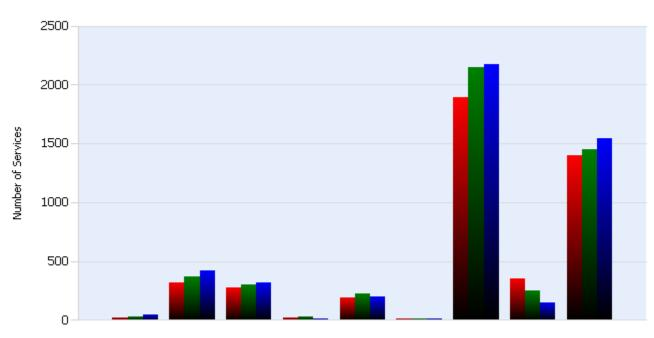




Quarter 4, 2016

Total Incidents Managed This Quarter: 9927

#### **HELP Services Provided**



Month	Debris	Tire	Fuel	Mech	Jump	Traffic Ctrl	Tag	No Service	Other	
ОСТ	24	314	276	21	191	7	1896	356	1395	
NOV	32	370	297	26	227	5	2151	253	1449	
DEC	45	424	317	11	202	7	2175	145	1545	

### **DMS Usage**

	Oct	Nov	Dec	Quarter
Average % ON Time	30.3	31.2	35.6	32.4
Average Post Time	4.3	5.1	5.4	5
Avg Messages Per Sign	67.7	68.2	82.1	72.7
Total Messages Posted	4876	4910	5912	15698





Quarter 4, 2016

Total Incidents Managed This Quarter: 9927

#### **Events Affecting Traffic This Quarter:**

October 22, 2016 -Incident ID: 226130 -3:50:11 pm- 4:26:55 pm - I-24 Westbound Milepost 53 I-440 - For **Multivehicle Crash** 

October 26,2016 - Incident ID: 226446-4:32:08 am - 7:14:49 pm - I-65 Northbound Milepost 101 - For **Multivehicle Crash** 

November 18,2016-Incident ID: 229140 -02:45:36 am- 12:43:52 pm - I-65 Northbound Milepost 90 Briley **Pkwy- For Multivehicle Crash** 

November 24,2016-Incident ID: 229846- 6:42:05 pm - 11/25/2016 2:02:39 am - I-40 Eastbound Milepost 246 - For Multivehicle Crash

December 14,2016 -Incident ID: 232068 - 03:15:12 am - 4:37:17 pm- I-24 Westbound Milepost 87 **Multivehicle Crash** 

December 24,2016 -Incident ID: 233417 6:40:44 pm- 12/25.2016 - 12:07:04 am - I-40 Westbound Milepost 221 Hermitage/Old Hickory- For Disabled Vehicle

#### **Travel Lane Blockage Events:**

Roadway	Incident Count	Incident %	
I-24	490	27.7	
I-40	574	32.5	
I-440	106	6	
I-65	432	24.5	
SR155	145	8.2	
SR6	19	1.1	