

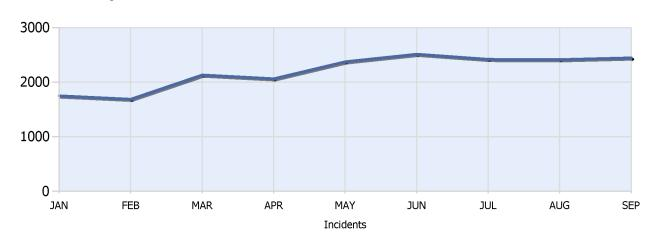


Quarter 3, 2016

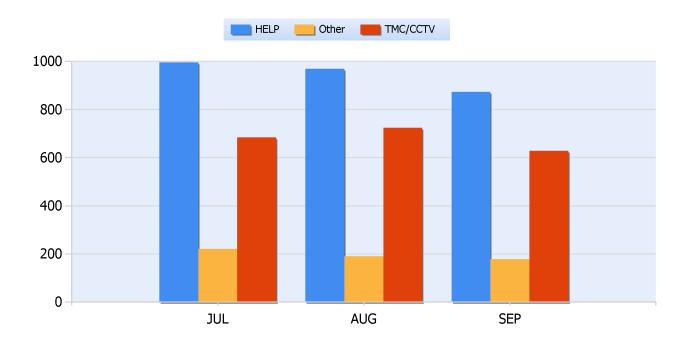
Total Incidents Managed This Quarter: 7282

Incidents Managed YTD

Total Incidents Managed YTD - 19809



Incidents By Detection Source



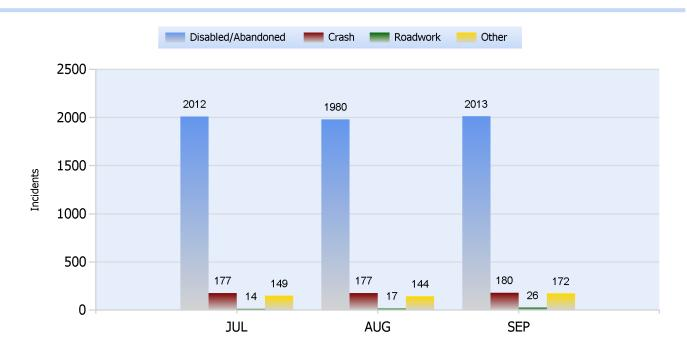




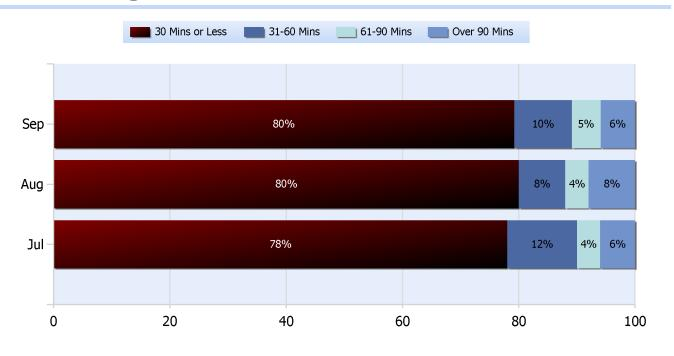
Quarter 3, 2016

Total Incidents Managed This Quarter: 7282

Total Roadway Incidents



Lane Blockage Clearance Times Overall



Powered By:



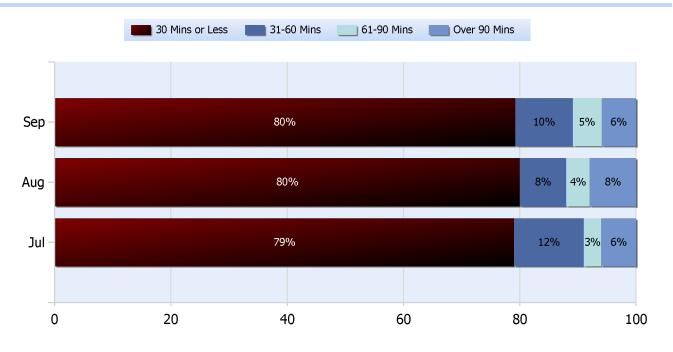




Quarter 3, 2016

Total Incidents Managed This Quarter: 7282

Lane Blockage Clearance Times Urban





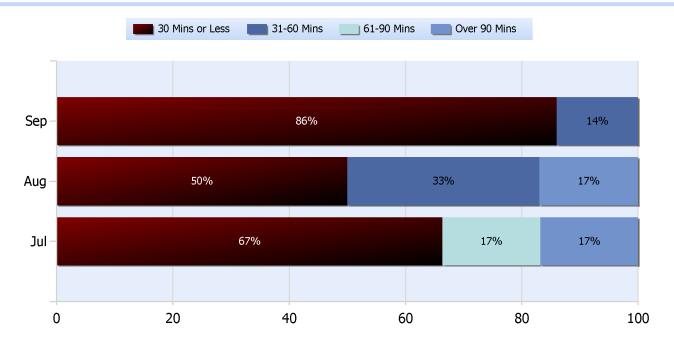




Quarter 3, 2016

Total Incidents Managed This Quarter: 7282

Lane Blockage Clearance Times Rural





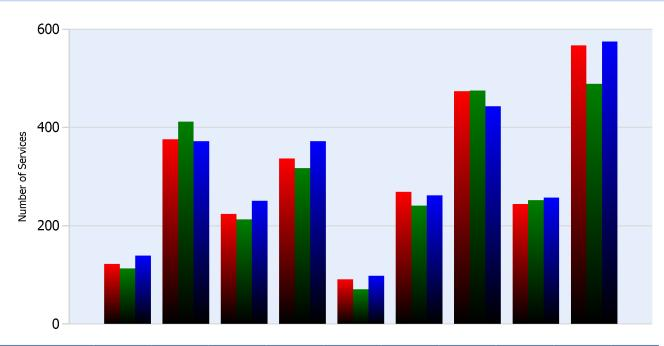




Quarter 3, 2016

Total Incidents Managed This Quarter: 7282

HELP Services Provided



Month	Debris	Tire	Fuel	Mech	Jump	Traffic Ctrl	Tag	No Service	Other	
JUL	122	376	224	337	91	269	474	244	567	
AUG	113	412	213	317	71	241	475	252	489	
SEP	139	372	251	372	98	262	443	257	575	

DMS Usage

	Jul	Aug	Sep	Quarter
Average % ON Time	19.9	21.7	25.3	22.3
Average Post Time	2	3.4	2.3	2.6
Avg Messages Per Sign	18.2	18.5	21.4	19.4
Total Messages Posted	873	888	1027	2788

Powered By:







Quarter 3, 2016

Total Incidents Managed This Quarter: 7282

Events Affecting Traffic This Quarter:

- 7/10 1846 Protesters closed I-40 Bridge at MS River clear at 0028.
- 7/15 0428 -Fatality Crash I-240 E at MM 24 EB lanes closed clear at 0617.
- 8/14 1828 Fatality Crash I-40 ramp to Watkins closed clear at 2132.
- 8/31 1550 Truck hit sign structure I-40 W at MS River Bridge All WB lanes closed clear at 1645.
- 9/14 0625 Jack Knifed Tractor trailer I-40 W at Canada Rd. All WB lanes closed clear at 1047.
- \bullet 9/25 0318 Fatality and secondary crash I-40 W at Sycamore View All WB lanes closed clear at 0822.

Travel Lane Blockage Events:

Roadway	Incident Count	Incident %
I-240	295	36.4
I-40	341	42.1
I-55	79	9.8
SR385	95	11.7

Powered By: LOCATE/IN