

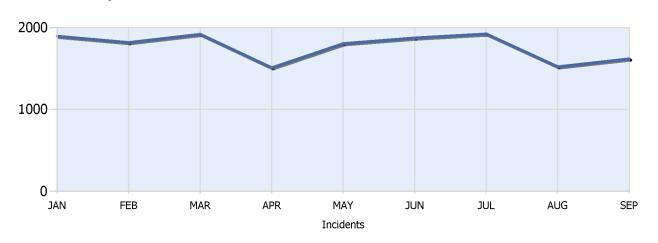


Quarter 3, 2020

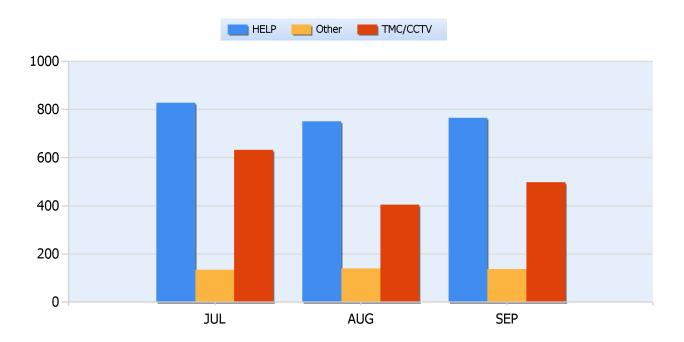
Total Incidents Managed This Quarter: 5067

Incidents Managed YTD

Total Incidents Managed YTD - 15894



Incidents By Detection Source



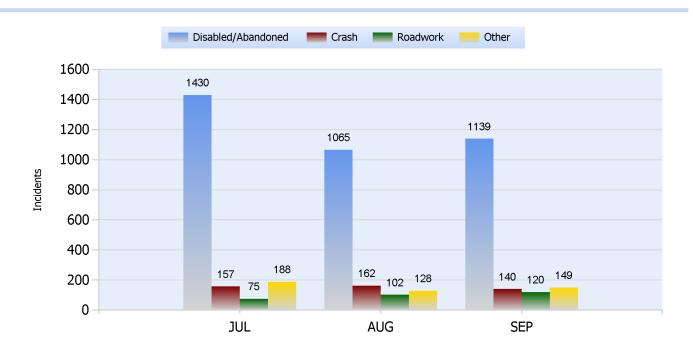




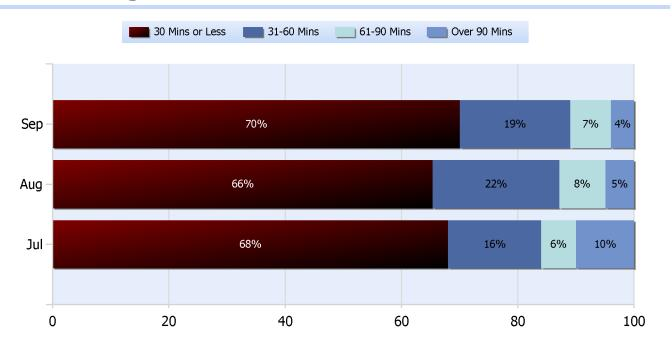
Quarter 3, 2020

Total Incidents Managed This Quarter: 5067

Total Roadway Incidents



Lane Blockage Clearance Times Overall



Powered By:



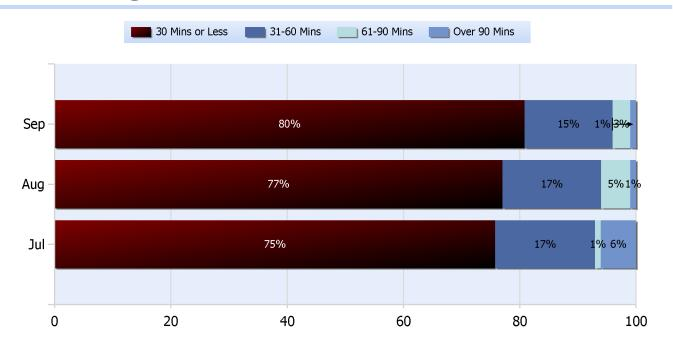




Quarter 3, 2020

Total Incidents Managed This Quarter: 5067

Lane Blockage Clearance Times Urban





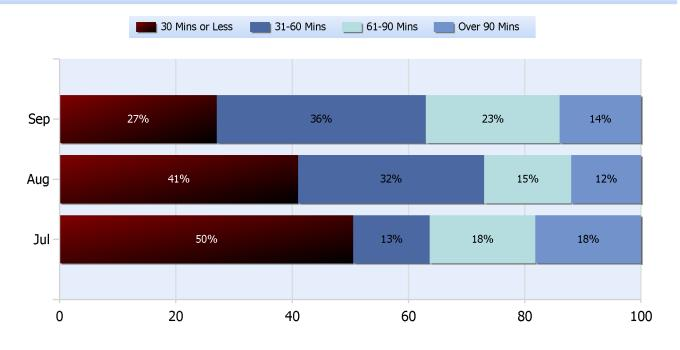




Quarter 3, 2020

Total Incidents Managed This Quarter: 5067

Lane Blockage Clearance Times Rural





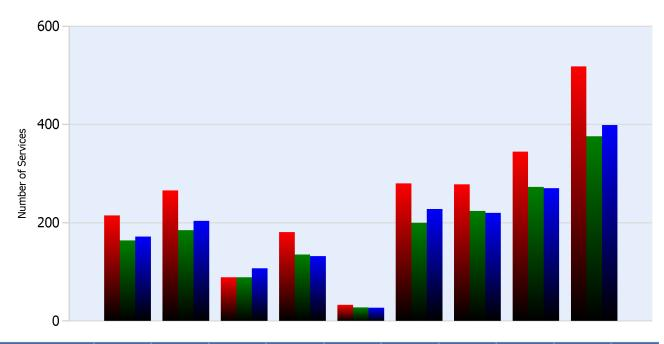




Quarter 3, 2020

Total Incidents Managed This Quarter: 5067

HELP Services Provided



Month	Debris	Tire	Fuel	Mech	Jump	Traffic Ctrl	Tag	No Service	Other	
JUL	215	266	89	181	33	280	278	345	518	
AUG	164	185	89	135	28	200	224	273	376	
SEP	172	204	107	132	27	228	220	270	399	

DMS Usage

	Jul	Aug	Sep	Quarter
Average Post Time	2	1.9	1.4	1.7
Avg Messages Per Sign	65.7	53.9	72.6	64.1
Total Messages Posted	2103	1724	2322	6149

Powered By:







Quarter 3, 2020

Total Incidents Managed This Quarter: 5067

Events Affecting Traffic This Quarter:

- July 14, 2020 Inc # 241068 1950-0549 I-40EB/WB 388 MM Officer involved shooting, EB/WB closed with detour
- September 8, 2020 Inc # 244057- 1918-0521 I-81 SB 39 MM Multi-Vehicle Crash with 2 overturned TT.
- July 27, 2020 Inc # 241884 2105-0509 I75 SB 108 MM 2 Jack Knifed TT,
- August 8, 2020 Inc # 242638 -2202-0440 I-40 EB 351 MM, Motorcycle crash with fatality, EB closed with detour
- August 1, 2020 Inc # 242203 1840-2357 I-40 EB 407 MM, Multi-vehicle crash with fatality, EB closed with detour
- August 1, 2020 Inc # 242207 2356-0255 I-40 EB 396.4 Multi-Vehicle crash with fatality (secondary to Inc 242203)

Travel Lane Blockage Events:

Roadway	Incident Count	Incident %
I-140	7	1.9
I-26	13	3.6
I-275	18	5
I-40	225	62
I-640	22	6.1
I-75	60	16.5
I-81	18	5

Powered By: LOCATE/IN