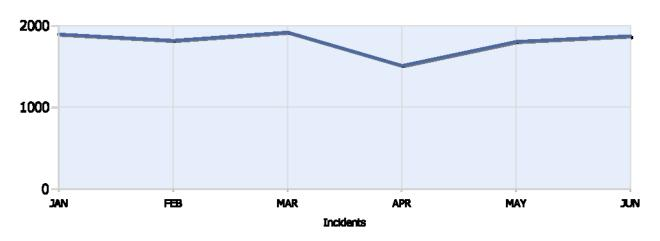




Total Incidents Managed This Quarter: 5192

Incidents Managed YTD

Total Incidents Managed YTD - 10827



Incidents By Detection Source



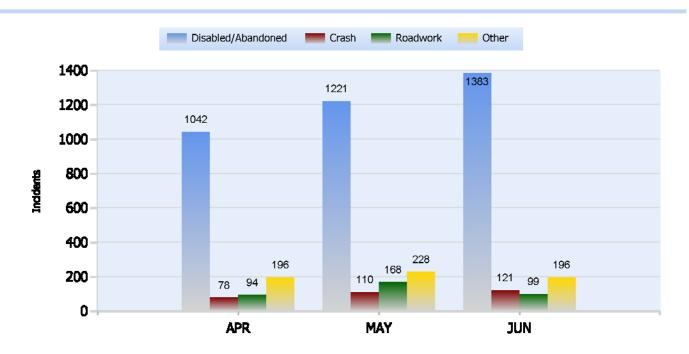




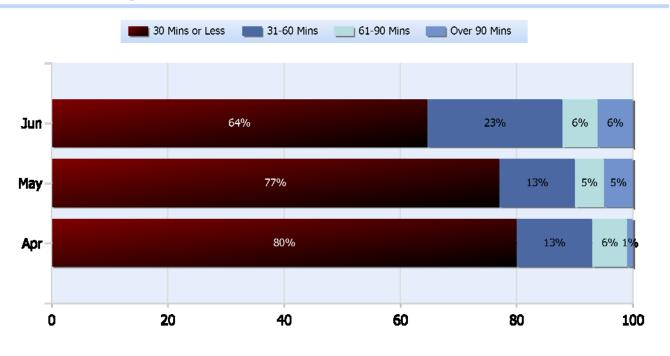


Total Incidents Managed This Quarter: 5192

Total Roadway Incidents



Lane Blockage Clearance Times Overall



Powered By:

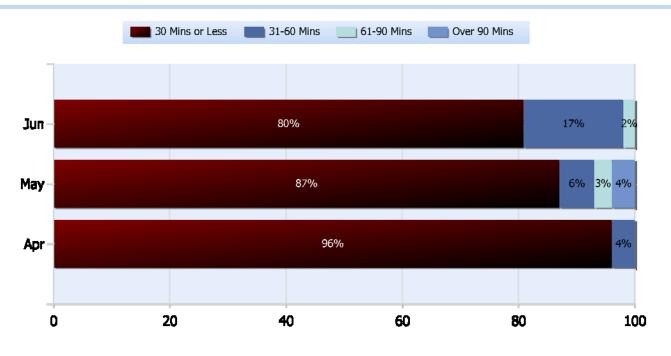






Total Incidents Managed This Quarter: 5192

Lane Blockage Clearance Times Urban



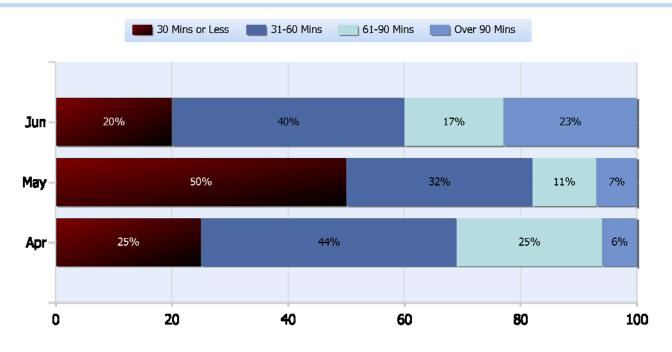






Total Incidents Managed This Quarter: 5192

Lane Blockage Clearance Times Rural



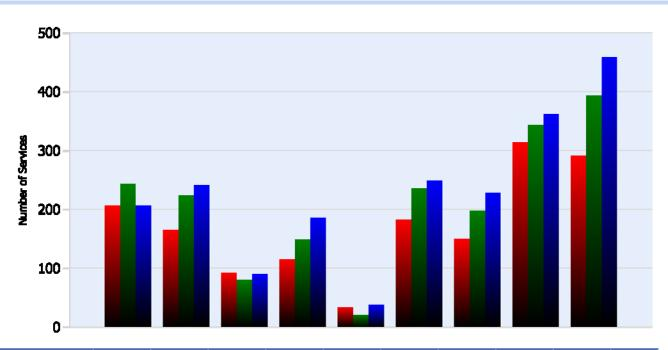






Total Incidents Managed This Quarter: 5192

HELP Services Provided



Month	Debris	Tire	Fuel	Mech	Jump	Traffic Ctrl	Tag	No Service	Other	
APR	206	165	92	115	34	183	150	314	291	
MAY	243	224	80	149	21	236	198	343	393	
JUN	207	241	90	186	38	249	228	362	459	

DMS Usage

	Apr	May	Jun	Quarter
Average Post Time	5	3.3	3.1	3.7
Avg Messages Per Sign	75.5	59.8	57.1	64.1
Total Messages Posted	2415	1912	1828	6155

Powered By:







Total Incidents Managed This Quarter: 5192

Events Affecting Traffic This Quarter:

- April 22, 2020 Inc # 236064 0457-0753 I-26 EB 24 MM Single vehicle crash with pedestrian fatality EB closed with detour.
- April 24, 2020 Inc # 236175- 0050-0558 I-40 EB 393 Overturned Tractor Trailer Multiple Lanes blocked EB and WB
- April 24, 2020 Inc # 236177- 0345-0835 I-40 EB 389.2 MM Multi Vehicle crash with overturned Tractor Trailer.
- June 1, 2020 Inc # 238387 1841 2229 I-75 NB 125 MM Closed with detour due to tanker fire with 1 lane closed SB
- June 1, 2020 Inc # 238394 2114-2330 I- 40 EB 381.8 MM Multiple Vehicle crash involving fatality
- June 2, 2020 Inc # 238437 1227-2203 I-40 EB 341 MM Overturned Tractor Trailer with left lane blocked for recovery

Travel Lane Blockage Events:

Roadway	Incident Count	Incident %
I-140	6	2.2
I-26	7	2.5
I-275	23	8.3
I-40	178	64
I-640	14	5
I-75	42	15.1
I-81	8	2.9