

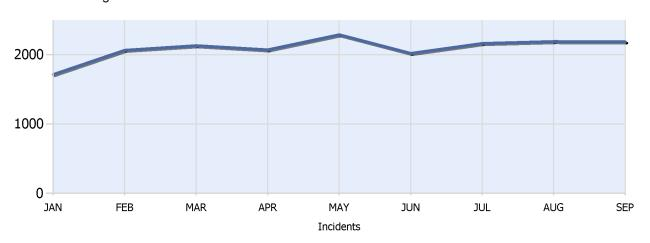


Quarter 3, 2019

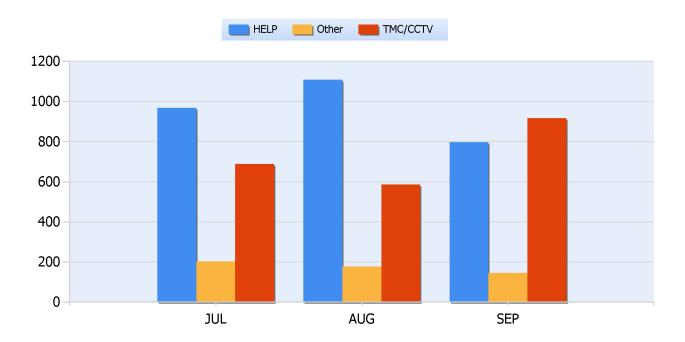
Total Incidents Managed This Quarter: 6540

Incidents Managed YTD

Total Incidents Managed YTD - 18831



Incidents By Detection Source



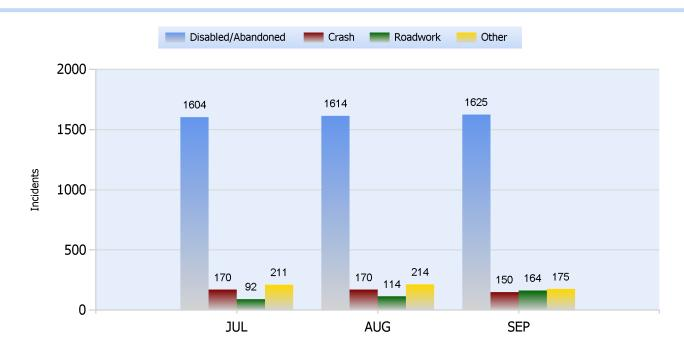




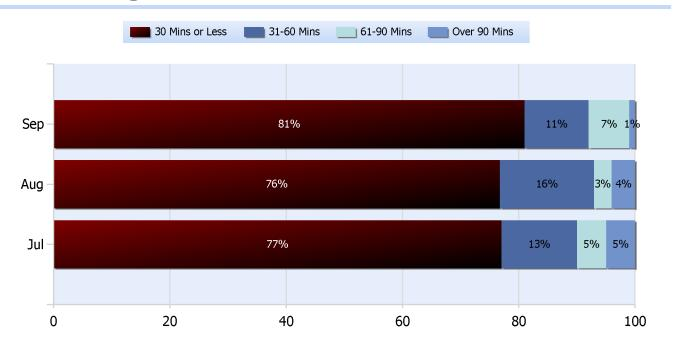
Quarter 3, 2019

Total Incidents Managed This Quarter: 6540

Total Roadway Incidents



Lane Blockage Clearance Times Overall



Powered By:



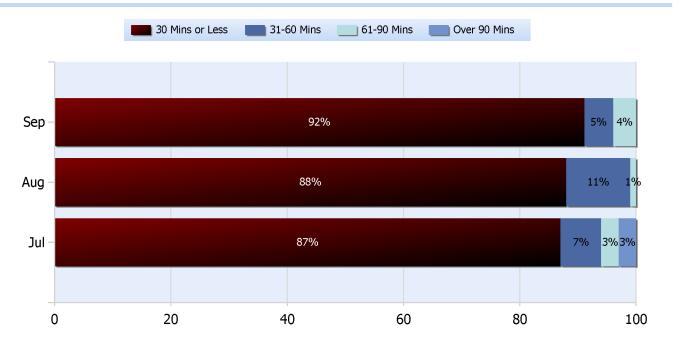




Quarter 3, 2019

Total Incidents Managed This Quarter: 6540

Lane Blockage Clearance Times Urban





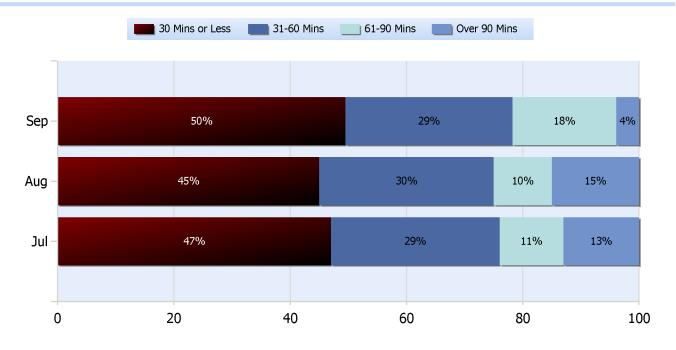




Quarter 3, 2019

Total Incidents Managed This Quarter: 6540

Lane Blockage Clearance Times Rural





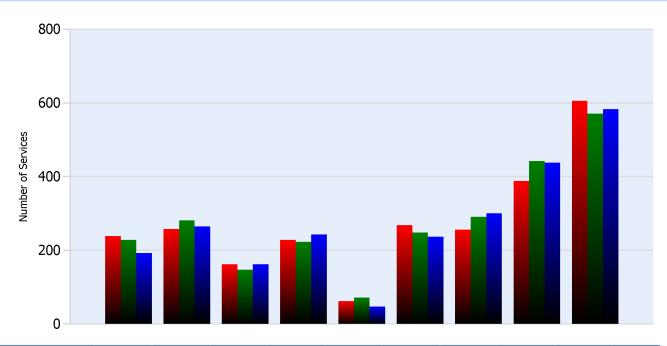




Quarter 3, 2019

Total Incidents Managed This Quarter: 6540

HELP Services Provided



Month	Debris	Tire	Fuel	Mech	Jump	Traffic Ctrl	Tag	No Service	Other	
JUL	239	258	162	228	62	268	256	388	606	
AUG	228	281	147	223	72	248	291	442	571	
SEP	193	265	162	243	47	237	300	438	583	

DMS Usage

	Jul	Aug	Sep	Quarter
Average % ON Time	35.5	40	37.5	37.7
Average Post Time	2.5	3.1	2.1	2.6
Avg Messages Per Sign	62.2	67.2	69	66.1
Total Messages Posted	1989	2151	2209	6349

Powered By:







Quarter 3, 2019

Total Incidents Managed This Quarter: 6540

Events Affecting Traffic This Quarter:

- 7/14/19 Incident # 217821 13:15:59 to 16:22:07. I-81 SB MM 51 closed. PU pulling trailer, fatality, 6 mile queue.
- \bullet 7/29/19 Incident # 218872 16:21:31 to 18:12:06 . I-81 NB closed, MM 61. RV trailer rolled, TDOT responded with front end loader.
- \bullet 8/2/19 Incident # 219167 16:52:24 to 22:42:37 . I-40 WB, MM 367, TT and passenger car involved, truck on fire. queue 10 miles.
- 8/25/19 Incident # 220760 12:24:02 to 18:40:48. I-75 S, MM 125. Vehicle fire. 7 mile queue.

Travel Lane Blockage Events:

Roadway	Incident Count	Incident %	
I-140	9	2.2	
I-26	18	4.5	
I-275	18	4.5	
I-40	228	56.4	
I-640	40	9.9	
I-75	66	16.3	
I-81	25	6.2	

Powered By: LOCATE/IM