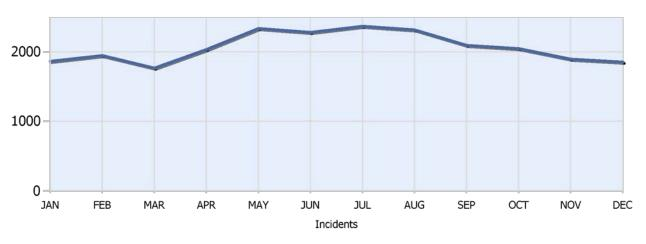




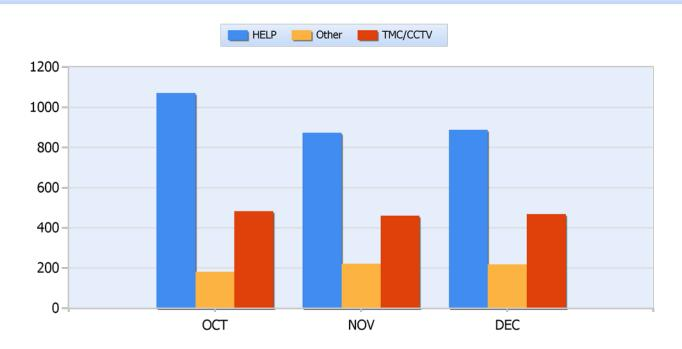
Total Incidents Managed This Quarter: 5798

Incidents Managed YTD

Total Incidents Managed YTD - 24816



Incidents By Detection Source



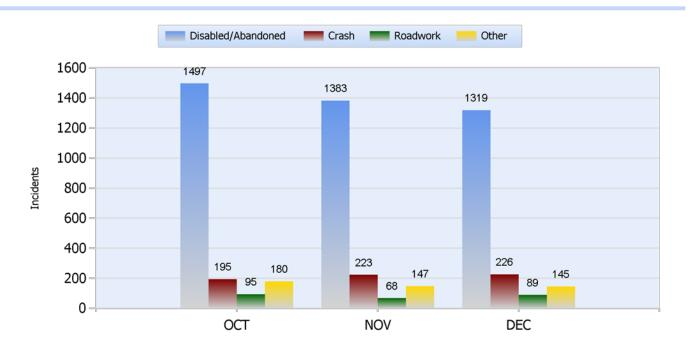




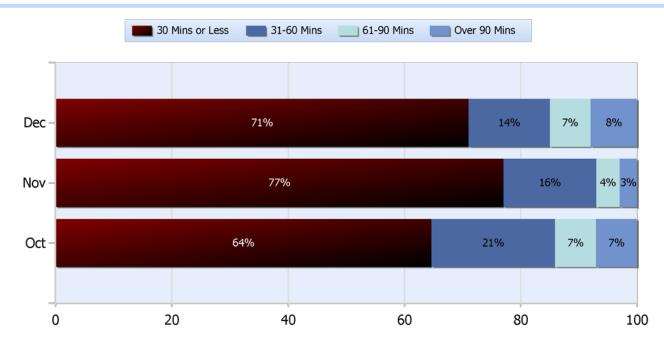


Total Incidents Managed This Quarter: 5798

Total Roadway Incidents



Lane Blockage Clearance Times Overall



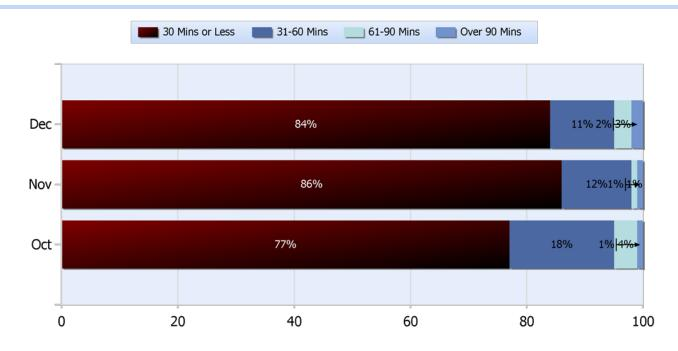




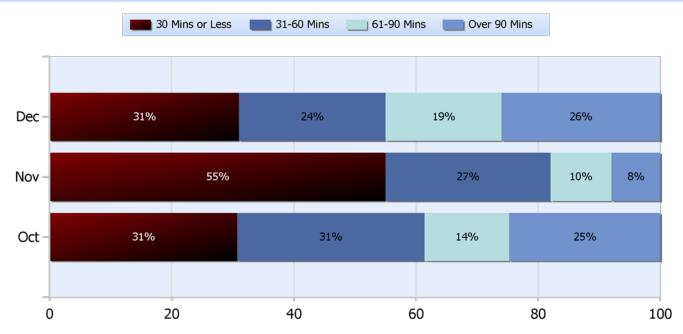


Total Incidents Managed This Quarter: 5798

Lane Blockage Clearance Times Urban



Lane Blockage Clearance Times Rural



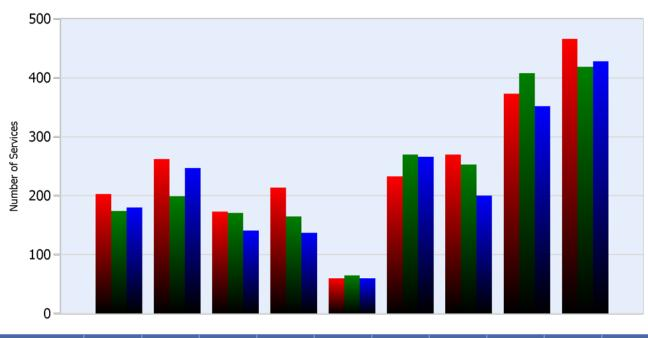






Total Incidents Managed This Quarter: 5798

HELP Services Provided



Month	Debris	Tire	Fuel	Mech	Jump	Traffic Ctrl	Tag	No Service	Other	
ОСТ	203	262	173	214	60	233	270	373	466	
NOV	174	199	171	165	65	270	253	408	419	
DEC	180	247	141	137	60	266	200	352	428	

DMS Usage

	Oct	Nov	Dec	Quarter
Average % ON Time	37	38.6	40.8	38.8
Average Post Time	1.8	2.4	2.2	2.1
Avg Messages Per Sign	65.4	69.8	74.1	69.8
Total Messages Posted	2092	2234	2371	6697







Total Incidents Managed This Quarter: 5798

Events Affecting Traffic This Quarter:

• December 9, 2018 Incident # 203171 - 1402 - 1727. I81NB 66MM. Multi-vehicle crash with fatality,

• November 21, 2018 Incident # 202059- 1639 - 1846. I81 NB 30MM, Multi-vehicle crash with fatality.

- October 5, 2018 Incident # 198992. I75NB 136MM. Overturned tractor trailer.
- December 2, 2018 Incident # 202742 2046-0329. I75NB 136MM. Overturned tractor trailer
- December 4, 2018 Incident # 202830 -0836- 1510- 140EB 342MM. Overturned tractor trailer
- November 16, 2018 Incident # 201678 0716 0833. Overturned passenger vehicle.

Travel Lane Blockage Events:

Roadway	Incident Count	Incident %
I-140	16	3.5
I-26	12	2.6
I-275	27	5.8
I-40	279	60.3
I-640	33	7.1
I-75	69	14.9
I-81	27	5.8

