

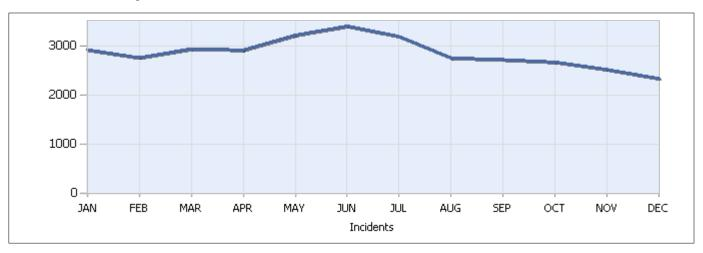


Quarter 4, 2018

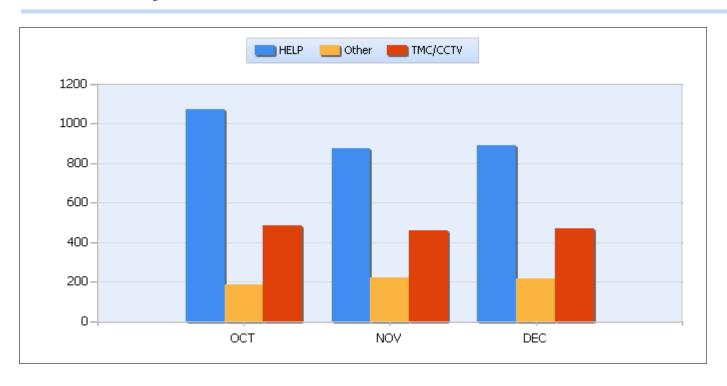
Total Incidents Managed This Quarter: 7518

### **Incidents Managed YTD**

#### Total Incidents Managed YTD - 34305



## **Incidents By Detection Source**



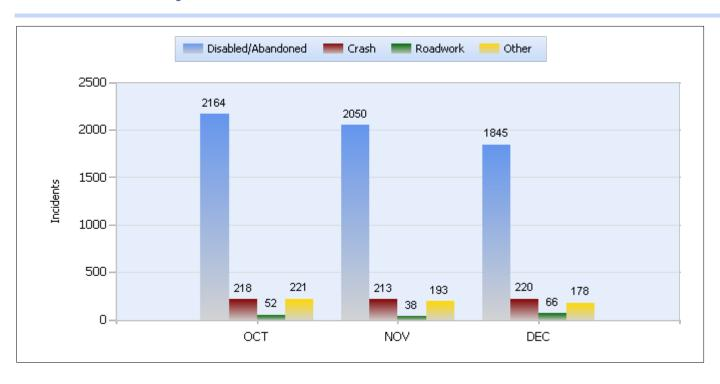




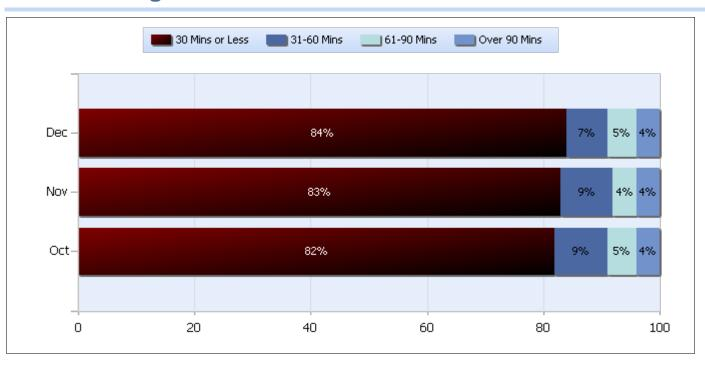
Quarter 4, 2018

Total Incidents Managed This Quarter: 7518

### **Total Roadway Incidents**



### **Lane Blockage Clearance Times Overall**



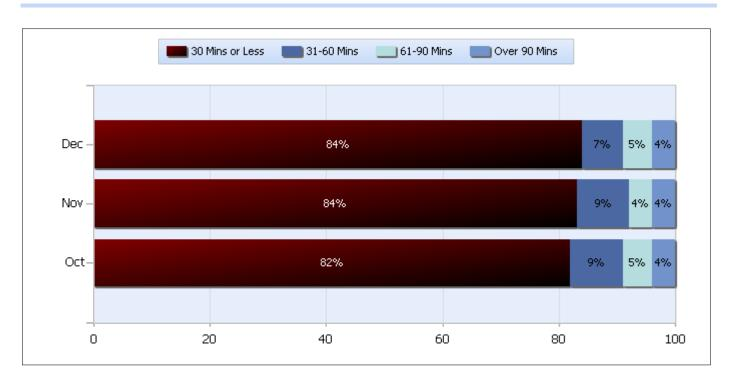




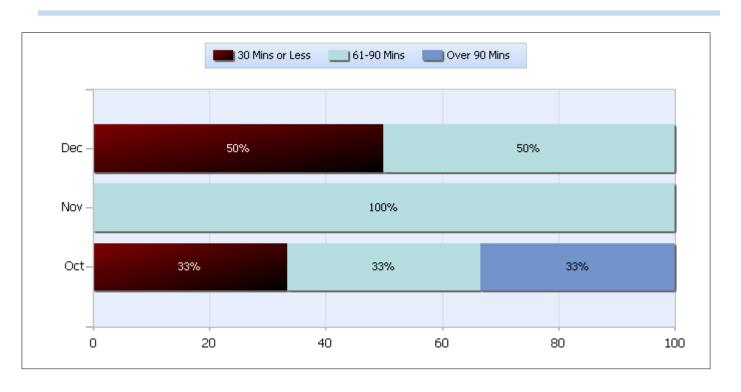
Quarter 4, 2018

Total Incidents Managed This Quarter: 7518

# **Lane Blockage Clearance Times Urban**



### **Lane Blockage Clearance Times Rural**



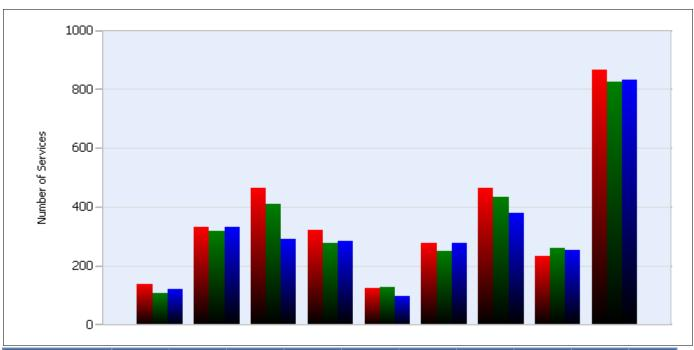




Quarter 4, 2018

Total Incidents Managed This Quarter: 7518

#### **HELP Services Provided**



Month	Debris	Tire	Fuel	Mech	Jump	Traffic Ctrl	Tag	No Service	Other	
ОСТ	136	330	465	322	124	276	465	232	866	
NOV	108	318	409	277	126	249	435	260	825	
DEC	121	330	289	284	95	277	380	252	831	

# **DMS Usage**

	Oct	Nov	Dec	Quarter
Average % ON Time	3	25.1	4	10.5
Average Post Time	5	3.4	5.6	4.7
Avg Messages Per Sign	19	17.9	19.6	18.8
Total Messages Posted	913	859	941	2713





Quarter 4, 2018

Total Incidents Managed This Quarter: 7518

#### **Events Affecting Traffic This Quarter:**

- 09/02/2018 Incident ID 224673 Multi Vehicle Crash I-240 E/B 11:12AM 14:18
- 09/10/2018 Incident # 225405 I-55 NB 6.8 Multi Vehicle Crash Critical Injury 10:15-13:43
- 10/09/2018 Incident # 228181 I-40 W/B mm 4.4 Multi vehicle Crash involving Interstate Shooting 1 critical injury 13:12-17:31
- 11/01/2018 Incident # 230109 Multi vehicle Crash with critical injury I-240 E/B MM 12.0 11:58-14:05
- 11/12/2018 Incident # 231019 J.T.T. Hazmat 1 Critical Injury TEMA Scene I-40 E/B MM 33.4 Fayette County 4:14am 9:40 am
- 11/17/2018 Incident # 231531 Multi vehicle crash involving 3 vehicles 1 critical I-240 E/B MM 18.6 14:03-16:17

#### **Travel Lane Blockage Events:**

Roadway	Incident Count	Incident %
I-240	456	40.9
I-40	357	32
I-55	163	14.6
SR385	138	12.4

