





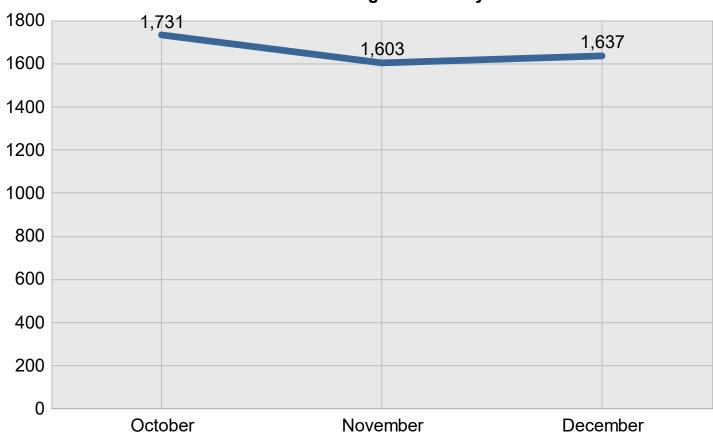
Includes All Responders

Reporting Period: October 1, 2020 to December 31, 2020

			Re	gion 1	
Created on:	March 28, 2022	2:08 pm	County:	All Counties	Report Template version 2.0

Total Incidents Managed This Quarter: 4,971

Incidents Managed

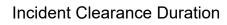


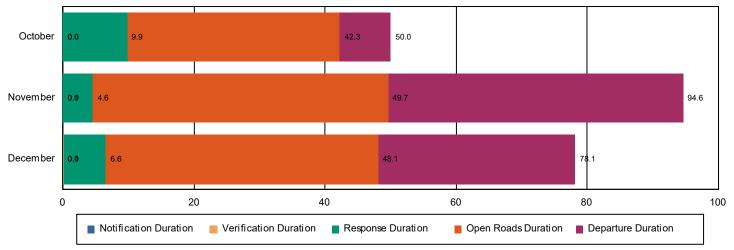
Incidents Managed - Monthly

Performance Measures Summary

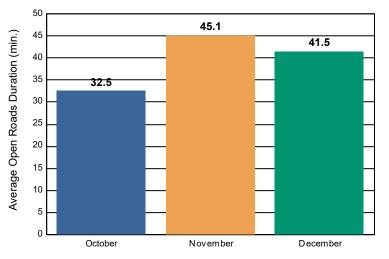
Incidents Overall Response

	October	November	December	Total
Events included in Performance Measures	167	134	151	452
Notification Duration (min.)*	0.0	0.0	0.0	0.0
Verification Duration (min.)	0.0	0.1	0.1	0.1
Response Duration (min.) [First Notification to First Arrival]	9.9	4.6	6.5	6.9
Open Roads Duration (min.) [First Arrival to Travel Lanes Cleared]	32.5	45.1	41.5	39.8
Departure Duration (min.) [Travel Lanes Cleared to Last Departure]	7.7	44.9	30.0	27.7
Roadway Clearance Duration (min.) [First Notif to Travel Lanes	42.3	49.7	48.1	46.8
Cleared]	50.0	94.6	78.1	74.5

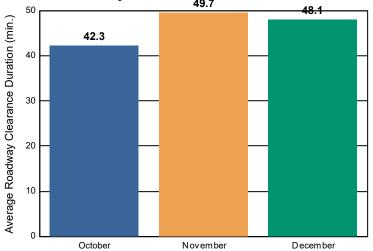




Open Roads Duration / Month



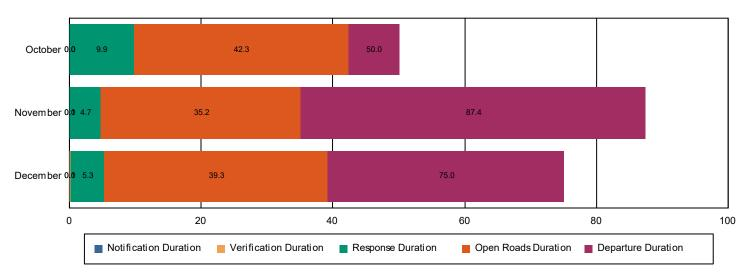
Roadway Clearance Duration / Month



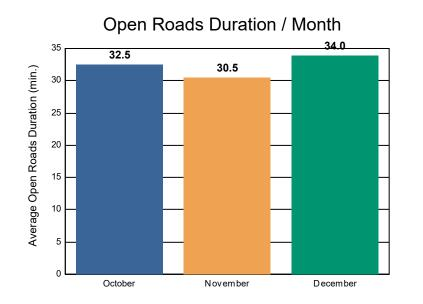
Performance Measures Summary

Incidents with HELP Truck Response

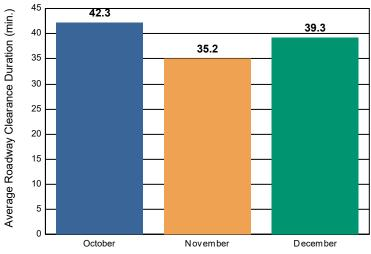
	October	November	December	Total
Events included in Performance Measures	108	77	93	278
Notification Duration (min.)	0.0	0.0	0.0	0.0
Verification Duration (min.)	0.0	0.1	0.1	0.1
Response Duration (min.) [First Notification to First Arrival]	9.9	4.6	5.1	6.8
Open Roads Duration (min.) [First Arrival to Travel Lanes Cleared]	32.5	30.5	34.0	32.4
Departure Duration (min.) [Travel Lanes Cleared to Last Departure]	7.7	52.2	35.7	29.3
Roadway Clearance Duration (min.) [First Notif to Travel Lanes	42.3	35.2	39.3	39.3
Cleared]	50.0	87.4	75.0	68.6



Incident Clearance Duration



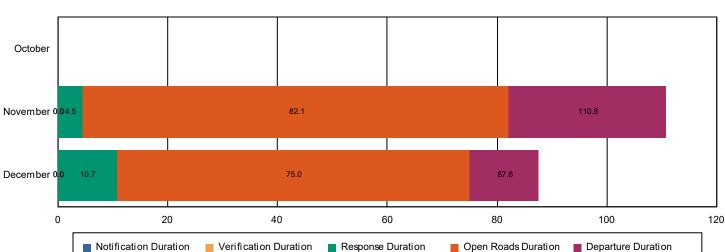
Roadway Clearance Duration / Month

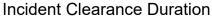


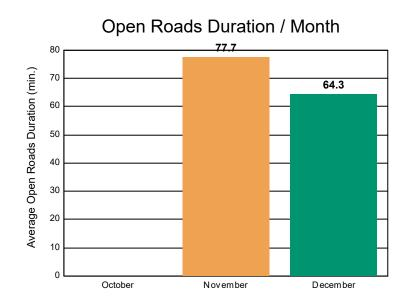
Performance Measures Summary

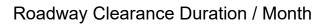
Incidents without HELP Truck Response

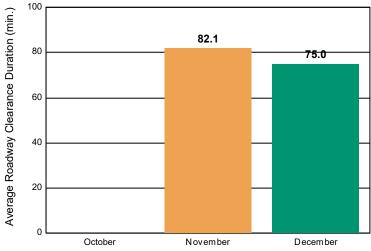
	October	November	December	Total
Events included in Performance Measures	59	57	58	174
Notification Duration (min.)		0.0	0.0	0.0
Verification Duration (min.)		0.0	0.0	0.0
Response Duration (min.) [First Notification to First Arrival]		4.5	10.7	7.4
Open Roads Duration (min.) [First Arrival to Travel Lanes Cleared]		77.7	64.3	71.4
Departure Duration (min.) [Travel Lanes Cleared to Last Departure]		28.6	12.6	21.1
Roadway Clearance Duration (min.) [First Notif to Travel Lanes		82.1	75.0	78.8
Cleared]		110.8	87.6	99.9



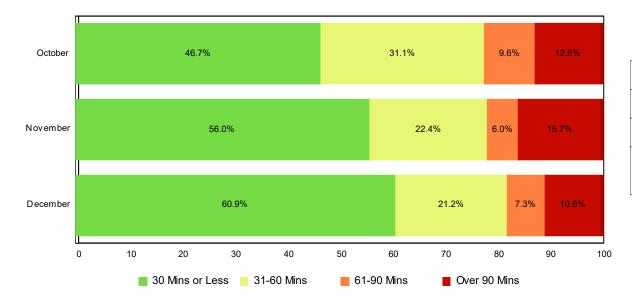






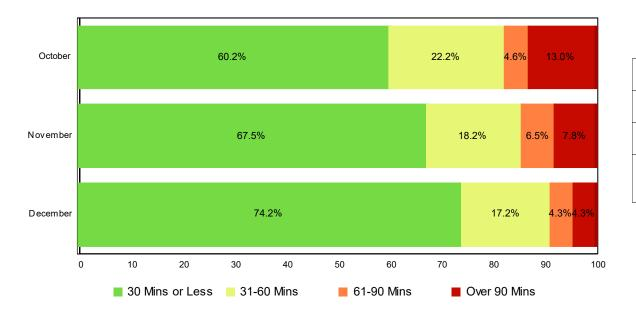


Lane Blockage Clearance Times - Overall



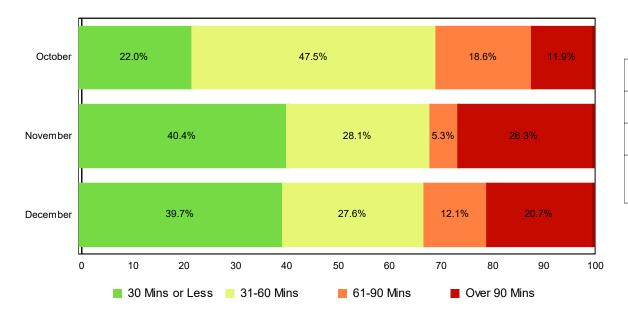
Month	30 Mins or Less	31-60 Mins	61-90 Mins	Over 90 Mins	Total # of Events
October	78	52	16	21	167
November	75	30	8	21	134
December	92	32	11	16	151
Total # of Events	245	114	35	58	452

Lane Blockage Clearance Times - with HELP Truck Response



Month	30 Mins or Less	31-60 Mins	61-90 Mins	Over 90 Mins	Total # of Events
October	65	24	5	14	108
November	52	14	5	6	77
December	69	16	4	4	93
Total # of Events	186	54	14	24	278

Lane Blockage Clearance Times - without HELP Truck Response

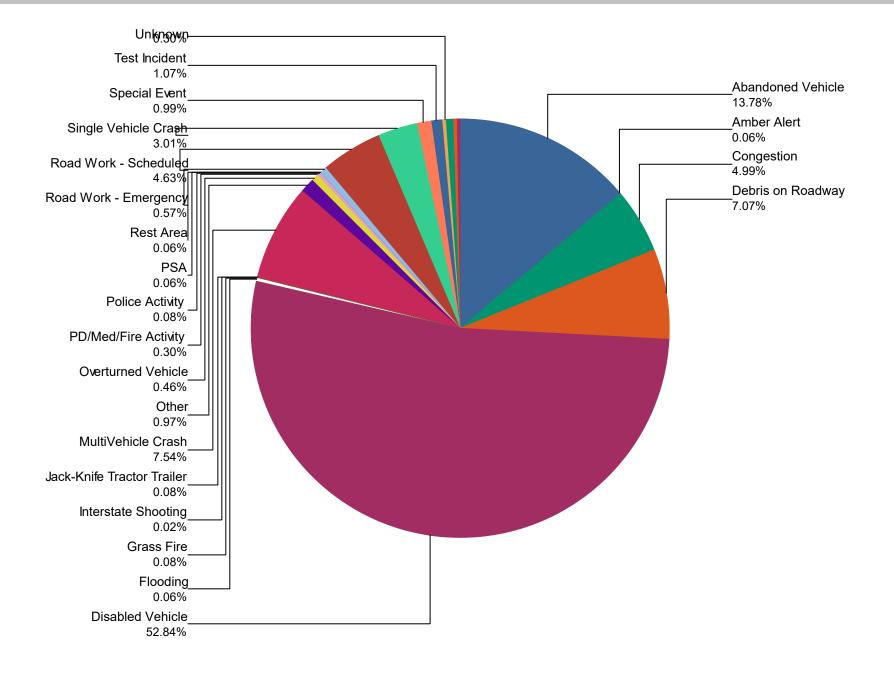


Month	30 Mins or Less	31-60 Mins	61-90 Mins	Over 90 Mins	Total # of Events
October	13	28	11	7	59
November	23	16	3	15	57
December	23	16	7	12	58
Total # of Events	59	60	21	34	174

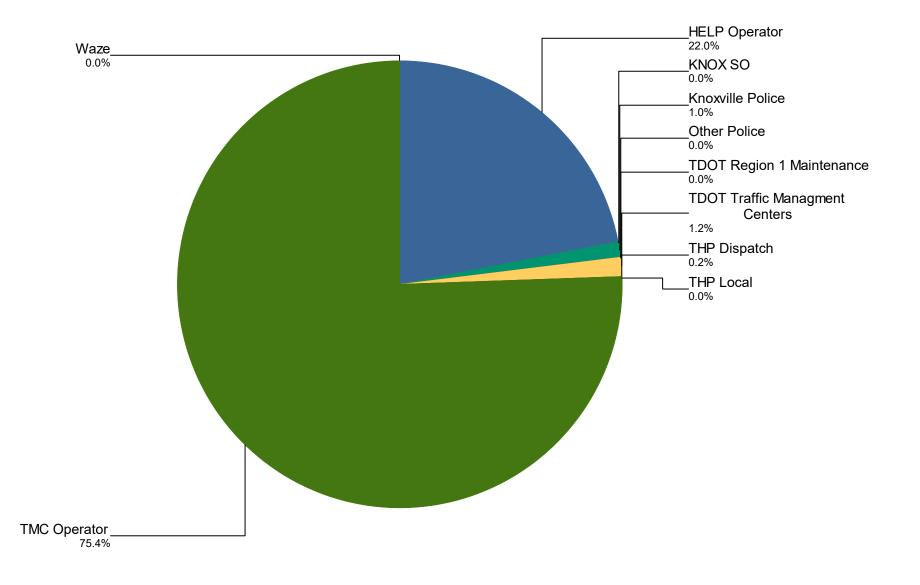
All Incidents with Travel Lane Blockage and HELP Truck Response

No. of Lanes Blocked	%	Count	%	Count	%	Count	%	Count	Avg Clear Time (Min)
1	78	132	94	159	97	165	3	5	21
2	52	44	78	66	86	73	14	12	54
3	48	10	67	14	71	15	29	6	69
4	0	0	50	1	50	1	50	1	79
Totals	67	186	86	240	91	254	9	24	35
	<=30 Mins		<=60 Mins		<=90 Mins >9		90 Mins		

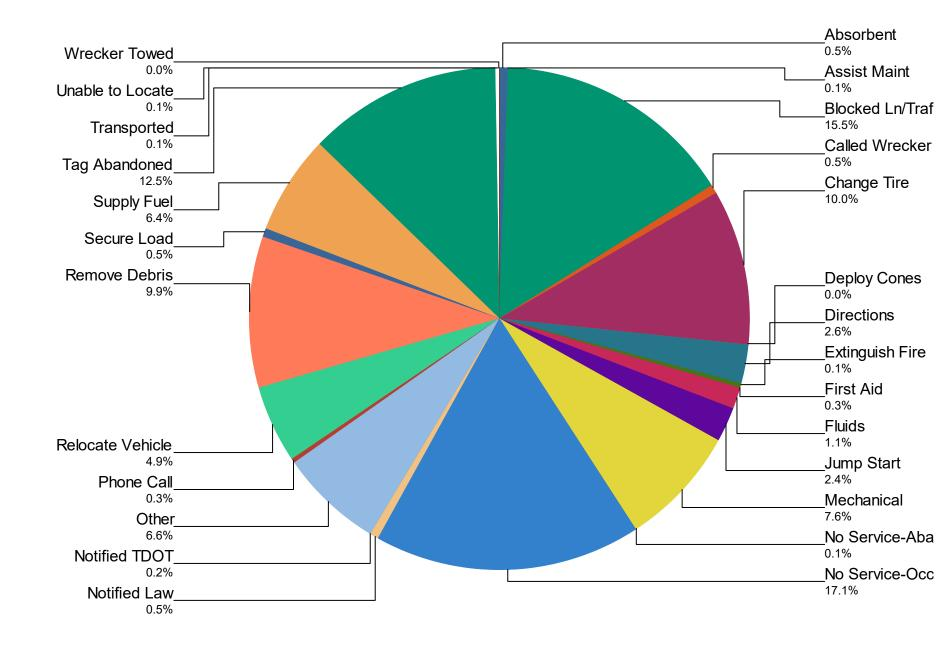
Roadway	Lane Blockage Events Count	All Incidents	% of Incidents with Lane Blockage
		1	
10026	18	21	85.7
10040	281	3,028	9.3
10075	71	482	14.7
10081	12	22	54.5
10140	10	166	6.0
10275	19	203	9.4
10640	29	679	4.3
SR001	0	1	0.0
SR009	1	1	100.0
SR093	2	2	100.0
SR115	6	40	15.0
SR162	3	24	12.5
All Roadways	452	4,670	9.7



Event Types for All Events	October	November	December	Total	%
Abandoned Vehicle	232	222	242	696	13.8%
Amber Alert	2	1	0	3	0.1%
Congestion	0	137	115	252	5.0%
Debris on Roadway	148	119	90	357	7.1%
Disabled Vehicle	923	844	902	2,669	52.8%
Flooding	0	2	1	3	0.1%
Grass Fire	0	4	0	4	0.1%
Interstate Shooting	0	1	0	1	0.0%
Jack-Knife Tractor Trailer	1	1	2	4	0.1%
MultiVehicle Crash	170	113	98	381	7.5%
Other	44	4	1	49	1.0%
Overturned Vehicle	6	4	13	23	0.5%
PD/Med/Fire Activity	7	4	4	15	0.3%
Police Activity	0	0	4	4	0.1%
PSA	0	3	0	3	0.1%
Rest Area	3	0	0	3	0.1%
Road Work - Emergency	15	7	7	29	0.6%
Road Work - Scheduled	82	83	69	234	4.6%
Single Vehicle Crash	50	41	61	152	3.0%
Special Event	39	3	8	50	1.0%
Test Incident	1	47	6	54	1.1%
Unknown	0	5	10	15	0.3%
Vehicle Fire	6	9	7	22	0.4%
Visibility	0	6	6	12	0.2%
Weather	6	2	8	16	0.3%
Total	1,735	1,662	1,654	5,051	100.0%



Notifier Agency	October	November	December	Total	%
HELP Operator	2	544	566	1,112	22.0
KNOX SO	0	0	1	1	0.0
Knoxville Police	0	26	26	52	1.0
Other Police	0	0	1	1	0.0
TDOT Region 1 Maintenance	0	1	0	1	0.0
TDOT Traffic Managment Centers	56	5	0	61	1.2
THP Dispatch	0	4	6	10	0.2
THP Local	0	2	0	2	0.0
TMC Operator	1,677	1,079	1,054	3,810	75.4
Waze	0	1	0	1	0.0
Total	1,735	1,662	1,654	5,051	100.0%



Activity Types for All Activities	October	November	December	Total	%
Absorbent	7	9	7	23	0.5
Assist Maint	0	0	3	3	0.1
Blocked Ln/Traf Ctrl	206	247	276	729	15.5
Called Wrecker	8	7	8	23	0.5
Change Tire	144	168	159	471	10.0
Deploy Cones	0	0	1	1	0.0
Directions	43	41	38	122	2.6
Extinguish Fire	0	2	3	5	0.1
First Aid	8	2	2	12	0.3
Fluids	20	18	16	54	1.1
Jump Start	30	38	45	113	2.4
Mechanical	119	126	114	359	7.6
No Service-Abandon	0	1	5	6	0.1
No Service-Occupied	226	275	305	806	17.1
Notified Law	10	9	5	24	0.5
Notified TDOT	3	4	1	8	0.2
Other	100	100	109	309	6.6
Phone Call	5	6	4	15	0.3
Relocate Vehicle	78	65	88	231	4.9
Remove Debris	152	165	148	465	9.9
Secure Load	9	10	4	23	0.5
Supply Fuel	78	106	119	303	6.4
Tag Abandoned	152	200	234	586	12.5
Transported	1	0	3	4	0.1
Unable to Locate	0	3	2	5	0.1
Wrecker Towed	0	0	1	1	0.0
Total	1,399	1,602	1,700	4,701	100.0%

DMS Duration

	Νον	Dec	Quarter
Avg % ON Time	30.1	27.8	29.0
Avg Post Time (hr)	2.7	2.6	2.7
Avg Messages Per Sign	79.3	79.2	79.3
Total Messages Posted	2,538	2,534	5,072