

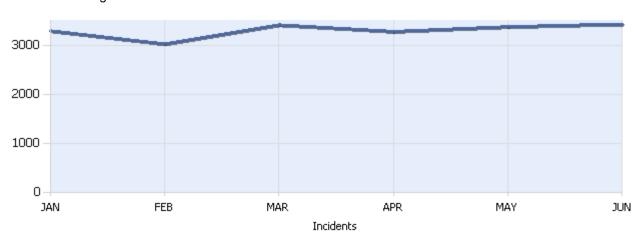


Quarter 2, 2017

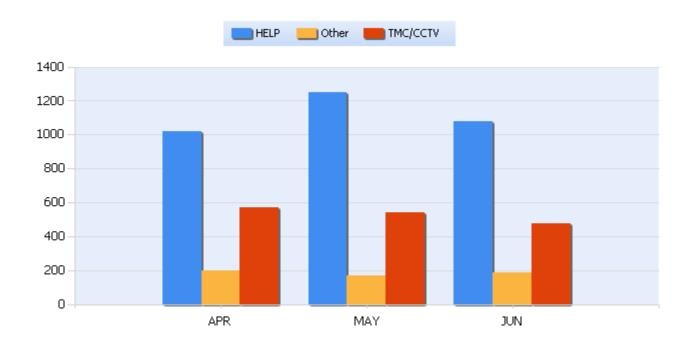
Total Incidents Managed This Quarter: 10075

Incidents Managed YTD





Incidents By Detection Source



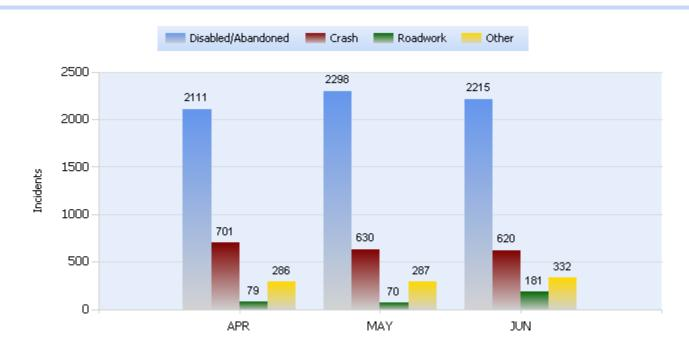




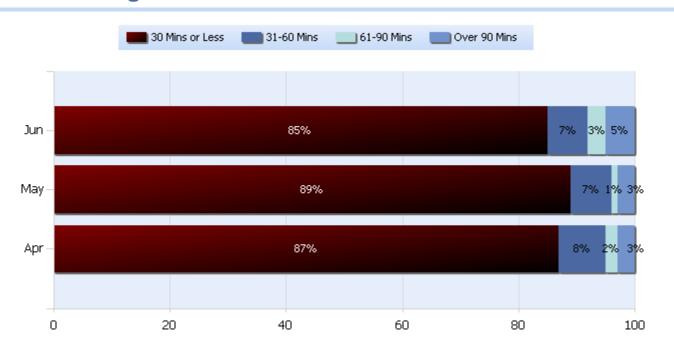
Quarter 2, 2017

Total Incidents Managed This Quarter: 10075

Total Roadway Incidents



Lane Blockage Clearance Times Overall



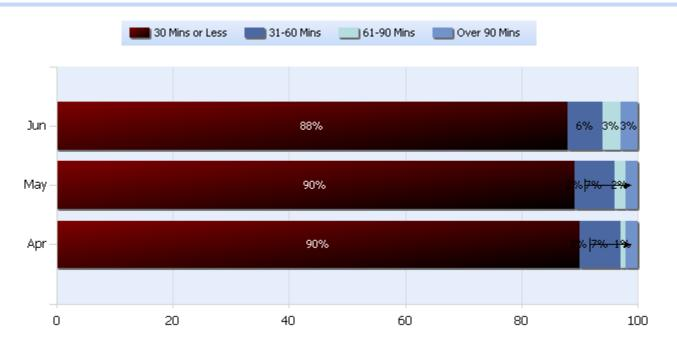




Quarter 2, 2017

Total Incidents Managed This Quarter: 10075

Lane Blockage Clearance Times Urban



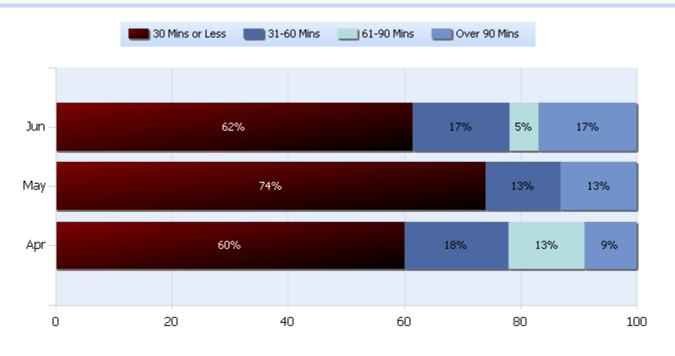




Quarter 2, 2017

Total Incidents Managed This Quarter: 10075

Lane Blockage Clearance Times Rural



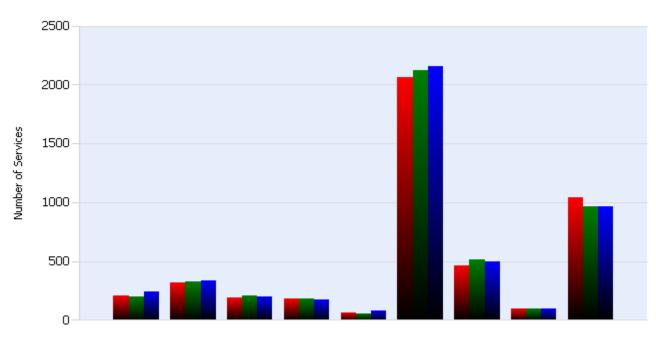




Quarter 2, 2017

Total Incidents Managed This Quarter: 10075

HELP Services Provided



Month	Debris	Tire	Fuel	Mech	Jump	Traffic Ctrl	Tag	No Service	Other	
APR	208	317	194	186	67	2062	463	100	1043	
MAY	202	323	204	181	57	2119	511	101	961	
JUN	238	338	197	175	76	2155	501	100	965	

DMS Usage

	Apr	May	Jun	Quarter
Average % ON Time	32	34.3	36.2	34.1
Average Post Time	3.7	4.2	3.7	3.9
Avg Messages Per Sign	70.8	80.8	60.9	70.8
Total Messages Posted	5097	5814	4387	15298





Quarter 2, 2017

Total Incidents Managed This Quarter: 10075

Events Affecting Traffic This Quarter:

- April 23, 2017- Incident ID: 246534 For Multivehicle Crash -5:55 am- 9:26 am SR840 Eastbound Milepost 23
- April 25, 2017 -Incident ID: 246847 For Multivehicle Crash 8:34 pm 12:00 am I-24 Westbound Milepost 59 Bell Rd (254)
- May 8, 2017 Incident ID: 248157 For Overturned Vehicle 12:18 am 2:21 am I-40 Eastbound Milepost 213 I-24 Jct
- May 29 -30, 2017Incident ID: 250522 For Multivehicle Crash 8:21 pm -12:12 am SR386 Eastbound Milepost 3
- June 4,2017- Incident ID: 251219 For Multivehicle Crash 2:55pm 5:42 pm I-24 Westbound Milepost 87
- June 15, 2017 Incident ID: 252540 For PD/MED/FIRE Activity -6:24 am 11:56am I-24 Westbound Milepost 89 Buchanan Rd (269)

Travel Lane Blockage Events:

Roadway	Incident Count	Incident %
I-24	548	31.7
I-40	511	29.6
I-440	100	5.8
I-65	425	24.6
SR155	132	7.6
SR6	13	0.8