

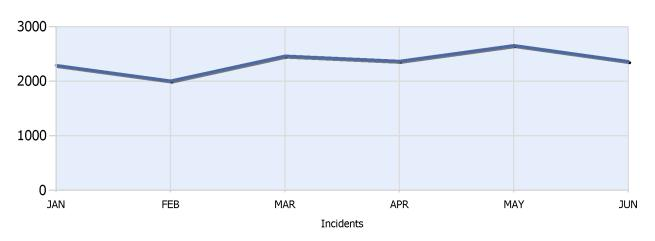


Quarter 2, 2017

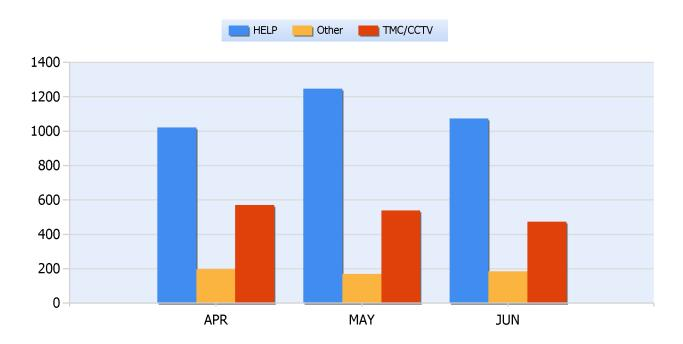
Total Incidents Managed This Quarter: 7390

Incidents Managed YTD

Total Incidents Managed YTD - 14153



Incidents By Detection Source



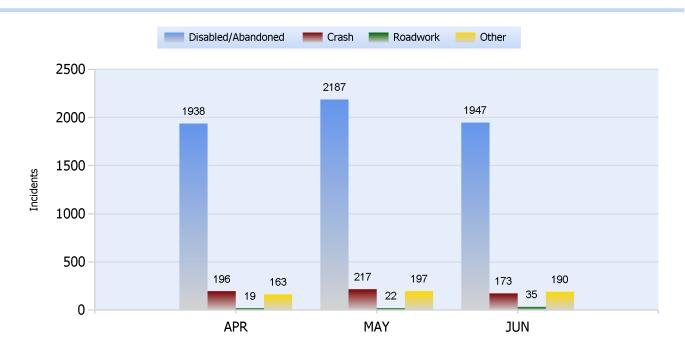




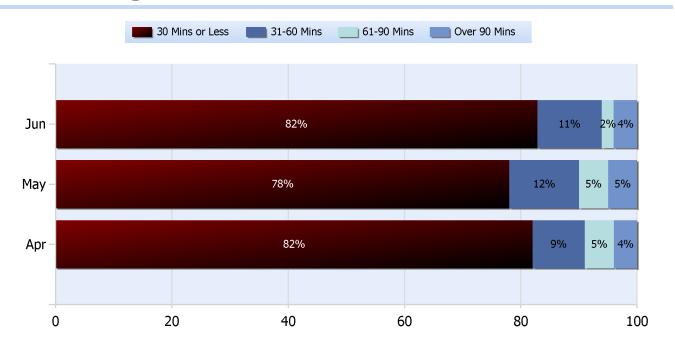
Quarter 2, 2017

Total Incidents Managed This Quarter: 7390

Total Roadway Incidents



Lane Blockage Clearance Times Overall



Powered By:



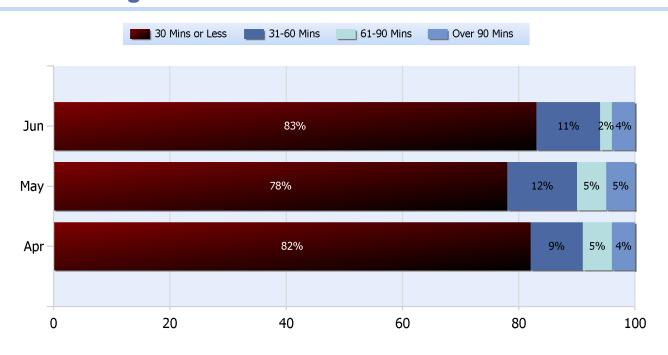




Quarter 2, 2017

Total Incidents Managed This Quarter: 7390

Lane Blockage Clearance Times Urban





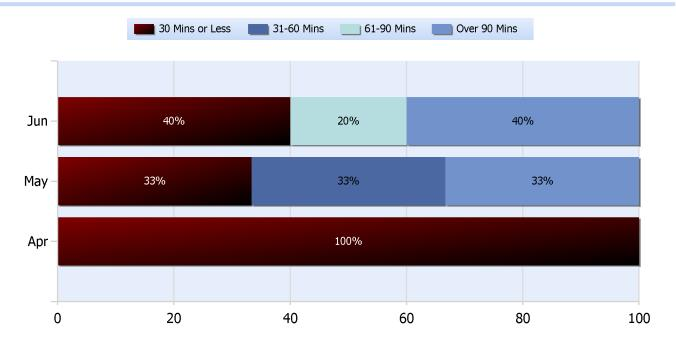




Quarter 2, 2017

Total Incidents Managed This Quarter: 7390

Lane Blockage Clearance Times Rural



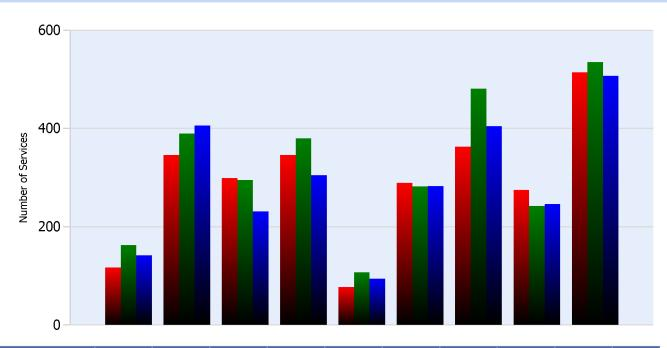




Quarter 2, 2017

Total Incidents Managed This Quarter: 7390

HELP Services Provided



Month	Debris	Tire	Fuel	Mech	Jump	Traffic Ctrl	Tag	No Service	Other	
APR	117	346	299	346	77	289	363	275	514	
MAY	163	390	295	380	107	282	481	242	535	
JUN	142	406	231	305	94	283	405	246	507	

DMS Usage

	Apr	May	Jun	Quarter
Average % ON Time	8	22.3	12.1	14.2
Average Post Time	2.9	2.4	2.3	2.5
Avg Messages Per Sign	11	25	22	19.3
Total Messages Posted	529	1199	1055	2783

Powered By:







Quarter 2, 2017

Total Incidents Managed This Quarter: 7390

Events Affecting Traffic This Quarter:

- April 13, 2017 #177594 1845-0341 I-40 E at MM 126 All EB lanes closed Fatality Crash.
- April 17, 2017 #177873 1345-1641 I-40 at MM 20 All WB lanes closed JK TT.
- May 1, 2017 #178920 1341-2244 I-55 N ramp to I-240 E Ramp closed Overturned TT.
- May 6, 2017 #179327 0142-0623 I-40 W at MM 16 WB lanes closed Fatality crash.
- May 13, 2017 #179953 0736-1135 I-55 S at MS River Bridge All SB lanes closed -Overturned TT.
- June 10, 2017 #182390 1919-2224 I-240 W at MM 21 All WB lanes closed Fatality crash.

Travel Lane Blockage Events:

Roadway	Incident Count	Incident %
I-240	310	39
I-40	272	34.3
I-55	124	15.6
SR385	88	11.1

Powered By: LOCATE/IM