

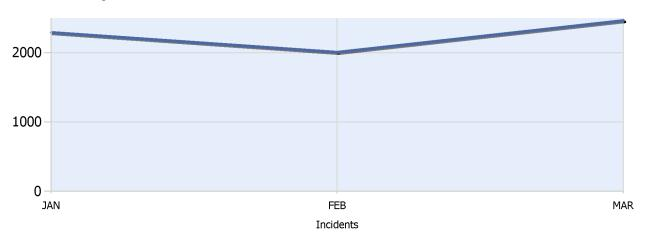


Quarter 1, 2017

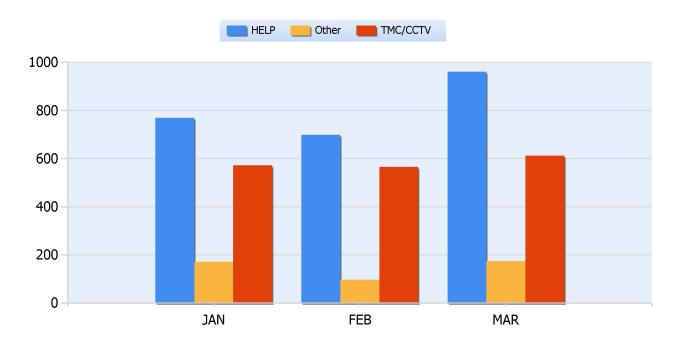
Total Incidents Managed This Quarter: 6763

Incidents Managed YTD

Total Incidents Managed YTD - 6763



Incidents By Detection Source



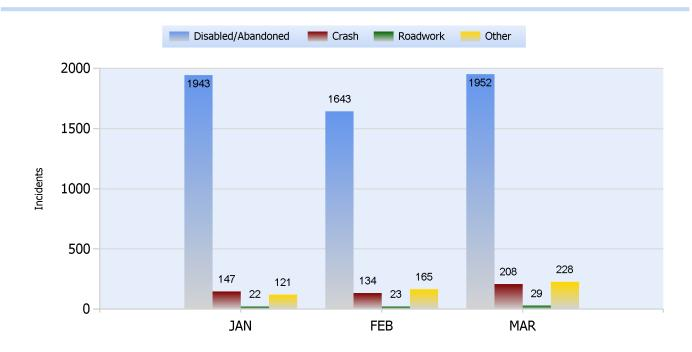




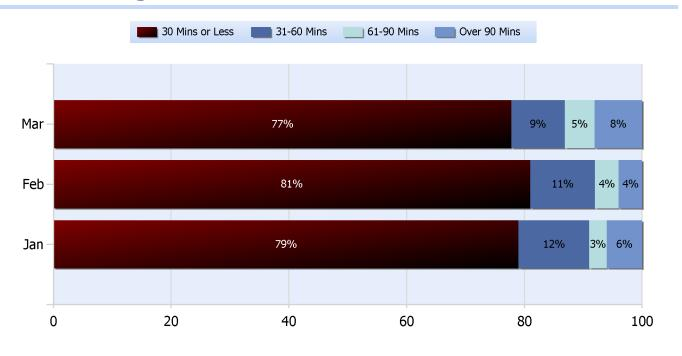
Quarter 1, 2017

Total Incidents Managed This Quarter: 6763

Total Roadway Incidents



Lane Blockage Clearance Times Overall



Powered By:



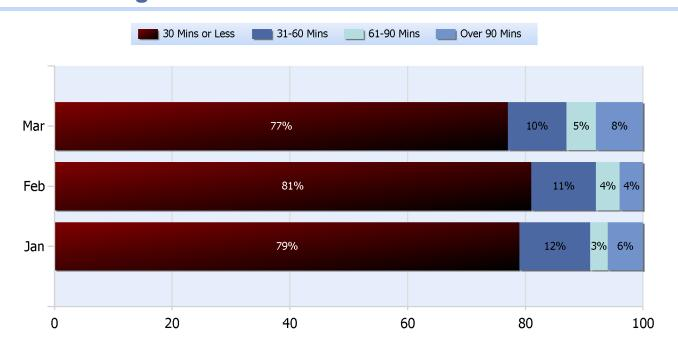




Quarter 1, 2017

Total Incidents Managed This Quarter: 6763

Lane Blockage Clearance Times Urban





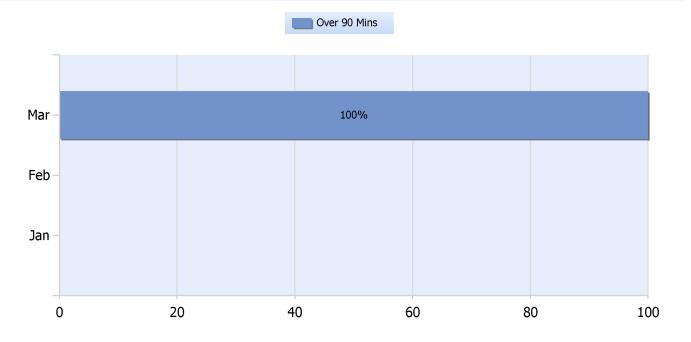




Quarter 1, 2017

Total Incidents Managed This Quarter: 6763

Lane Blockage Clearance Times Rural





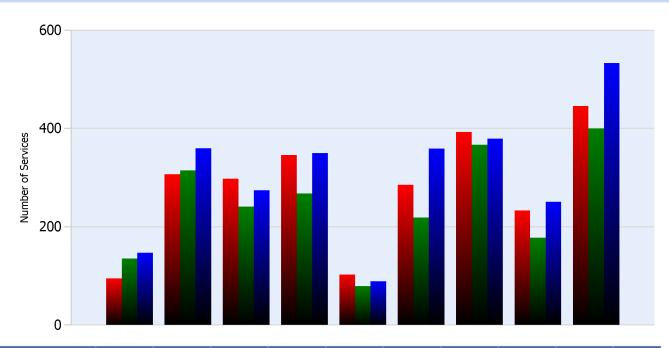




Quarter 1, 2017

Total Incidents Managed This Quarter: 6763

HELP Services Provided



Month	Debris	Tire	Fuel	Mech	Jump	Traffic Ctrl	Tag	No Service	Other	
JAN	95	307	298	346	103	285	393	233	446	
FEB	135	315	241	268	79	219	367	178	400	
MAR	147	360	274	350	89	359	379	251	533	

DMS Usage

	Jan	Feb	Mar	Quarter
Average % ON Time	28	17.6	9.3	18.3
Average Post Time	2.4	3.1	3.5	3
Avg Messages Per Sign	21.3	22.2	21.7	21.7
Total Messages Posted	1022	1066	1040	3128

Powered By:







Quarter 1, 2017

Total Incidents Managed This Quarter: 6763

Events Affecting Traffic This Quarter:

- January 31, 2017 #171875 0715-1016 I-40 W at MM 11 All WB lanes closed Injury Crash.
- February 12, 2017 #172735 0158-0721 I-40 E at MM 13 EB lanes closed Tractor Trailer Overturned.
- February 15, 2017 #172973 1218-1514 I-55 N at MM 12 NB lanes blocked Tractor Trailer Crash.
- March 10, 2017 #174806 2348-0304 I-40 W at MM 5 All WB lanes closed Fatality Crash.
- March 30, 2017 #176383 1846-2104 SR 385 W at MM 1 All WB lanes closed Fatality Crash.
- March 31, 2017 #176472 1807-2318 I-40 E at MM 10 EB lanes blocked Injury Crash.

Travel Lane Blockage Events:

Roadway	Incident Count	Incident %
I-240	266	39
I-40	234	34.3
I-55	83	12.2
SR385	99	14.5

Powered By: LOCATE/IM