

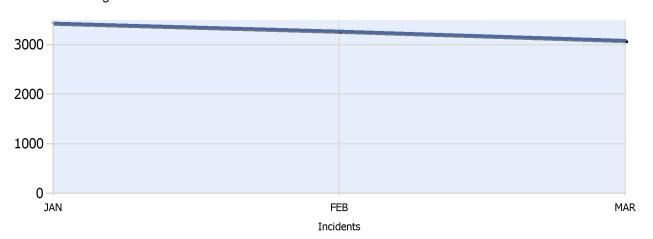


**Quarter 1, 2020** 

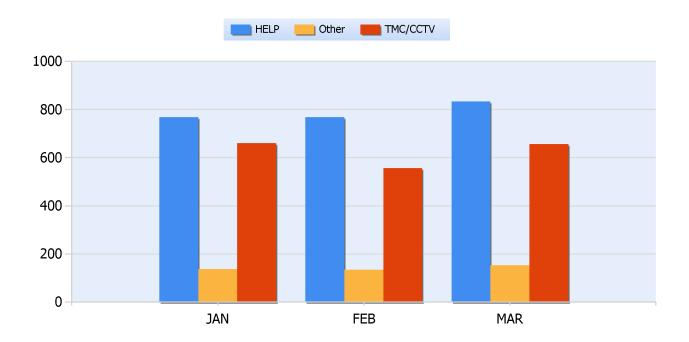
Total Incidents Managed This Quarter: 9806

### **Incidents Managed YTD**

Total Incidents Managed YTD - 9806



### **Incidents By Detection Source**



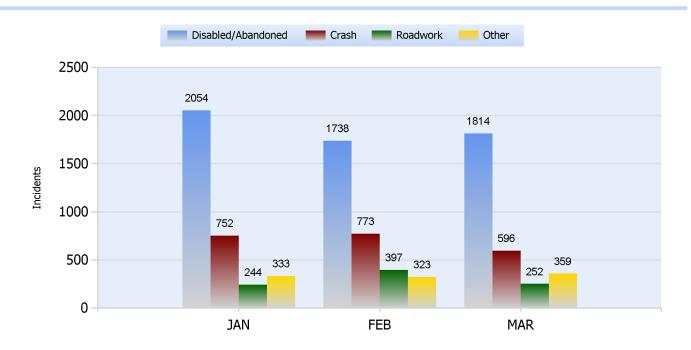




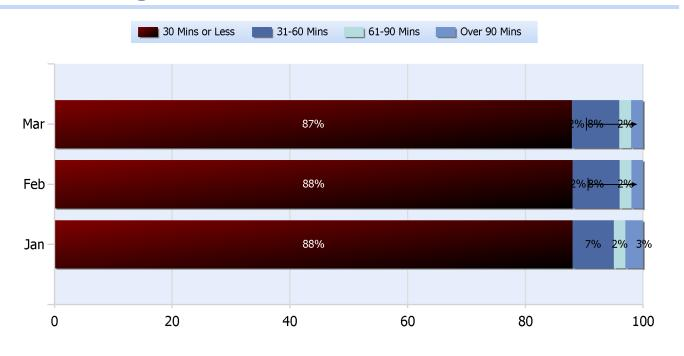
**Quarter 1, 2020** 

Total Incidents Managed This Quarter: 9806

#### **Total Roadway Incidents**



### **Lane Blockage Clearance Times Overall**



Powered By:



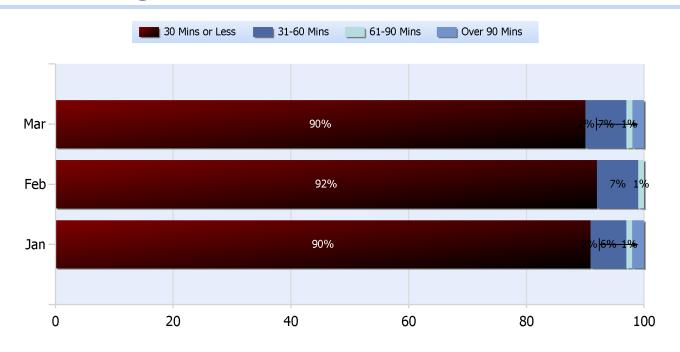




Quarter 1, 2020

Total Incidents Managed This Quarter: 9806

### **Lane Blockage Clearance Times Urban**





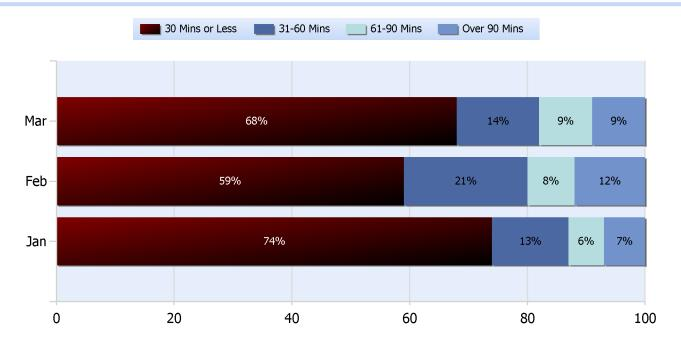




**Quarter 1, 2020** 

Total Incidents Managed This Quarter: 9806

### **Lane Blockage Clearance Times Rural**





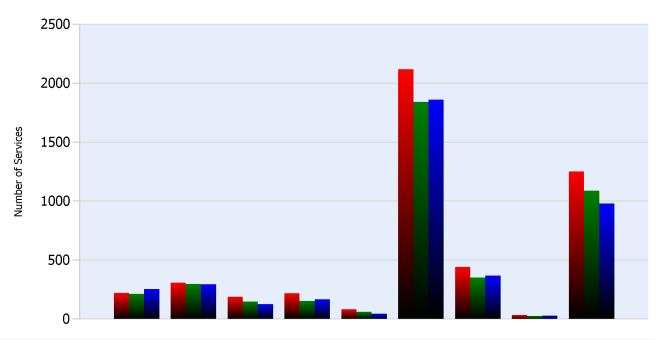




**Quarter 1, 2020** 

Total Incidents Managed This Quarter: 9806

#### **HELP Services Provided**



Month	Debris	Tire	Fuel	Mech	Jump	Traffic Ctrl	Tag	No Service	Other	
JAN	221	308	190	218	82	2117	441	34	1251	
FEB	212	298	149	154	62	1840	352	25	1088	
MAR	255	296	125	168	45	1860	367	28	979	

### **DMS Usage**

	Jan	Feb	Mar	Quarter
Average % ON Time	38	49.6	40.6	42.6
Average Post Time	4.6	5	4.5	4.7
Avg Messages Per Sign	69.6	76.2	80.9	75.6
Total Messages Posted	5497	6020	6388	17905

Powered By:







**Quarter 1, 2020** 

Total Incidents Managed This Quarter: 9806

#### **Events Affecting Traffic This Quarter:**

- January 14, 2020 Inc #369975 00:10-09:39 40e at mile marker 251 closed due to two tractor trailers overturned.
- January 24, 2020 Inc #371202 00:56-08:24 24w at miler marker 52 closed due to a multivehicle injury crash involving a tractor trailer.
- February 7, 2020 Inc #372896 18:20 2/8/20 02:49 65n at mile marker 119 closed due to crash involving a triple fatality.
- March 1, 2020 Inc #375576 17:31-23:40 65s at mile marker 115 closed due to and overturned tractor trailer.
- March 3, 2020 Inc #376334 04:36-08:30 24w at mile marker 63 one lane traffic due to a multivehicle crash with injuries.
- March 14, 2020 Inc #377013 00:57-07:41 65s mile marker 55 closed both directions due to a multivehicle crash involving a tractor trailer and a double fatality.

#### **Travel Lane Blockage Events:**

Roadway	Incident Count	Incident %	
I-24	754	30.9	
I-40	764	31.3	
I-440	140	5.7	
I-65	625	25.6	
SR155	148	6.1	
SR6	8	0.3	

LOCATE/IM