

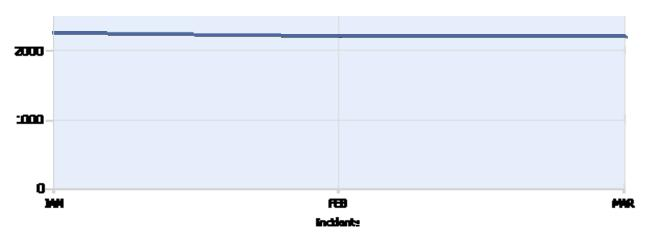


Quarter 1, 2020

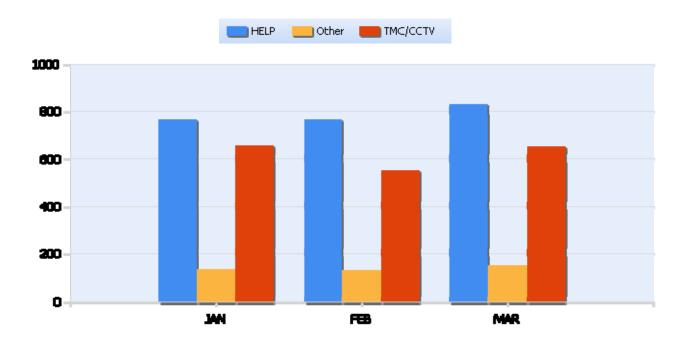
Total Incidents Managed This Quarter: 6708

Incidents Managed YTD

Total Incidents Managed YTD - 6708



Incidents By Detection Source



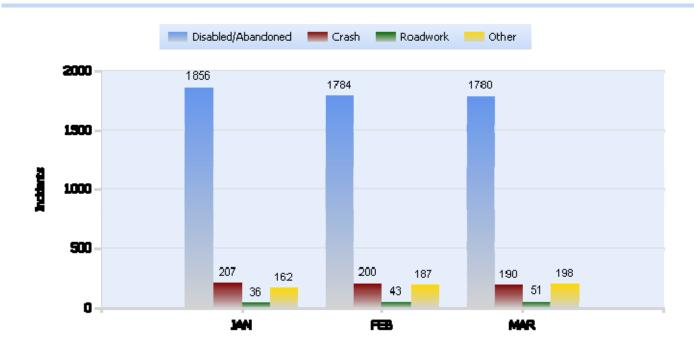




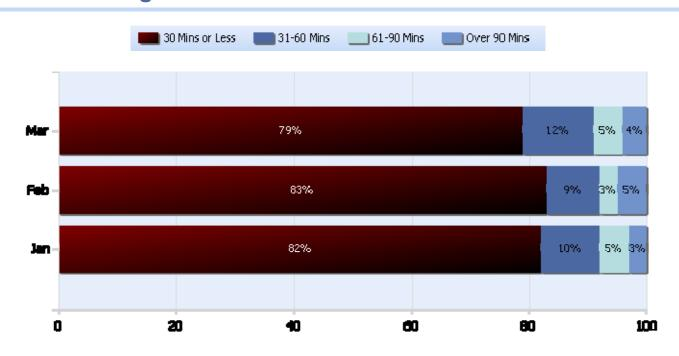
Quarter 1, 2020

Total Incidents Managed This Quarter: 6708

Total Roadway Incidents



Lane Blockage Clearance Times Overall



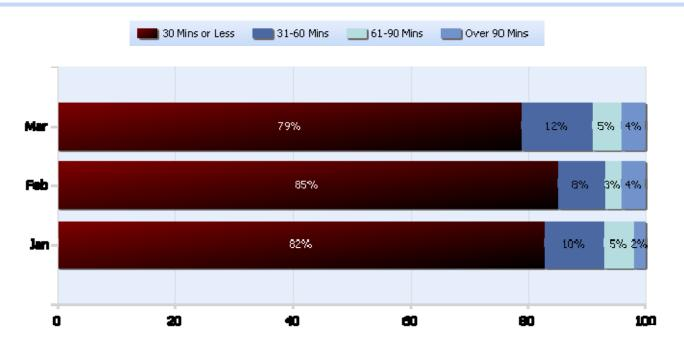




Quarter 1, 2020

Total Incidents Managed This Quarter: 6708

Lane Blockage Clearance Times Urban





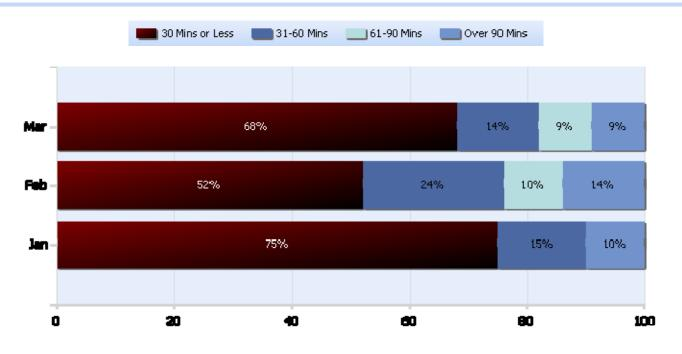




Quarter 1, 2020

Total Incidents Managed This Quarter: 6708

Lane Blockage Clearance Times Rural





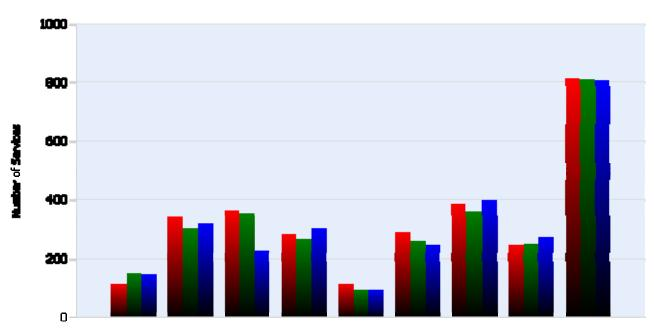




Quarter 1, 2020

Total Incidents Managed This Quarter: 6708

HELP Services Provided



Month	Debris	Tire	Fuel	Mech	Jump	Traffic Ctrl	Tag	No Service	Other	
JAN	112	342	361	285	112	291	381	245	810	
FEB	147	302	351	267	93	259	358	250	807	
MAR	146	317	227	300	94	245	397	272	805	

DMS Usage

	Jan	Feb	Mar	Quarter
Average % ON Time	3.1	2.1	1.6	2.3
Average Post Time	7.1	4.8	1.9	4.7
Avg Messages Per Sign	18.3	15	16.3	16.5
Total Messages Posted	880	718	780	2378





Quarter 1, 2020

Total Incidents Managed This Quarter: 6708

Events Affecting Traffic This Quarter:

- Incident # 265044 1/02/20 40 e m.m. 20.2 4 vehcile crash 1 T.T. Lane closure 16:00 to 20:34
- Incident # 265991 1/9/20 240 e m.m. 13.6 2 passenger vehicles 1 MFD emergency vehicle lane closure 17:51 to 20:03
- 266619 1/23/20 40 e m.m. 1.2 overturned T.T. struck bridge Lane closure 10:47 to 16:50 Hazmat
- Incident # 268842 2/17/20 240 w m.m. 21.6 1 passenger vehicle 1 T.T. lane closure 10:47 to 15:20 Fatality
- Incident # 269496 2/29/20 SR 385 e m.m. 5.4 1 passenger vehicle Lane Closure with diversion 15:11 to 17:46 Fatality
- Incident # 270076 3/7/20 55 s m.m. 7.4 interstate shooting Lane closure 21:18 to 00:29 Traffic Diversion

Travel Lane Blockage Events:

Roadway	Incident Count	Incident %
I-240	418	37.9
I-40	401	36.4
I-55	135	12.2
SR385	149	13.5