

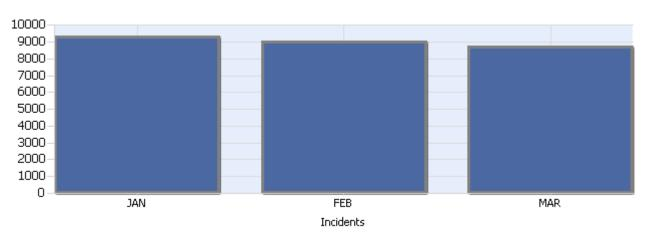


Quarter 1, 2020

Total Incidents Managed This Quarter: 27192

Incidents Managed YTD

Total Incidents Managed YTD - 27192



Incidents By Detection Source





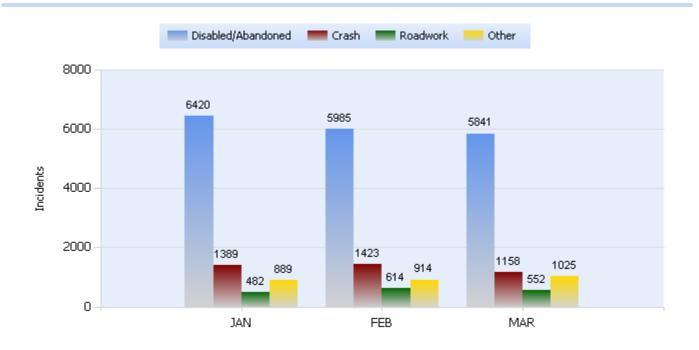




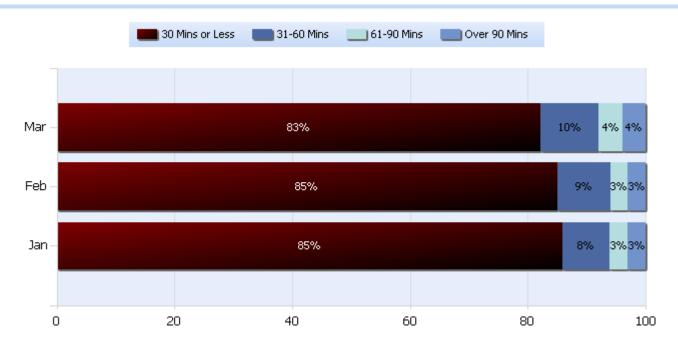
Quarter 1, 2020

Total Incidents Managed This Quarter: 27192

Total Roadway Incidents



Lane Blockage Clearance Times Overall





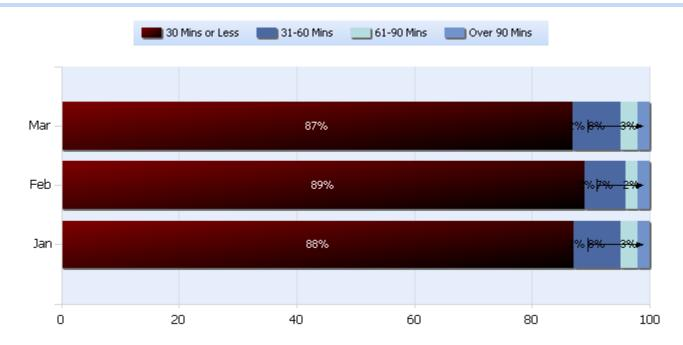




Quarter 1, 2020

Total Incidents Managed This Quarter: 27192

Lane Blockage Clearance Times Urban





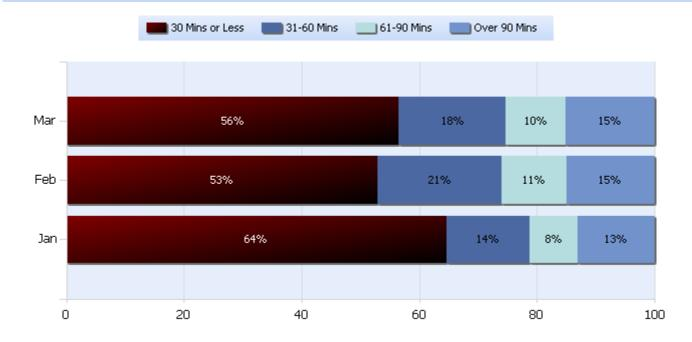




Quarter 1, 2020

Total Incidents Managed This Quarter: 27192

Lane Blockage Clearance Times Rural





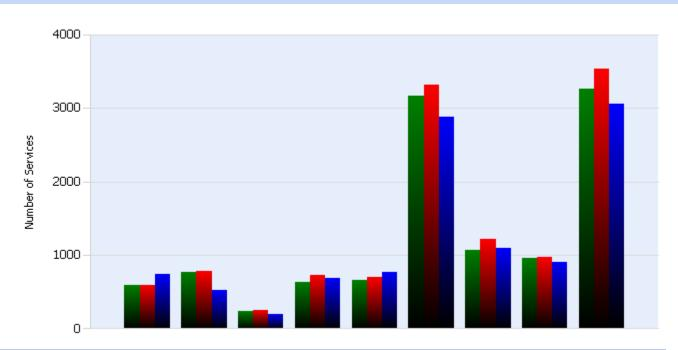




Quarter 1, 2020

Total Incidents Managed This Quarter: 27192

HELP Services Provided



Month	Debris	Tire	Fuel	Mech	Jump	Traffic Ctrl	Tag	No Service	Other	
JAN	590	971	783	730	257	3532	1218	698	3309	
FEB	588	955	770	638	243	3253	1062	657	3165	
MAR	738	908	518	680	194	3058	1097	771	2873	

DMS Usage

	Jan	Feb	Mar	Quarter
Average % ON Time	-1.3	39.7	20.3	6.4
Average Post Time	5.2	5.1	4.2	4.8
Avg Messages Per Sign	48.6	48.8	53.5	50.3
Total Messages Posted	9283	9323	10211	28817







Quarter 1, 2020

Total Incidents Managed This Quarter: 27192

Events Affecting Traffic This Quarter:

• • January 6, 2020 Inc # 229617- 0334-1448. I40EB 341 MM Single Vehicle Tractor Trailer crash with spilled cargo.

• • February 7, 2020 Inc #372896 - 18:20 - 2/8/20 - 02:49 65NB at MM 119 closed due to crash involving a triple fatality.

• • February 13, 2020 Inc # 182725 - 14:13-01:14 SR-153 NB MM 12.2 closed due to major injury crash, lengthy extrication.

• • February 14,2020 Inc #182833 - 22:04-05:50 SR-40EB MM 26.1 closed due to fatality crash.

• • March 14, 2020 Inc #377013 - 00:57-07:41 65SB MM 55 closed both directions due to a multivehicle crash involving a tractor trailer and a double fatality.

• • March 14, 2020 Inc # 234118- 8:40-1340. I40EB 393. Overturned tractor trailer with overhead sign structure damaged, 1 fatality, WB closed with detour.

Travel Lane Blockage Events:

Roadway	Incident Count	Incident %
I-140	8	0.2
I-24	1103	22.7
I-240	418	8.6
I-26	10	0.2
I-275	24	0.5
I-40	1415	29.2
I-440	140	2.9
I-55	135	2.8
I-640	39	0.8
I-65	625	12.9
I-75	354	7.3
I-81	17	0.4
SR153	160	3.3
SR155	148	3.1
SR29	99	2
SR385	149	3.1
SR6	8	0.2







Quarter 1, 2020

Total Incidents Managed This Quarter: 27192



Powered By: