

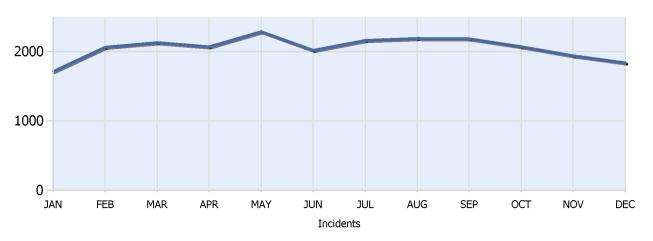


Quarter 4, 2019

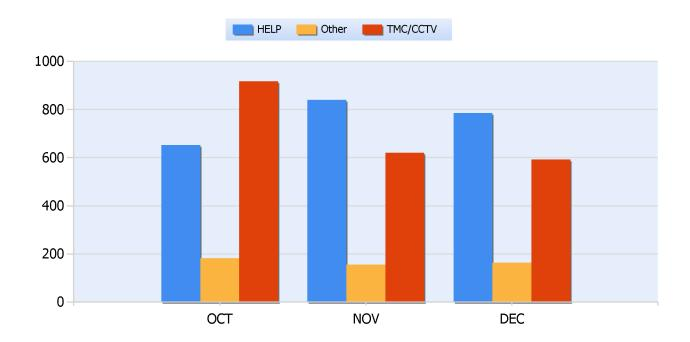
Total Incidents Managed This Quarter: 5852

#### **Incidents Managed YTD**

Total Incidents Managed YTD - 24683



### **Incidents By Detection Source**



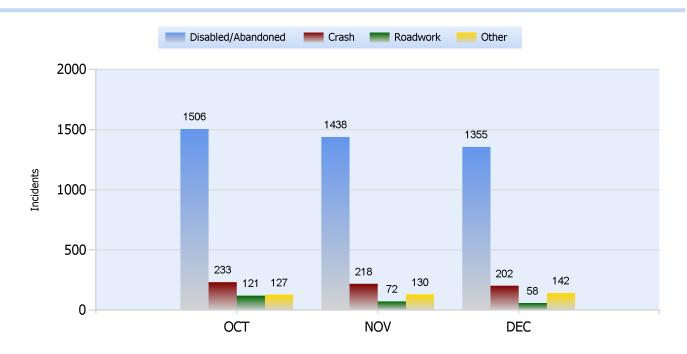




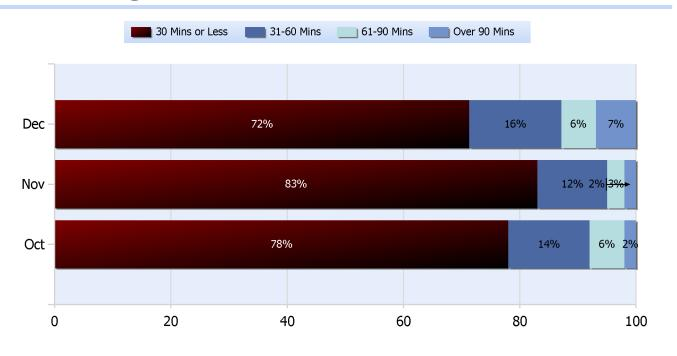
Quarter 4, 2019

Total Incidents Managed This Quarter: 5852

#### **Total Roadway Incidents**



### **Lane Blockage Clearance Times Overall**



Powered By:



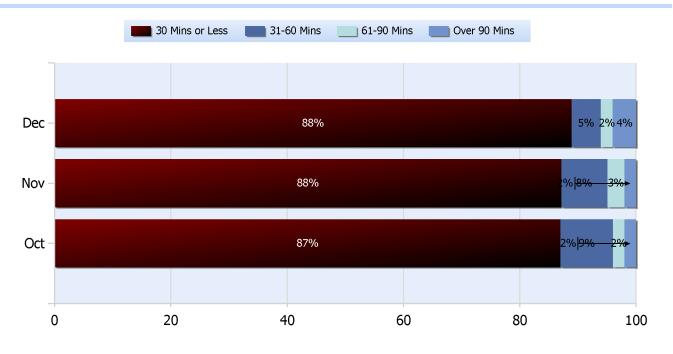




Quarter 4, 2019

Total Incidents Managed This Quarter: 5852

#### **Lane Blockage Clearance Times Urban**





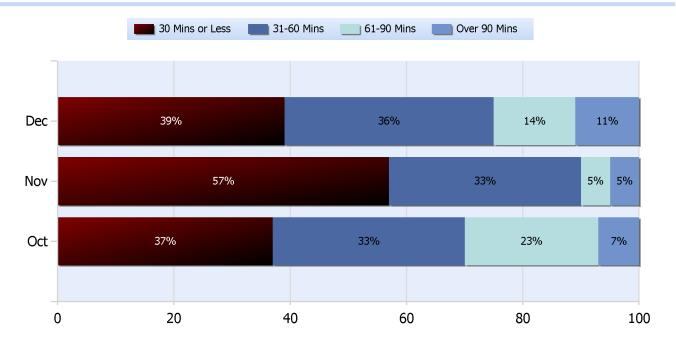




**Quarter 4, 2019** 

Total Incidents Managed This Quarter: 5852

### **Lane Blockage Clearance Times Rural**





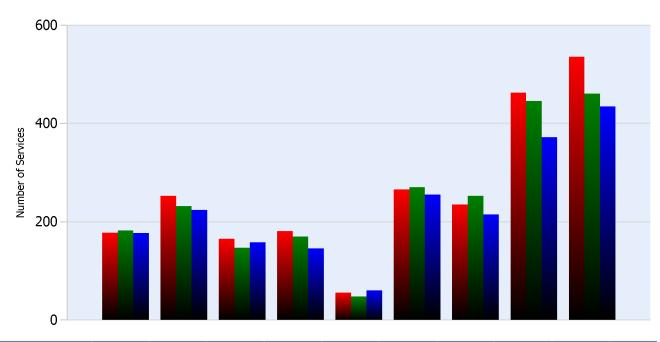




Quarter 4, 2019

Total Incidents Managed This Quarter: 5852

#### **HELP Services Provided**



Month	Debris	Tire	Fuel	Mech	Jump	Traffic Ctrl	Tag	No Service	Other	
ОСТ	178	253	165	181	56	266	235	463	536	
NOV	182	232	147	170	48	270	253	446	461	
DEC	177	224	158	146	60	255	215	372	435	

### **DMS Usage**

	Oct	Nov	Dec	Quarter
Average % ON Time	33.4	32.5	33	33
Average Post Time	2	2.7	2.9	2.5
Avg Messages Per Sign	79.8	74.4	71	75.1
Total Messages Posted	2553	2382	2271	7206

Powered By:







**Quarter 4, 2019** 

Total Incidents Managed This Quarter: 5852

#### **Events Affecting Traffic This Quarter:**

- October 19, 2019 Incident # 224660 0829-1135. I40EB 389 MM. Overturned tractor trailer
- November 5th, 2019 Incident # 225861 1936- 0351. I75SB 134MM. Multi-Vehicle crash with detour.
- November 23rd, 2019 Incident # 227000 0702- 1023. I40WB 384MM. Multi-vehicle Crash with fatality
- December 15th, 2019 Incident # 228396 0455-1315. I40WB 387mm. Multi-vehicle crash with tanker carrying Haz-Mat, closed with detour on WB and EB sides.
- December 19th, 2019 Incident # 228695 1930-2242. I26WB 38MM. Multi vehicle crash with wrong way driver, with 3 fatalities, closed with detour.
- December 28th, 2019 Incident # 229147 2353 0245. I40WB 380MM. Multi vehicle crash with fatalities, closed with detour.

#### **Travel Lane Blockage Events:**

Roadway	Incident Count	Incident %
I-140	13	3.1
I-26	10	2.4
I-275	21	5
I-40	259	61.2
I-640	50	11.8
I-75	56	13.2
I-81	14	3.3

Powered By: LOCATE/IM