

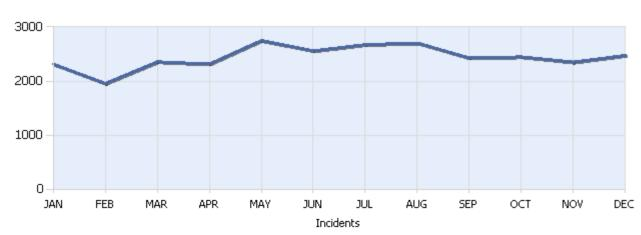


Annual 2019

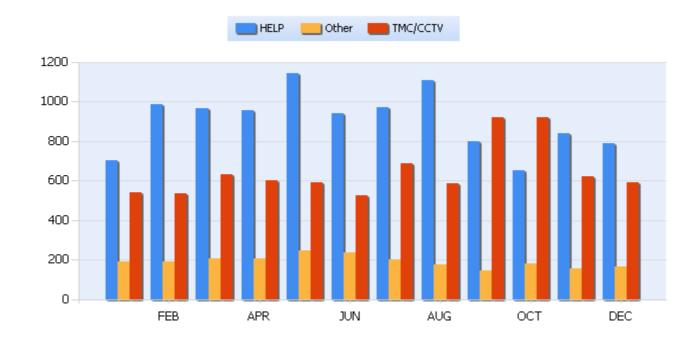
Total Incidents Managed This Year: 29356

Incidents Managed YTD





Incidents By Detection Source





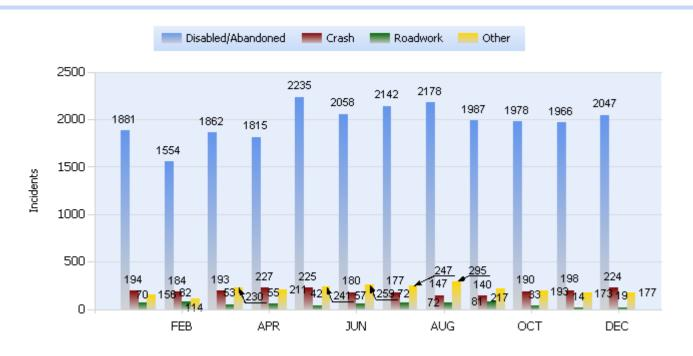




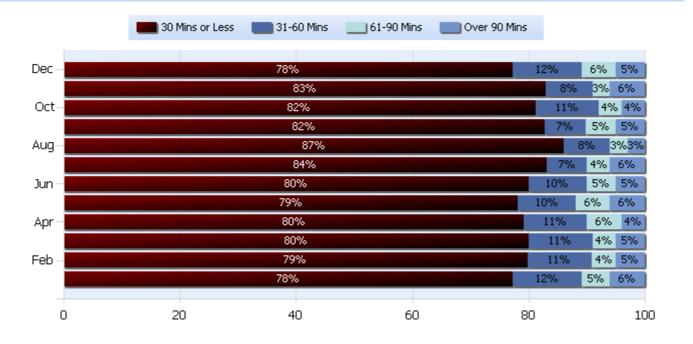
Annual 2019

Total Incidents Managed This Year: 29356

Total Roadway Incidents



Lane Blockage Clearance Times Overall





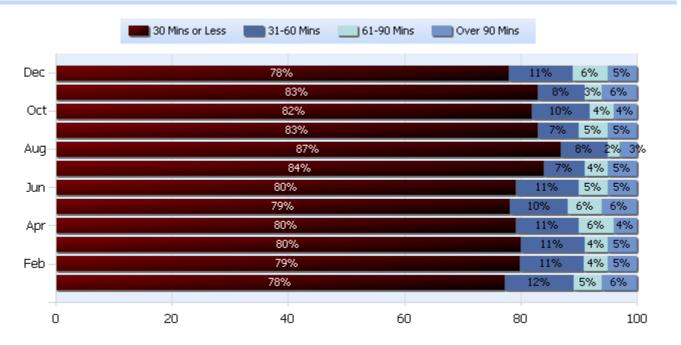




Annual 2019

Total Incidents Managed This Year: 29356

Lane Blockage Clearance Times Urban





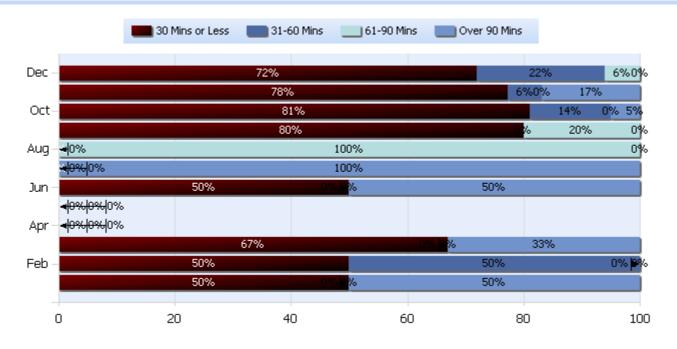




Annual 2019

Total Incidents Managed This Year: 29356

Lane Blockage Clearance Times Rural





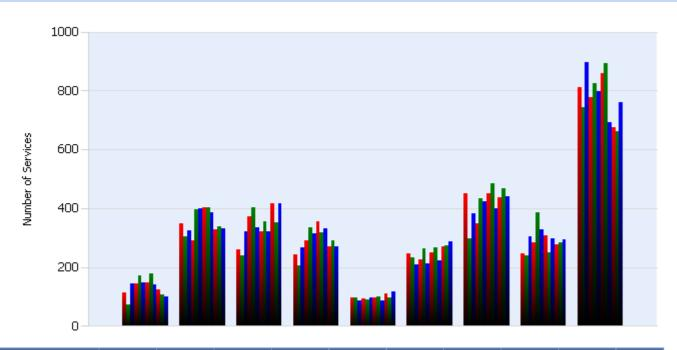




Annual 2019

Total Incidents Managed This Year: 29356

HELP Services Provided



Month	Debris	Tire	Fuel	Mech	Jump	Traffic Ctrl	Tag	No Service	Other	
JAN	114	348	261	244	97	248	452	246	812	
FEB	73	305	238	204	97	233	296	238	744	
MAR	145	326	320	268	85	208	383	303	898	
APR	144	292	371	289	92	225	347	285	776	
MAY	173	397	402	336	90	263	435	386	826	
JUN	147	401	334	315	98	212	422	329	797	
JUL	149	404	320	357	98	249	449	308	860	
AUG	178	403	355	319	99	268	484	251	892	
SEP	140	385	322	332	88	224	399	298	693	
ОСТ	123	327	418	270	109	271	437	278	674	
NOV	106	340	353	289	98	273	466	285	660	
DEC	101	331	418	270	117	287	442	295	759	

DMS Usage

	Jan	Feb	Mar	Apr	May	Jun	Jul	Aug	Sep	Oct	Nov	Dec	Annual
Average % ON Time	3	5.7	1.9	3.9	8	6.5	3.8	7.5	9.9	5.9	2.8	4.1	5.25
Average Post Time	3.6	3.6	4.6	6.4	4.7	3.7	4.2	4.2	3.7	5.9	4.5	8.1	4.7

Powered By: LOCATE/IM





Annual 2019

Total Incidents Managed This Year: 29356

Avg Messages Per Sign	15.3	16.5	11.7	11.7	23.4	19.2	15	19.4	19.3	15.6	15.5	19.2	16.825
Total Messages Posted	733	790	563	563	1122	922	719	930	925	748	746	922	9683







Annual 2019

Total Incidents Managed This Year: 29356

Events Affecting Traffic This Year:

- Incident # 255308 fatality 240 s 28.8 9/4/19 roadway closed 14:39 to 19:01
- Incident # 255351 T.T. with injuries 9/5/19 40w m.m. 1a2 8:48 to 14:03
- # 255937 vehicle fire 40 w m.m. 28.4 all lanes blocked 10:24 to 12:06
- Incident # 256762 fatality 240 e m.m. 17.8 9/21/19 all lanes closed 3:26 to 6:46
- Incident # 2565763 240 e m.m. 21.6 9/21/19 5:13 to 9:35
- Incident # 260432 muliple fatalities 11/6/19 40 w m.m. 26.2 all lanes closed 3:53 to 14:20

Travel Lane Blockage Events:

Roadway	Incident Count	Incident %
I-240	1650	37.225
I-40	1535	34.7
I-55	670	15.225
SR385	572	12.875

