

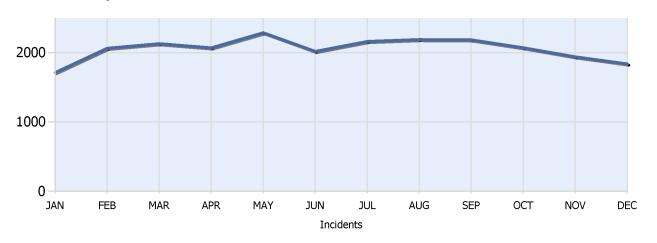


Annual 2019

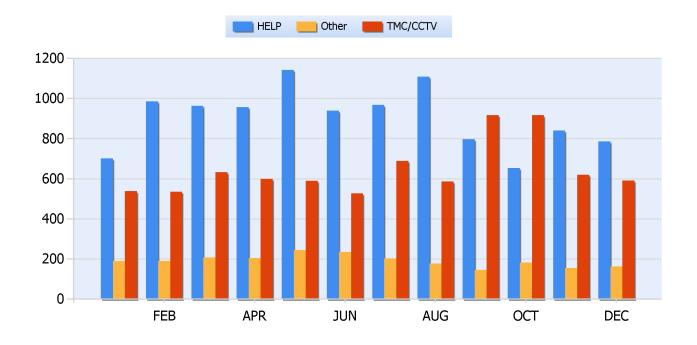
Total Incidents Managed This Year: 24683

Incidents Managed YTD

Total Incidents Managed YTD - 24683



Incidents By Detection Source



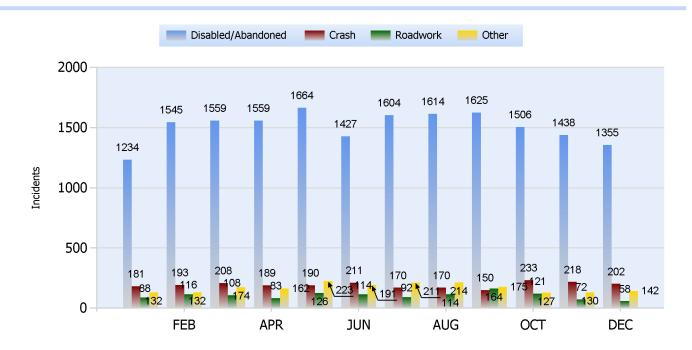




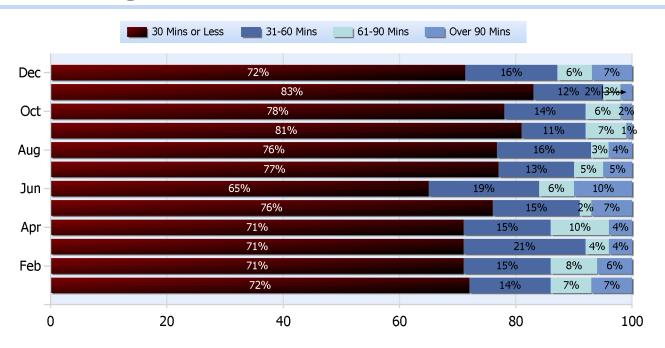
Annual 2019

Total Incidents Managed This Year: 24683

Total Roadway Incidents



Lane Blockage Clearance Times Overall



Powered By:



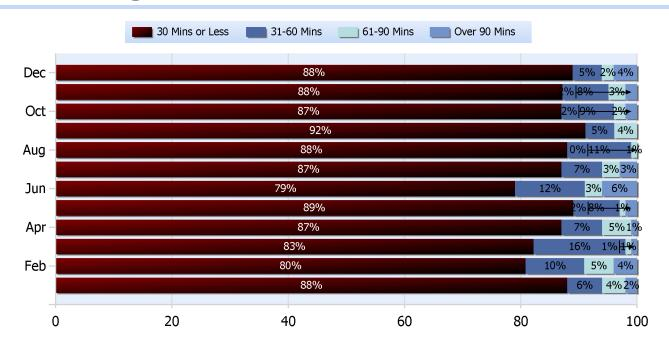




Annual 2019

Total Incidents Managed This Year: 24683

Lane Blockage Clearance Times Urban





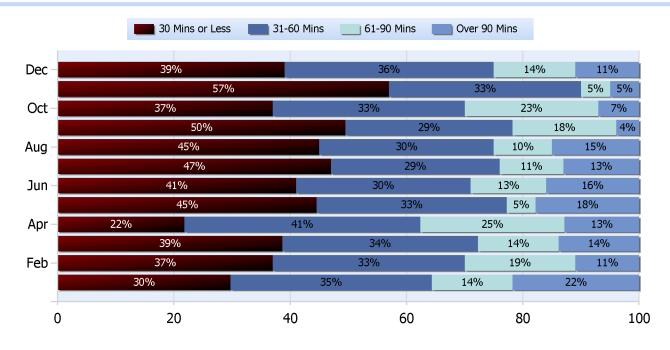




Annual 2019

Total Incidents Managed This Year: 24683

Lane Blockage Clearance Times Rural





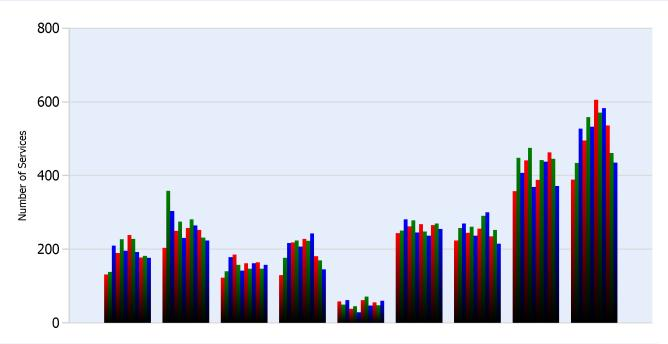




Annual 2019

Total Incidents Managed This Year: 24683

HELP Services Provided



Month	Debris	Tire	Fuel	Mech	Jump	Traffic Ctrl	Tag	No Service	Other	
JAN	132	204	123	130	59	244	224	358	389	
FEB	139	359	140	177	50	251	258	448	434	
MAR	210	304	179	217	62	281	270	407	527	
APR	190	250	186	219	39	262	245	441	495	
MAY	227	275	158	224	46	279	261	475	559	
JUN	196	231	142	207	29	246	237	369	533	
JUL	239	258	162	228	62	268	256	388	606	
AUG	228	281	147	223	72	248	291	442	571	
SEP	193	265	162	243	47	237	300	438	583	
ОСТ	178	253	165	181	56	266	235	463	536	
NOV	182	232	147	170	48	270	253	446	461	
DEC	177	224	158	146	60	255	215	372	435	

DMS Usage









Annual 2019

Total Incidents Managed This Year: 24683

	Jan	Feb	Mar	Apr
Average % ON Time	39.5	37.4	42.2	37
Average Post Time	1.9	2.7	1.7	2
Avg Messages Per Sign	77.1	66.1	71.3	67.1
Total Messages Posted	2466	2114	2281	2147





Annual 2019

Total Incidents Managed This Year: 24683

May	Jun	Jul	Aug	Sep	Oct
39	35.1	35.5	40	37.5	33.4
2.6	1.8	2.5	3.1	2.1	2
75.4	69.8	62.2	67.2	69	79.8
2414	2235	1989	2151	2209	2553





Annual 2019

Total Incidents Managed This Year: 24683

Nov	Dec	Annual
32.5	33	36.9
2.7	2.9	2.35
74.4	71	70.875
2382	2271	27212





Annual 2019

Total Incidents Managed This Year: 24683

Events Affecting Traffic This Year:

- March 23, 2019 Incident # 209850 0217- 0522. I40EB 383MM, Multi-vehicle crash with detour and 2 fatalities.
- May 4, 2019 Incident # 212776 05:40 -10:29. I40 WB 385.4 MM. Multi-vehicle crash involving wrong way driver with fatality and detour.
- May 23, 2019 Incident # 214237 1811-2019. I275 NB 1MM. Multi-Vehicle crash with fatality, closed with detour. Motorcycle went from SB to NB side.
- June 29, 2019 Incident # 216767 1354-1804. I81 SB 62 MM. Multi- Vehicle Crash with 2 fatalities, closed with detour.
- December 15th, 2019 Incident # 228396 0455-1315. I40WB 387mm. Multi-vehicle crash with tanker carrying Haz-Mat, closed with detour on WB and EB sides.
- December 19th, 2019 Incident # 228695 1930-2242. I26WB 38MM. Multi vehicle crash with wrong way driver, with 3 fatalities, closed with detour.

Travel Lane Blockage Events:

Roadway	Incident Count	Incident %
I-140	58	3.425
I-26	60	3.6
I-275	81	4.85
I-40	970	57.675
I-640	167	9.95
I-75	255	15.15
I-81	90	5.375

Powered By: LOCATE/IM