

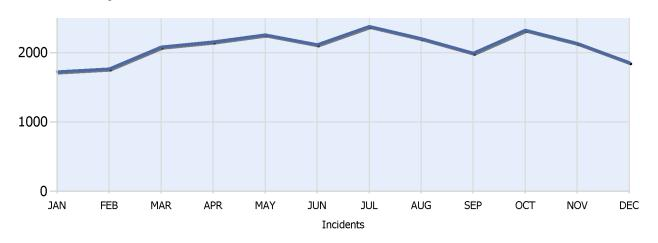


Annual 2019

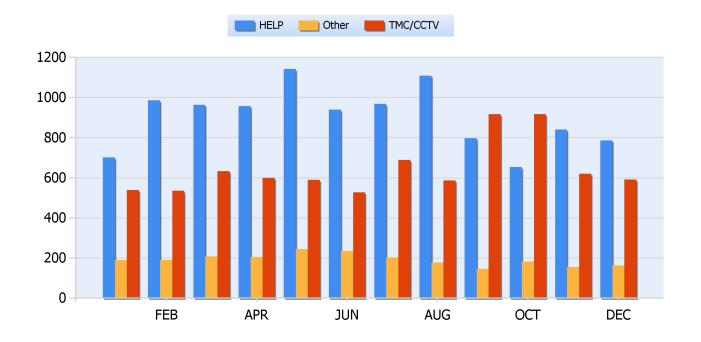
Total Incidents Managed This Year: 25004

Incidents Managed YTD

Total Incidents Managed YTD - 25003



Incidents By Detection Source



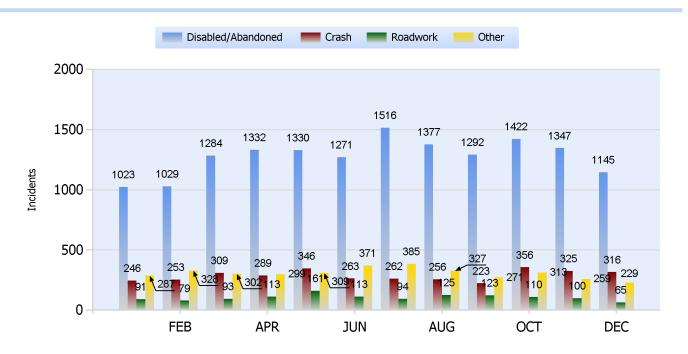




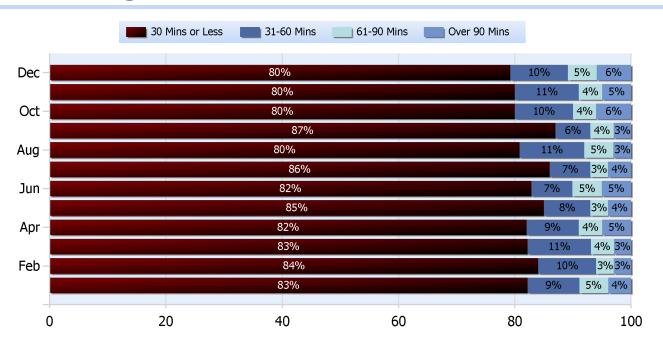
Annual 2019

Total Incidents Managed This Year: 25004

Total Roadway Incidents



Lane Blockage Clearance Times Overall



Powered By:



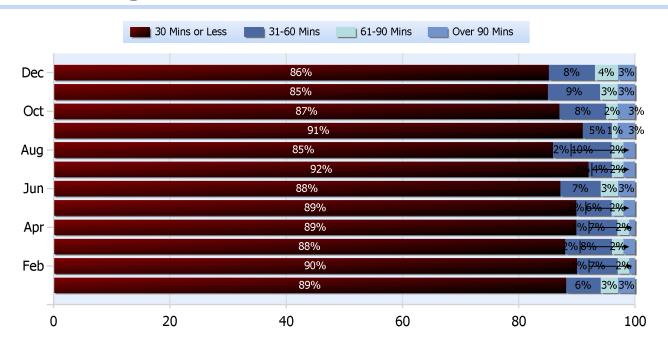




Annual 2019

Total Incidents Managed This Year: 25004

Lane Blockage Clearance Times Urban





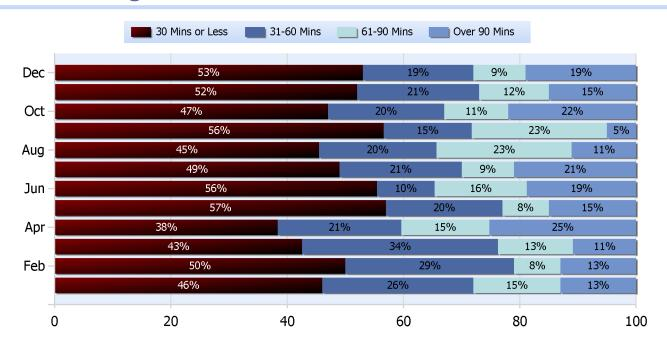




Annual 2019

Total Incidents Managed This Year: 25004

Lane Blockage Clearance Times Rural





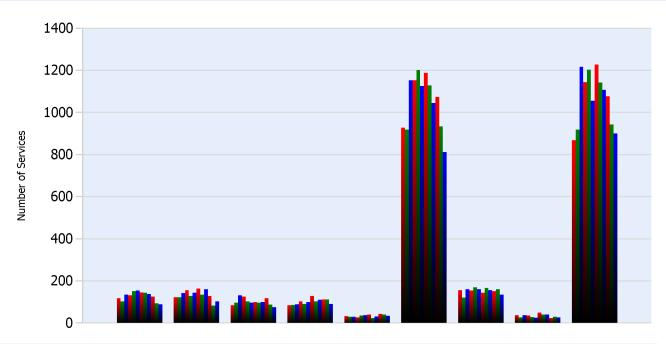




Annual 2019

Total Incidents Managed This Year: 25004

HELP Services Provided



Month	Debris	Tire	Fuel	Mech	Jump	Traffic Ctrl	Tag	No Service	Other	
JAN	118	122	84	84	32	927	156	38	868	
FEB	103	122	96	86	29	919	121	26	918	
MAR	135	143	131	89	30	1153	160	37	1216	
APR	131	156	125	103	26	1152	155	36	1143	
MAY	152	128	103	91	35	1201	170	28	1203	
JUN	155	144	96	99	38	1125	160	25	1055	
JUL	146	163	99	128	40	1188	144	50	1228	
AUG	144	134	97	102	23	1128	167	41	1142	
SEP	137	161	99	111	31	1044	156	40	1107	
ОСТ	126	128	118	112	44	1073	152	24	1077	
NOV	93	83	88	112	40	933	160	29	943	
DEC	89	103	76	90	34	812	135	26	900	

DMS Usage







Annual 2019

Total Incidents Managed This Year: 25004

	Jan	Feb	Mar	Apr
Average % ON Time	39.8	38.4	25.7	34.4
Average Post Time	10.2	7.5	9.9	7.7
Avg Messages Per Sign	52.8	49.3	39.2	47.5
Total Messages Posted	1691	1579	1253	1521





Annual 2019

Total Incidents Managed This Year: 25004

May	Jun	Jul	Aug	Sep	Oct
27.1	30.3	30.6	33.8	30.9	36.7
5.3	4.3	3.6	6.4	6.5	4.1
54	53.4	62	52	47.3	56.3
1728	1709	1984	1664	1513	1801





Annual 2019

Total Incidents Managed This Year: 25004

Nov	Dec	Annual
30.4	33.5	32.625
4	5.7	6.275
45.5	50.2	50.8
1455	1606	19504





Annual 2019

Total Incidents Managed This Year: 25004

Events Affecting Traffic This Year:

- Jan 30, 2019 20:30—Jan 31, 2019 00:51 Inc# 156694 SR-58S mile marker 7.6 closed due to a fatal incident with pedestrian struck.
- Feb 25, 2019 22:37—Feb 26, 2019 00:38 Inc# 158320 SR-29N mile marker 30.5 closed due to fatal crash.
- April 1, 2019 Inc# 160666—11:31-12:50 75N mile marker 1.2 closed due to concrete rail collapsing onto roadway.
- June 7, 2019 Inc# 165496—06:58-10:00 24W mile marker 178.5 closed due to JK-TT that hit bridge with a diesel leak.
- July 28, 2019 Inc# 169252—09:29-22:51 40W mile marker 335 closed due to crash with 2 fatalities.
- Oct 22, 2019 Inc# 175303—08:39-11:15 SR-53S mile marker 12.9 closed due to multi veh crash with 2 fatalities.

Travel Lane Blockage Events:

Roadway	Incident Count	Incident %
I-24	1495	35.225
I-40	136	3.225
I-75	1464	34.275
SR153	718	16.85
SR29	445	10.45

Powered By: LOCATE/IM