

Quarterly Performance Measures Report



Includes All Responders

Reporting Period: October 1, 2021 to December 31, 2021

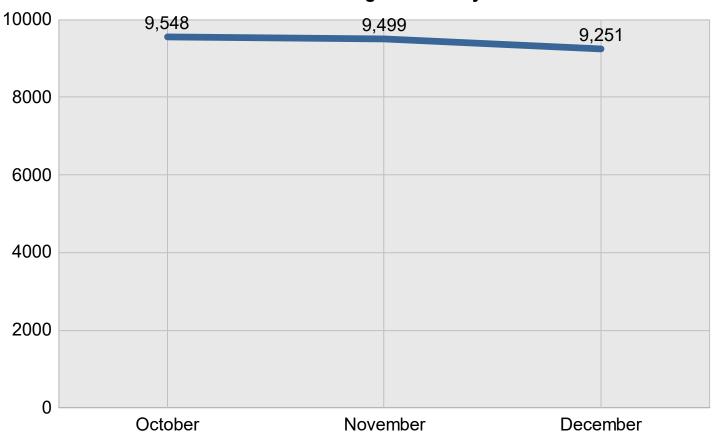
Statewide

Created on: March 28, 2022 12:25 pm County: All Counties Report Template version 1.0

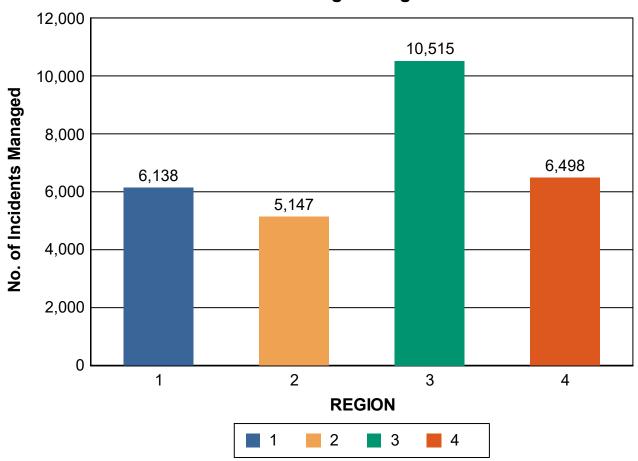
Total Incidents Managed This Quarter: 28,213

Incidents Managed

Incidents Managed - Monthly



Incidents Managed-Region

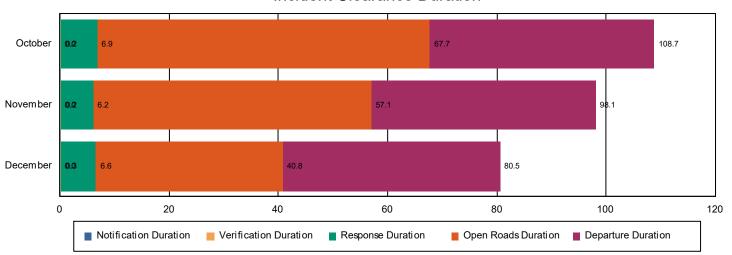


Performance Measures Summary

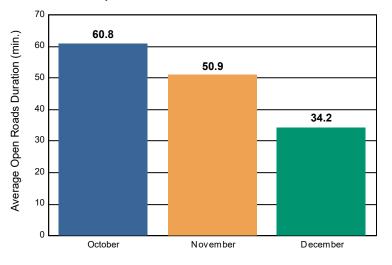
Incidents Overall Response

	October	November	December	Total
Events included in Performance Measures	1,906	1,821	1,769	5,488
Notification Duration (min.)*	0.0	0.0	0.0	0.0
Verification Duration (min.)	0.2	0.2	0.3	0.2
Response Duration (min.) [First Notification to First Arrival]	6.7	5.9	6.3	6.3
Open Roads Duration (min.) [First Arrival to Travel Lanes Cleared]	60.8	50.9	34.2	49.0
Departure Duration (min.) [Travel Lanes Cleared to Last Departure]	41.0	41.0	39.7	40.6
Roadway Clearance Duration (min.) [First Notif to Travel Lanes Cleared]	67.7	57.1	40.8	55.6
Incident Clearance Duration (min.) [First Notif to Last Departure]	108.7	98.1	80.5	96.2

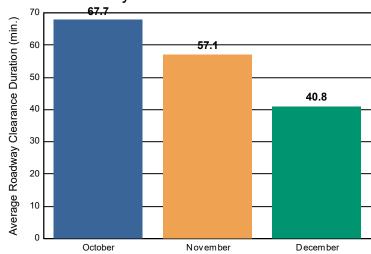
Incident Clearance Duration



Open Roads Duration / Month



Roadway Clearance Duration / Month

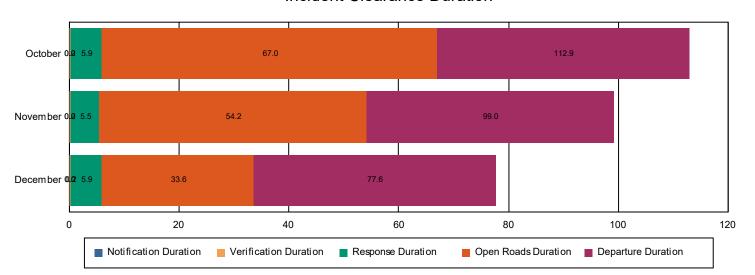


Performance Measures Summary

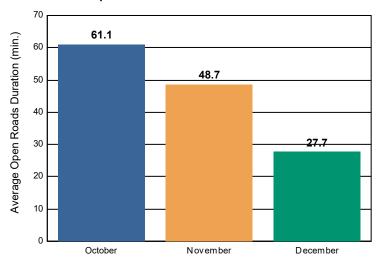
Incidents with HELP Truck Response

	October	November	December	Total
Events included in Performance Measures	1,456	1,392	1,315	4,157
Notification Duration (min.)	0.0	0.0	0.0	0.0
Verification Duration (min.)	0.2	0.2	0.2	0.2
Response Duration (min.) [First Notification to First Arrival]	5.7	5.3	5.7	5.5
Open Roads Duration (min.) [First Arrival to Travel Lanes Cleared]	61.1	48.7	27.7	46.4
Departure Duration (min.) [Travel Lanes Cleared to Last Departure]	45.9	44.8	44.0	45.0
Roadway Clearance Duration (min.) [First Notif to Travel Lanes Cleared]	67.0	54.2	33.6	52.2
Incident Clearance Duration (min.) [First Notif to Last Departure]	112.9	99.0	77.6	97.2

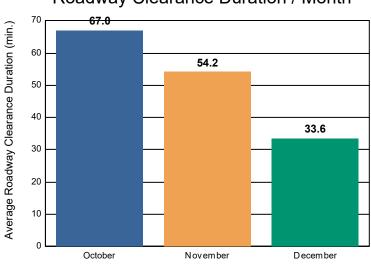
Incident Clearance Duration



Open Roads Duration / Month



Roadway Clearance Duration / Month

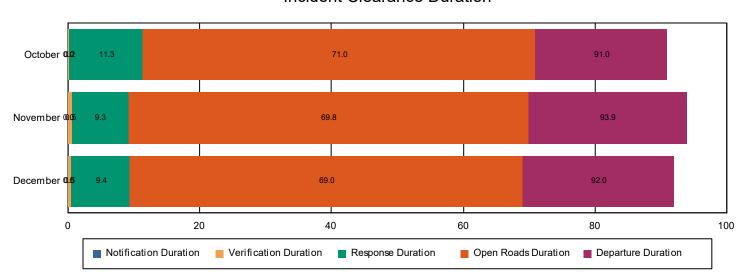


Performance Measures Summary

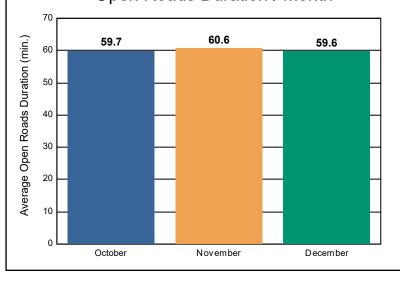
Incidents without HELP Truck Response

	October	November	December	Total
Events included in Performance Measures	450	429	454	1,333
Notification Duration (min.)	0.0	0.0	0.0	0.0
Verification Duration (min.)	0.2	0.5	0.5	0.4
Response Duration (min.) [First Notification to First Arrival]	11.1	8.7	8.9	9.6
Open Roads Duration (min.) [First Arrival to Travel Lanes Cleared]	59.7	60.6	59.6	59.9
Departure Duration (min.) [Travel Lanes Cleared to Last Departure]	20.0	24.0	22.9	22.2
Roadway Clearance Duration (min.) [First Notif to Travel Lanes Cleared]	71.0	69.8	69.0	70.0
Incident Clearance Duration (min.) [First Notif to Last Departure]	91.0	93.9	92.0	92.2

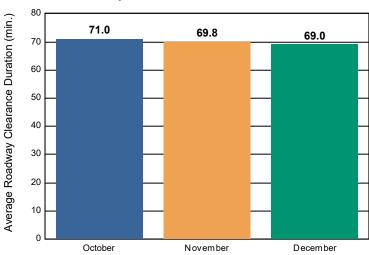
Incident Clearance Duration



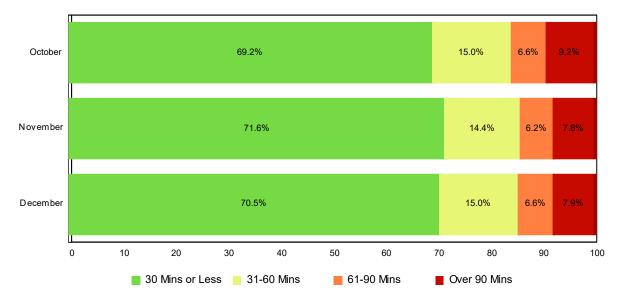
Open Roads Duration / Month



Roadway Clearance Duration / Month

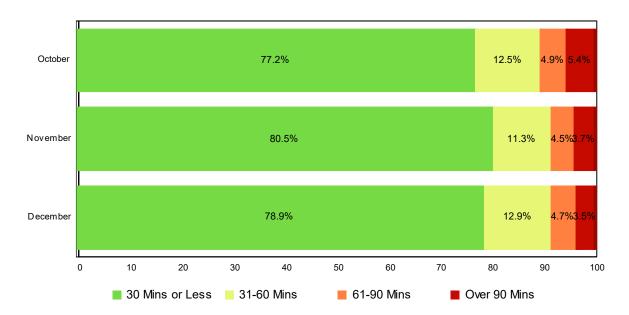


Lane Blockage Clearance Times - Overall



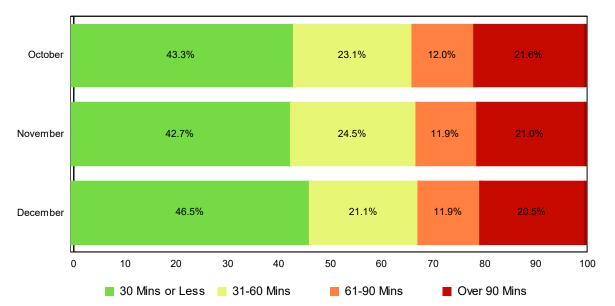
Month	30 Mins or Less	31-60 Mins	61-90 Mins	Over 90 Mins	Total # of Events
October	1,319	286	126	175	1,906
November	1,304	262	113	142	1,821
December	1,248	266	116	139	1,769
Total # of Events	3,864	814	355	456	5,488

Lane Blockage Clearance Times - with HELP Truck Response



Month	30 Mins or Less	31-60 Mins	61-90 Mins	Over 90 Mins	Total # of Events
October	1,124	182	72	78	1,456
November	1,121	157	62	52	1,392
December	1,037	170	62	46	1,315
Total # of Events	3,277	509	196	176	4,157

Lane Blockage Clearance Times - without HELP Truck Response



Month	30 Mins or Less	31-60 Mins	61-90 Mins	Over 90 Mins	Total # of Events
October	195	104	54	97	450
November	183	105	51	90	429
December	211	96	54	93	454
Total # of Events	589	305	159	280	1,333

No. of Lanes Blocked	%	Count	%	Count	%	Count	%	Count	Avg Clear Time (Min)
1	77	2913	89	3364	94	3548	6	217	27
2	59	789	80	1056	89	1178	11	150	45
3	45	134	67	199	80	235	20	60	58
4	32	31	61	60	73	72	27	26	73
5	43	3	57	4	71	5	29	2	90
6	50	1	100	2	100	2	0	0	29
7	0	0	0	0	0	0	100	1	102
Totals	70.4	3871	85.2	4685	91.7	5040	8.3	456	34
	<=3	0 Mins	<=6	0 Mins	<=9() Mins	>90	Mins	

All Incidents with Travel Lane Blockage and HELP Truck Response

No. of Lanes Blocked	%	Count	%	Count	%	Count	%	Count	Avg Clear Time (Min)
	0.0	2440	95	2704	00	2705	2	E1	17
1	86	2449	95	2704	98	2785		51	17
2	68	679	86	856	93	932	7	66	35
3	51	120	73	172	84	200	16	37	51
4	36	30	65	54	77	64	23	19	66
5	50	3	50	3	67	4	33	2	96
6	50	1	100	2	100	2	0	0	29
7	0	0	0	0	0	0	100	1	102
Totals	78.8	3282	91.1	3791	95.8	3987	4.2	176	25
	<=3	0 Mins	<=6	0 Mins	<=90) Mins	>90	Mins	
	_								

Travel Lane Blockage Events- Roadway

10024E1 29 71 40.8 10026 18 25 72.0 10040 1521 7.814 19.5 10055 186 633 29.4 10065 600 2.402 25.0 10075 438 2.538 17.3 10081 32 67 47.8 10124 1 6 16.7 169 10.1 10240 530 2.758 19.2 100269 0 1 0.0 100275 27 204 13.2 10040 104 502 20.7 10040 13 62 21.0 10040 13 62 21.0 10040 13 62 21.0 10040 13 62 21.0 10040 13 62 21.0 10040 188 33 54.5 58002 9 27 33.3 58005 1 1 100.0 580006 31 96 32.3 58008 9 10 90.0 580009 2 2 100.0 580009 2 2 2 100.0 2 2 2 100.0 2 2 2 2 2 2 2 2 2	Roadway	Lane Blockage Events Count	All Incidents	% of Incidents with Lane Blockage
10026	10024	1015	4,242	23.9
10040 1521 7,814 19.5 10065 186 633 29.4 10065 600 2,402 25.0 10075 438 2,538 17.3 10081 32 67 47.8 10124 1 6 16.7 10140 17 169 10.1 10240 530 2,758 19.2 10269 0 1 0.0 10275 27 204 13.2 10440 104 502 20.7 10640 62 886 7.0 10840 13 62 21.0 Region 1 TMC 0 93 0.0 Region 2 TMC 0 95 0.0 Region 3 TMC 0 63 0.0 Sam Cooper 5 15 33.3 SR002 9 27 33.3 SR003 2 2 100.0 SR006 31 96 32.3 SR009 2 2 100.0	I0024E1	29	71	40.8
10055 186 633 29.4 10065 600 2,402 25.0 10075 438 2,538 17.3 10081 32 67 47.8 10124 1 6 16.7 10140 17 169 10.1 10240 530 2,758 19.2 10269 0 1 0.0 10275 27 204 13.2 10440 104 502 20.7 10640 62 886 7.0 10840 13 62 21.0 10840 13 62 21.0 10840 13 62 21.0 10880 13 62 21.0 10800 1 53.3 10.0 10801 1 1	10026	18	25	72.0
10065 600 2,402 25.0	10040	1521	7,814	19.5
10075 438 2,538 17.3 10081 32 67 47.8 10124 1 6 16.7 10140 17 169 10.1 10240 530 2,758 19.2 10269 0 1 0.0 10275 27 204 13.2 10440 104 502 20.7 10840 13 62 21.0 Region 1 TMC 0 93 0.0 Region 2 TMC 0 95 0.0 Region 3 TMC 0 63 0.0 Sam Cooper 5 15 33.3 SR001 18 33 54.5 SR002 9 27 33.3 SR005 1 1 100.0 SR006 31 96 32.3 SR009 2 2 100.0 SR010 1 1 100.0	10055	186	633	29.4
10081 32 67 47.8 10124 1 6 16.7 10140 17 169 10.1 10240 530 2,758 19.2 10269 0 1 0.0 10275 27 204 13.2 10440 104 502 20.7 10640 62 886 7.0 10840 13 62 21.0 Region 1 TMC 0 93 0.0 Region 2 TMC 0 95 0.0 Region 3 TMC 0 63 0.0 Sam Cooper 5 15 33.3 SR001 18 33 54.5 SR002 9 27 33.3 SR003 2 2 100.0 SR006 31 96 32.3 SR008 9 10 90.0 SR009 2 2 100.0 SR009 3 3 3 3 3 3 3 3 3	10065	600	2,402	25.0
10124	10075	438	2,538	17.3
10140 17 169 10.1 10240 530 2,758 19.2 10269 0 1 0.0 10275 27 204 13.2 10440 104 502 20.7 10640 62 886 7.0 10840 13 62 21.0 Region 1 TMC 0 93 0.0 Region 2 TMC 0 95 0.0 Region 3 TMC 0 63 0.0 Sam Cooper 5 15 33.3 SR001 18 33 54.5 SR002 9 27 33.3 SR003 2 2 100.0 SR006 31 96 32.3 SR008 9 10 90.0 SR009 2 2 100.0 SR010 1 1 100.0	10081	32	67	47.8
10240 530 2,758 19.2 10269 0 1 0.0 10275 27 204 13.2 10440 104 502 20.7 10640 62 886 7.0 10840 13 62 21.0 Region 1 TMC 0 93 0.0 Region 2 TMC 0 95 0.0 Sam Cooper 5 15 33.3 SR001 18 33 54.5 SR002 9 27 33.3 SR003 2 2 100.0 SR006 31 96 32.3 SR008 9 10 90.0 SR009 2 2 100.0 SR010 1 1 100.0	10124	1	6	16.7
10269 0 1 0.0 10275 27 204 13.2 10440 104 502 20.7 10640 62 886 7.0 10840 13 62 21.0 Region 1 TMC 0 93 0.0 Region 2 TMC 0 95 0.0 Region 3 TMC 0 63 0.0 Sam Cooper 5 15 33.3 SR001 18 33 54.5 SR002 9 27 33.3 SR003 2 2 100.0 SR006 31 96 32.3 SR008 9 10 90.0 SR009 2 2 100.0 SR010 1 1 100.0	10140	17	169	10.1
10275 27 204 13.2 10440 104 502 20.7 10640 62 886 7.0 10840 13 62 21.0 Region 1 TMC 0 93 0.0 Region 2 TMC 0 95 0.0 8 63 0.0 8 63 0.0 63 0.0 8 63 54.5 8 602 9 27 33.3 8 6 5 5 5 5 6 6 6 6 6	10240	530	2,758	19.2
10440 104 502 20.7 10640 62 886 7.0 10840 13 62 21.0 Region 1 TMC 0 93 0.0 Region 2 TMC 0 95 0.0 Region 3 TMC 0 63 0.0 Sam Cooper 5 15 33.3 SR001 18 33 54.5 SR002 9 27 33.3 SR003 2 2 100.0 SR005 1 1 100.0 SR006 31 96 32.3 SR008 9 10 90.0 SR009 2 2 100.0 SR010 1 1 100.0	10269	0	1	0.0
10640 62 886 7.0 10840 13 62 21.0 Region 1 TMC 0 93 0.0 Region 2 TMC 0 95 0.0 Region 3 TMC 0 63 0.0 Sam Cooper 5 15 33.3 SR001 18 33 54.5 SR002 9 27 33.3 SR003 2 2 100.0 SR005 1 1 100.0 SR006 31 96 32.3 SR008 9 10 90.0 SR009 2 2 100.0 SR010 1 1 100.0	10275	27	204	13.2
10840 13 62 21.0 Region 1 TMC 0 93 0.0 Region 2 TMC 0 95 0.0 Region 3 TMC 0 63 0.0 Sam Cooper 5 15 33.3 SR001 18 33 54.5 SR002 9 27 33.3 SR003 2 2 100.0 SR005 1 1 100.0 SR006 31 96 32.3 SR008 9 10 90.0 SR009 2 2 100.0 SR010 1 1 100.0	10440	104	502	20.7
Region 1 TMC 0 93 0.0 Region 2 TMC 0 95 0.0 Region 3 TMC 0 63 0.0 Sam Cooper 5 15 33.3 SR001 18 33 54.5 SR002 9 27 33.3 SR003 2 2 100.0 SR005 1 1 100.0 SR006 31 96 32.3 SR008 9 10 90.0 SR009 2 2 100.0 SR010 1 1 100.0	10640	62	886	7.0
Region 2 TMC 0 95 0.0 Region 3 TMC 0 63 0.0 Sam Cooper 5 15 33.3 SR001 18 33 54.5 SR002 9 27 33.3 SR003 2 2 100.0 SR005 1 1 100.0 SR006 31 96 32.3 SR008 9 10 90.0 SR009 2 2 100.0 SR010 1 1 100.0	10840	13	62	21.0
Region 3 TMC 0 63 0.0 Sam Cooper 5 15 33.3 SR001 18 33 54.5 SR002 9 27 33.3 SR003 2 2 100.0 SR005 1 1 100.0 SR006 31 96 32.3 SR008 9 10 90.0 SR009 2 2 100.0 SR010 1 1 100.0	Region 1 TMC	0	93	0.0
Sam Cooper 5 15 33.3 SR001 18 33 54.5 SR002 9 27 33.3 SR003 2 2 100.0 SR005 1 1 100.0 SR006 31 96 32.3 SR008 9 10 90.0 SR009 2 2 100.0 SR010 1 1 100.0	Region 2 TMC	0	95	0.0
SR001 18 33 54.5 SR002 9 27 33.3 SR003 2 2 100.0 SR005 1 1 100.0 SR006 31 96 32.3 SR008 9 10 90.0 SR009 2 2 100.0 SR010 1 1 100.0	Region 3 TMC	0	63	0.0
SR002 9 27 33.3 SR003 2 2 100.0 SR005 1 1 100.0 SR006 31 96 32.3 SR008 9 10 90.0 SR009 2 2 100.0 SR010 1 1 100.0	Sam Cooper	5	15	33.3
SR003 2 2 100.0 SR005 1 1 100.0 SR006 31 96 32.3 SR008 9 10 90.0 SR009 2 2 100.0 SR010 1 1 100.0	SR001	18	33	54.5
SR005 1 1 100.0 SR006 31 96 32.3 SR008 9 10 90.0 SR009 2 2 100.0 SR010 1 1 100.0	SR002	9	27	33.3
SR006 31 96 32.3 SR008 9 10 90.0 SR009 2 2 100.0 SR010 1 1 100.0	SR003	2	2	100.0
SR008 9 10 90.0 SR009 2 2 100.0 SR010 1 1 100.0	SR005	1	1	100.0
SR009 2 2 100.0 SR010 1 1 100.0	SR006	31	96	32.3
SR010 1 1 100.0	SR008	9	10	90.0
	SR009	2	2	100.0
	SR010	1	1	100.0
SR011 3 100.0	SR011	3	3	100.0

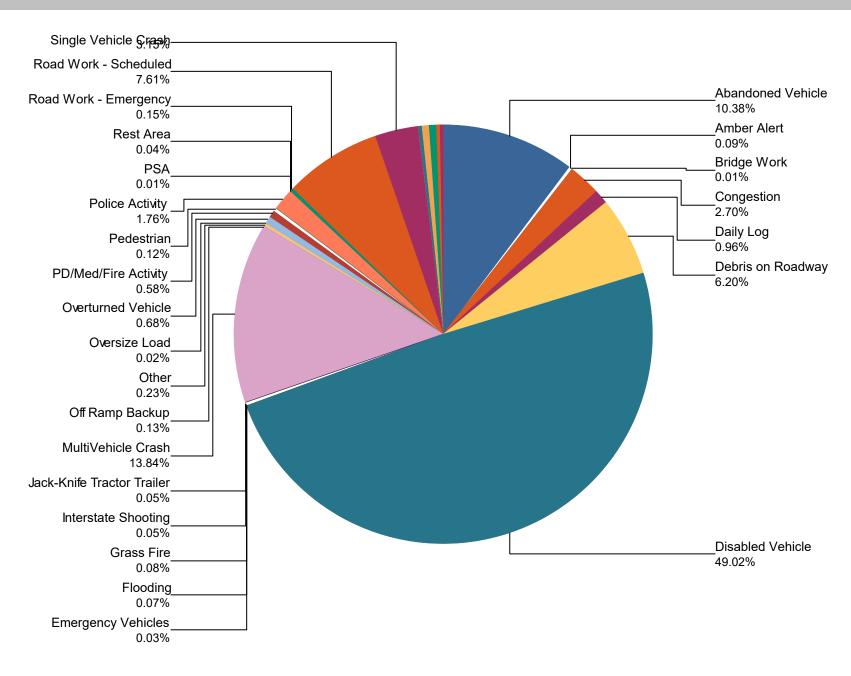
1	2	50.0
1	1	100.0
0	1	0.0
0	1	0.0
0	1	0.0
1	1	100.0
1	4	25.0
4	18	22.2
2	2	100.0
1	9	11.1
1	3	33.3
3	18	16.7
54	311	17.4
5	20	25.0
1	1	100.0
1	1	100.0
0	4	0.0
5	5	100.0
3	4	75.0
2	4	50.0
2	2	100.0
5	7	71.4
1	1	100.0
1	1	100.0
1	1	100.0
1	4	25.0
3	6	50.0
1	1	100.0
0	7	0.0
5	12	41.7
4	17	23.5
1	17 10	23.5
	1 0 0 0 1 1 1 1 4 2 1 1 3 54 5 1 1 1 0 5 3 2 2 2 5 1 1 1 1 1 1 1 1 1 1 1	1 1 0 1 0 1 1 1 1 1 1 4 4 18 2 2 1 9 1 3 3 18 54 311 5 20 1 1 1 1 0 4 5 5 3 4 2 4 2 2 5 7 1 1 1 1 1 1 1 4 3 6 1 1 0 7

SR062	4	5	80.0
SR064	0	1	0.0
SR065	4	4	100.0
SR066	2	2	100.0
SR068	4	9	44.4
SR069	1	1	100.0
SR070	2	2	100.0
SR071	7	8	87.5
SR073	2	2	100.0
SR074	1	3	33.3
SR076	1	1	100.0
SR080	1	1	100.0
SR081	2	2	100.0
SR084	5	6	83.3
SR089	1	1	100.0
SR092	4	4	100.0
SR095	3	3	100.0
SR096	3	10	30.0
SR101	0	14	0.0
SR102	1	1	100.0
SR106	1	1	100.0
SR107	3	3	100.0
SR108	0	1	0.0
SR109	1	1	100.0
SR111	4	16	25.0
SR115	9	41	22.0
SR122	1	1	100.0
SR127	2	5	40.0
SR131	6	6	100.0
SR135	1	9	11.1
SR136	0	1	0.0
SR139	1	1	100.0
SR149	1	1	100.0

SR152	1	1	100.0
SR153	153	522	29.3
SR154	0	1	0.0
SR155	193	810	23.8
SR156	1	2	50.0
SR160	1	1	100.0
SR162	4	29	13.8
SR163	3	5	60.0
SR164	0	1	0.0
SR168	2	2	100.0
SR170	4	4	100.0
SR171	2	3	66.7
SR174	0	1	0.0
SR177	0	1	0.0
SR193	1	1	100.0
SR196	2	4	50.0
SR204	0	1	0.0
SR227	1	1	100.0
SR251	1	1	100.0
SR254	3	3	100.0
SR255	4	6	66.7
SR261	2	2	100.0
SR282	0	1	0.0
SR283	0	1	0.0
SR285	0	1	0.0
SR290	0	2	0.0
SR297	2	2	100.0
SR298	1	1	100.0
SR299	0	2	0.0
SR300	11	30	36.7
SR304	2	2	100.0
SR305	0	2	0.0
SR307	0	1	0.0

SR308	0	2	0.0
SR310	1	1	100.0
SR311	2	4	50.0
SR312	0	5	0.0
SR313	0	2	0.0
SR317	4	5	80.0
SR319	3	4	75.0
SR320	2	2	100.0
SR325	0	2	0.0
SR338	2	2	100.0
SR381	1	1	100.0
SR385	207	806	25.7
SR386	17	52	32.7
SR392	0	2	0.0
All Roadways	5,496	25,741	21.4

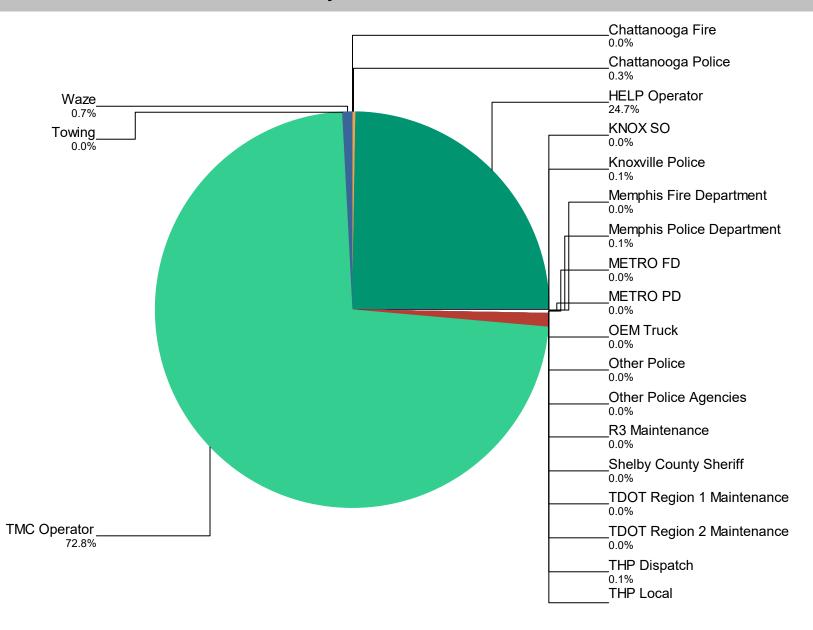
Percentage of Event Types for All Events in Current Quarter



Event Types for All Events	October	November	December	Total	%
Abandoned Vehicle	919	1,056	1,004	2,979	10.4%
Amber Alert	12	11	3	26	0.1%
Bridge Work	1	1	1	3	0.0%
Congestion	237	297	241	775	2.7%
Daily Log	92	92	93	277	1.0%
Debris on Roadway	628	583	568	1,779	6.2%
Disabled Vehicle	4,588	4,711	4,772	14,071	49.0%
Emergency Vehicles	1	2	6	9	0.0%
Flooding	8	1	12	21	0.1%
Grass Fire	7	8	8	23	0.1%
Interstate Shooting	7	2	5	14	0.0%
Jack-Knife Tractor Trailer	5	4	6	15	0.1%
MultiVehicle Crash	1,352	1,395	1,227	3,974	13.8%
Off Ramp Backup	3	12	21	36	0.1%
Other	3	25	38	66	0.2%
Oversize Load	2	0	5	7	0.0%
Overturned Vehicle	70	68	57	195	0.7%
PD/Med/Fire Activity	50	51	65	166	0.6%
Pedestrian	7	11	16	34	0.1%
Police Activity	164	181	159	504	1.8%
PSA	3	0	1	4	0.0%
Rest Area	9	2	1	12	0.0%
Road Work - Emergency	19	8	15	42	0.1%
Road Work - Scheduled	943	684	559	2,186	7.6%
Single Vehicle Crash	342	241	322	905	3.2%
Special Event	15	18	9	42	0.1%
Test Incident	16	34	45	95	0.3%
Towing	0	1	1	2	0.0%
Unknown	82	50	2	134	0.5%
Vehicle Fire	36	55	43	134	0.5%
Visibility	37	4	26	67	0.2%

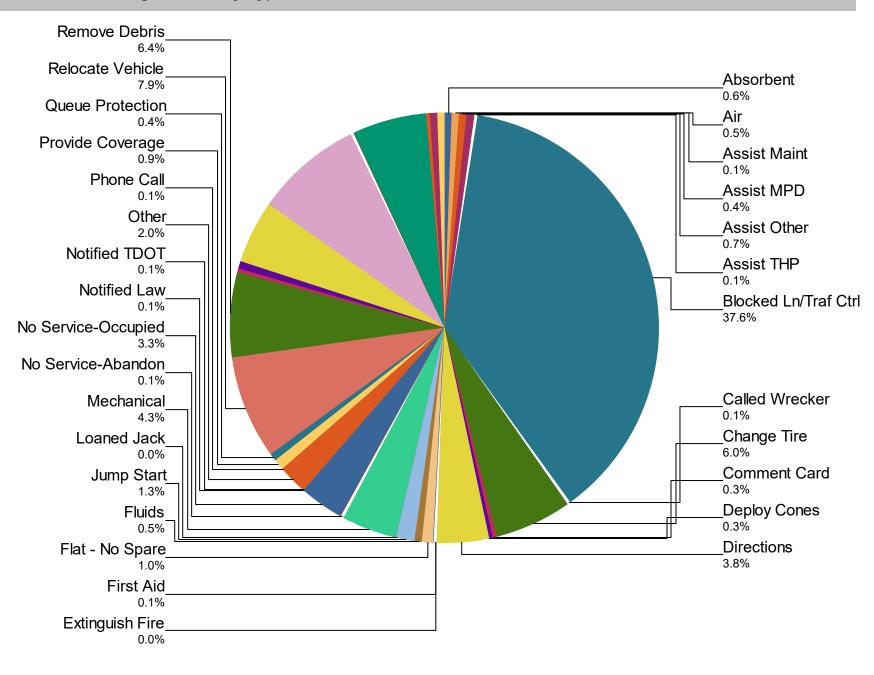
	October	November	December	Total	%
Weather	49	23	36	108	0.4%
Wrong Way Driver	1	0	1	2	0.0%
Total	9,708	9,631	9,368	28,707	100.0%

Incidents by Detection Source



Notifier Agency	October	November	December	Total	%
Chattanooga Fire	0	0	1	1	0.0
Chattanooga Police	28	36	18	82	0.3
HELP Operator	2,216	2,509	2,352	7,077	24.7
KNOX SO	0	1	0	1	0.0
Knoxville Police	3	8	10	21	0.1
Memphis Fire Department	1	0	0	1	0.0
Memphis Police Department	2	14	4	20	0.1
METRO FD	0	0	2	2	0.0
METRO PD	0	0	9	9	0.0
OEM Truck	0	0	1	1	0.0
Other Police	0	0	1	1	0.0
Other Police Agencies	1	2	0	3	0.0
R3 Maintenance	1	1	0	2	0.0
Shelby County Sheriff	1	0	0	1	0.0
TDOT Region 1 Maintenance	0	2	0	2	0.0
TDOT Region 2 Maintenance	4	1	1	6	0.0
THP Dispatch	13	17	13	43	0.1
THP Local	3	131	175	309	1.1
TMC Operator	7,355	6,839	6,715	20,909	72.8
Towing	1	0	0	1	0.0
Waze	79	70	66	215	0.7
Total	9,708	9,631	9,368	28,707	100.0%

Percentage of Activity Types for HELP Truck Activities in Current Quarter



Air 51 66 84 201 0.5 Assist Maint 10 12 10 32 0.1 Assist MPD 56 53 66 175 0.5 Assist Other 103 112 101 316 0.9 Assist THP 9 25 6 40 0.1 Blocked Ln/Traf Ctrl 5,415 5,429 5,085 15,929 41.9 Called Wrecker 14 9 8 31 0.1 Change Tire 866 849 836 2,551 6.9 Comment Card 42 47 29 118 0.3 Deploy Cones 44 42 53 139 0.4 Directions 505 559 551 1,615 4.3 Extinguish Fire 3 4 1 8 0.0 First Aid 13 10 12 35 0.1 Fluids 81 68 55 204 0.6	Activity Types for All Activities	October	November	December	Total %
Assist Maint 10 12 10 32 0.1 Assist MPD 56 53 66 175 0.5 Assist Other 103 112 101 316 0.9 Assist THP 9 25 6 40 0.1 Blocked Ln/Traf Ctrl 5.415 5.429 5.085 15,929 41.9 Called Wrecker 14 9 8 31 0.1 Change Tire 866 849 836 2,551 6.9 Comment Card 42 47 29 118 0.3 Deploy Cones 44 42 53 139 0.4 Directions 505 559 551 1,615 4.3 Extinguish Fire 3 4 1 8 0.0 First Aid 13 10 12 35 0.1 Flat - No Spare 138 135 147 420 1.1 Flatids 81 68 55 204 0.6 Jump Start 161 209 193 563 1.5 Loaned Jack 6 5 8 19 0.1 Mechanical 617 612 589 1,818 4.9 No Service-Occupied 487 441 481 1,409 3.8 Notified Law 16 20 23 59 0.2 Notified Law 16 278 280 281 839 2.3 Phone Call 15 23 18 56 0.2 Provide Coverage 132 124 113 369 1.0 Cueue Protection 67 61 46 174 0.5 Remove Debris 970 898 845 2,713 7.3 Secure Load 17 17 17 25 59 0.2	Absorbent	70	117	77	264 0.7
Assist MPD Assist MPD Assist Other 103 112 101 316 0.9 Assist Other 103 112 101 316 0.9 Assist THP 9 25 6 40 0.1 Blocked LnTraf Ctrl 5,415 5,429 5,085 15,929 41,9 Called Wrecker 14 9 8 8 31 0.1 Change Tire 866 849 836 2,551 6,9 Comment Card 42 47 29 118 0,3 Deploy Cones 44 42 53 139 0,4 Directions 605 559 551 1,615 4,3 Extinguish Fire 3 4 1 8 0,0 First Ald 13 10 12 35 0,1 Flat - No Spare 138 135 147 420 1,1 Flat- No Spare 138 135 147 420 1,1 Flatids 81 68 55 204 0,6 Jump Start 161 209 193 563 1,5 Loaned Jack 6 5 8 19 0,1 Mechanical 617 612 589 1,818 4,9 No Service-Abandon 13 18 21 52 0,1 No Service-Occupied 487 441 481 1,409 3,8 Notified Law 16 20 23 59 0,2 Notified TDOT 14 13 6 33 0,1 Other 278 280 281 839 2,3 Phone Call Provide Coverage 132 144 1,128 1,082 3,356 9,0 Remove Debris 970 898 845 2,713 7,3 Secure Load 17 17 25 59 0,2	Air	51	66	84	201 0.5
Assist Other 103 112 101 316 0.9 Assist THP 9 25 6 40 0.1 Blocked Ln/Traf Ctrl 5.415 5.429 5.085 15,929 41.9 Called Wrecker 14 9 8 336 2,551 6.9 Comment Card 42 47 29 118 0.3 Deploy Cones 44 42 53 139 0.4 Directions 505 559 551 1,615 4.3 Extinguish Fire 3 4 1 8 0.0 First Ald 13 10 12 35 0.1 Flat - No Spare 138 135 147 420 1.1 Fluids 81 68 55 204 0.6 Jump Start 161 209 193 563 1.5 Loaned Jack 6 5 8 19 0.1 Mechanical 617 612 589 1,818 4.9 No Service-Abandon 13 18 21 52 0.1 No Service-Occupied 487 441 481 1,409 3.8 Notified Law 16 20 23 59 0.2 Notified TDOT 14 13 6 33 0.1 Other 278 280 281 839 2.3 Phone Call 15 23 18 56 0.2 Provide Coverage 132 124 113 369 1.0 Queue Protection 67 61 46 174 0.5 Remove Debris 970 898 845 2,713 7.3 Secure Load 17 17 17 25 59 9.2	Assist Maint	10	12	10	32 0.1
Assist THP Blocked Ln/Traf Ctrl 5,415 5,429 5,085 15,929 41,9 Called Wrecker 14 9 8 8 31 0.1 Change Tire 866 849 836 2,551 6,9 Comment Card 42 47 29 118 0.3 Deploy Cones 44 42 53 139 0.4 Directions 505 559 551 1,615 4.3 Extinguish Fire 3 4 1 1 8 0.0 First Aid 13 10 12 35 0.1 Flat - No Spare 138 135 147 420 1.1 Flatids 81 88 55 204 0.6 Jump Start 161 209 193 563 1.5 Loaned Jack 6 5 8 19 0.1 Mechanical 617 612 589 1,818 4.9 No Service-Abandon 13 18 21 52 0.1 No Service-Occupied 487 441 481 1,409 3.8 Notified Law 16 20 23 59 0.2 Notified TDOT 14 13 6 33 0.1 Change Tire 278 280 281 839 2.3 Phone Call 15 23 18 56 0.2 Provide Coverage 132 124 113 369 1.0 Queue Protection 67 61 46 1,128 1,082 3,356 9.0 Remove Debris 970 898 845 2,713 7.3 Secure Load	Assist MPD	56	53	66	175 0.5
Blocked Ln/Traf Ctrl 5,415 5,429 5,085 15,929 41,9	Assist Other	103	112	101	316 0.9
Called Wrecker 14 9 8 8 31 0.1 Change Tire 866 849 836 2,551 6.9 Comment Card 42 47 29 118 0.3 Deploy Cones 44 42 53 139 0.4 Directions 505 559 551 1,615 4.3 Extinguish Fire 3 4 1 8 0.0 First Aid 13 10 12 35 0.1 First Aid 13 10 12 35 0.1 Filat - No Spare 138 135 147 420 1.1 Fluids 81 68 55 204 0.6 Jump Start 161 209 193 563 1.5 Loaned Jack 6 5 8 19 0.1 Mechanical 617 612 589 1,818 4.9 No Service-Abandon 13 18 21 52 0.1 No Service-Occupied 487 441 481 1,409 3.8 Notified Law 16 20 23 59 0.2 Notified TDOT 14 13 6 33 0.1 Other 278 280 281 839 2.3 Phone Call 15 23 18 56 0.2 Provide Coverage 132 124 113 369 1.0 Queue Protection 67 61 46 174 0.5 Relocate Vehicle 1,146 1,128 1,082 3,356 9.0 Remove Debris 970 898 845 2,713 7.3 Secure Load 17 17 17 25 59 0.2	Assist THP	9	25	6	40 0.1
Change Tire	Blocked Ln/Traf Ctrl	5,415	5,429	5,085	15,929 41.9
Comment Card 42 47 29 118 0.3 Deploy Cones 44 42 53 139 0.4 Directions 505 559 551 1,615 4.3 Extinguish Fire 3 4 1 8 0.0 First Aid 13 10 12 35 0.1 Flat - No Spare 138 135 147 420 1.1 Fluids 81 68 55 204 0.8 Jump Start 161 209 193 563 1.5 Loaned Jack 6 5 8 19 0.1 Mechanical 617 612 589 1,818 49 No Service-Abandon 13 18 21 52 0.1 No Service-Occupied 487 441 481 1,409 3.8 Notified Law 16 20 23 59 0.2 Notified TDOT 14 <t< td=""><td>Called Wrecker</td><td>14</td><td>9</td><td>8</td><td>31 0.1</td></t<>	Called Wrecker	14	9	8	31 0.1
Deploy Cones 44 42 53 139 0.4 Directions 505 559 551 1,615 4.3 Extinguish Fire 3 4 1 8 0.0 First Aid 13 10 12 35 0.1 Flat - No Spare 138 135 147 420 1.1 Fluids 81 68 55 204 0.6 Jump Start 161 209 193 563 1.5 Loaned Jack 6 5 8 19 0.1 Mechanical 617 612 589 1,818 4.9 No Service-Abandon 13 18 21 52 0.1 No Service-Occupied 487 441 481 1,409 3.8 Notified Law 16 20 23 59 0.2 Notified TDOT 14 13 6 33 0.1 Other 278 280 281 839 2.3 Phone Call 15 23	Change Tire	866	849	836	2,551 6.9
Directions 505 559 551 1,615 4.3 Extinguish Fire 3 4 1 8 0.0 First Aid 13 10 12 35 0.1 Flat - No Spare 138 135 147 420 1.1 Fluids 81 68 55 204 0.6 Jump Start 161 209 193 563 1.5 Loaned Jack 6 5 8 19 0.1 Mechanical 617 612 589 1,818 4.9 No Service-Abandon 13 18 21 52 0.1 No Service-Occupied 487 441 481 1,409 3.8 Notified Law 16 20 23 59 0.2 Notified TDOT 14 13 6 33 0.1 Other 278 280 281 839 2.3 Phone Call 15 23 18 56 0.2 Provide Coverage 132 124	Comment Card	42	47	29	118 0.3
Extinguish Fire 3 4 1 1 8 0.0 First Aid 13 10 12 35 0.1 Flat - No Spare 138 135 147 420 1.1 Fluids 81 68 55 204 0.6 Jump Start 161 209 193 563 1.5 Loaned Jack 6 5 8 19 0.1 Mechanical 617 612 589 1,818 4.9 No Service-Abandon 13 18 21 52 0.1 No Service-Occupied 487 441 481 1,409 3.8 Notified Law 16 20 23 59 0.2 Notified TDOT 14 13 6 33 0.1 Other 278 280 281 839 2.3 Phone Call 15 23 18 56 0.2 Provide Coverage 132 124 113 369 1.0 Queue Protection 67 61 46 174 0.5 Relocate Vehicle 1,146 1,128 1,082 3,356 9.0 Remove Debris 970 898 845 2,713 7.3 Secure Load 17 17 17 25 59 0.2	Deploy Cones	44	42	53	139 0.4
First Aid 13 10 12 35 0.1 Flat - No Spare 138 135 147 420 1.1 Fluids 81 68 55 204 0.6 Jump Start 161 209 193 563 1.5 Loaned Jack 6 5 8 19 0.1 Mechanical 617 612 589 1,818 4.9 No Service-Abandon 13 18 21 52 0.1 No Service-Occupied 487 441 481 1,409 3.8 Notified Law 16 20 23 59 0.2 Notified TDOT 14 13 6 33 0.1 Other 278 280 281 839 2.3 Phone Call 15 23 18 56 0.2 Provide Coverage 132 124 113 369 1.0 Queue Protection 67 61 46 174 0.5 Relocate Vehicle 1,146 1,128 1,082 3,356 9.0 Remove Debris 970 898 845 2,713 7.3 Secure Load 17 17 25 59 0.2	Directions	505	559	551	1,615 4.3
Flat - No Spare 138 135 147 420 1.1 Fluids 81 68 55 204 0.6 Jump Start 161 209 193 563 1.5 Loaned Jack 6 5 8 19 0.1 Mechanical 617 612 589 1,818 4.9 No Service-Abandon 13 18 21 52 0.1 No Service-Occupied 487 441 481 1,409 3.8 Notified Law 16 20 23 59 0.2 Notified TDOT 14 13 6 33 0.1 Other 278 280 281 839 2.3 Phone Call 15 23 18 56 0.2 Provide Coverage 132 124 113 369 1.0 Queue Protection 67 61 46 174 0.5 Relocate Vehicle 1,146 1,128 1,082 3,356 9.0 Remove Debris 970 898 845 2,713 7.3 Secure Load 17 17 17 25 59 0.2	Extinguish Fire	3	4	1	8 0.0
Fluids 81 68 55 204 0.6 Jump Start 161 209 193 563 1.5 Loaned Jack 6 5 8 19 0.1 Mechanical 617 612 589 1,818 4.9 No Service-Abandon 13 18 21 52 0.1 No Service-Occupied 487 441 481 1,409 3.8 Notified Law 16 20 23 59 0.2 Notified TDOT 14 13 6 33 0.1 Other 278 280 281 839 2.3 Phone Call 15 23 18 56 0.2 Provide Coverage 132 124 113 369 1.0 Queue Protection 67 61 46 174 0.5 Relocate Vehicle 1,146 1,128 1,082 3,356 9.0 Remove Debris 970 898 845 2,713 7.3 Secure Load 17 17 17 25 59 0.2	First Aid	13	10	12	35 0.1
Jump Start 161 209 193 563 1.5 Loaned Jack 6 5 8 19 0.1 Mechanical 617 612 589 1,818 4.9 No Service-Abandon 13 18 21 52 0.1 No Service-Occupied 487 441 481 1,409 3.8 Notified Law 16 20 23 59 0.2 Notified TDOT 14 13 6 33 0.1 Other 278 280 281 839 2.3 Phone Call 15 23 18 56 0.2 Provide Coverage 132 124 113 369 1.0 Queue Protection 67 61 46 174 0.5 Relocate Vehicle 1,146 1,128 1,082 3,356 9.0 Remove Debris 970 898 845 2,713 7.3 Secure Load 17 17 17 25 59 0.2	Flat - No Spare	138	135	147	420 1.1
Loaned Jack 6 5 8 19 0.1 Mechanical 617 612 589 1,818 4.9 No Service-Abandon 13 18 21 52 0.1 No Service-Occupied 487 441 481 1,409 3.8 Notified Law 16 20 23 59 0.2 Notified TDOT 14 13 6 33 0.1 Other 278 280 281 839 2.3 Phone Call 15 23 18 56 0.2 Provide Coverage 132 124 113 369 1.0 Queue Protection 67 61 46 174 0.5 Relocate Vehicle 1,146 1,128 1,082 3,356 9.0 Remove Debris 970 898 845 2,713 7.3 Secure Load 17 17 17 25 59 0.2	Fluids	81	68	55	204 0.6
Mechanical 617 612 589 1,818 4.9 No Service-Abandon 13 18 21 52 0.1 No Service-Occupied 487 441 481 1,409 3.8 Notified Law 16 20 23 59 0.2 Notified TDOT 14 13 6 33 0.1 Other 278 280 281 839 2.3 Phone Call 15 23 18 56 0.2 Provide Coverage 132 124 113 369 1.0 Queue Protection 67 61 46 174 0.5 Relocate Vehicle 1,146 1,128 1,082 3,356 9.0 Remove Debris 970 898 845 2,713 7.3 Secure Load 17 17 17 25 59 0.2	Jump Start	161	209	193	563 1.5
No Service-Abandon 13 18 21 52 0.1 No Service-Occupied 487 441 481 1,409 3.8 Notified Law 16 20 23 59 0.2 Notified TDOT 14 13 6 33 0.1 Other 278 280 281 839 2.3 Phone Call 15 23 18 56 0.2 Provide Coverage 132 124 113 369 1.0 Queue Protection 67 61 46 174 0.5 Relocate Vehicle 1,146 1,128 1,082 3,356 9.0 Remove Debris 970 898 845 2,713 7.3 Secure Load 17 17 17 25 59 0.2	Loaned Jack	6	5	8	19 0.1
No Service-Occupied 487 441 481 1,409 3.8 Notified Law 16 20 23 59 0.2 Notified TDOT 14 13 6 33 0.1 Other 278 280 281 839 2.3 Phone Call 15 23 18 56 0.2 Provide Coverage 132 124 113 369 1.0 Queue Protection 67 61 46 174 0.5 Relocate Vehicle 1,146 1,128 1,082 3,356 9.0 Remove Debris 970 898 845 2,713 7.3 Secure Load 17 17 25 59 0.2	Mechanical	617	612	589	1,818 4.9
Notified Law 16 20 23 59 0.2 Notified TDOT 14 13 6 33 0.1 Other 278 280 281 839 2.3 Phone Call 15 23 18 56 0.2 Provide Coverage 132 124 113 369 1.0 Queue Protection 67 61 46 174 0.5 Relocate Vehicle 1,146 1,128 1,082 3,356 9.0 Remove Debris 970 898 845 2,713 7.3 Secure Load 17 17 25 59 0.2	No Service-Abandon	13	18	21	52 0.1
Notified TDOT 14 13 6 33 0.1 Other 278 280 281 839 2.3 Phone Call 15 23 18 56 0.2 Provide Coverage 132 124 113 369 1.0 Queue Protection 67 61 46 174 0.5 Relocate Vehicle 1,146 1,128 1,082 3,356 9.0 Remove Debris 970 898 845 2,713 7.3 Secure Load 17 17 25 59 0.2	No Service-Occupied	487	441	481	1,409 3.8
Other 278 280 281 839 2.3 Phone Call 15 23 18 56 0.2 Provide Coverage 132 124 113 369 1.0 Queue Protection 67 61 46 174 0.5 Relocate Vehicle 1,146 1,128 1,082 3,356 9.0 Remove Debris 970 898 845 2,713 7.3 Secure Load 17 17 25 59 0.2	Notified Law	16	20	23	59 0.2
Phone Call 15 23 18 56 0.2 Provide Coverage 132 124 113 369 1.0 Queue Protection 67 61 46 174 0.5 Relocate Vehicle 1,146 1,128 1,082 3,356 9.0 Remove Debris 970 898 845 2,713 7.3 Secure Load 17 17 25 59 0.2	Notified TDOT	14	13	6	33 0.1
Provide Coverage 132 124 113 369 1.0 Queue Protection 67 61 46 174 0.5 Relocate Vehicle 1,146 1,128 1,082 3,356 9.0 Remove Debris 970 898 845 2,713 7.3 Secure Load 17 17 25 59 0.2	Other	278	280	281	839 2.3
Queue Protection 67 61 46 174 0.5 Relocate Vehicle 1,146 1,128 1,082 3,356 9.0 Remove Debris 970 898 845 2,713 7.3 Secure Load 17 17 25 59 0.2	Phone Call	15	23	18	56 0.2
Relocate Vehicle 1,146 1,128 1,082 3,356 9.0 Remove Debris 970 898 845 2,713 7.3 Secure Load 17 17 25 59 0.2	Provide Coverage	132	124	113	369 1.0
Remove Debris 970 898 845 2,713 7.3 Secure Load 17 17 25 59 0.2	Queue Protection	67	61	46	174 0.5
Secure Load 17 17 25 59 0.2	Relocate Vehicle	1,146	1,128	1,082	3,356 9.0
	Remove Debris	970	898	845	2,713 7.3
Slow Roll 104 89 86 279 0.8	Secure Load	17	17	25	59 0.2
	Slow Roll	104	89	86	279 0.8

	October	November	December	Total	%
Supply Fuel	620	702	660	1,982	5.3
Tag Abandoned	1,109	1,192	1,096	3,397	9.1
Transported	16	18	20	54	0.1
Unable to Locate	12	25	19	56	0.2
Upright Vehicle	0	6	0	6	0.0
Water	7	2	7	16	0.0
Welfare Check	729	858	742	2,329	6.3
Wrecker List	47	53	73	173	0.5
Wrecker Towed	47	56	32	135	0.4
Wrong Truck	112	86	95	293	0.8
Total	14,162	14,473	13,682	42,317	100.0%

DMS Duration

		Oct	Nov	Dec	Quarter
	Avg % ON Time	53.2	42.6	47.9	47.9
	Avg Post Time (hr)	0.9	0.7	0.8	0.8
А	vg Messages Per Sign	457.4	455.1	436.6	449.7
Т	otal Messages Posted	117,046	115,362	107,393	339,801