

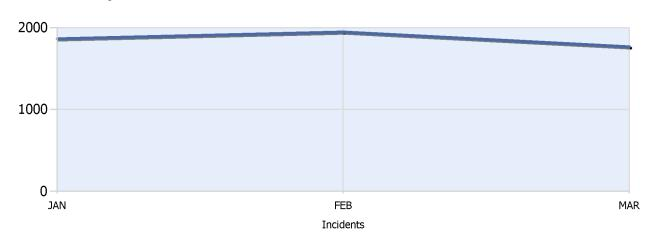


Quarter 1, 2018

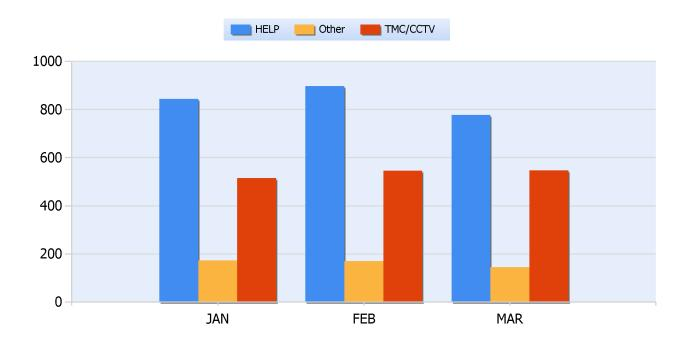
Total Incidents Managed This Quarter: 5580

Incidents Managed YTD

Total Incidents Managed YTD - 5580



Incidents By Detection Source



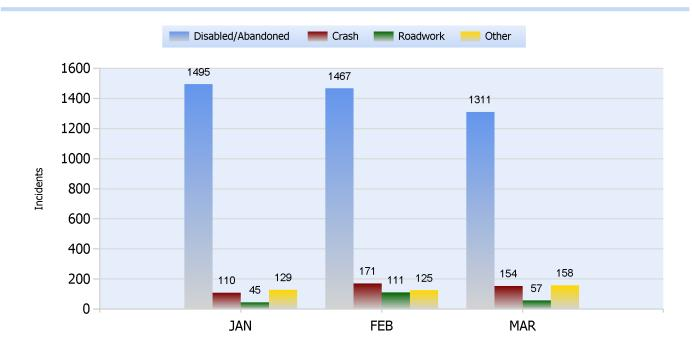




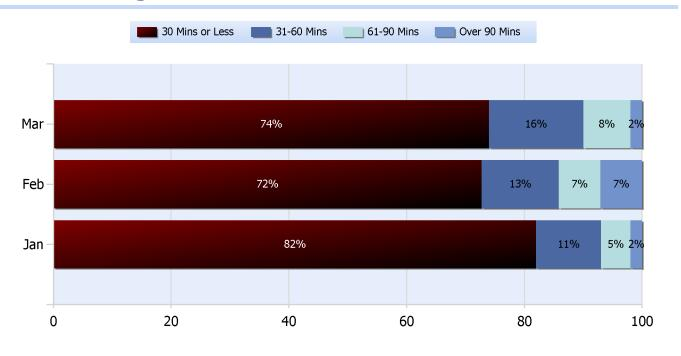
Quarter 1, 2018

Total Incidents Managed This Quarter: 5580

Total Roadway Incidents



Lane Blockage Clearance Times Overall



Powered By:



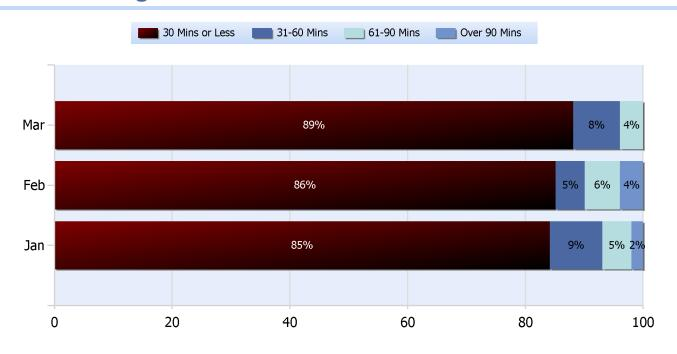




Quarter 1, 2018

Total Incidents Managed This Quarter: 5580

Lane Blockage Clearance Times Urban





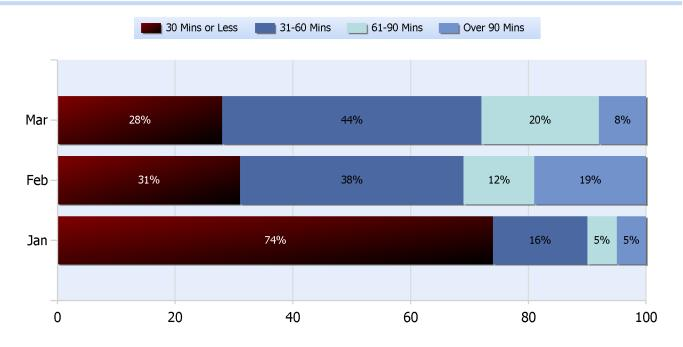




Quarter 1, 2018

Total Incidents Managed This Quarter: 5580

Lane Blockage Clearance Times Rural





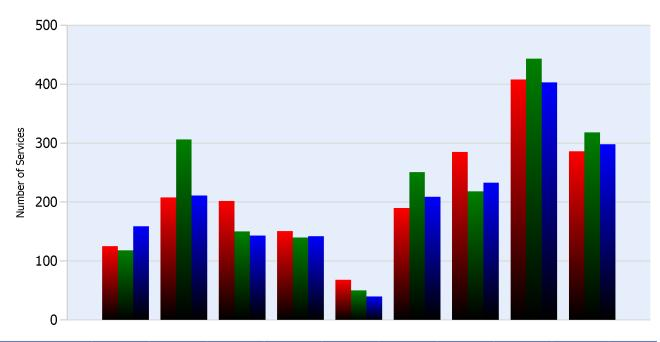




Quarter 1, 2018

Total Incidents Managed This Quarter: 5580

HELP Services Provided



Month	Debris	Tire	Fuel	Mech	Jump	Traffic Ctrl	Tag	No Service	Other	
JAN	125	208	202	151	68	190	285	408	286	
FEB	118	306	150	140	50	251	218	443	318	
MAR	159	211	143	142	40	209	233	403	298	

DMS Usage

	Jan	Feb	Mar	Quarter
Average % ON Time	37.5	36.5	43.3	39.2
Average Post Time	2.5	2	3	2.4
Avg Messages Per Sign	60.7	62	61.7	61.5
Total Messages Posted	1942	1985	1975	5902

Powered By:







Quarter 1, 2018

Total Incidents Managed This Quarter: 5580

Events Affecting Traffic This Quarter:

- January 21, 2018 Incident # 180755 0514- 0835. I75NB 141MM. Multi-vehicle crash with fatality, closed with detour.
- February 12, 2018 Incident # 182178 0707 1146. I40 WB 430MM. Mutlti Vehicle Crash with fatality, closed with detour.
- February 1, 2018 1814 0042. I40 WB 343MM. Jack Knifed tractor trailer.
- January 8, 2018 Incident # 180002 0853 1055. I40EB 349MM Jack Knifed tractor trailer, closed with detour.
- March 1, 2018 Incident # 183371. 0516 1229. I81SB 54.6 MM. Overturned tractor trailer.
- March 16, 2018, Incident # 184236 0459 0611. I40WB 413. Vehicle fire road, closed.

Travel Lane Blockage Events:

Roadway	Incident Count	Incident %	
I-140	15	5.2	
I-26	9	3.1	
I-275	6	2.1	
I-40	174	60	
I-640	28	9.7	
I-75	45	15.5	
I-81	13	4.5	

Powered By: LOCATE/IN