

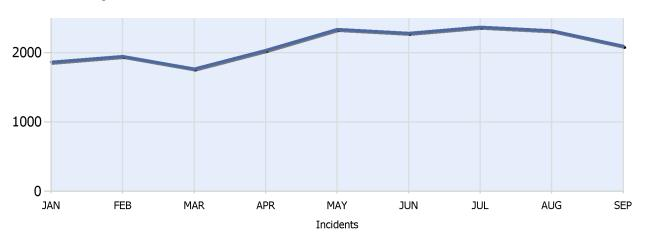


Quarter 3, 2018

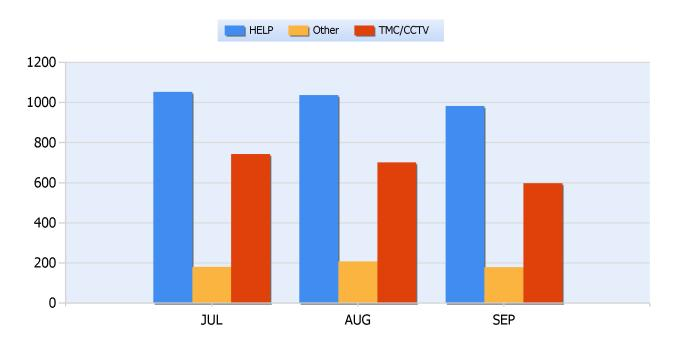
Total Incidents Managed This Quarter: 6783

Incidents Managed YTD

Total Incidents Managed YTD - 19018



Incidents By Detection Source



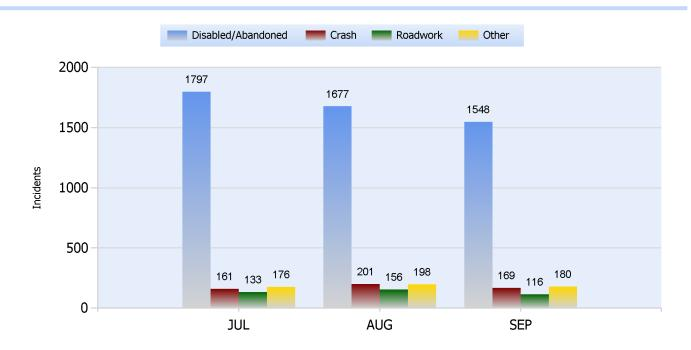




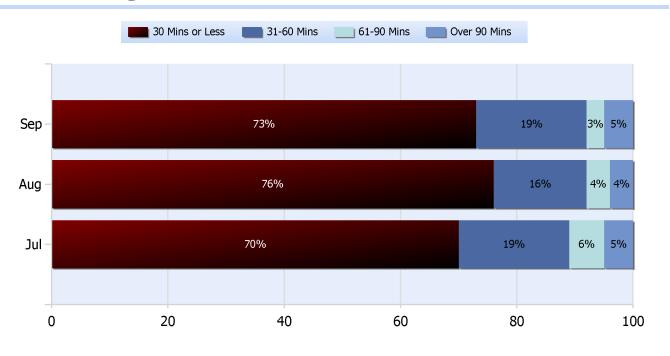
Quarter 3, 2018

Total Incidents Managed This Quarter: 6783

Total Roadway Incidents



Lane Blockage Clearance Times Overall



Powered By:



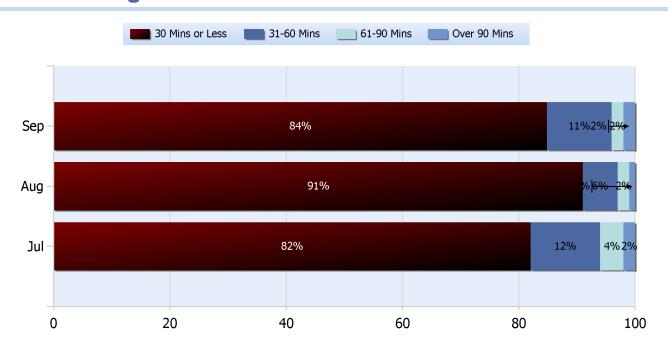




Quarter 3, 2018

Total Incidents Managed This Quarter: 6783

Lane Blockage Clearance Times Urban





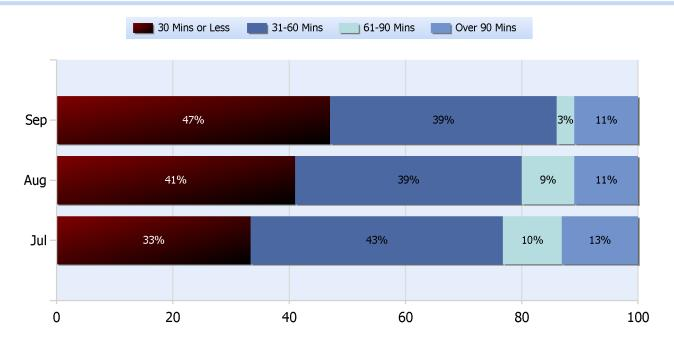




Quarter 3, 2018

Total Incidents Managed This Quarter: 6783

Lane Blockage Clearance Times Rural





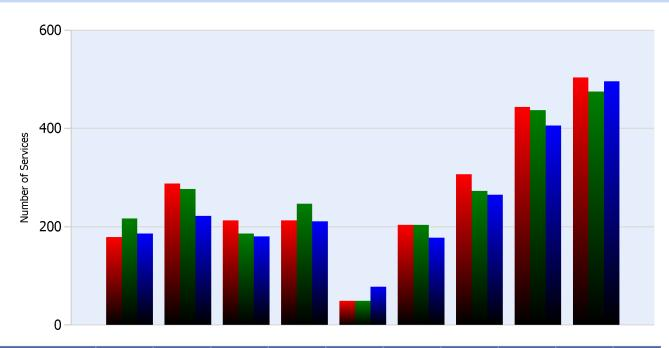




Quarter 3, 2018

Total Incidents Managed This Quarter: 6783

HELP Services Provided



Month	Debris	Tire	Fuel	Mech	Jump	Traffic Ctrl	Tag	No Service	Other	
JUL	179	288	213	213	49	204	307	444	504	
AUG	217	277	186	247	49	204	273	437	475	
SEP	186	222	180	211	78	178	265	406	496	

DMS Usage

	Jul	Aug	Sep	Quarter
Average % ON Time	37.8	35.1	42	38.3
Average Post Time	2.1	1.5	2	1.8
Avg Messages Per Sign	74.3	72.7	65.1	70.7
Total Messages Posted	2377	2325	2083	6785





Quarter 3, 2018

Total Incidents Managed This Quarter: 6783

Events Affecting Traffic This Quarter:

- July 8, 2018 Incident # 192382 1749-2309. I75S 141MM. Multi Vehicle Crash with 3 fatalities. All lanes blocked with detour.
- August 17, 2018- Incident # 195497 0143-0549. I40W 422MM. Single Vehicle Crash with fatality.
- August 10, 2018- Incident # 195029- 1742-2052. I81S 55MM. Multi vehicle crash with fatality.
- July 28, 2018 Incident # 193981- 0104-0338- I75N 108MM. Single Vehicle Crash with pedestrian fatality.
- July 28, 2018 Incident # 194005- 1339-1454. I40W 432MM. Multi Vehicle Crash with fatality.
- August 27, 2018 Incident # 196156 0456-1428. I81S 70MM. Overturn Tractor Trailer. All lanes blocked with detour.

Travel Lane Blockage Events:

Roadway	Incident Count	Incident %
I-140	18	4.7
I-26	11	2.8
I-275	18	4.7
I-40	226	58.4
I-640	27	7
I-75	65	16.8
I-81	22	5.7

Powered By: LOCATE/IN