

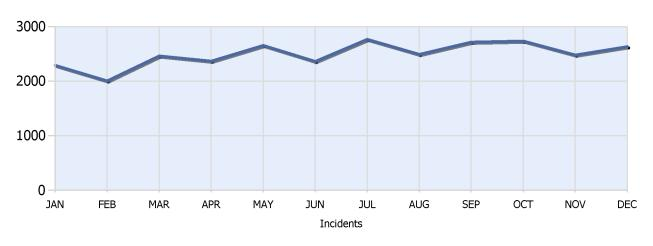




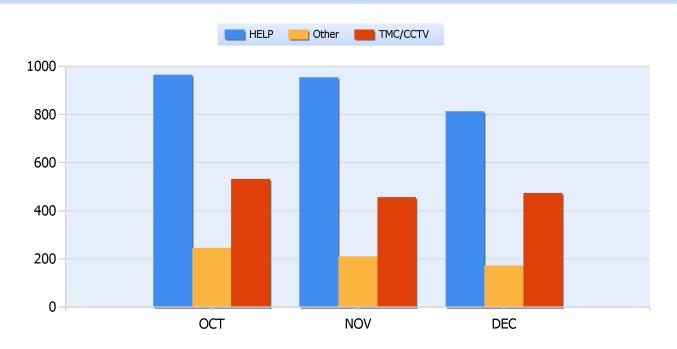
Total Incidents Managed This Quarter: 7853

Incidents Managed YTD

Total Incidents Managed YTD - 29986



Incidents By Detection Source





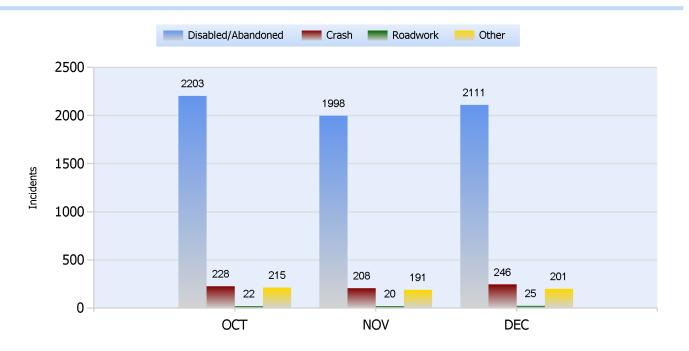




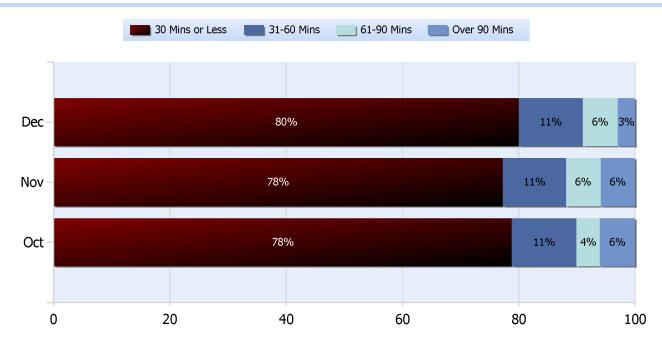


Total Incidents Managed This Quarter: 7853

Total Roadway Incidents



Lane Blockage Clearance Times Overall





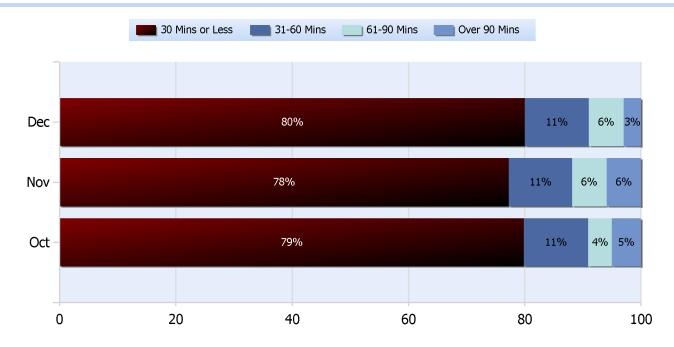






Total Incidents Managed This Quarter: 7853

Lane Blockage Clearance Times Urban





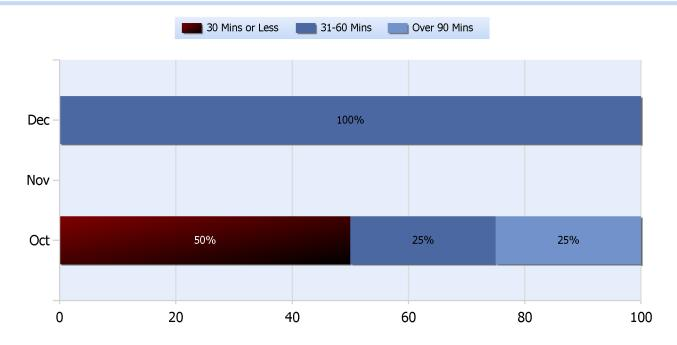






Total Incidents Managed This Quarter: 7853

Lane Blockage Clearance Times Rural





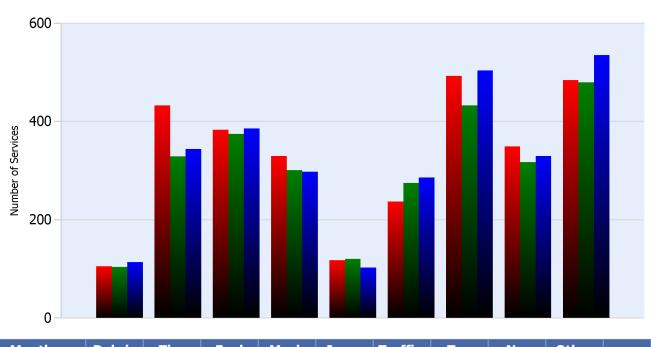






Total Incidents Managed This Quarter: 7853

HELP Services Provided



Month	Debris	Tire	Fuel	Mech	Jump	Traffic Ctrl	Tag	No Service	Other	
ОСТ	105	433	383	330	118	237	493	349	484	
NOV	104	329	375	301	120	275	433	317	480	
DEC	114	344	386	298	103	286	504	330	535	

DMS Usage

	Oct	Nov	Dec	Quarter
Average % ON Time	11.6	13.7	23.3	16.2
Average Post Time	3.4	4.3	3.4	3.7
Avg Messages Per Sign	26	30.7	33.9	30.2
Total Messages Posted	1247	1472	1626	4345











Total Incidents Managed This Quarter: 7853

Events Affecting Traffic This Quarter:

• October 15, 2017 - #193320 - 0331-0640 - I-40 E at MM 8.8 - All EB lanes closed - Fatality crash.

• October 28, 2017 - #194468 - 0524-1121 - I-40 W at MM 2.2 - WB lanes closed - Injury crash with hazmat.

- November 8, 2017 #195484 0157-0614 I-40 at MM 28 Right lane closed Overturned truck.
- \bullet November 28, 2017 #197133 0814-1414 SR 385 W at MM 1.4 WB lanes closed Tractor trailer crash with spilled load.

• December 5, 2017 - #197668 - 0917-1256 - I-55 N at MM 9 - NB Lanes blocked - Cement truck lost some of load.

• December 26, 2017 - #199462 - 1439-1813 - I-240 W at MM 24 - 2 WB lanes closed - Overturned tractor trailer.

Travel Lane Blockage Events:

Roadway	Incident Count	Incident %
I-240	413	42.5
I-40	334	34.4
I-55	127	13.1
SR385	98	10.1

