

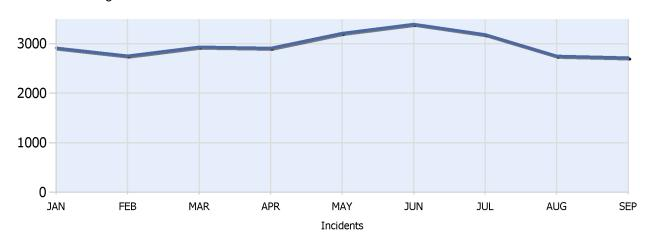


**Quarter 3, 2018** 

Total Incidents Managed This Quarter: 8656

### **Incidents Managed YTD**

Total Incidents Managed YTD - 26787



### **Incidents By Detection Source**



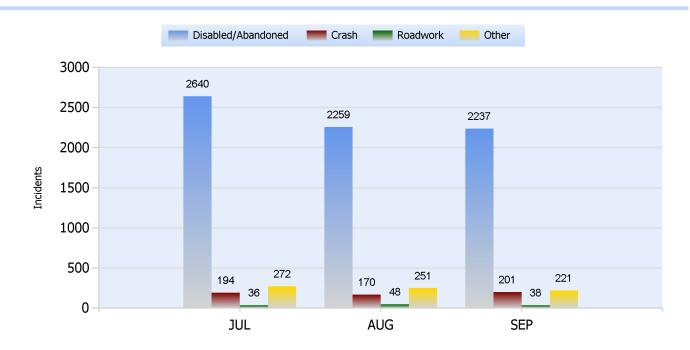




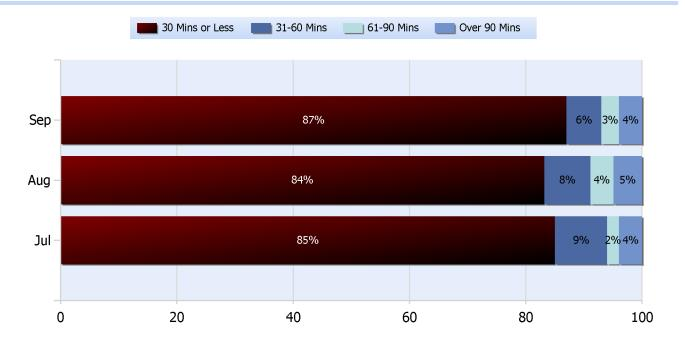
**Quarter 3, 2018** 

Total Incidents Managed This Quarter: 8656

#### **Total Roadway Incidents**



### **Lane Blockage Clearance Times Overall**



Powered By:



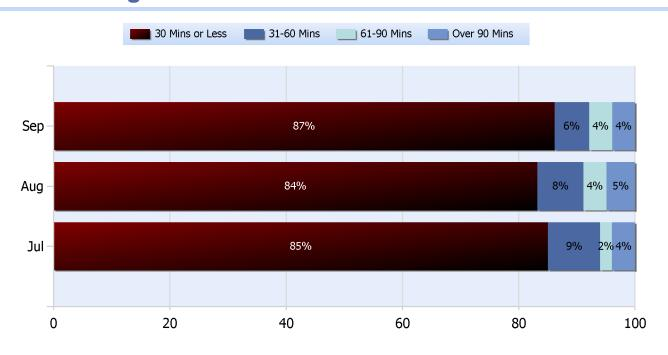




**Quarter 3, 2018** 

Total Incidents Managed This Quarter: 8656

### **Lane Blockage Clearance Times Urban**





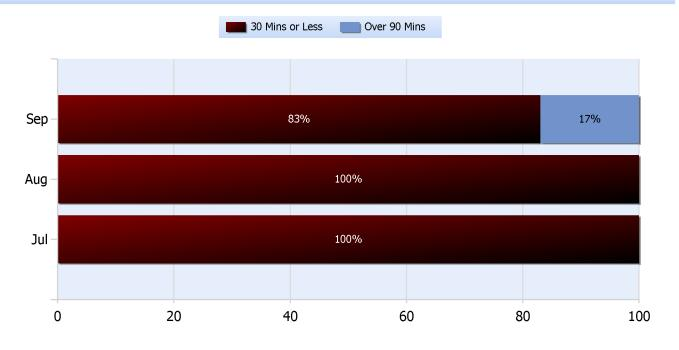




**Quarter 3, 2018** 

Total Incidents Managed This Quarter: 8656

### **Lane Blockage Clearance Times Rural**





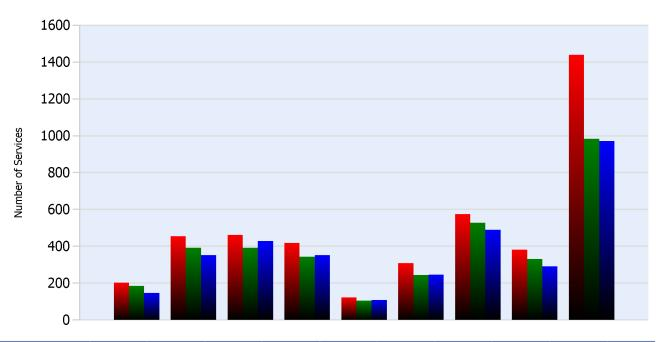




**Quarter 3, 2018** 

Total Incidents Managed This Quarter: 8656

#### **HELP Services Provided**



| Month | Debris | Tire | Fuel | Mech | Jump | Traffic<br>Ctrl | Tag | No<br>Service | Other |  |
|-------|--------|------|------|------|------|-----------------|-----|---------------|-------|--|
| JUL   | 203    | 454  | 462  | 418  | 122  | 308             | 574 | 382           | 1439  |  |
| AUG   | 185    | 392  | 393  | 343  | 106  | 245             | 527 | 332           | 983   |  |
| SEP   | 147    | 353  | 428  | 353  | 108  | 246             | 490 | 291           | 971   |  |

### **DMS Usage**

|                       | Jul  | Aug  | Sep  | Quarter |
|-----------------------|------|------|------|---------|
| Average % ON Time     | 20.5 | 16.6 | 7.8  | 15.1    |
| Average Post Time     | 4.4  | 4.8  | 4.9  | 4.7     |
| Avg Messages Per Sign | 27.6 | 25   | 15.6 | 22.7    |
| Total Messages Posted | 1323 | 1198 | 751  | 3272    |

Powered By:







**Quarter 3, 2018** 

Total Incidents Managed This Quarter: 8656

#### **Events Affecting Traffic This Quarter:**

- 08/22/2018 incident # 223790 240 e 22.8 incident time frame 16:34 to 19:00
- 222024 Incident # 222024 240 08/23/2018 240 w at Lamar multi vehicle crash involving 50,000 gallon diesel spill criticla injury incident time frame 13:56 to 17:56 traffic diverted to exit 23 Airways
- 08/31/2018 incident # 224568 55 n at 3rd st Oversize load struck bridge causing a crash roadway closed. incident time fram 18:21 to 21:44
- 08/16/2018 Incident # 223262 multi vehicle crash involving Motorcycle Critical injury Special traffic investigation service on scene. incident time frame 11:25 to 14:17
- 09/10/2018 incident # 225405 55n 6.8 multi vehicle crash critical injury Special traffic investigation services lane 1 and 2 blocked n and Lane 1 and 2 blocked s incident time frame 10:15 to16;53
- 08/21/2018 incident # 223700 tractor trailer involved in crash in Construction zone 3 lanes blocked incident time frame 16:34 to 20:24

#### **Travel Lane Blockage Events:**

| Roadway | Incident<br>Count | Incident % |
|---------|-------------------|------------|
| I-240   | 428               | 37.2       |
| I-40    | 420               | 36.5       |
| I-55    | 152               | 13.2       |
| SR385   | 150               | 13         |

Powered By: LOCATE/IM