

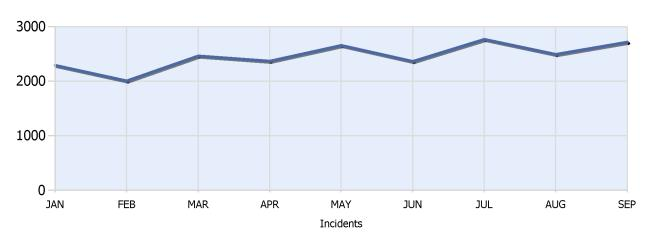


**Quarter 3, 2017** 

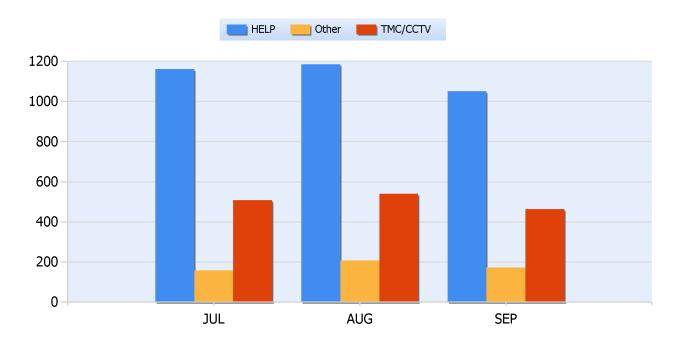
Total Incidents Managed This Quarter: 7980

### **Incidents Managed YTD**

Total Incidents Managed YTD - 22133



### **Incidents By Detection Source**



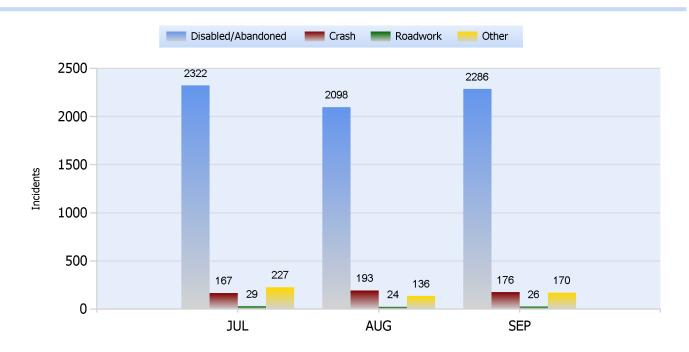




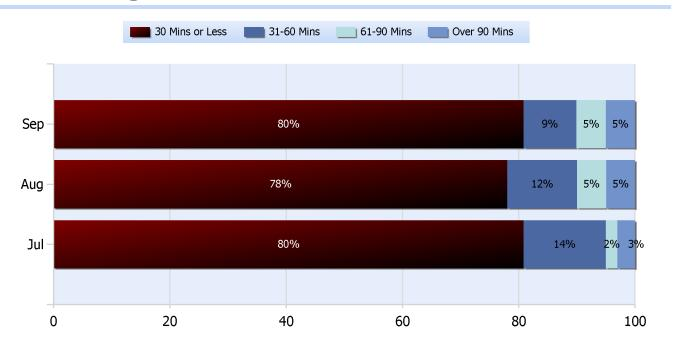
**Quarter 3, 2017** 

Total Incidents Managed This Quarter: 7980

#### **Total Roadway Incidents**



### **Lane Blockage Clearance Times Overall**



Powered By:



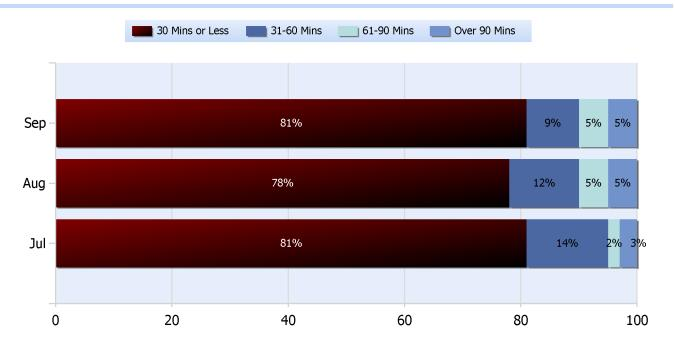




**Quarter 3, 2017** 

Total Incidents Managed This Quarter: 7980

### **Lane Blockage Clearance Times Urban**





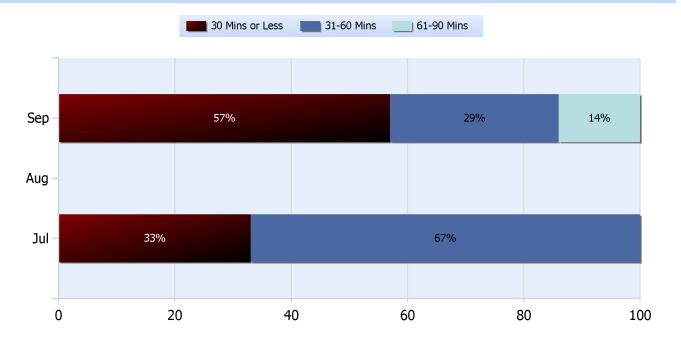




**Quarter 3, 2017** 

Total Incidents Managed This Quarter: 7980

### **Lane Blockage Clearance Times Rural**



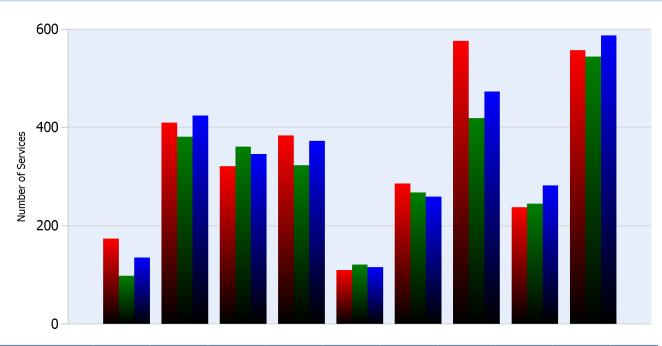




**Quarter 3, 2017** 

Total Incidents Managed This Quarter: 7980

#### **HELP Services Provided**



Month	Debris	Tire	Fuel	Mech	Jump	Traffic Ctrl	Tag	No Service	Other	
JUL	174	410	321	384	110	286	576	238	557	
AUG	98	381	361	323	121	268	419	245	544	
SEP	135	424	346	373	116	259	473	282	587	

### **DMS Usage**

	Jul	Aug	Sep	Quarter
Average % ON Time	26.9	15.4	16	19.5
Average Post Time	2.5	3.7	3	3
Avg Messages Per Sign	21.1	29.1	30.6	26.9
Total Messages Posted	1011	1398	1467	3876

Powered By:







**Quarter 3, 2017** 

Total Incidents Managed This Quarter: 7980

#### **Events Affecting Traffic This Quarter:**

- July 10, 2017 #184754 1547-1857 I-40 E at MM 0 All EB Lanes Closed Injury Crash.
- July 30, 2017 #186671 2255-0157 I-40 W at MM 14 All WB Lanes Closed Fatality Crash.
- August 23, 2017 #188594 0758-1701 I-55 N at MM 11 NB Lane Closed Crash with Hazmat.
- $\bullet$  August 24, 2017 #188690 1614-2120 I-40 W at MM 7 WB lanes blocked Overturned Tractor trailer.
- August 31, 2017 #189244 1325-1746 I-40 E at MM 27 All EB lanes Closed Fatality Crash.
- September 30, 2017 #192047 I-40 E at MM 1A.8 All EB lanes Closed Overturned Tractor trailer.

#### **Travel Lane Blockage Events:**

Roadway	Incident Count	Incident %
I-240	325	41.8
I-40	278	35.7
I-55	92	11.8
SR385	83	10.7

Powered By: LOCATE/IN