

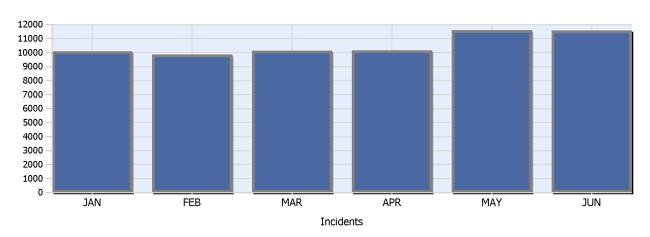


Quarter 2, 2018

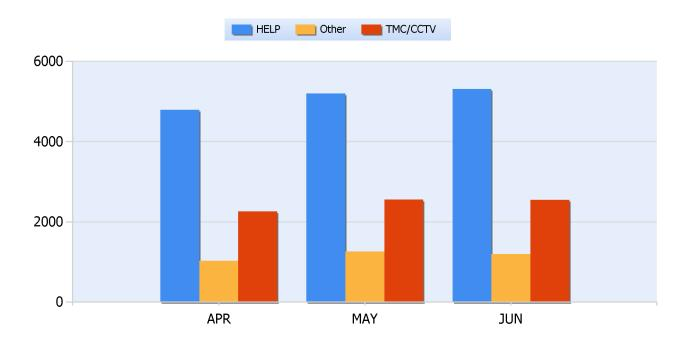
Total Incidents Managed This Quarter: 33339

Incidents Managed YTD

Total Incidents Managed YTD - 63437



Incidents By Detection Source



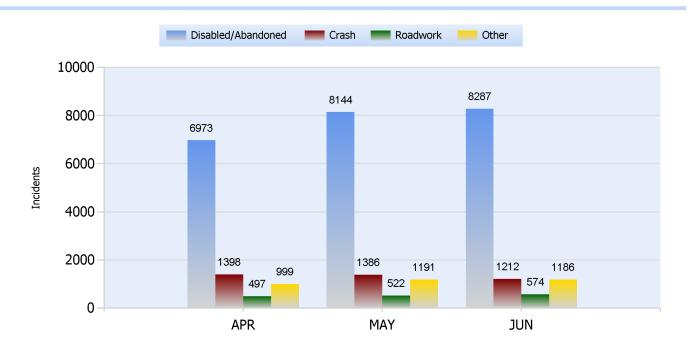




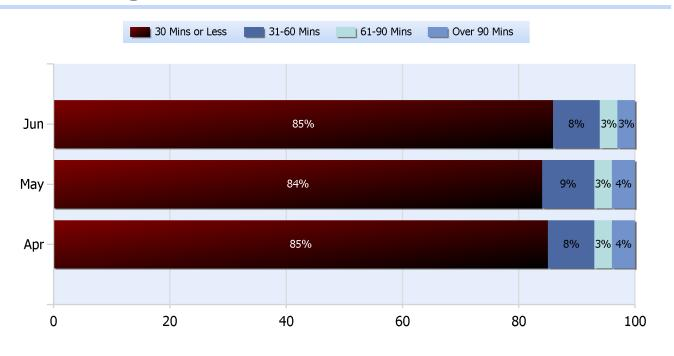
Quarter 2, 2018

Total Incidents Managed This Quarter: 33339

Total Roadway Incidents



Lane Blockage Clearance Times Overall



Powered By:



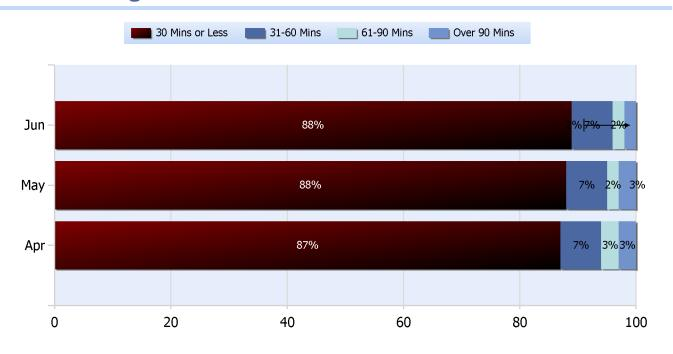




Quarter 2, 2018

Total Incidents Managed This Quarter: 33339

Lane Blockage Clearance Times Urban





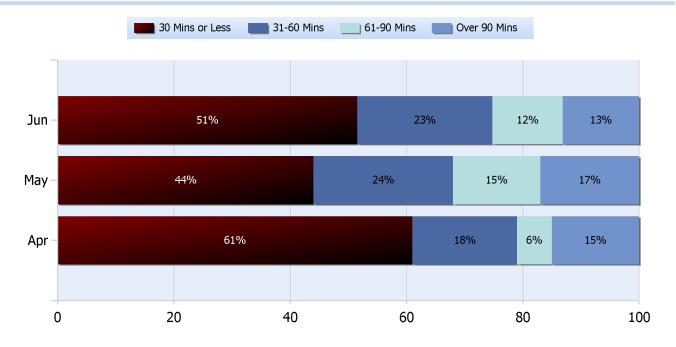




Quarter 2, 2018

Total Incidents Managed This Quarter: 33339

Lane Blockage Clearance Times Rural





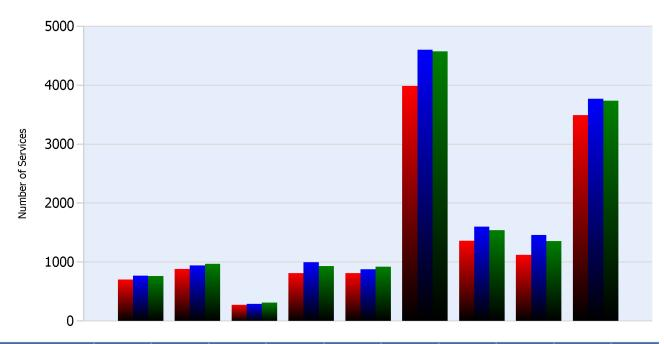




Quarter 2, 2018

Total Incidents Managed This Quarter: 33339

HELP Services Provided



Month	Debris	Tire	Fuel	Mech	Jump	Traffic Ctrl	Tag	No Service	Other	
APR	703	1124	884	812	277	3493	1362	812	3988	
MAY	766	1357	972	933	310	3735	1543	920	4573	
JUN	770	1457	945	996	291	3770	1599	880	4601	

DMS Usage

	Apr	May	Jun	Quarter
Average % ON Time	36.1	33.3	65	14.9
Average Post Time	6.5	6	5.6	6
Avg Messages Per Sign	64.5	68.4	62.8	65.2
Total Messages Posted	12321	13057	11991	37369

Powered By:







Quarter 2, 2018

Total Incidents Managed This Quarter: 33339

Events Affecting Traffic This Quarter:

- • 04/14/2018- Incident ID: 289934 for Overturned Vehicle I-24 Eastbound Milepost 55- 5:14 am-10:43 am
- • 04/25/18- Incident# 138863 04:32am EST I-24 WB at MM 181.5 in Hamilton Cty- Overturned TT with all lanes blocked.
- • 05/15/18- Incident# 140289 04:52pm EST SR-40 EB at MM 11 in Polk Cty- All lanes closed due to TT crash in the Ocoee River. 4000 gallons of diesel spilled. All lanes opened 01:08 am EST.
- • 05/16/2018- Incident # 188434 1840-2145. I75 SB 65 MM. Multi Vehicle crash with fatality, all lanes blocked with detour.
- • 06/03/2018- Incident # 189666 0325-0557. I81 NB 74MM. Single Vehicle Crash with fatality
- • 06/27/2018 Incident ID: 299072 For Overturned Vehicle I-65 Southbound Milepost 33-2:29 am -1:22 pm





Quarter 2, 2018

Total Incidents Managed This Quarter: 33339

Travel Lane Blockage Events:

Roadway	Incident Count	Incident %
I-140	17	0.4
I-24	981	20.5
I-240	509	10.6
I-26	7	0.1
I-275	16	0.3
I-40	1360	28.4
I-440	134	2.8
I-55	159	3.3
I-640	29	0.6
I-65	538	11.2
I-75	424	8.9
I-81	27	0.6
SR153	156	3.3
SR155	134	2.8
SR29	116	2.4
SR385	173	3.6
SR6	10	0.2

