

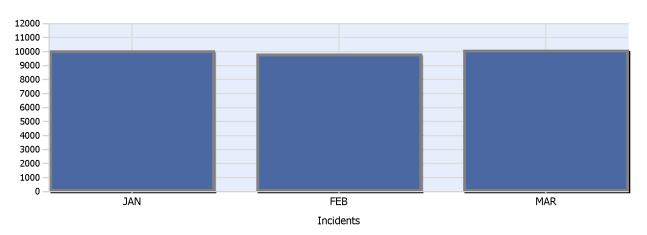


**Quarter 1, 2018** 

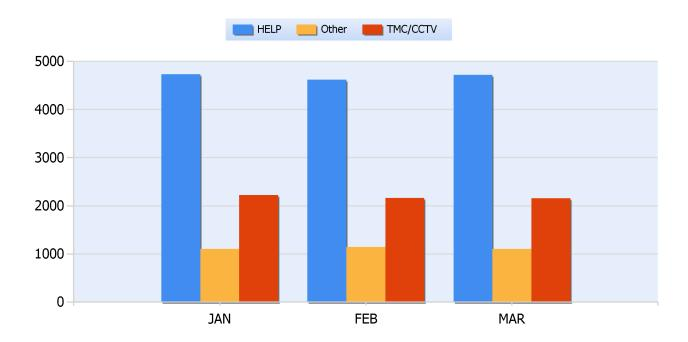
Total Incidents Managed This Quarter: 30098

#### **Incidents Managed YTD**

Total Incidents Managed YTD - 30098



### **Incidents By Detection Source**



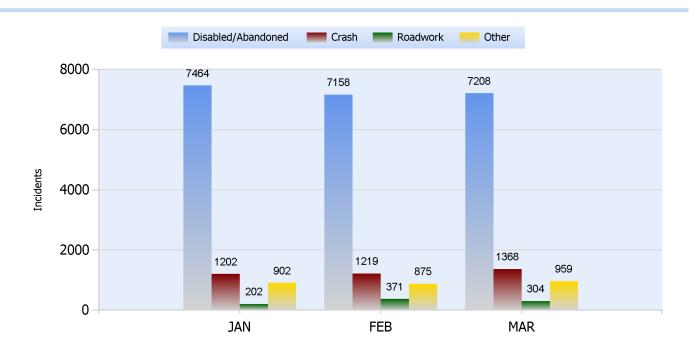




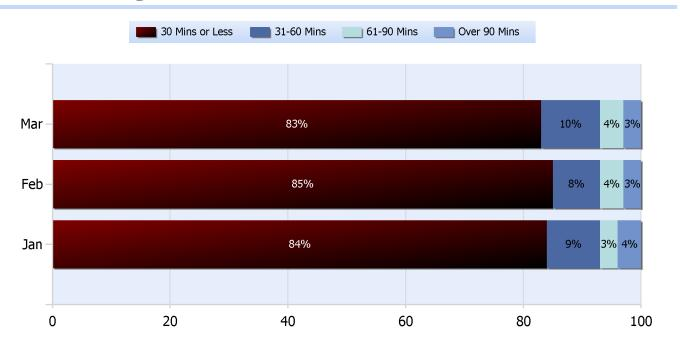
**Quarter 1, 2018** 

Total Incidents Managed This Quarter: 30098

#### **Total Roadway Incidents**



### **Lane Blockage Clearance Times Overall**



Powered By:



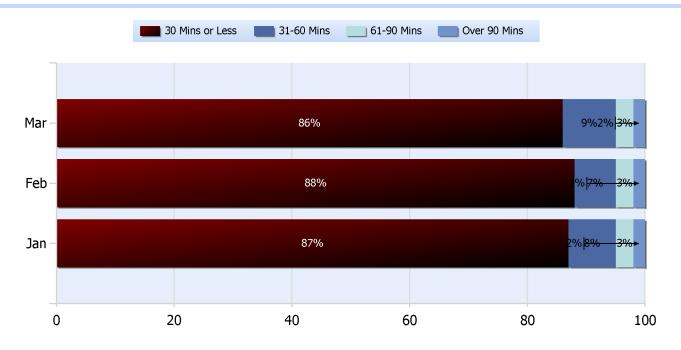




**Quarter 1, 2018** 

Total Incidents Managed This Quarter: 30098

### **Lane Blockage Clearance Times Urban**





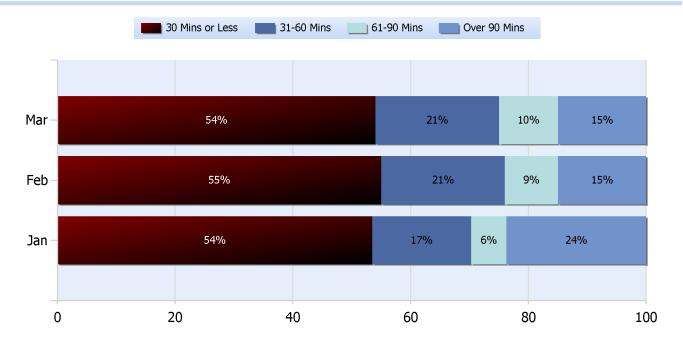




**Quarter 1, 2018** 

Total Incidents Managed This Quarter: 30098

### **Lane Blockage Clearance Times Rural**





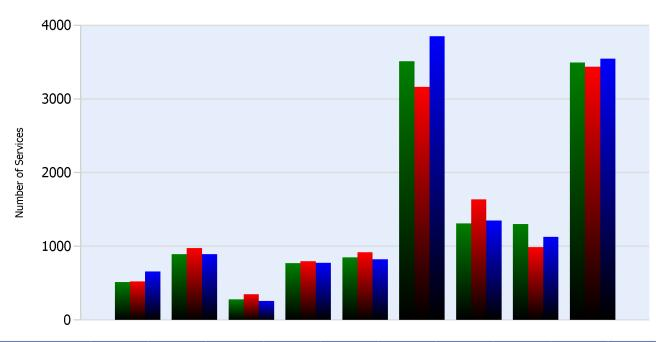




Quarter 1, 2018

Total Incidents Managed This Quarter: 30098

#### **HELP Services Provided**



Month	Debris	Tire	Fuel	Mech	Jump	Traffic Ctrl	Tag	No Service	Other	
JAN	522	988	976	799	350	3438	1638	920	3162	
FEB	516	1304	895	771	282	3493	1311	850	3513	
MAR	658	1130	893	778	258	3546	1351	825	3851	

### **DMS Usage**

	Jan	Feb	Mar	Quarter
Average % ON Time	29.1	34.3	30.7	10.4
Average Post Time	7.1	5.6	6.3	6.3
Avg Messages Per Sign	55.7	60	65.6	60.5
Total Messages Posted	10578	11409	12470	34457

Powered By:







**Quarter 1, 2018** 

Total Incidents Managed This Quarter: 30098

#### **Events Affecting Traffic This Quarter:**

- 02/7/2018 04:10 11:18 Incident ID: 203554 Vehicle Fire I-40 Westbound MM 44
- 02/10/2018 02:36 3:30 Incident ID: 282331 Overturned Vehicle I-40 EB MM 181
- $\bullet$  02/12/ 2018 0707-1146 Incident # 182178 Mutlti Vehicle Crash with fatality I-40WB MM 430 closed with detour.
- 02/17/2018 11:34 02/18/2018 01:12 Incident ID:134931 SR 58 MM 1.8 Fatal Multi Veh Crash involving a TT and P/U. All Lanes Closed.
- 03/29/2018 02:00-07:36 Incident ID 287978 Overturned Vehicle I-24WB MM 41 closed -2 TT one with 50,000 lbs. of food on interstate
- 03/29/2018 14:49 03/30/2018 02:40 Incident ID: 288046 Overturned Vehicle I-40 WB MM 169 Overturned TT / Tanker with 7,000gal gasoline and 2,000 gal diesel, no injuries and not leaking. Nashville Fire called in to do hot tap.





**Quarter 1, 2018** 

Total Incidents Managed This Quarter: 30098

### **Travel Lane Blockage Events:**

Roadway	Incident Count	Incident %
I-140	15	0.4
I-24	878	20.8
I-240	413	9.8
I-26	9	0.2
I-275	6	0.1
I-40	1152	27.4
I-440	127	3
I-55	180	4.3
I-640	28	0.7
I-65	556	13.2
I-75	328	7.8
I-81	13	0.3
SR153	140	3.3
SR155	110	2.6
SR29	103	2.4
SR385	142	3.4
SR6	12	0.3

